North Carolina General Assembly

Joint Conference Committee Report on the Current Operations Appropriations Act of 2021

Senate Bill 105

November 15, 2021





Table of Contents

General Fund Availability Statement and Summary Tables	A-1
Education	
Community College System Public Instruction University of North Carolina	B-1 B-19 B-40
Health and Human Services	
Aging and Adult Services Central Management and Support Child Development and Early Education Health Benefits Health Service Regulation Mental Hlth/Dev. Disabl./Subs. Abuse Serv. Public Health Services for the Blind/Deaf/Hard of Hearing Social Services Vocational Rehabilitation Services	C-1 C-13 C-27 C-38 C-53 C-64 C-88 C-104 C-113
Agriculture, Natural, and Economic Resources	
Agriculture and Consumer Services Commerce Commerce - State Aid Commerce - Economic Development Environmental Quality Labor Natural and Cultural Resources Natural and Cultural Resources - Roanoke Island Commission Wildlife Resources Commission	D-1 D-20 D-29 D-40 D-49 D-74 D-83 D-102 D-111
Justice and Public Safety	
Administrative Office of the Courts Indigent Defense Services Justice Public Safety	E-1 E-14 E-22 E-31
General Government	
Administrative Hearings Auditor Budget and Management Budget and Management - Special Approp. Controller Elections General Assembly Governor Housing Finance Agency Human Resources Insurance Industrial Commission Lieutenant Governor Military and Veterans Affairs Revenue	F-1 F-15 F-23 F-31 F-40 F-50 F-58 F-67 F-76 F-84 F-94 F-103 F-112 F-123 F-123 F-130 F-146
Secretary of State Treasurer	F-159 F-169

Treasurer - Other Retirement Plans/Benefits	F-179
Information Technology	G-1
Capital	H-1
Reserves, Debt, and Other Budgets	I-1
Transportation	
Transportation - Highway Fund	J-1
Transportation - Highway Trust Fund	J-37

Net General Fund Availability and Summary Tables




Net General Fund Availability

		FY 2021-22	FY 2022-23
1	Unappropriated Balance Remaining FY 2020-21	457,272,694	2,487,245,252
2	Actual/Anticipated Reversions	523,224,136	200,000,000
3	Actual Over Collections	6,230,486,722	
4	S.L. 2021-19: UNC Building Reserves/Certain Projects	(2,359,159)	_
5	Actual Transfer to Savings Reserve	(877,717,564)	_
6		6,330,906,829	2,687,245,252
7	Total, Frior Total End Fand Balance	0,000,000,020	2,001,240,202
8	Tax Revenue		
9	Personal Income	15,388,100,000	15,998,900,000
10	Sales and Use	9,681,100,000	9,830,000,000
11	Corporate Income	1,300,500,000	1,343,600,000
12	Franchise	840,000,000	861,300,000
13	Insurance	808,900,000	961,800,000
14	Alcoholic Beverages	453,300,000	461,700,000
15	Tobacco Products	258,300,000	256,900,000
16	Other Tax Revenues	155,800,000	<u>152,700,000</u>
17	Subtotal, Tax Revenue	28,886,000,000	29,866,900,000
18	Subtotal, Tax Neverlue	20,000,000,000	29,000,900,000
	Non-Tax Revenue		
20	Judicial Fees	216,600,000	224,200,000
21	Investment Income	29,600,000	36,100,000
		115,400,000	122,500,000
22	Disproportionate Share	139,400,000	134,100,000
23	Master Settlement Agreement		
24	Insurance Other Non-Tax Revenues	100,500,000	103,400,000
25		217,900,000	220,000,000
26	Subtotal, Non-Tax Revenue	819,400,000	840,300,000
27	Total, Net Revenue	29,705,400,000	30,707,200,000
29	Total, Net Neveride	29,703,400,000	30,707,200,000
	Adjustments to Tax Revenue		
31	Personal Income Tax Changes		
32	Deduction for PPP Loans, EIDL, & similar programs	(427,000,000)	(35,000,000)
33	Changes to Mill Rehabilitation Tax Credits	1,400,000	(3,700,000)
34	Changes to Historic Rehabilitation Tax Credits	(200,000)	(200,000)
35	Reduce Rate, Change Certain Deductions	(650,020,000)	(1,700,600,000)
36	Sales and Use Tax Changes	(000,020,000)	(1,700,000,000)
37	Credit Short-term Car Rental Proceeds to Highway Fund	(69,800,000)	(74,600,000)
38	Corporate Income Tax Changes	(00,000,000)	(14,000,000)
39	Deduction for PPP Loans, EIDL, & similar programs	(183,000,000)	(15,000,000)
40	Changes to Mill Rehabilitation Tax Credits	2,900,000	(7,500,000)
40	Changes to Historic Rehabilitation Tax Credits	(500,000)	(500,000)
42	Franchise Tax Changes	(300,000)	(300,000)
42	Eliminate Alternate Property Bases	_	(173,300,000)
	Insurance Tax Changes	_	(173,300,000)
44 45	Changes to Mill Rehabilitation Tax Credits	1,500,000	(3,800,000)
45	-		,
46	Changes to Historic Rehabilitation Tax Credits	(300,000)	(300,000)
47	•	(700,000)	(1,000,000)
48	Tobacco Products Tax Changes		25 200 000
49 50	Expand Cigar Excise Tax Subtotal Adjustments to Tax Boyonus	(4 22F 700 000)	<u>25,200,000</u>
50	Subtotal, Adjustments to Tax Revenue	(1,325,700,000)	(1,990,300,000)

Net General Fund Availability

		FY 2021-22	FY 2022-23
51			
52			
53	Statutorily Required Reservations of Revenue		
54	NC GREAT Program (S.L. 2019-230)	(15,000,000)	(15,000,000)
55	State Capital and Infrastructure Fund (SCIF)	(1,300,000,000)	(1,345,500,000)
56	Subtotal, Statutorily Required Reservations of Revenue	(1,315,000,000)	(1,360,500,000)
57			
58	Reserves		
59	Medicaid Contingency Reserve	(125,000,000)	-
60	Medicaid Transformation Reserve	(215,820,000)	(246,000,000)
61	Information Technology Reserve	(109,661,155)	(165,000,000)
62	Transfer to Savings Reserve	(1,134,006,723)	(1,134,006,722)
63	Additional Transfer to SCIF	(2,349,334,999)	(1,039,500,000)
64	State Emergency and Disaster Response Reserve	(425,000,000)	(375,000,000)
65	Economic Development Project Reserve	(338,000,000)	-
66	Unfunded Liability Solvency Reserve	(40,000,000)	(10,000,000)
67	Wilmington Harbor Enhancements Reserve	(283,800,000)	-
68	Subtotal, Reserves	(5,020,622,877)	(2,969,506,722)
69			
70	Other Adjustments to Availability		
71	Adjustment to Transfer from State Treasurer	2,320,420	3,337,657
72		61,578	101,285
73	UNC/Medicaid Receiveables Transfer	31,305,584	<u>31,305,584</u>
74	Subtotal, Other Adjustments	33,687,582	34,744,526
75			
76	Revised Total General Fund Availability	28,408,671,534	27,108,883,056
77			
	Less General Fund Net Appropriations	<u> </u>	<u>26,980,674,610</u>
79	Unappropriated Balance Remaining	2,487,245,252	128,208,446



		Base Budget		Le	gislative Chang	<u>es</u>		Revised Budget	
			Net			Net			Net
	Requirements	Receipts	Appropriation	Requirements	Receipts	Appropriation	Requirements	Receipts	Appropriation
Education:									
Community College System	1,604,773,074	385,085,099	1,219,687,975	214,370,497	117,851,060	96,519,437	1,819,143,571	502,936,159	1,316,207,412
Public Instruction	12,182,234,990	2,165,914,580	10,016,320,410	1,311,191,059	724,760,699	586,430,360	13,493,426,049	2,890,675,279	10,602,750,770
University of North Carolina	5,138,485,059	1,975,078,408	3,163,406,651	719,345,454	354,504,925	364,840,529	5,857,830,513	2,329,583,333	3,528,247,180
Total Education	\$18,925,493,123	\$4,526,078,087	\$14,399,415,036	\$2,244,907,010	\$1,197,116,684	\$1,047,790,326	\$21,170,400,133	\$5,723,194,771	\$15,447,205,362
Health and Human Services:									
	15C 10C 515	111 001 760	44 204 755	25 447 262	19,261,647	C 10F 71F	101 642 077	121 162 107	EO 490 470
Aging and Adult Services	156,196,515	111,901,760	44,294,755	25,447,362	, ,	6,185,715	181,643,877	131,163,407	50,480,470
Central Management and Support	235,183,857	91,972,760	143,211,097	194,161,721	145,193,172	48,968,549	429,345,578	237,165,932	192,179,646
Child Development and Early Education	807,780,318	579,117,011	228,663,307	537,246,706	523,244,186	14,002,520	1,345,027,024	1,102,361,197	242,665,827
Health Benefits	14,864,863,270	10,941,685,770	3,923,177,500	5,238,986,988	5,184,828,193	54,158,795	20,103,850,258	16,126,513,963	3,977,336,295
Health Service Regulation	76,225,433	55,313,486	20,911,947	5,200,501	1,101,571	4,098,930	81,425,934	56,415,057	25,010,877
Mental Hlth/Dev. Disabl./Subs. Abuse Serv.	1,601,236,593	813,466,768	787,769,825	265,408,805	210,049,253	55,359,552	1,866,645,398	1,023,516,021	843,129,377
Public Health	971,712,464	814,008,283	157,704,181	428,002,955	417,223,100	10,779,855	1,399,715,419	1,231,231,383	168,484,036
Services for the Blind/Deaf/Hard of Hearing	42,596,973	33,827,639	8,769,334	884,889	705,399	179,490	43,481,862	34,533,038	8,948,824
Social Services	1,962,379,539	1,767,412,891	194,966,648	199,106,340	174,415,200	24,691,140	2,161,485,879	1,941,828,091	219,657,788
Vocational Rehabilitation Services	156,002,121	115,681,595	40,320,526	3,232,614	1,837,287	1,395,327	159,234,735	117,518,882	41,715,853
Total Health and Human Services	\$20,874,177,083	\$15,324,387,963	\$5,549,789,120	\$6,897,678,881	\$6,677,859,008	\$219,819,873	\$27,771,855,964	\$22,002,246,971	\$5,769,608,993
Agriculture, Natural, and Economic Resources									
Agriculture and Consumer Services	196,448,314	62,702,495	133,745,819	175,950,422	139,880,368	36,070,054	372,398,736	202,582,863	169,815,873
Commerce	235,141,244	57,067,040	178,074,204	364,119,358	325,532,595	38,586,763	599,260,602	382,599,635	216,660,967
Environmental Quality	255,006,113	167,811,600	87,194,513	1,719,196,499	1,699,498,714	19,697,785	1,974,202,612	1,867,310,314	106,892,298
Labor	39,658,872	20,180,125	19,478,747	6,760,041	4,791,372	1,968,669	46,418,913	24,971,497	21,447,416
Natural and Cultural Resources	232,222,477	42,719,903	189,502,574	162,711,576	125,132,989	37,578,587	394,934,053	167,852,892	227,081,161
Wildlife Resources Commission	94,382,144	81,574,562	12,807,582	3,550,448	3,486,263	64,185	97,932,592	85,060,825	12,871,767
Total Agriculture, Natural, and Economic R	\$1,052,859,164	\$432,055,725	\$620,803,439	\$2,432,288,344	\$2,298,322,301	\$133,966,043	\$3,485,147,508	\$2,730,378,026	\$754,769,482
Justice and Public Safety:									
Administrative Office of the Courts	606,039,793	1,221,050	604,818,743	112,597,023	45,047,597	67,549,426	718,636,816	46,268,647	672,368,169

		Base Budget		Le	gislative Chang	<u>es</u>		Revised Budget	d Budget	
			Net			Net			Net	
	Requirements	Receipts	Appropriation	Requirements	Receipts	Appropriation	Requirements	Receipts	Appropriation	
Indigent Defense Services	140,297,520	12,311,025	127,986,495	10,130,264	1,443,994	8,686,270	150,427,784	13,755,019	136,672,765	
Justice	93,681,674	42,994,597	50,687,077	15,117,306	687,837	14,429,469	108,798,980	43,682,434	65,116,546	
Public Safety	2,514,604,984	262,562,580	2,252,042,404	344,012,148	127,607,327	216,404,821	2,858,617,132	390,169,907	2,468,447,225	
Total Justice and Public Safety	\$3,354,623,971	\$319,089,252	\$3,035,534,719	\$481,856,741	\$174,786,755	\$307,069,986	\$3,836,480,712	\$493,876,007	\$3,342,604,705	
General Government:										
Administration	66,628,348	10,136,422	56,491,926	27,413,693	22,720,022	4,693,671	94,042,041	32,856,444	61,185,597	
Administrative Hearings	7,921,704	1,260,671	6,661,033	264,940	86,449	178,491	8,186,644	1,347,120	6,839,524	
Auditor	21,471,173	6,514,703	14,956,470	4,987,667	3,742,056	1,245,611	26,458,840	10,256,759	16,202,081	
Budget and Management	8,978,843	131,780	8,847,063	230,919,577	224,960,728	5,958,849	239,898,420	225,092,508	14,805,912	
Budget and Management - Special Approp.	2,000,000	-	2,000,000	29,935,413	=	29,935,413	31,935,413	-	31,935,413	
Controller	26,552,574	816,202	25,736,372	2,729,540	279,636	2,449,904	29,282,114	1,095,838	28,186,276	
Elections	7,758,931	102,000	7,656,931	5,309,884	99,227	5,210,657	13,068,815	201,227	12,867,588	
General Assembly	74,667,502	561,000	74,106,502	28,647,973	23,228,804	5,419,169	103,315,475	23,789,804	79,525,671	
Governor	6,615,513	898,760	5,716,753	52,096	78,180	(26,084)	6,667,609	976,940	5,690,669	
Housing Finance Agency	10,660,000	-	10,660,000	180,000,000	180,000,000	-	190,660,000	180,000,000	10,660,000	
Human Resources	9,429,624	100,888	9,328,736	128,437	127,417	1,020	9,558,061	228,305	9,329,756	
Insurance	52,066,118	8,358,700	43,707,418	20,442,256	10,621,836	9,820,420	72,508,374	18,980,536	53,527,838	
Industrial Commission	22,460,603	13,567,849	8,892,754	313,392	221,007	92,385	22,773,995	13,788,856	8,985,139	
Lieutenant Governor	927,695	-	927,695	252,146	10,525	241,621	1,179,841	10,525	1,169,316	
Military and Veterans Affairs	67,155,001	57,415,186	9,739,815	(55,217,821)	(57,096,988)	1,879,167	11,937,180	318,198	11,618,982	
Revenue	155,095,449	63,306,741	91,788,708	524,482,266	505,589,220	18,893,046	679,577,715	568,895,961	110,681,754	
Secretary of State	15,386,741	362,356	15,024,385	1,945,812	289,790	1,656,022	17,332,553	652,146	16,680,407	
Treasurer	67,989,217	63,044,561	4,944,656	753,165	691,587	61,578	68,742,382	63,736,148	5,006,234	
Treasurer - Other Retirement Plans/Benefits	33,220,423	1,200,000	32,020,423	(315,000)	(1,200,000)	885,000	32,905,423	-	32,905,423	
Total General Government	\$656,985,459	\$227,777,819	\$429,207,640	\$1,003,045,436	\$914,449,496	\$88,595,940	\$1,660,030,895	\$1,142,227,315	\$517,803,580	
Information Technology:										
Department of Information Technology	55,156,933	411,223	54,745,710	1,005,461,362	970,772,912	34,688,450	1,060,618,295	971,184,135	89,434,160	

		Base Budget		Le	gislative Chang	<u>es</u>	<u> </u>	Revised Budget	
			Net			Net			Net
	Requirements	Receipts	Appropriation	Requirements	Receipts	Appropriation	Requirements	Receipts	Appropriation
Total Information Technology	\$55,156,933	\$411,223	\$54,745,710	\$1,005,461,362	\$970,772,912	\$34,688,450	\$1,060,618,295	\$971,184,135	\$89,434,160
Reserves, Debt, and Other Budgets:									
Debt Service									
State Treasurer - General Debt Service	739,593,748	18,653,595	720,940,153	(65,969,540)	654,970,613	(720,940,153)	673,624,208	673,624,208	-
State Treasurer - Debt Service - Federal	1,616,380	-	1,616,380	(1,616,380)	-	(1,616,380)	-	-	-
Subtotal Debt Service	\$741,210,128	\$18,653,595	\$722,556,533	(\$67,585,920)	\$654,970,613	(\$722,556,533)	\$673,624,208	\$673,624,208	-
Statewide Reserves									
Statewide Reserves	-	-	-	101,000,000	101,000,000	-	101,000,000	101,000,000	-
Statewide Enterprise Resource Planning	-	-	-	25,000,000	25,000,000	-	25,000,000	25,000,000	-
State Capital & Infrastructure Gen. Fund App	15,000,000	-	15,000,000	(15,000,000)	=	(15,000,000)	-	-	-
Subtotal Statewide Reserves	\$15,000,000	-	\$15,000,000	\$111,000,000	\$126,000,000	(\$15,000,000)	\$126,000,000	\$126,000,000	-
Total Reserves, Debt, and Other Budgets	\$756,210,128	\$18,653,595	\$737,556,533	\$43,414,080	\$780,970,613	(\$737,556,533)	\$799,624,208	\$799,624,208	
Capital:									
State Fiscal Recovery Fund - Capital	-	-	-	50,000,000	50,000,000	-	50,000,000	50,000,000	-
Total Capital	-	-	-	\$50,000,000	\$50,000,000	-	\$50,000,000	\$50,000,000	-
Total General Fund Budget	\$45,675,505,861	\$20,848,453,664	\$24,827,052,197	\$14,158,651,854	\$13,064,277,769	\$1,094,374,085	\$59,834,157,715	\$33,912,731,433	\$25,921,426,282

	Base Budget			<u>Le</u>	gislative Chang	es_		Revised Budget		
		_	Net	_	_	Net	_	_	Net	
	Requirements	Receipts	Appropriation	Requirements	Receipts	Appropriation	Requirements	Receipts	Appropriation	
Education:										
Community College System	1,604,773,074	385,085,099	1,219,687,975	80,599,973	(39,935,189)	120,535,162	1,685,373,047	345,149,910	1,340,223,137	
Public Instruction	12,182,234,990	2,165,914,580	10,016,320,410	964,242,042	53,643,882	910,598,160	13,146,477,032	2,219,558,462	10,926,918,570	
University of North Carolina	5,148,601,531	1,975,078,408	3,173,523,123	520,848,255	53,775,970	467,072,285	5,669,449,786	2,028,854,378	3,640,595,408	
Total Education	\$18,935,609,595	\$4,526,078,087	\$14,409,531,508	\$1,565,690,270	\$67,484,663	\$1,498,205,607	\$20,501,299,865	\$4,593,562,750	\$15,907,737,115	
Health and Human Services:										
Aging and Adult Services	122,881,371	78,586,616	44,294,755	8,808,799	682,568	8,126,231	131,690,170	79,269,184	52,420,986	
Central Management and Support	235,255,297	92,015,961	143,239,336	125,772,302	88,429,039	37,343,263	361,027,599	180,445,000	180,582,599	
Child Development and Early Education	807,780,318	579,117,011	228,663,307	11,657,344	(2,518,010)	14,175,354	819,437,662	576,599,001	242,838,661	
Health Benefits	14,864,874,323	10,941,688,914	3,923,185,409	3,955,876,163	3,354,145,305	601,730,858	18,820,750,486	14,295,834,219	4,524,916,267	
Health Service Regulation	76,231,658	55,319,711	20,911,947	2,155,829	283,429	1,872,400	78,387,487	55,603,140	22,784,347	
Mental Hlth/Dev. Disabl./Subs. Abuse Serv.	1,601,236,595	813,466,768	787,769,827	105,884,649	34,657,337	71,227,312	1,707,121,244	848,124,105	858,997,139	
Public Health	971,814,383	814,027,157	157,787,226	13,930,603	324,856	13,605,747	985,744,986	814,352,013	171,392,973	
Services for the Blind/Deaf/Hard of Hearing	42,596,973	33,827,639	8,769,334	525,788	209,667	316,121	43,122,761	34,037,306	9,085,455	
Social Services	1,962,379,539	1,767,412,891	194,966,648	36,148,460	14,439,699	21,708,761	1,998,527,999	1,781,852,590	216,675,409	
Vocational Rehabilitation Services	156,004,374	115,681,595	40,322,779	1,725,097	37,997	1,687,100	157,729,471	115,719,592	42,009,879	
Total Health and Human Services	\$20,841,054,831	\$15,291,144,263	\$5,549,910,568	\$4,262,485,034	\$3,490,691,887	\$771,793,147	\$25,103,539,865	\$18,781,836,150	\$6,321,703,715	
Agriculture, Natural, and Economic Resources										
Agriculture and Consumer Services	196,466,278	62,702,696	133,763,582	29,353,831	217,421	29,136,410	225,820,109	62,920,117	162,899,992	
Commerce	235,141,244	57,067,040	178,074,204	17,745,067	22,505	17,722,562	252,886,311	57,089,545	195,796,766	
Environmental Quality	255,007,643	167,819,309	87,188,334	15,194,167	322,036	14,872,131	270,201,810	168,141,345	102,060,465	
Labor	39,664,649	20,180,125	19,484,524	1,873,596	(734,650)	2,608,246	41,538,245	19,445,475	22,092,770	
Natural and Cultural Resources	232,222,477	42,719,903	189,502,574	45,855,121	3,999,146	41,855,975	278,077,598	46,719,049	231,358,549	
Wildlife Resources Commission	94,382,144	81,574,562	12,807,582	7,464,745	24,561	7,440,184	101,846,889	81,599,123	20,247,766	
Total Agriculture, Natural, and Economic R	\$1,052,884,435	\$432,063,635	\$620,820,800	\$117,486,527	\$3,851,019	\$113,635,508	\$1,170,370,962	\$435,914,654	\$734,456,308	
Justice and Public Safety:										
Administrative Office of the Courts	606,039,793	1,221,050	604,818,743	85,682,981	1,177,027	84,505,954	691,722,774	2,398,077	689,324,697	

		Base Budget		Le	gislative Chang	es	<u> </u>	Revised Budget	
		_	Net			Net			Net
	Requirements	Receipts	Appropriation	Requirements	Receipts	Appropriation	Requirements	Receipts	Appropriation
Indigent Defense Services	140,302,624	12,311,025	127,991,599	12,222,251	1,934,192	10,288,059	152,524,875	14,245,217	138,279,658
Justice	93,681,674	42,994,597	50,687,077	9,125,645	(2,432,040)	11,557,685	102,807,319	40,562,557	62,244,762
Public Safety	2,514,714,449	262,562,580	2,252,151,869	251,204,317	5,114,016	246,090,301	2,765,918,766	267,676,596	2,498,242,170
Total Justice and Public Safety	\$3,354,738,540	\$319,089,252	\$3,035,649,288	\$358,235,194	\$5,793,195	\$352,441,999	\$3,712,973,734	\$324,882,447	\$3,388,091,287
General Government:									
Administration	66,628,348	10,136,422	56,491,926	5,972,173	1,227,257	4,744,916	72,600,521	11,363,679	61,236,842
Administrative Hearings	7,934,389	1,260,671	6,673,718	605,942	12,543	593,399	8,540,331	1,273,214	7,267,117
Auditor	21,471,173	6,514,703	14,956,470	1,602,760	32,731	1,570,029	23,073,933	6,547,434	16,526,499
Budget and Management	8,978,843	131,780	8,847,063	1,960,725	425,628	1,535,097	10,939,568	557,408	10,382,160
Budget and Management - Special Approp.	2,000,000	-	2,000,000	3,517,000	=	3,517,000	5,517,000	-	5,517,000
Controller	26,552,574	816,202	25,736,372	6,078,947	40,192	6,038,755	32,631,521	856,394	31,775,127
Elections	7,758,931	102,000	7,656,931	435,661	14,122	421,539	8,194,592	116,122	8,078,470
General Assembly	74,667,502	561,000	74,106,502	6,933,096	153,449	6,779,647	81,600,598	714,449	80,886,149
Governor	6,615,513	898,760	5,716,753	148,590	11,128	137,462	6,764,103	909,888	5,854,215
Housing Finance Agency	10,660,000	-	10,660,000	-	-	-	10,660,000	-	10,660,000
Human Resources	9,429,624	100,888	9,328,736	477,419	16,078	461,341	9,907,043	116,966	9,790,077
Insurance	52,066,118	8,358,700	43,707,418	12,257,160	1,419,503	10,837,657	64,323,278	9,778,203	54,545,075
Industrial Commission	22,460,603	13,567,849	8,892,754	276,716	11,679	265,037	22,737,319	13,579,528	9,157,791
Lieutenant Governor	927,695	-	927,695	272,439	1,989	270,450	1,200,134	1,989	1,198,145
Military and Veterans Affairs	67,155,001	57,415,186	9,739,815	(54,718,831)	(57,245,182)	2,526,351	12,436,170	170,004	12,266,166
Revenue	155,096,811	63,311,155	91,785,656	21,581,025	167,356	21,413,669	176,677,836	63,478,511	113,199,325
Secretary of State	15,386,741	362,356	15,024,385	2,477,668	29,662	2,448,006	17,864,409	392,018	17,472,391
Treasurer	68,039,962	63,095,306	4,944,656	103,769	2,484	101,285	68,143,731	63,097,790	5,045,941
Treasurer - Other Retirement Plans/Benefits	33,220,423	1,200,000	32,020,423	35,000	(1,200,000)	1,235,000	33,255,423	-	33,255,423
Total General Government	\$657,050,251	\$227,832,978	\$429,217,273	\$10,017,259	(\$54,879,381)	\$64,896,640	\$667,067,510	\$172,953,597	\$494,113,913
Information Technology:									
Department of Information Technology	55,156,933	411,223	54,745,710	31,464,239	16,284,347	15,179,892	86,621,172	16,695,570	69,925,602

		Base Budget		Lec	islative Chang	<u>ies</u>		Revised Budget		
	Requirements	Receipts	Net Appropriation	Requirements	Receipts	Net Appropriation	Requirements	Receipts	Net Appropriation	
Total Information Technology	\$55,156,933	\$411,223	\$54,745,710	\$31,464,239	\$16,284,347	\$15,179,892	\$86,621,172	\$16,695,570	\$69,925,602	
Reserves, Debt, and Other Budgets:										
Debt Service										
State Treasurer - General Debt Service	739,593,748	18,653,595	720,940,153	(90,328,037)	630,612,116	(720,940,153)	649,265,711	649,265,711	-	
State Treasurer - Debt Service - Federal	1,616,380	-	1,616,380	(1,616,380)	-	(1,616,380)	-	-	-	
Subtotal Debt Service	\$741,210,128	\$18,653,595	\$722,556,533	(\$91,944,417)	\$630,612,116	(\$722,556,533)	\$649,265,711	\$649,265,711	-	
Statewide Reserves										
Statewide Reserves	-	-	-	64,646,670	-	64,646,670	64,646,670	-	64,646,670	
Statewide Enterprise Resource Planning	-	-	-	25,000,000	25,000,000	-	25,000,000	25,000,000	-	
State Capital & Infrastructure Gen. Fund App	15,000,000	-	15,000,000	(15,000,000)	-	(15,000,000)	-	-	-	
Subtotal Statewide Reserves	\$15,000,000	=	\$15,000,000	\$74,646,670	\$25,000,000	\$49,646,670	\$89,646,670	\$25,000,000	\$64,646,670	
Total Reserves, Debt, and Other Budgets	\$756,210,128	\$18,653,595	\$737,556,533	(\$17,297,747)	\$655,612,116	(\$672,909,863)	\$738,912,381	\$674,265,711	\$64,646,670	
Capital:										
State Fiscal Recovery Fund - Capital	-	-	-	-	-	-	-	-	-	
Total Capital	-	-	-	-	-	-	-	-	-	
Total General Fund Budget	\$45,652,704,713	\$20,815,273,033	\$24,837,431,680	\$6,328,080,776	\$4,184,837,846	\$2,143,242,930	\$51,980,785,489	\$25,000,110,879	\$26,980,674,610	

	Base Budget	Recurring Changes	Legislative Chan Nonrecurring Changes	Net Changes	FTE Changes	Revised Net Appropriation
Education:						
Community College System	1,219,687,975	56,857,485	39,661,952	96,519,437	11.000	1,316,207,412
Public Instruction	10,016,320,410	506,359,871	80,070,489	586,430,360	15.000	10,602,750,770
University of North Carolina	3,163,406,651	269,761,408	95,079,121	364,840,529	36.000	3,528,247,180
Total Education	\$14,399,415,036	\$832,978,764	\$214,811,562	\$1,047,790,326	62.000	\$15,447,205,362
Health and Human Services:						
Aging and Adult Services	44,294,755	5,702,341	483,374	6,185,715	-	50,480,470
Central Management and Support	143,211,097	32,601,993	16,366,556	48,968,549	1.000	192,179,646
Child Development and Early Education	228,663,307	11,784,050	2,218,470	14,002,520	(4.000)	242,665,827
Health Benefits	3,923,177,500	343,232,803	(289,074,008)	54,158,795	-	3,977,336,295
Health Service Regulation	20,911,947	785,724	3,313,206	4,098,930	-	25,010,877
Mental Hlth/Dev. Disabl./Subs. Abuse Serv.	787,769,825	21,954,585	33,404,967	55,359,552	3.000	843,129,377
Public Health	157,704,181	4,537,288	6,242,567	10,779,855	8.000	168,484,036
Services for the Blind/Deaf/Hard of Hearing	8,769,334	162,138	17,352	179,490	1.000	8,948,824
Social Services	194,966,648	6,224,869	18,466,271	24,691,140	-	219,657,788
Vocational Rehabilitation Services	40,320,526	619,333	775,994	1,395,327	-	41,715,853
Total Health and Human Services	\$5,549,789,120	\$427,605,124	(\$207,785,251)	\$219,819,873	9.000	\$5,769,608,993
Agriculture, Natural, and Economic Resources:						
Agriculture and Consumer Services	133,745,819	10,935,211	25,134,843	36,070,054	10.000	169,815,873
Commerce	178,074,204	10,140,032	28,446,731	38,586,763	(1.000)	216,660,967
Environmental Quality	87,194,513	6,057,074	13,640,711	19,697,785	24.000	106,892,298
abor	19,478,747	1,883,759	84,910	1,968,669	(1.000)	21,447,416
Natural and Cultural Resources	189,502,574	11,816,684	25,761,903	37,578,587	43.000	227,081,161
Wildlife Resources Commission	12,807,582	(484,936)	549,121	64,185	-	12,871,767
Total Agriculture, Natural, and Economic Resources	\$620,803,439	\$40,347,824	\$93,618,219	\$133,966,043	75.000	\$754,769,482
Justice and Public Safety:						
Administrative Office of the Courts	604,818,743	40,649,914	26,899,512	67,549,426	144.000	672,368,169

			Legislative Char	naes		
	Base Budget	Recurring Changes	Nonrecurring Changes	Net Changes	FTE Changes	Revised Net Appropriation
Indigent Defense Services	127,986,495	7,823,749	862,521	8,686,270	25.000	136,672,765
Justice	50,687,077	5,541,591	8,887,878	14,429,469	18.000	65,116,546
Public Safety	2,252,042,404	120,809,417	95,595,404	216,404,821	-	2,468,447,225
Total Justice and Public Safety	\$3,035,534,719	\$174,824,671	\$132,245,315	\$307,069,986	187.000	\$3,342,604,705
General Government:						
Administration	56,491,926	2,676,308	2,017,363	4,693,671	9.000	61,185,597
Administrative Hearings	6,661,033	79,333	99,158	178,491	2.000	6,839,524
Auditor	14,956,470	1,030,149	215,462	1,245,611	-	16,202,081
Budget and Management	8,847,063	427,594	5,531,255	5,958,849	5.000	14,805,912
Budget and Management - Special Approp.	2,000,000	(2,000,000)	31,935,413	29,935,413	-	31,935,413
Controller	25,736,372	2,369,520	80,384	2,449,904	-	28,186,276
Elections	7,656,931	182,413	5,028,244	5,210,657	-	12,867,588
General Assembly	74,106,502	2,750,328	2,668,841	5,419,169	(19.000)	79,525,671
Governor	5,716,753	(48,341)	22,257	(26,084)	-	5,690,669
Housing Finance Agency	10,660,000	-	-	-	-	10,660,000
Human Resources	9,328,736	(31,137)	32,157	1,020	(1.000)	9,329,756
Insurance	43,707,418	3,075,390	6,745,030	9,820,420	13.000	53,527,838
Industrial Commission	8,892,754	69,028	23,357	92,385	(2.000)	8,985,139
Lieutenant Governor	927,695	237,644	3,977	241,621	2.000	1,169,316
Military and Veterans Affairs	9,739,815	753,816	1,125,351	1,879,167	(3.750)	11,618,982
Revenue	91,788,708	18,558,333	334,713	18,893,046	(7.288)	110,681,754
Secretary of State	15,024,385	366,964	1,289,058	1,656,022	2.000	16,680,407
Treasurer	4,944,656	56,609	4,969	61,578	13.000	5,006,234
Treasurer - Other Retirement Plans/Benefits	32,020,423	885,000	=	885,000	-	32,905,423
Total General Government	\$429,207,640	\$31,438,951	\$57,156,989	\$88,595,940	12.962	\$517,803,580
Information Technology:						
Department of Information Technology	54,745,710	14,619,756	20,068,694	34,688,450	4.000	89,434,160

			Legislative Changes					
	Base Budget	Recurring Changes	Nonrecurring Changes	Net Changes	FTE Changes	Revised Net Appropriation		
Total Information Technology	\$54,745,710	\$14,619,756	\$20,068,694	\$34,688,450	4.000	\$89,434,160		
Reserves, Debt, and Other Budgets:								
Debt Service								
State Treasurer - General Debt Service	720,940,153	(720,940,153)	-	(720,940,153)	-	-		
State Treasurer - Debt Service - Federal	1,616,380	(1,616,380)	-	(1,616,380)	-	-		
Subtotal Debt Service	\$722,556,533	(\$722,556,533)	-	(\$722,556,533)	-	-		
Statewide Reserves								
Statewide Reserves	-	-	-	-	-	-		
Statewide Enterprise Resource Planning	-	-	-	-	-	-		
State Capital & Infrastructure Gen. Fund App	15,000,000	(15,000,000)	-	(15,000,000)	-	-		
Subtotal Statewide Reserves	\$15,000,000	(\$15,000,000)	-	(\$15,000,000)	-	-		
Total Reserves, Debt, and Other Budgets	\$737,556,533	(\$737,556,533)	-	(\$737,556,533)	-			
Capital:								
State Fiscal Recovery Fund - Capital	-	-	-	-	-	-		
Total Capital	-	-	-	-	-	-		
Total Net General Fund Budget	\$24,827,052,197	\$784,258,557	\$310,115,528	\$1,094,374,085	349.962	\$25,921,426,282		

			Legislative Chan	aes		
	Base Budget	Recurring Changes	Nonrecurring Changes	Net Changes	FTE Changes	Revised Net Appropriation
Education:						
Community College System	1,219,687,975	105,723,403	14,811,759	120,535,162	11.000	1,340,223,137
Public Instruction	10,016,320,410	820,599,910	89,998,250	910,598,160	15.000	10,926,918,570
University of North Carolina	3,173,523,123	440,171,152	26,901,133	467,072,285	67.000	3,640,595,408
Total Education	\$14,409,531,508	\$1,366,494,465	\$131,711,142	\$1,498,205,607	93.000	\$15,907,737,115
Health and Human Services:						
Aging and Adult Services	44,294,755	7,956,797	169,434	8,126,231	-	52,420,986
Central Management and Support	143,239,336	35,269,596	2,073,667	37,343,263	1.000	180,582,599
Child Development and Early Education	228,663,307	13,660,140	515,214	14,175,354	(4.000)	242,838,661
Health Benefits	3,923,185,409	724,529,900	(122,799,042)	601,730,858	-	4,524,916,267
Health Service Regulation	20,911,947	1,512,429	359,971	1,872,400	-	22,784,347
Mental Hlth/Dev. Disabl./Subs. Abuse Serv.	787,769,827	32,090,548	39,136,764	71,227,312	3.000	858,997,139
Public Health	157,787,226	6,228,357	7,377,390	13,605,747	8.000	171,392,973
Services for the Blind/Deaf/Hard of Hearing	8,769,334	290,907	25,214	316,121	1.000	9,085,455
Social Services	194,966,648	10,909,027	10,799,734	21,708,761	-	216,675,409
Vocational Rehabilitation Services	40,322,779	1,176,672	510,428	1,687,100	-	42,009,879
Total Health and Human Services	\$5,549,910,568	\$833,624,373	(\$61,831,226)	\$771,793,147	9.000	\$6,321,703,715
Agriculture, Natural, and Economic Resources:						
Agriculture and Consumer Services	133,763,582	14,104,528	15,031,882	29,136,410	10.000	162,899,992
Commerce	178,074,204	10,509,579	7,212,983	17,722,562	(1.000)	195,796,766
Environmental Quality	87,188,334	7,490,191	7,381,940	14,872,131	24.000	102,060,465
Labor	19,484,524	2,484,862	123,384	2,608,246	(1.000)	22,092,770
Natural and Cultural Resources	189,502,574	17,131,893	24,724,082	41,855,975	56.000	231,358,549
Wildlife Resources Commission	12,807,582	(131,195)	7,571,379	7,440,184	-	20,247,766
Total Agriculture, Natural, and Economic Resources	\$620,820,800	\$51,589,858	\$62,045,650	\$113,635,508	88.000	\$734,456,308
Justice and Public Safety:						
Administrative Office of the Courts	604,818,743	64,119,886	20,386,068	84,505,954	149.000	689,324,697

			Legislative Chan	aes		
	Base Budget	Recurring Changes	Nonrecurring Changes	Net Changes	FTE Changes	Revised Net Appropriation
Indigent Defense Services	127,991,599	9,849,733	438,326	10,288,059	25.000	138,279,658
Justice	50,687,077	8,214,713	3,342,972	11,557,685	18.000	62,244,762
Public Safety	2,252,151,869	222,504,650	23,585,651	246,090,301	95.000	2,498,242,170
Total Justice and Public Safety	\$3,035,649,288	\$304,688,982	\$47,753,017	\$352,441,999	287.000	\$3,388,091,287
General Government:						
Administration	56,491,926	4,065,041	679,875	4,744,916	8.000	61,236,842
Administrative Hearings	6,673,718	482,874	110,525	593,399	3.500	7,267,117
Auditor	14,956,470	1,474,905	95,124	1,570,029	-	16,526,499
Budget and Management	8,847,063	989,679	545,418	1,535,097	8.000	10,382,160
Budget and Management - Special Approp.	2,000,000	(2,000,000)	5,517,000	3,517,000	-	5,517,000
Controller	25,736,372	5,921,948	116,807	6,038,755	-	31,775,127
Elections	7,656,931	380,497	41,042	421,539	-	8,078,470
General Assembly	74,106,502	5,046,202	1,733,445	6,779,647	(19.000)	80,886,149
Governor	5,716,753	105,120	32,342	137,462	-	5,854,215
Housing Finance Agency	10,660,000	-	-	-	-	10,660,000
Human Resources	9,328,736	414,613	46,728	461,341	(1.000)	9,790,077
Insurance	43,707,418	4,412,715	6,424,942	10,837,657	13.000	54,545,075
Industrial Commission	8,892,754	231,096	33,941	265,037	(2.000)	9,157,791
Lieutenant Governor	927,695	264,671	5,779	270,450	2.000	1,198,145
Military and Veterans Affairs	9,739,815	939,514	1,586,837	2,526,351	(3.750)	12,266,166
Revenue	91,785,656	20,927,290	486,379	21,413,669	(7.288)	113,199,325
Secretary of State	15,024,385	1,631,568	816,438	2,448,006	2.000	17,472,391
Treasurer	4,944,656	94,064	7,221	101,285	13.000	5,045,941
Treasurer - Other Retirement Plans/Benefits	32,020,423	1,235,000	-	1,235,000	-	33,255,423
Total General Government	\$429,217,273	\$46,616,797	\$18,279,843	\$64,896,640	16.462	\$494,113,913
Information Technology:						
Department of Information Technology	54,745,710	15,080,071	99,821	15,179,892	4.000	69,925,602

			Legislative Changes					
	Base Budget	Recurring Changes	Nonrecurring Changes	Net Changes	FTE Changes	Revised Net Appropriation		
Total Information Technology	\$54,745,710	\$15,080,071	\$99,821	\$15,179,892	4.000	\$69,925,602		
Reserves, Debt, and Other Budgets:								
Debt Service								
State Treasurer - General Debt Service	720,940,153	(720,940,153)	-	(720,940,153)	-	-		
State Treasurer - Debt Service - Federal	1,616,380	(1,616,380)	-	(1,616,380)	-	-		
Subtotal Debt Service	\$722,556,533	(\$722,556,533)	-	(\$722,556,533)	-	•		
Statewide Reserves								
Statewide Reserves	-	64,646,670	-	64,646,670	-	64,646,670		
Statewide Enterprise Resource Planning	-	-	-	-	-	-		
State Capital & Infrastructure Gen. Fund App	15,000,000	(15,000,000)	-	(15,000,000)	-	-		
Subtotal Statewide Reserves	\$15,000,000	\$49,646,670	-	\$49,646,670	-	\$64,646,670		
Total Reserves, Debt, and Other Budgets	\$737,556,533	(\$672,909,863)	-	(\$672,909,863)	-	\$64,646,670		
Capital:								
State Fiscal Recovery Fund - Capital	-	-	-	-	-	-		
Total Capital	-	-	-	-	-			
Total Net General Fund Budget	\$24,837,431,680	\$1,945,184,683	\$198,058,247	\$2,143,242,930	497.462	\$26,980,674,610		

Summary of General Fund Total Requirements FTE Fiscal Year 2021-22 2021 Legislative Session

	Base	Legislative	<u>Changes</u>	Revised
	Total Requirements	Net Appropriation	Receipts	Total Requirements
Education:				
Community College System	221.550	9.000	2.000	232.550
Public Instruction	1,063.587	15.000	-	1,078.587
University of North Carolina	35,522.314	34.000	2.000	35,558.314
Total Education	36,807.451	58.000	4.000	36,869.451
Health and Human Services:				
Aging and Adult Services	77.000	_	-	77.000
Central Management and Support	988.000	(3.000)	4.000	989.000
Child Development and Early Education	336.000	-	(4.000)	332.000
Health Benefits	469.000	_	-	469.000
Health Service Regulation	578.500	_	_	578.500
Mental Hlth/Dev. Disabl./Subs. Abuse Serv.	11,271.100	_	3.000	11,274.100
Public Health	1,960.960	8.000	-	1,968.960
Services for the Blind/Deaf/Hard of Hearing	335.510	0.213	0.787	336.510
Social Services	402.000	-	-	402.000
Vocational Rehabilitation Services	989.250	_		989.250
Total Health and Human Services	17,407.320	5.213	3.787	17,416.320
Agriculture, Natural, and Economic Resources:				
	4 044 504	10,000		1 004 504
Agriculture and Consumer Services	1,811.521	10.000	-	1,821.521
Commerce	172.051	(1.000)	(2,000)	171.051
Environmental Quality	1,097.871	26.000	(2.000)	1,121.871
Labor	378.000	8.250	(9.250)	377.000
Natural and Cultural Resources	1,860.821	43.000		1,903.821
Wildlife Resources Commission Total Agriculture, Natural, and Economic Resourc	655.000 5,975.264	86.250	(11.250)	655.000 6,050.264
	,		, ,	, , , , , , , , , , , , , , , , , , ,
Justice and Public Safety:				
Administrative Office of the Courts	5,970.250	144.000	_	6,114.250
Indigent Defense Services	554.000	25.000	-	579.000
Justice	789.885	18.000	-	807.885
Public Safety	24,727.416	(27.750)	27.750	24,727.416
Total Justice and Public Safety	32,041.551	159.250	27.750	32,228.551
General Government:				
Administration	356.149	7.000	2.000	365.149
Administrative Hearings	55.790	1.000	1.000	57.790
Auditor	160.000	-	-	160.000
Budget and Management	55.000	1.000	4.000	60.000
Budget and Management - Special Approp.	-	-	-	
Controller	167.454	-	-	167.454
Elections	66.000	-	-	66.000
General Assembly	540.350	(19.000)		521.350
Governor	52.000	-	-	52.000
Housing Finance Agency	-	_	_	
Human Resources	63.550	(1.000)	_	62.550
	452.137	()	13.000	465.137

Summary of General Fund Total Requirements FTE Fiscal Year 2021-22 2021 Legislative Session

	Base	Legislative	Revised	
	Total Requirements	Net Appropriation	Receipts	Total Requirements
Industrial Commission	146.204	(2.000)	-	144.204
Lieutenant Governor	7.000	2.000	-	9.000
Military and Veterans Affairs	91.750	6.000	(9.750)	88.000
Revenue	1,463.386	(7.288)	=	1,456.098
Secretary of State	178.553	2.000	-	180.553
Treasurer	397.600	13.000	-	410.600
Treasurer - Other Retirement Plans/Benefits	-	-	-	
Total General Government	4,252.923	2.712	10.250	4,265.885
Information Technology:				
Department of Information Technology	107.750	4.000	-	111.750
Total Information Technology	107.750	4.000	-	111.750
Reserves, Debt, and Other Budgets:				
Debt Service				
State Treasurer - General Debt Service	-	-	-	
State Treasurer - Debt Service - Federal	-	-	-	
Subtotal Debt Service	-	-	-	
Statewide Reserves				
Statewide Reserves	-	-	-	
Statewide Enterprise Resource Planning	-	-	-	
State Capital & Infrastructure Gen. Fund App	-	-	-	
Subtotal Statewide Reserves	-	-	-	
Total Reserves, Debt, and Other Budgets	-	-	-	
Capital:				
State Fiscal Recovery Fund - Capital	_	_		
Total Capital	-	-	-	
Total General Fund Budget	96,592.259	315.425	34.537	96,942.221

Summary of General Fund Total Requirements FTE Fiscal Year 2022-23 2021 Legislative Session

	Base	Legislative	<u>Changes</u>	Revised
	Total Requirements	Net Appropriation	Receipts	Total Requirements
Education:				
Community College System	221.550	9.000	2.000	232.550
Public Instruction	1,063.587	15.000	-	1,078.587
University of North Carolina	35,522.314	65.000	2.000	35,589.314
Total Education	36,807.451	89.000	4.000	36,900.451
Health and Human Services:				
Aging and Adult Services	77.000	-	-	77.000
Central Management and Support	988.000	(3.000)	4.000	989.000
Child Development and Early Education	336.000	-	(4.000)	332.000
Health Benefits	469.000	_	-	469.000
Health Service Regulation	578.500	_	-	578.500
Mental Hlth/Dev. Disabl./Subs. Abuse Serv.	11,271.100	_	3.000	11,274.100
Public Health	1,960.960	8.000	-	1,968.960
Services for the Blind/Deaf/Hard of Hearing	335.510	0.213	0.787	336.510
Social Services	402.000	-	-	402.000
Vocational Rehabilitation Services	989.250	_	_	989.250
Total Health and Human Services	17,407.320	5.213	3.787	17,416.320
Agriculture, Natural, and Economic Resources:				
Agriculture and Consumer Services	1,811.521	10.000		1,821.521
Commerce	172.051	(1.000)		171.051
Environmental Quality	1,097.871	26.000	(2.000)	1,121.871
Labor	378.000	8.250	(9.250)	377.000
Natural and Cultural Resources	1,860.821	56.000	(9.230)	1,916.821
Wildlife Resources Commission	655.000	30.000		655.000
Total Agriculture, Natural, and Economic Resource	5,975.264	99.250	(11.250)	6,063.264
lustice and Public Cefety				
Justice and Public Safety:	5 070 050	4.40.000		0.440.050
Administrative Office of the Courts	5,970.250	149.000	-	6,119.250
Indigent Defense Services	554.000	25.000	-	579.000
Justice D. H. B. Cafette	789.885	18.000		807.885
Public Safety Total Justice and Public Safety	24,727.416 32,041.551	67.250 259.250	27.750 27.750	24,822.416 32,328.551
	,,,,,,,,,,,,,,,,,,,,,,,,,,,,,,,,,,,,,,,			. ,
General Government:				
Administration	356.149	6.000	2.000	364.149
Administrative Hearings	55.790	2.500	1.000	59.290
Auditor	160.000	-	-	160.000
Budget and Management	55.000	4.000	4.000	63.000
Budget and Management - Special Approp.	-	-	-	-
Controller	167.454	-	-	167.454
Elections	66.000	-	-	66.000
General Assembly	540.350	(19.000)	-	521.350
Governor	52.000	-		52.000
Housing Finance Agency	-	-	-	-
Human Resources	63.550	(1.000)	-	62.550
Insurance	452.137	-	13.000	465.137

Summary of General Fund Total Requirements FTE Fiscal Year 2022-23 2021 Legislative Session

	Base	Legislative	Revised	
	Total Requirements	Net Appropriation	Receipts	Total Requirements
Industrial Commission	146.204	(2.000)	-	144.204
Lieutenant Governor	7.000	2.000	-	9.000
Military and Veterans Affairs	91.750	6.000	(9.750)	88.000
Revenue	1,463.386	(7.288)	-	1,456.098
Secretary of State	178.553	2.000	-	180.553
Treasurer	397.600	13.000	-	410.600
Treasurer - Other Retirement Plans/Benefits	-	-	-	
Total General Government	4,252.923	6.212	10.250	4,269.385
Information Technology:				
Department of Information Technology	107.750	4.000	-	111.750
Total Information Technology	107.750	4.000	-	111.750
Reserves, Debt, and Other Budgets:				
Debt Service				
State Treasurer - General Debt Service	-	-	-	
State Treasurer - Debt Service - Federal	-	-	-	
Subtotal Debt Service	-	-	-	
Statewide Reserves				
Statewide Reserves	-	-	-	
Statewide Enterprise Resource Planning	-	-	-	
State Capital & Infrastructure Gen. Fund App	-	-	-	
Subtotal Statewide Reserves	-	-	-	
Total Reserves, Debt, and Other Budgets	-	-	-	
Capital:				
State Fiscal Recovery Fund - Capital	-	-	-	
Total Capital	-	-	-	
Total General Fund Budget	96,592.259	462.925	34.537	97,089.721

Education Section B

Community College System Budget Code 16800

	FY 2021-22	FY 2022-23
Base Budget		
Requirements	\$1,604,773,074	\$1,604,773,074
Receipts	\$385,085,099	\$385,085,099
Net Appropriation	\$1,219,687,975	\$1,219,687,975
Legislative Changes		
Requirements	\$214,370,497	\$80,599,973
Receipts	\$117,851,060	(\$39,935,189)
Net Appropriation	\$96,519,437	\$120,535,162
Revised Budget		
Requirements	\$1,819,143,571	\$1,685,373,047
Receipts	\$502,936,159	\$345,149,910
Net Appropriation	\$1,316,207,412	\$1,340,223,137
Ger	neral Fund FTE	
Base Budget	221.550	221.550
Legislative Changes	11.000	11.000
Revised Budget	232.550	232.550
•		

Comr	nunity College System									
Budg	et Code 16800		Base Budget		<u>Le</u>	gislative Change	<u>s</u>	<u>i</u>	Revised Budget	
Fund				Net			Net			Net
Code	1 0.110 110111	Requirements	Receipts	Appropriation	Requirements	Receipts	Appropriation	Requirements	Receipts	Appropriation
1100	Executive Division	4,773,111	950,707	3,822,404	212,318	212,318	-	4,985,429	1,163,025	3,822,404
1200	Technology Solutions	10,647,640	-	10,647,640	2,247,301	-	2,247,301	12,894,941	-	12,894,941
1300	Business and Finance	3,157,249	354,576	2,802,673	-	-	-	3,157,249	354,576	2,802,673
1400	Programs and Student Services	15,544,904	12,133,259	3,411,645	-	-	-	15,544,904	12,133,259	3,411,645
1500	Economic Development Division	4,965,065	2,694,778	2,270,287	-	-	-	4,965,065	2,694,778	2,270,287
1600	State Aid - Institutions	-	-	_	-	-	-	-	-	
1620	Curriculum Instruction	729,428,562	315,496,680	413,931,882	-	(1,448,064)	1,448,064	729,428,562	314,048,616	415,379,946
1621	Basic Skill Instruction	59,949,894	16,702,172	43,247,722	-	-	-	59,949,894	16,702,172	43,247,722
1622	Cont. Ed. and Workforce Development	136,937,815	14,785,962	122,151,853	500,000	-	500,000	137,437,815	14,785,962	122,651,853
1623	Equipment and Instructional Resources	51,962,762	-	51,962,762	-	-	-	51,962,762	-	51,962,762
1624	Specialized Centers and Programs	21,321,613	5,107,576	16,214,037	13,698,500	-	13,698,500	35,020,113	5,107,576	29,912,537
1625	Institutional and Academic Support	548,810,070	-	548,810,070	4,079,413	-	4,079,413	552,889,483	-	552,889,483
1701	Board of Postsecondary Credentials	-	-	-	-	-	-	-	-	
1900	Reserves and Transfers	17,274,389	16,859,389	415,000	21,425,000	-	21,425,000	38,699,389	16,859,389	21,840,000
xxxx	State Fiscal Recovery Fund	-	-	-	145,021,724	145,021,724	-	145,021,724	145,021,724	
Rese	ve for Salaries and Benefits									
N/A	State Health Plan - System Office	-	-	-	122,509	-	122,509	122,509	-	122,509
N/A	Community Colleges - Min. Wage	-	-	-	200,000	-	200,000	200,000	-	200,000
N/A	Compensation Increase Reserve - Commun	-	-	-	30,050,000	-	30,050,000	30,050,000	-	30,050,000
N/A	Compensation Increase Reserve - System	-	-	-	467,351	-	467,351	467,351	-	467,351
N/A	State Health Plan - Community Colleges	-	-	-	11,712,878	-	11,712,878	11,712,878	-	11,712,878
N/A	State Retirement Contributions - Communit	-	-	-	11,246,275	-	11,246,275	11,246,275	-	11,246,275
N/A	State Retirement Contributions - System Off	-	-	-	174,900	-	174,900	174,900	-	174,900
N/A	Unfunded Liability Solvency Reserve - Com	-	-	-	-	-	-	-	-	
N/A	Unfunded Liability Solvency Reserve - Syst	-	-	-	-	-	-	-	-	
N/A	Community Colleges - Faculty Recruitment/	-	-	-	8,660,000	-	8,660,000	8,660,000	-	8,660,000
Techi	nical and Formula Adjustments									
	Enrollment Growth Adjustment	-	-	-	(35,447,672)	(25,934,918)	(9,512,754)	(35,447,672)	(25,934,918)	(9,512,754)

Total	\$1,604,773,074	\$385,085,099	\$1,219,687,975	\$214,370,497	\$117,851,060	\$96,519,437	\$1,819,143,571	\$502,936,159	\$1,316,207,412

Community College System									
Budget Code 16800		Base Budget		<u>Le</u>	gislative Change	<u>s</u>	<u> </u>	Revised Budget	
Fund			Net			Net			Net
Code Fund Name	Requirements	Receipts	Appropriation	Requirements	Receipts	Appropriation	Requirements	Receipts	Appropriation
1100 Executive Division	4,773,111	950,707	3,822,404	212,318	212,318	-	4,985,429	1,163,025	3,822,404
1200 Technology Solutions	10,647,640	-	10,647,640	1,497,301	-	1,497,301	12,144,941	-	12,144,941
1300 Business and Finance	3,157,249	354,576	2,802,673	-	-	-	3,157,249	354,576	2,802,673
1400 Programs and Student Services	15,544,904	12,133,259	3,411,645	-	-	-	15,544,904	12,133,259	3,411,645
1500 Economic Development Division	4,965,065	2,694,778	2,270,287	-	-	-	4,965,065	2,694,778	2,270,287
1600 State Aid - Institutions	-	-	-	-	-	-	-		-
1620 Curriculum Instruction	729,428,562	315,496,680	413,931,882	-	(1,448,064)	1,448,064	729,428,562	314,048,616	415,379,946
1621 Basic Skill Instruction	59,949,894	16,702,172	43,247,722	-	-	-	59,949,894	16,702,172	43,247,722
1622 Cont. Ed. and Workforce Development	136,937,815	14,785,962	122,151,853	250,000	-	250,000	137,187,815	14,785,962	122,401,853
1623 Equipment and Instructional Resources	51,962,762	-	51,962,762	-	-	-	51,962,762	-	51,962,762
1624 Specialized Centers and Programs	21,321,613	5,107,576	16,214,037	4,883,500	-	4,883,500	26,205,113	5,107,576	21,097,537
1625 Institutional and Academic Support	548,810,070	-	548,810,070	4,079,413	-	4,079,413	552,889,483	-	552,889,483
1701 Board of Postsecondary Credentials	-	-	-	=	=	-	-	-	-
1900 Reserves and Transfers	17,274,389	16,859,389	415,000	(11,712,500)	(15,785,000)	4,072,500	5,561,889	1,074,389	4,487,500
xxxx State Fiscal Recovery Fund	-	-	-	-	-	-	-	-	-
Reserve for Salaries and Benefits									
N/A State Health Plan - System Office	-	-	-	189,331	-	189,331	189,331	-	189,331
N/A Community Colleges - Min. Wage	-	-	-	1,500,000	-	1,500,000	1,500,000	-	1,500,000
N/A Compensation Increase Reserve - Commun	-	-	-	60,100,000	-	60,100,000	60,100,000	-	60,100,000
N/A Compensation Increase Reserve - System	-	=	-	934,702	-	934,702	934,702	=	934,702
N/A State Health Plan - Community Colleges	-	=	-	18,101,721	-	18,101,721	18,101,721	=	18,101,721
N/A State Retirement Contributions - Communit	-	-	-	20,354,830	-	20,354,830	20,354,830	-	20,354,830
N/A State Retirement Contributions - System Off	-	=	-	316,554	-	316,554	316,554	=	316,554
N/A Unfunded Liability Solvency Reserve - Com	-	=	-	2,974,221	2,974,221	-	2,974,221	2,974,221	-
N/A Unfunded Liability Solvency Reserve - Syst	-	-	-	46,254	46,254	-	46,254	46,254	-
N/A Community Colleges - Faculty Recruitment/	-	-	-	12,320,000	-	12,320,000	12,320,000	-	12,320,000
Technical and Formula Adjustments									
N/A Enrollment Growth Adjustment	-	=	-	(35,447,672)	(25,934,918)	(9,512,754)	(35,447,672)	(25,934,918)	(9,512,754)

Total	\$1,604,773,074	\$385,085,099	\$1,219,687,975	\$80,599,973	(\$39,935,189)	\$120,535,162 \$1,685,373,047	\$345,149,910	\$1,340,223,137

Summary of General Fund Total Requirements FTE Fiscal Year 2021-22 2021 Legislative Session

Community College System							
Budget Code 16800		Base	Legislative	Changes	Revised		
Fund Code	Fund Name	Total Requirements	Net Appropriation	Receipts	Total Requirements		
1100	Executive Division	33.700	-	2.000	35.700		
1200	Technology Solutions	73.000	9.000	-	82.000		
1300	Business and Finance	30.000	-	-	30.000		
1400	Programs and Student Services	53.000	-	-	53.000		
1500	Economic Development Division	31.850	-	-	31.850		
1600	State Aid - Institutions	-	-	-			
1620	Curriculum Instruction	-	-	-			
1621	Basic Skill Instruction	-	-	-			
1622	Cont. Ed. and Workforce Development	-	-	-			
1623	Equipment and Instructional Resources	-	-	-			
1624	Specialized Centers and Programs	-	-	-			
1625	Institutional and Academic Support	-	-	-			
1701	Board of Postsecondary Credentials	-	-	-			
1900	Reserves and Transfers	-	-	-			
XXXX	State Fiscal Recovery Fund	-	-	-			
Total F	TE	221.550	9.000	2.000	232.550		

Summary of General Fund Total Requirements FTE Fiscal Year 2022-23 2021 Legislative Session

Community College System							
Budget Code 16800		Base	Legislative	Revised			
Fund Code	Fund Name	Total Requirements	Net Appropriation	Receipts	Total Requirements		
1100	Executive Division	33.700	-	2.000	35.700		
1200	Technology Solutions	73.000	9.000	-	82.000		
1300	Business and Finance	30.000	-	-	30.000		
1400	Programs and Student Services	53.000	-	-	53.000		
1500	Economic Development Division	31.850	-	-	31.850		
1600	State Aid - Institutions	-	-	-	-		
1620	Curriculum Instruction	-	-	-	-		
1621	Basic Skill Instruction	-	-	-	-		
1622	Cont. Ed. and Workforce Development	-	-	-	-		
1623	Equipment and Instructional Resources	-	-	-	-		
1624	Specialized Centers and Programs	-	-	-	-		
1625	Institutional and Academic Support	-	-	-	-		
1701	Board of Postsecondary Credentials	-	-	-	-		
1900	Reserves and Transfers	-	-	-	-		
XXXX	State Fiscal Recovery Fund	-	-	-	-		
Total F	TE	221.550	9.000	2.000	232.550		

Conference Report on the Base, Capital and Expansion Budget

16800-Community College System

Re	commended Base Budget		FY 2021-22	FY 2022-23	
Re	quirements	\$	1,604,773,074 \$	1,604,773,074 385,085,099	
Le	ss: Receipts	\$_	385,085,099 \$		
Net Appropriation			1,219,687,975	1,219,687,975	
FT	E		221.550	221.550	
Le	gislative Changes				
Re	serve for Salaries and Benefits				
1	Compensation Increase Reserve - Community Colleges	Requirements \$	30,050,000R	\$ 60,100,000R	
	Provides funding for an across-the-board salary increase of 2.5% in FY 2021-22, and an additional across-the-board salary increase of 2.5% in FY 2022-23.	Less: Receipts \$ Net Appropriation \$ FTE	30,050,000	\$ <u>-</u> \$ 60,100,000	
2	Community Colleges - Faculty Recruitment/Retention	Requirements \$	8,660,000R	\$ 12,320,000R	
	Creates a new funding source to recruit and retain community	Less: Receipts \$	-	\$ -	
	college faculty in high demand fields.	Net Appropriation \$	8,660,000	\$ 12,320,000 -	
3	Community Colleges - Min. Wage	Requirements \$	200,000R	\$ 1,500,000R	
	Provides funding to implement a \$13/hour minimum wage for State-funded local employees in FY 2021-22 and a \$15/hour minimum wage in FY 2022-23.	Less: Receipts \$		\$ -	
		Net Appropriation \$ FTE	200,000	\$ 1,500,000	
4	Compensation Increase Reserve - System Office Provides funding for an across-the-board salary increase of 2.5% in FY 2021-22, and an additional across-the-board salary increase of 2.5% in FY 2022-23.	Requirements \$	467,351R	\$ 934,702R	
		Less: Receipts \$	-	\$ -	
		Net Appropriation \$ FTE	467,351 -	\$ 934,702	
5	State Retirement Contributions - Community Colleges	Requirements \$	5,297,832R	\$ 11,710,998R	
	Increases the State's contribution for members of the Teachers' and State Employees' Retirement System (TSERS) supported by the General Fund to fund the actuarially determined contribution and retiree medical premiums, and to provide one-time cost-of-living supplements to retirees of 2% in FY 2021-22 and 3% in FY 2022-23.	·	5,948,443NR	8,643,832NR	
		Less: Receipts \$	<u>-</u>	\$	
		Net Appropriation \$ FTE	11,246,275 -	\$ 20,354,830 -	
6	State Retirement Contributions - System Office	Requirements \$	82,391R	\$ 182,127R	
	Increases the State's contribution for members of the Teachers' and State Employees' Retirement System (TSERS) supported by the General Fund to fund the actuarially determined contribution and retiree medical premiums, and to		92,509NR	134,427NR	
		Less: Receipts \$		\$	
		Net Appropriation \$	174,900	\$ 316,554	
	provide one-time cost-of-living supplements to retirees of 2% in FY 2021-22 and 3% in FY 2022-23.	FTE	-	-	
7	State Health Plan - Community Colleges	Requirements \$	11,712,878R	\$ 18,101,721R	
	Provides additional funding to continue health benefit coverage for enrolled active employees supported by the	Less: Receipts \$	-	\$	
	General Fund for the 2021-23 fiscal biennium.	Net Appropriation \$ FTE	11,712,878 -	\$ 18,101,721 -	
8	State Health Plan - System Office Requirements		122,509R	\$ 189,331R	
	Provides additional funding to continue health benefit	Less: Receipts \$	<u>-</u>	\$	
	coverage for enrolled active employees supported by the General Fund for the 2021-23 fiscal biennium.	Net Appropriation \$ FTE	122,509	\$ 189,331	

Со	nference Report on the Base, Capital and Expansion Budget			FY 2021-22	<u>F`</u>	Y 2022-23
9	Unfunded Liability Solvency Reserve - Community Colleges	Requirements Less: Receipts Net Appropriation FTE	\$ \$_	- -	\$ \$_	2,974,221NR 2,974,221NR
	Allocates funds from the Unfunded Liability Solvency Reserve to pay additional contributions to the Teachers' and State Employees' Retirement System and Retiree Health Benefit Fund.		\$	-	\$	-
10	Unfunded Liability Solvency Reserve - System Office	Requirements	\$	-	\$	46,254NR
	Allocates funds from the Unfunded Liability Solvency Reserve to pay additional contributions to the Teachers' and State Employees' Retirement System and Retiree Health Benefit Fund.	Less: Receipts Net Appropriation FTE	\$_	<u>-</u>	\$_	46,254NR
			\$	-	\$	-
	ate Fiscal Recovery Fund nd Code: xxxx	Requirements Less: Receipts	\$ \$		\$ \$	- -
		Net Appropriation	\$	- (\$	-
		FTE		_		-
11	State Fiscal Recovery Fund - Premium Pay Bonuses - Community Colleges Fund Code: xxxx	Requirements Less: Receipts	\$ \$	31,385,903NR 31,385,903NR		- -
	ovides a \$1,000 bonus for full-time State employees and cal education employees, regardless of funding source. So provides an additional \$500 bonus to employees in at cast one of the following employee groups: 1) Employees than annual salary of less than \$75,000, 2) Law inforcement officers, 3) Employees in the Department of ablic Safety, Division of Adult Correction and Juvenile stice, with job duties requiring frequent in-person contact, 4) Employees of the Department of Health and Human envices in a position at a 24-hour residential or treatment cility.	Net Appropriation FTE	\$	- -	\$	- -
12	State Fiscal Recovery Fund - Premium Pay Bonuses - System Office	Requirements	\$	331,399NR		-
	Fund Code: xxxx	Less: Receipts	\$_	331,399NR	_	<u>-</u>
	Provides a \$1,000 bonus for full-time State employees and local education employees, regardless of funding source. Also provides an additional \$500 bonus to employees in at least one of the following employee groups: 1) Employees with an annual salary of less than \$75,000, 2) Law enforcement officers, 3) Employees in the Department of Public Safety, Division of Adult Correction and Juvenile Justice, with job duties requiring frequent in-person contact, or 4) Employees of the Department of Health and Human Services in a position at a 24-hour residential or treatment facility.	Net Appropriation FTE	١٥	-	\$	-
13	Budget Stabilization Fund Code: xxxx	Requirements	\$	79,983,422NR		-
	Allocates budget stabilization funds for community colleges	Less: Receipts	\$_	79,983,422NR	-	<u>-</u>
	that experienced a decline in enrollment due to the COVID-19 pandemic.	Net Appropriation FTE	Þ	-	\$	-
14	Broadband Access for Rural Community Colleges Fund Code: xxxx	Requirements Less: Receipts Net Appropriation	\$	15,000,000 NR		-
	Allocates funds to improve broadband access for 25 rural		\$_ \$	15,000,000 NR -	\$ \$	<u>-</u> -
	community colleges.	FTE		-		-

Coi	nference Report on the Base, Capital and Expansion Budget		FY 2021-22	FY 2022-23
15	Apprenticeship Program Expansion Fund Code: xxxx	Requirements	\$ 12,000,000 NF	
	Allocates funds to temporarily expand apprenticeship	Less: Receipts	\$ 12,000,000 NF	₹\$
	opportunities for youth ages 16 to 25 in high-demand fields, including surveying, engineering, and construction, at small businesses located in Tier 1 and Tier 2 counties.	Net Appropriation FTE	\$ - -	\$ - -
16	Longleaf Commitment Student Support Services Fund Code: xxxx	Requirements	\$ 6,000,000 NF	
	Allocates funds to temporarily expand outreach and student advising capacity in support of the Longleaf Commitment grant program, which is for community college students who are from low or moderate income families.	Less: Receipts Net Appropriation S FTE	\$6,000,000NF \$ -	\$ <u>-</u> \$ -
17	Cape Fear Botanical Gardens Fund Code: xxxx	Requirements	\$ 321,000 NF	
	Allocates funds for economic assistance to the Cape Fear Botanical Gardens to mitigate the impacts of the COVID-19 pandemic.	Less: Receipts Net Appropriation FTE	\$321,000 NF \$	\$ -
Sta	te Fiscal Recovery Fund Revised Budget	Requirements	\$ 145,021,724	\$ -
		Less: Receipts		\$ <u>-</u>
		Net Appropriation	\$ 0	-
		FTE	-	-
Tec	hnical and Formula Adjustments			
18	Enrollment Growth Adjustment	Requirements	\$ (35,447,672)R	\$ (35,447,672)R
	Adjusts funds for FY 2021-22 based on the decrease in community college enrollment. Community College System total enrollment decreased by 9,392 full-time equivalent students from the budgeted amount, a decline of 4.0 percent.	Less: Receipts	\$(25,934,918)R	\$(25,934,918)R
		Net Appropriation FTE	\$ (9,512,754) -	\$ (9,512,754)
Executive Division Fund Code: 1100, 1701		Requirements Less: Receipts		\$ 4,773,111 \$ 950,707
		Net Appropriation		\$ 3,822,404
		FTE	33.700	33.700
19	Capital and Infrastructure Staff Fund Code: 1100	Requirements	\$ 212,318R	\$ 212,318R
	Provides funds from the State Capital and Infrastructure Fund (SCIF) for 2 positions at the Community College System Office to assist in the management of capital projects, including operating costs for each position.	Less: Receipts Net Appropriation FTE	\$ 212,318 R \$ 2.000	\$ 212,318R \$ - 2.000
Exe	ecutive Division Revised Budget	Requirements	\$ 4,985,429	\$ 4,985,429
		Less: Receipts	\$ 1,163,025	\$ 1,163,025
		Net Appropriation	\$ 3,822,404	\$ 3,822,404
		FTE	35.700	35.700
	hnology Solutions nd Code: 1200	Requirements Less: Receipts		\$ 10,647,640 \$ -
		Net Appropriation	\$ 10,647,640	\$ 10,647,640
		FTE	73.000	73.000

Со	nference Report on the Base, Capital and Expansion Budget			FY 2021-22	FY	2022-23
20	Cybersecurity Support Fund Code: 1200	Requirements	\$	1,497,301 R 750,000 N		1,497,301R
	Provides recurring funds for 9 Information Technology (IT)	Less: Receipts	\$	-	`\$	-
	Security and Compliance Manager II positions and associated operating costs to assist community colleges in preventing	Net Appropriation	\$	2,247,301	\$	1,497,301
	and responding to cyberattacks. Also, nonrecurring funds are provided for a security engineering and technical assistance plan.	FTE		9.000		9.000
21	IT Subscription Support Fund Code: 1200	Requirements Less: Receipts	\$ \$	24,664R	\$ \$	24,664R
	Provides funds to support costs associated with IT subscriptions. The revised net appropriation for this purpose is \$24,664 in each year of the biennium.	Net Appropriation	-	24,664	\$	24,664
22	Base Budget Correction Fund Code: 1200	Requirements	\$	(24,664)R	\$	(24,664)R
	Eliminates an increase included in the base budget for IT	Less: Receipts	\$_	(24 664)	\$_ \$	(24,664)
	Subscription Support. Base budget increases for this purpose are not allowed by the State Budget Act (G.S. 143C-1-1(d) (1c)).	Net Appropriation FTE	Þ	(24,664)	Þ	(24,004)
Te	chnology Solutions Revised Budget	Requirements	\$	12,894,941	\$	12,144,941
		Less: Receipts	\$	-	\$	<u>-</u>
		Net Appropriation	\$	12,894,941	\$	12,144,941
		FTE		82.000		82.000
	nance and Operations	Requirements	\$	3,157,249	\$	3,157,249
Fu	nd Code: 1300	Less: Receipts	\$	354,576	\$	354,576
		Net Appropriation	\$	2,802,673	\$	2,802,673
		FTE		30.000		30.000
23	No direct change	Requirements	\$	-	\$	-
		Less: Receipts	\$_	<u> </u>	\$_	<u>-</u>
		Net Appropriation FTE	\$	-	\$	-
Fin	ance and Operations Revised Budget	Requirements	\$	3,157,249	\$	3,157,249
		Less: Receipts	\$	354,576	\$	354,576
		Net Appropriation	\$	2,802,673	\$	2,802,673
		FTE		30.000		30.000
	ademic and Student Services	Requirements	\$	15,544,904	\$	15,544,904
Fu	nd Code: 1400	Less: Receipts	\$	12,133,259	\$	12,133,259
		Net Appropriation	\$	3,411,645	\$	3,411,645
		FTE		53.000		53.000
24	No direct change	Requirements Less: Receipts Net Appropriation FTE	\$ \$ \$	- - -	\$ \$_ \$	- - -

Conference Report on the Base, Capital and Expansion Budget		FY 2021-22	<u>F</u>	<u>/ 2022-23</u>
Academic and Student Services Revised Budget	Requirements \$	15,544,904	\$	15,544,904
	Less: Receipts \$	12,133,259	\$	12,133,259
	Net Appropriation \$	3,411,645	\$	3,411,645
	FTE	53.000		53.000
Economic Development	Requirements \$	4,965,065	\$	4,965,065
Fund Code: 1500	Less: Receipts \$	2,694,778	\$	2,694,778
	Net Appropriation \$	2,270,287	\$	2,270,287
	FTE	31.850		31.850
25 No direct change	Requirements \$	-	\$	-
	Less: Receipts	·	\$_	<u>-</u>
	Net Appropriation \$	-	\$	=
	FTE	-		-
Economic Development Revised Budget	Requirements \$	4,965,065	\$	4,965,065
	Less: Receipts \$	2,694,778	\$	2,694,778
	Net Appropriation \$	2,270,287	\$	2,270,287
	FTE	31.850		31.850
Curriculum Instruction	Requirements \$	729,428,562	\$	729,428,562
Fund Code: 1600, 1620	Less: Receipts \$	315,496,680	\$	315,496,680
	Net Appropriation \$	413,931,882	\$	413,931,882
	FTE	-		-
26 Resident Tuition for Nonresident Veterans	Requirements \$	-	\$	-
Fund Code: 1620	Less: Receipts \$	(1,448,064)R	\$	(1,448,064)R
Provides funds to offset a reduction in tuition receipts as a result of granting nonresident veterans resident status for tuition purposes. The federal Veterans Health Care and Benefits Improvement Act of 2020 requires public institutions of higher education to charge nonresident veterans no more than the resident tuition and fee rates.	Net Appropriation \$	1,448,064	\$	1,448,064
Curriculum Instruction Revised Budget	Requirements \$	729,428,562	\$	729,428,562
	Less: Receipts \$	314,048,616	\$	314,048,616
	Net Appropriation \$	415,379,946	\$	415,379,946
	FTE	-		-
Cont. Ed. and Workforce Development	Requirements \$	136,937,815	\$	136,937,815
Fund Code: 1622	Less: Receipts \$	14,785,962	\$	14,785,962
	Net Appropriation \$	122,151,853	\$	122,151,853
	FTE	-		-
27 Program for Students with Intellectual and Developmental Disabilities Fund Code: 1622	Requirements \$ Less: Receipts \$		IR \$ _	250,000 NF
Provides funds for a pilot program to expand career opportunities for students with intellectual and developmental disabilities. The funds will pay for professional development for college advising staff and the salary, benefits, and associated operating costs for a 2-year time-limited position.	Net Appropriation \$	250,000	\$	250,000

Со	nference Report on the Base, Capital and Expansion Budget			FY 2021-22	<u>FY</u>	<u>′ 2022-23</u>
28	Retail Credentialing (RISE Up) Fund Code: 1622	•	\$ \$	250,000 N	R \$	-
Provides funding for the RISE Up program to be rolled out to the 116 Cooperative Innovative High Schools that partner with the Community College System. RISE Up is a training and credentialing program that teaches foundational skills in customer service, sales, inventory management, profitability, supply chain, warehousing, and logistics. These funds provide for approximately 2,000 credentials.		Less: Receipts Net Appropriation S FTE				
Со	nt. Ed. and Workforce Development Revised Budget	Requirements	\$	137,437,815	\$	137,187,815
		Less: Receipts	\$	14,785,962	\$	14,785,962
		Net Appropriation	\$	122,651,853	\$	122,401,853
		FTE		-		-
	sic Skills Instruction	Requirements	\$	59,949,894	\$	59,949,894
Fu	nd Code: 1621	Less: Receipts	\$	16,702,172	\$	16,702,172
		Net Appropriation	\$	43,247,722	\$	43,247,722
		FTE		-		
29	No direct change	•	\$ \$_	<u>-</u>	\$ \$_ \$	- - -
		FTE	۳	-	•	-
Ba	sic Skills Instruction Revised Budget	Requirements	\$	59,949,894	\$	59,949,894
		Less: Receipts	\$	16,702,172	\$	16,702,172
		Net Appropriation	\$	43,247,722	\$	43,247,722
		FTE		-		-
	titutional and Academic Support nd Code: 1625	•	\$ \$	548,810,070 -	\$ \$	548,810,070
		Net Appropriation	\$	548,810,070	\$	548,810,070
		FTE		-		-
30	Enterprise Resource Planning Fund Code: 1625	•	\$ \$	3,500,000R	\$ \$	3,500,000R
	Provides funds to operate and maintain system-wide Enterprise Resource Planning (ERP) solutions. The system will facilitate finance, HR, payroll, and financial aid functions for the Community College System. The revised net appropriation for the ERP system is \$8.3 million in each year of the biennium.	Net Appropriation FTE	· -	3,500,000	\$	3,500,000
31	Yadkin County Multi-Campus Center Fund Code: 1625	•	\$	579,413R	\$	579,413R
	Provides funds to operate the Surry Community College Yadkin County Multi-Campus Center, an agriculture, education, and industrial training center. The multi-campus base allotment provides for operating costs and support for 7.5 positions for centers with fewer than 1,200 full-time equivalent students.	Less: Receipts Net Appropriation FTE	\$_ \$	579,413 -	\$_ \$	579,413 -

Conference Report on the Base, Capital and Expansion Budget			FY 2021-22	FY 2022-23		
Institutional and Academic Support Revised Budget	Requirements Less: Receipts	\$ \$	552,889,483	\$ \$	552,889,483	
	Net Appropriation	ր \$	552,889,483	\$	552,889,483	
	FTE		-		-	
Equipment and Instructional Resources	Requirements	\$	51,962,762	\$	51,962,762	
Fund Code: 1623	Less: Receipts	\$	-	\$	<u> </u>	
	Net Appropriation	า \$	51,962,762	\$	51,962,762	
	FTE		-		-	
32 No direct change	Requirements	\$	-	\$	-	
	Less: Receipts	\$		\$_		
	Net Appropriation	า \$	-	\$	-	
	FTE		-			
Equipment and Instructional Resources Revised Budget	Requirements	\$	51,962,762	\$	51,962,762	
Duuget	Less: Receipts	\$		\$		
	Net Appropriation	1 \$	51,962,762	\$	51,962,762	
	FTE		-		<u>-</u>	
Specialized Centers and Programs Fund Code: 1624	Requirements	\$	21,321,613	\$	21,321,613	
runa Code: 1624	Less: Receipts	\$	5,107,576	\$	5,107,576	
	Net Appropriation	า \$	16,214,037	\$	16,214,037	
	FTE		-		-	
33 Fund for High-Cost Workforce Programs Fund Code: 1624	Requirements	\$	5,200,000	IR\$	-	
Provides funds to assist community colleges in starting	Less: Receipts	\$		\$_	-	
programs in high-demand career fields that require significant	Net Appropriation	า \$	5,200,000	\$	-	
start-up funds. Colleges pay a certain percentage of program costs based on the total enrollment of full-time equivalent students.	FIE		-		-	
34 Marketing and Outreach for Career and Technical	Requirements	\$	2,000,0001	IR\$	-	
Education and Work-Based Learning Programs Fund Code: 1624	Less: Receipts	\$	<u> </u>	\$_	<u>-</u>	
Provides funds for a program to temporarily expand outreach	Net Appropriation	า \$	2,000,000	\$	-	
and advertising efforts to raise awareness about career and technical education programs and high-quality work-based learning experiences offered in high-demand fields and careers.	FTE		-		-	
35 Adult Learning Initiatives Fund Code: 1624	Requirements	\$	2,000,000	IR\$	-	
Provides funds for programs to serve adult learners at	Less: Receipts	\$		\$_		
community colleges.	Net Appropriation FTE	า \$	2,000,000	\$	-	
36 Child Care Grant Program Fund Code: 1624	Requirements	\$ \$	1,200,0001	IR \$	1,200,000NR	
Provides additional funds for the Child Care Grant program, which assists community college students with child care expenses. The revised net appropriation for the program is \$3.0 million in each year of the biennium.	Less: Receipts Net Appropriation FTE		1,200,000	\$_ \$	1,200,000	

Со	nference Report on the Base, Capital and Expansion Budget			FY 2021-22	FY	2022-23
37	Economic Impact Study Fund Code: 1624	Requirements Less: Receipts	\$ \$	750,000 NR	\$ \$	-
	Provides funds for a study of the economic impact of the State's community colleges to the Center for Applied Research at Central Piedmont Community College.	Net Appropriation		750,000	\$_ \$	<u>-</u> -
38	Economic Impact Study Implementation Fund Fund Code: 1624	Requirements Less: Receipts	\$ \$	-	\$ \$	2,000,000NR
	Provides funds for implementation of recommendations from the economic impact study to increase the economic impact of community colleges in the State.	Net Appropriation FTE			\$	2,000,000
39	Pamlico Community College Prison Education Program Fund Code: 1624	Requirements Less: Receipts	\$ \$	650,000NR	\$ \$	-
	Provides funds to support the Pamlico Community College prison education program.	Net Appropriation FTE	· -	650,000	\$ \$	
40	Career Academies for At-Risk Students Fund Code: 1624	Requirements Less: Receipts	\$ \$	583,500NR	\$ \$	583,500NR
	Establishes a 2-year pilot program with Cape Fear Community College, New Hanover County Schools, and Pender County Schools to expose students in 7th through 9th grades from underperforming schools and underserved populations to career training opportunities. The funds provide for summer programming and 4 2-year time-limited career liaison positions.	Net Appropriation FTE	\$ -	583,500 -	\$	583,500 -
41	Cleveland Community College Prison Education Program Fund Code: 1624	Requirements Less: Receipts	\$ \$	-	\$ \$	585,000R
	Provides funds to support the expansion of Cleveland Community College's prison education programs in welding, landscaping, brick masonry, culinary, hospitality management, and heating and air conditioning. The funds provide for salaries and contracted services, property and liability insurance expenses, equipment, materials, supplies, and utilities.	Net Appropriation FTE	· -		\$	585,000
42	Anspach Advanced Manufacturing School Fund Code: 1624	Requirements	\$ \$	515,000R	\$ \$	515,000R
	Provides funds for the Anspach Advanced Manufacturing School at the Mayland Community College Yancey County Campus. The funds will support equipment purchases and operational expenses.	Less: Receipts Net Appropriation FTE	· _	515,000 -	\$_ \$	515,000 -
43	Blue Ridge Community College Skilled Trade Program Start-Up Funds Fund Code: 1624	Requirements Less: Receipts	\$ \$_	300,000NR -	\$ \$_	- -
	Provides funds for the Blue Ridge Community College to cover instructors' salaries, equipment, supplies, and other start-up costs for HVAC, Electrical, Masonry, and Plumbing programs.	Net Appropriation FTE	\$	300,000	\$	-
44	Blue Ridge Community College Public Safety Training Center Equipment Fund Code: 1624	Requirements Less: Receipts	\$ \$_	250,000NR -	\$ \$_	- -
	Provides funds for the Blue Ridge Community College Public Safety Training Center to purchase equipment.	Net Appropriation FTE	\$	250,000	\$	-

Conference Report on the Base, Capital and Expansion Budget FY 2021-22 FY 2022-23 45 Central Piedmont Community College Work-Based \$ Requirements 250,000NR \$ Learning \$ Less: Receipts Fund Code: 1624 Net Appropriation \$ 250.000 Provides funds to cover the cost of tuition and accident and FTF liability insurance for students enrolled in 1 and 2 credit workbased learning (WBL) courses at Central Piedmont Community College during the 2021-23 biennium. Funds may also provide for promoting awareness, incorporating WBL into certificate programs and Career & College Promise pathways, and convening stakeholders to develop a framework for replicating the model across the Community College System. **Specialized Centers and Programs Revised Budget** Requirements \$ 35,020,113 26,205,113 \$ \$ Less: Receipts 5,107,576 5,107,576 29,912,537 21,097,537 Net Appropriation \$ \$ FTE **Reserves and Transfers** \$ \$ Requirements 17,274,389 17,274,389 Fund Code: 1900 Less: Receipts \$ 16.859.389 16,859,389 Net Appropriation \$ 415.000 415.000 FTF **Short-Term Workforce Credentials Financial Assistance** Requirements \$ 1,000,000R 1,000,000R Fund Code: 1900 2.000.000NR 2,000,000NR Provides financial assistance for up to \$750 for resident Less: Receipts \$ students who enroll in noncredit, short-term workforce training Net Appropriation \$ 3,000,000 \$ 3,000,000 programs that lead to an industry credential in fields with FTE employer demand and competitive wages. 47 Community College Need-Based Assistance Program Requirements \$ 1,237,500R \$ 1,237,500R Expansion \$ Less: Receipts Fund Code: 1900 Net Appropriation \$ 1,237,500 1,237,500 Provides an increase of 7.5 percent for the Community FTE College Need-Based Assistance Program, which will be consolidated into the newly established North Carolina Need-Based Scholarship Program for Public Colleges and Universities in FY 2022-23. The revised total requirements for the program after expansion are \$17.2 million. The program is supported by \$15.8 million from the Escheat Fund and \$1.4 million from the General Fund. 48 Community College Need-Based Assistance Program Requirements 17,187,500NR \$ \$ Transition \$ Less: Receipts Fund Code: 1900 Net Appropriation \$ 17,187,500 Provides nonrecurring funds for the Community College FTE Need-Based Assistance Program in FY 2021-22 for scholarships awarded in FY 2022-23. Scholarships for subsequent years will be funded as part of the newly established North Carolina Need-Based Scholarship Program for Public Colleges and Universities.

49 Community College Need-Based Assistance Program
Consolidation
Fund Code: 1900

Net Appropriation \$

Eliminates funds for the Community College Need-Based Assistance Program and consolidates these funds to the Community College Reserve under the newly established North Carolina Need-Based Scholarship Program for Public Colleges and Universities.

Conference Report on the Base, Capital and Expansion Budget			FY 2021-22	ļ	FY 2022-23
Reserves and Transfers Revised Budget	Requirements	\$	38,699,389	\$	5,561,889
	Less: Receipts	\$	16,859,389	\$	1,074,389
	Net Appropriatio	n \$	21,840,000	\$	4,487,500
	FTE		-		-
Total Legislative Changes					
	Requirements	\$	214,370,497	\$	80,599,973
	Less: Receipts	\$	117,851,060	\$	(39,935,189)
	Net Appropriatio	n \$	96,519,437	\$	120,535,162
	FTE		11.000		11.000
	Recurring	\$	56,857,485	\$	105,723,403
	Nonrecurring	\$	39,661,952	\$	14,811,759
	Net Appropriatio	n \$	96,519,437	\$	120,535,162
	FTE		11.000		11.000
Revised Budget					
Revised Requirements		\$	1,819,143,571	\$	1,685,373,047
Revised Receipts		\$	502,936,159	\$	345,149,910
Revised Net Appropriation		\$	1,316,207,412	\$	1,340,223,137
Revised FTE			232,550		232.550

26802-Community College System - Information Technology Systems

			FY 2021-22		FY 2022-23
Recommended Base Budget					
Requirements		\$	19,698,012	\$	19,698,012
Receipts		\$ <u> </u>	19,698,012	\$_	19,698,012
Net Appropriation from (Increase to) Fund Balance		\$		\$_	-
FTE			-		-
Legislative Changes					
Information Technology Systems Fund Code: 2307					
50 Enterprise Resource Planning (ERP)	Requirements	\$	28,500,000NI	R \$	
Fund Code: 2307	Less: Receipts	\$	28,500,000NI	R \$	
Budgets receipts transferred from the IT Reserve to complete	Net Change	\$	-	\$	
the development of the Community College System's Enterprise Resource Planning (ERP) system.	FTE		-		
Total Legislative Changes					
	Requirements	\$	28,500,000		•
	Less: Receipts	\$	28,500,000	\$	
	Net Change	\$	-	\$	
	FTE		-		
Revised Budget					
Revised Requirements		\$	48,198,012		19,698,012
Revised Receipts		\$	48,198,012	_	19,698,012
Revised Net Appropriation from (Increase to) Fund Balance		<u>\$</u>	<u> </u>	\$	
Revised FTE					
Fund Balance Availability Statement					
Estimated Beginning Fund Balance			19,075,824		19,075,824
Less: Net Appropriation from (Increase to) Fund Balance		\$	-	\$	
Estimated Year-End Fund Balance		\$	19,075,824	\$	19,075,824

Public Instruction Budget Code 13510

	General	Fund	Budo	aet
--	---------	------	------	-----

	FY 2021-22	FY 2022-23
Base Budget		
Requirements	\$12,182,234,990	\$12,182,234,990
Receipts	\$2,165,914,580	\$2,165,914,580
Net Appropriation	\$10,016,320,410	\$10,016,320,410
Legislative Changes		
Requirements	\$1,311,191,059	\$964,242,042
Receipts	\$724,760,699	\$53,643,882
Net Appropriation	\$586,430,360	\$910,598,160
Revised Budget		
Requirements	\$13,493,426,049	\$13,146,477,032
Receipts	\$2,890,675,279	\$2,219,558,462
Net Appropriation	\$10,602,750,770	\$10,926,918,570

General Fund FTE

Base Budget	1,063.587	1,063.587
Legislative Changes	15.000	15.000
Revised Budget	1,078.587	1,078.587

Summary of General Fund Appropriations Fiscal Year 2021-22 2021 Legislative Session

Public Instruction									
Budget Code 13510		Base Budget		<u>Le</u>	gislative Change	<u>s</u>		Revised Budget	
Fund			Net			Net			Net
Code Fund Name	Requirements	Receipts	Appropriation	Requirements	Receipts	Appropriation	Requirements	Receipts	Appropriation
1000 DPI - Executive and Admin. Functions	8,418,325	1,293,868	7,124,457	11,885,190	-	11,885,190	20,303,515	1,293,868	19,009,647
1005 State Board of Education	1,003,540	157,020	846,520	-	-	-	1,003,540	157,020	846,520
1021 DPI - Education Innovations	771,421	291,328	480,093	-	-	-	771,421	291,328	480,093
1100 DPI - Assistance to Districts and Schools	5,950,721	5,950,721	-	-	-	-	5,950,721	5,950,721	-
1300 DPI - Financial and Business Services	7,618,394	2,206,192	5,412,202	330,000	-	330,000	7,948,394	2,206,192	5,742,202
1330 DPI - Student and School Support Services	9,966,121	7,782,271	2,183,850	400,000	-	400,000	10,366,121	7,782,271	2,583,850
1400 DPI - Office of Early Learning	13,508,012	11,498,821	2,009,191	6,500,000	-	6,500,000	20,008,012	11,498,821	8,509,191
1410 NC Center for the Advanc. of Teaching	4,094,079	200	4,093,879	1,411,256	-	1,411,256	5,505,335	200	5,505,135
1500 DPI - Technology Services	10,862,990	3,126,467	7,736,523	7,536,469	-	7,536,469	18,399,459	3,126,467	15,272,992
1600 DPI - Curric., Instr., Account., Tech.	32,000,690	22,694,681	9,306,009	3,850,000	=	3,850,000	35,850,690	22,694,681	13,156,009
1640 DPI - Educator Quality and Recruitment	12,330,182	6,516,815	5,813,367	-	=	=	12,330,182	6,516,815	5,813,367
1660 DPI - Special Populations	22,039,831	11,889,973	10,149,858	-	-	-	22,039,831	11,889,973	10,149,858
1800 SPSF - K-12 Classroom Instruction	8,499,335,038	624,958,869	7,874,376,169	29,637,278	66,000,000	(36,362,722)	8,528,972,316	690,958,869	7,838,013,447
1808 SPSF - Statewide System Ops. and Maint.	10,258,861	-	10,258,861	-	=	=	10,258,861	=	10,258,861
1810 SPSF - LEA - Administration	91,640,265	-	91,640,265	-	-	-	91,640,265	1	91,640,265
1811 SPSF - Assistance to Distr. and Schools	445,415,392	445,415,392	ı	-	-	-	445,415,392	445,415,392	-
1821 SPSF - Education Innovations	30,007,354	-	30,007,354	1,880,000	=	1,880,000	31,887,354	=	31,887,354
1830 SPSF - Student and School Support Srvc.	1,200,592,437	617,151,704	583,440,733	2,500,000	-	2,500,000	1,203,092,437	617,151,704	585,940,733
1840 SPSF - Teacher Quality and Recruitment	44,307,480	43,007,480	1,300,000	-	=	=	44,307,480	43,007,480	1,300,000
1860 SPSF - Special Populations	1,465,148,797	343,846,720	1,121,302,077	3,000,000	=	3,000,000	1,468,148,797	343,846,720	1,124,302,077
1862 NC School for the Deaf	9,848,583	206,764	9,641,819	-	-	-	9,848,583	206,764	9,641,819
1863 Eastern NC School for the Deaf	8,947,782	193,328	8,754,454	-	-	-	8,947,782	193,328	8,754,454
1864 Governor Morehead School and Preschool	6,518,827	145,341	6,373,486	-	-	-	6,518,827	145,341	6,373,486
1870 SPSF - LEA - Supplemental Benefits	174,041,775	=	174,041,775	=	-	-	174,041,775		174,041,775
1900 Reserves and Transfers	57,807,127	17,580,625	40,226,502	352,196,484	337,274,036	14,922,448	410,003,611	354,854,661	55,148,950
1901 Pass-through Grants	9,800,966	-	9,800,966	4,933,000	-	4,933,000	14,733,966	-	14,733,966
xxxx State Fiscal Recovery Fund	-	-	-	321,486,663	321,486,663	-	321,486,663	321,486,663	-
Reserve for Salaries and Benefits									
N/A Comp. Increase Reserve - Central Office	-	=	-	3,050,575	-	3,050,575	3,050,575	-	3,050,575

Summary of General Fund Appropriations Fiscal Year 2021-22 2021 Legislative Session

Public	Instruction									
Budge	t Code 13510		Base Budget	<u>Legislative Changes</u>					Revised Budget	
Fund				Net			Net			Net
Code	Fund Name	Requirements	Receipts	Appropriation	Requirements	Receipts	Appropriation	Requirements	Receipts	Appropriation
N/A	Comp. Increase Reserve - Certain IS Perso	-	-	-	11,100,000	-	11,100,000	11,100,000	-	11,100,000
N/A	Comp. Increase Reserve - DPI	-	-	-	1,546,656	-	1,546,656	1,546,656	-	1,546,656
N/A	Comp. Increase Reserve - Noncertified Pers	-	-	-	25,700,000	-	25,700,000	25,700,000	-	25,700,000
N/A	Comp. Increase Reserve - Principals	-	-	-	6,697,695	-	6,697,695	6,697,695	-	6,697,695
N/A	Comp. Increase Reserve - School Counselo	-	-	-	4,500,000	-	4,500,000	4,500,000	-	4,500,000
N/A	Comp. Increase Reserve - Teachers and IS	-	-	-	82,776,979	-	82,776,979	82,776,979	-	82,776,979
N/A	Low Wealth/Small County Recruitment Bon	-	-	-	4,300,000	-	4,300,000	4,300,000	-	4,300,000
N/A	Noncertified Personnel - Min. Wage	-	=	-	31,000,000	-	31,000,000	31,000,000	=	31,000,000
N/A	Residential School Salary Supplements	-	=	-	305,000	-	305,000	305,000	=	305,000
N/A	State Health Plan - DPI	-	=	-	500,838	-	500,838	500,838	=	500,838
N/A	State Health Plan - School District Personne	-	=	-	107,928,633	-	107,928,633	107,928,633	=	107,928,633
N/A	State Retirement Contributions - DPI	-	=	-	536,885	-	536,885	536,885	=	536,885
N/A	State Retirement Contributions - School Dis	-	-	-	80,803,845	-	80,803,845	80,803,845	-	80,803,845
N/A	Teacher Supplement Assistance Allotment	-	-	-	100,000,000	-	100,000,000	100,000,000	-	100,000,000
N/A	Unfunded Liability Solvency Reserve - DPI	-	-	-	-	-	-	-	-	•
N/A	Unfunded Liability Solvency Reserve - Scho	-	-	-	-	-	-	-	-	
N/A	Comp. Increase Reserve - Assistant Princip	-	-	-	2,253,118	-	2,253,118	2,253,118	-	2,253,118
Techn	ical Adjustments									
N/A	Average Daily Membership Adjustments	-	-	-	3,568,493	-	3,568,493	3,568,493	-	3,568,493
N/A	Average Salary Adjustment	-	-	-	62,076,002	-	62,076,002	62,076,002	-	62,076,002
N/A	Children with Disabilities Reserve	-	-	-	25,000,000	-	25,000,000	25,000,000	-	25,000,000
N/A	K-12 ADM Contingency Reserve	-	-	-	10,000,000	-	10,000,000	10,000,000	-	10,000,000
Total		\$12,182,234,990	\$2,165,914,580	\$10,016,320,410	\$1,311,191,059	\$724,760,699	\$586,430,360	\$13,493,426,049	\$2,890,675,279	\$10,602,750,770

Summary of General Fund Appropriations Fiscal Year 2022-23 2021 Legislative Session

Public Instruction										
Budget Code 13510		Base Budget		<u>Le</u>	gislative Change	<u>s</u>		Revised Budget		
Fund			Net			Net			Net	
Code Fund Name	Requirements	Receipts	Appropriation	Requirements	Receipts	Appropriation	Requirements	Receipts	Appropriation	
1000 DPI - Executive and Admin. Functions	8,418,325	1,293,868	7,124,457	11,585,190	-	11,585,190	20,003,515	1,293,868	18,709,647	
1005 State Board of Education	1,003,540	157,020	846,520	-	-	-	1,003,540	157,020	846,520	
1021 DPI - Education Innovations	771,421	291,328	480,093	-	-	-	771,421	291,328	480,093	
1100 DPI - Assistance to Districts and Schools	5,950,721	5,950,721	-	-	-	-	5,950,721	5,950,721	-	
1300 DPI - Financial and Business Services	7,618,394	2,206,192	5,412,202	330,000	-	330,000	7,948,394	2,206,192	5,742,202	
1330 DPI - Student and School Support Services	9,966,121	7,782,271	2,183,850	400,000	-	400,000	10,366,121	7,782,271	2,583,850	
1400 DPI - Office of Early Learning	13,508,012	11,498,821	2,009,191	5,500,000	-	5,500,000	19,008,012	11,498,821	7,509,191	
1410 NC Center for the Advanc. of Teaching	4,094,079	200	4,093,879	-	-	-	4,094,079	200	4,093,879	
1500 DPI - Technology Services	10,862,990	3,126,467	7,736,523	7,536,469	-	7,536,469	18,399,459	3,126,467	15,272,992	
1600 DPI - Curric., Instr., Account., Tech.	32,000,690	22,694,681	9,306,009	1,400,000	-	1,400,000	33,400,690	22,694,681	10,706,009	
1640 DPI - Educator Quality and Recruitment	12,330,182	6,516,815	5,813,367	-	-	-	12,330,182	6,516,815	5,813,367	
1660 DPI - Special Populations	22,039,831	11,889,973	10,149,858	-	=	-	22,039,831	11,889,973	10,149,858	
1800 SPSF - K-12 Classroom Instruction	8,499,335,038	624,958,869	7,874,376,169	31,537,278	31,608,823	(71,545)	8,530,872,316	656,567,692	7,874,304,624	
1808 SPSF - Statewide System Ops. and Maint.	10,258,861	-	10,258,861	-	=	-	10,258,861	-	10,258,861	
1810 SPSF - LEA - Administration	91,640,265	-	91,640,265	-	-	-	91,640,265	-	91,640,265	
1811 SPSF - Assistance to Distr. and Schools	445,415,392	445,415,392	-	-	-	-	445,415,392	445,415,392	-	
1821 SPSF - Education Innovations	30,007,354	-	30,007,354	1,880,000	-	1,880,000	31,887,354	-	31,887,354	
1830 SPSF - Student and School Support Srvc.	1,200,592,437	617,151,704	583,440,733	2,353,847	-	2,353,847	1,202,946,284	617,151,704	585,794,580	
1840 SPSF - Teacher Quality and Recruitment	44,307,480	43,007,480	1,300,000	-	=	-	44,307,480	43,007,480	1,300,000	
1860 SPSF - Special Populations	1,465,148,797	343,846,720	1,121,302,077	2,824,616	-	2,824,616	1,467,973,413	343,846,720	1,124,126,693	
1862 NC School for the Deaf	9,848,583	206,764	9,641,819	-	-	-	9,848,583	206,764	9,641,819	
1863 Eastern NC School for the Deaf	8,947,782	193,328	8,754,454	-	-	-	8,947,782	193,328	8,754,454	
1864 Governor Morehead School and Preschool	6,518,827	145,341	6,373,486	-	-	-	6,518,827	145,341	6,373,486	
1870 SPSF - LEA - Supplemental Benefits	174,041,775	-	174,041,775	-	-	-	174,041,775	=	174,041,775	
1900 Reserves and Transfers	57,807,127	17,580,625	40,226,502	11,340,948	-	11,340,948	69,148,075	17,580,625	51,567,450	
1901 Pass-through Grants	9,800,966	-	9,800,966	320,000	-	320,000	10,120,966	-	10,120,966	
xxxx State Fiscal Recovery Fund	-	-	-	-	-	-	-	-	-	
Reserve for Salaries and Benefits										
N/A Comp. Increase Reserve - Central Office	-	-	=	6,101,150	-	6,101,150	6,101,150	-	6,101,150	

Summary of General Fund Appropriations Fiscal Year 2022-23 2021 Legislative Session

Public	Instruction									
Budge	et Code 13510		Base Budget		<u>Le</u>	gislative Changes	<u> </u>		Revised Budget	
Fund				Net			Net			Net
Code	Fund Name	Requirements	Receipts	Appropriation	Requirements	Receipts	Appropriation	Requirements	Receipts	Appropriation
N/A	Comp. Increase Reserve - Certain IS Perso	-		-	11,100,000	-	11,100,000	11,100,000	-	11,100,000
N/A	Comp. Increase Reserve - DPI	-	-	-	3,094,597	-	3,094,597	3,094,597	-	3,094,597
N/A	Comp. Increase Reserve - Noncertified Pers	-	-	-	43,700,000	-	43,700,000	43,700,000	-	43,700,000
N/A	Comp. Increase Reserve - Principals	-	-	-	13,395,390	-	13,395,390	13,395,390	-	13,395,390
N/A	Comp. Increase Reserve - School Counselo	-	-	-	4,500,000	-	4,500,000	4,500,000	-	4,500,000
N/A	Comp. Increase Reserve - Teachers and IS	-	-	-	166,504,825	_	166,504,825	166,504,825	-	166,504,825
N/A	Low Wealth/Small County Recruitment Bon	-	-	-	4,300,000	_	4,300,000	4,300,000	-	4,300,000
N/A	Noncertified Personnel - Min. Wage	-	=	-	123,000,000	-	123,000,000	123,000,000	-	123,000,000
N/A	Residential School Salary Supplements	-	=	-	305,000	-	305,000	305,000	-	305,000
N/A	State Health Plan - DPI	-	=	-	774,022	-	774,022	774,022	-	774,022
N/A	State Health Plan - School District Personne	-	=	-	167,176,842	-	167,176,842	167,176,842	-	167,176,842
N/A	State Retirement Contributions - DPI	-	=	-	971,717	-	971,717	971,717	-	971,717
N/A	State Retirement Contributions - School Dis	-	=	-	150,099,408	-	150,099,408	150,099,408	-	150,099,408
N/A	Teacher Supplement Assistance Allotment	-	=	-	100,000,000	-	100,000,000	100,000,000	-	100,000,000
N/A	Unfunded Liability Solvency Reserve - DPI	-	-	-	141,986	141,986	-	141,986	141,986	-
N/A	Unfunded Liability Solvency Reserve - Scho	-	-	-	21,893,073	21,893,073	-	21,893,073	21,893,073	-
N/A	Comp. Increase Reserve - Assistant Princip	-	-	-	4,531,189	-	4,531,189	4,531,189	-	4,531,189
Techn	ical Adjustments									
N/A	Average Daily Membership Adjustments	-	-	-	3,568,493	-	3,568,493	3,568,493	-	3,568,493
N/A	Average Salary Adjustment	-	-	-	62,076,002	-	62,076,002	62,076,002	-	62,076,002
N/A	Children with Disabilities Reserve	-	-	-	-	-		-	-	
N/A	K-12 ADM Contingency Reserve	-	-	-	-	-	-	-	-	-
Total		\$12,182,234,990	\$2,165,914,580	\$10,016,320,410	\$964,242,042	\$53,643,882	\$910,598,160	\$13,146,477,032	\$2,219,558,462	\$10,926,918,570

Summary of General Fund Total Requirements FTE Fiscal Year 2021-22 2021 Legislative Session

Public	Instruction				
Budget	Code 13510	Base	Legislative	Changes	Revised
Fund Code	Fund Name	Total Requirements	Net Appropriation	Receipts	Total Requirements
1000	DPI - Executive and Admin. Functions	52.420	2.000	-	54.420
1005	State Board of Education	8.000	-	-	8.000
1021	DPI - Education Innovations	27.000	-	-	27.000
1100	DPI - Assistance to Districts and Schools	26.997	-	-	26.997
1300	DPI - Financial and Business Services	75.000	3.000	-	78.000
1330	DPI - Student and School Support Services	74.200	3.000	-	77.200
1400	DPI - Office of Early Learning	23.120	-	-	23.120
1410	NC Center for the Advanc. of Teaching	44.250	-	-	44.250
1500	DPI - Technology Services	67.000	-	-	67.000
1600	DPI - Curric., Instr., Account., Tech.	135.930	5.000	-	140.930
1640	DPI - Educator Quality and Recruitment	79.800	-	-	79.800
1660	DPI - Special Populations	136.510	-	-	136.510
1800	SPSF - K-12 Classroom Instruction	-	-	-	
1808	SPSF - Statewide System Ops. and Maint.	-	-	-	
1810	SPSF - LEA - Administration	-	-	-	
1811	SPSF - Assistance to Distr. and Schools	-	-	-	
1821	SPSF - Education Innovations	-	-	-	
1830	SPSF - Student and School Support Srvc.	-	-	-	
1840	SPSF - Teacher Quality and Recruitment	-	-	-	
1860	SPSF - Special Populations	-	-	-	
1862	NC School for the Deaf	124.060	-	-	124.060
1863	Eastern NC School for the Deaf	111.830	-	-	111.830
1864	Governor Morehead School and Preschool	76.470	-	_	76.470
1870	SPSF - LEA - Supplemental Benefits	1.000	-	-	1.000
1900	Reserves and Transfers	-	2.000	-	2.000
1901	Pass-through Grants	-	-	-	
XXXX	State Fiscal Recovery Fund	-	-	-	
Total F	TE	1,063.587	15.000	-	1,078.587

Summary of General Fund Total Requirements FTE Fiscal Year 2022-23 2021 Legislative Session

Budget	Code 13510	<u>Base</u>	<u>Legislative</u>	Changes	Revised
Fund Code	Fund Name	Total Requirements	Net Appropriation	Receipts	Total Requirements
1000	DPI - Executive and Admin. Functions	52.420	2.000		- 54.420
1005	State Board of Education	8.000	-		- 8.000
1021	DPI - Education Innovations	27.000	-		- 27.000
1100	DPI - Assistance to Districts and Schools	26.997	-		- 26.997
1300	DPI - Financial and Business Services	75.000	3.000		- 78.000
1330	DPI - Student and School Support Services	74.200	3.000		- 77.200
1400	DPI - Office of Early Learning	23.120	-		- 23.120
1410	NC Center for the Advanc. of Teaching	44.250	-		- 44.250
1500	DPI - Technology Services	67.000	-		- 67.000
1600	DPI - Curric., Instr., Account., Tech.	135.930	5.000		- 140.930
1640	DPI - Educator Quality and Recruitment	79.800	-		- 79.800
1660	DPI - Special Populations	136.510	-		- 136.510
1800	SPSF - K-12 Classroom Instruction	-	-		-
1808	SPSF - Statewide System Ops. and Maint.	-	-		-
1810	SPSF - LEA - Administration	-	-		-
1811	SPSF - Assistance to Distr. and Schools	-	-		-
1821	SPSF - Education Innovations	-	-		-
1830	SPSF - Student and School Support Srvc.	-	-		-
1840	SPSF - Teacher Quality and Recruitment	-	-		-
1860	SPSF - Special Populations	-	-		-
1862	NC School for the Deaf	124.060	-		- 124.060
1863	Eastern NC School for the Deaf	111.830	-		- 111.830
1864	Governor Morehead School and Preschool	76.470	-		- 76.470
1870	SPSF - LEA - Supplemental Benefits	1.000	-		- 1.000
1900	Reserves and Transfers	-	2.000		- 2.000
1901	Pass-through Grants	-	-		-
XXXX	State Fiscal Recovery Fund	-	-		-
Total F	TE	1,063.587	15.000		- 1.078.587

Recommended Base Budget			FY 2021-22	FY 2022-23		
Re	quirements		\$	12,182,234,990 \$		12,182,234,990
Les	ss: Receipts		\$	2,165,914,580 \$		2,165,914,580
Ne	Appropriation		\$	10,016,320,410 \$		10,016,320,410
FT	. · · · · · · · · · · · · · · · · · · ·		_	1,063.587		1,063.587
Le	gislative Changes					
Re	serve for Salaries and Benefits					
51	Comp. Increase Reserve - Teachers and IS	Requirements	\$	82,776,979R	\$	166,504,825R
	Increases the base teacher salary schedule by 1.3% at each step in each year of the biennium. Including step increases, the average increase is approximately 2.5% in each year of the FY 2021-23 biennium.	Less: Receipts Net Appropriation	\$_	82,776,979	\$_ \$	166,504,825
52	Teacher Supplement Assistance Allotment	Requirements	\$	100,000,000R	\$	100,000,000R
	Creates a new allotment to increase salary supplements for	Less: Receipts	\$	-	\$	-
	teachers and instructional support personnel based on a county's respective tax base, median household income, and effective tax rate.	Net Appropriation	_	100,000,000	\$	100,000,000
53	Noncertified Personnel - Min. Wage	Requirements	\$	31,000,000R	\$	123,000,000R
	Provides funding to implement a \$13/hour minimum wage for	Less: Receipts	\$	-	\$	-
	State-funded local employees in FY 2021-22 and a \$15/hour minimum wage in FY 2022-23.	Net Appropriation	n \$	31,000,000	\$	123,000,000
54	Comp. Increase Reserve - Noncertified Personnel	Requirements	\$	25,700,000R	\$	43,700,000R
	Provides funding for a salary increase that is the greater of	Less: Receipts	\$	-	\$	-
	2.5% or an increase to \$13/hr in FY 2021-22 and the greater of 2.5% or an increase to \$15/hr in FY 2022-23.	Net Appropriation	n \$	25,700,000	\$	43,700,000
55	Comp. Increase Reserve - Certain IS Personnel	Requirements	\$	11,100,000R	\$	11,100,000R
	Provides a \$3,500 annual salary supplement for school	Less: Receipts	\$	-	\$	-
	psychologists, speech pathologists, and audiologists.	Net Appropriation	n \$	11,100,000	\$	11,100,000
56	Comp. Increase Reserve - School Counselors	Requirements	\$	4,500,000R	\$	4,500,000R
	Provides a \$1,000 annual salary supplement for school	Less: Receipts	\$	-	\$	-
	counselors.	Net Appropriation	, \$	4,500,000	\$	4,500,000
		FTE		-		-
57	Comp. Increase Reserve - Central Office	Requirements	\$	3,050,575R	\$	6,101,150R
	Provides funding for an across-the-board salary increase of	Less: Receipts	\$	-	\$	-
	2.5% in FY 2021-22, and an additional across-the-board salary	Net Appropriation	։ - ո \$	3,050,575	\$	6,101,150
	increase of 2.5% in FY 2022-23.	FTE		-		-
58	Comp. Increase Reserve - Principals	Requirements	\$	6,697,695R	\$	13,395,390R
	Provides funding to raise all levels of the principal salary	Less: Receipts	\$	0,097,09510	\$	13,393,3901
	schedule by 2.5% in each year of the FY 2021-23 biennium.	Net Appropriation	ո \$	6,697,695	\$	13,395,390
59	Comp. Increase Reserve - Assistant Principals	Poquiromonto	¢	2 2F2 440 D	¢	4 E24 400 D
	Provides funding for assistant principal salary increases due	Requirements Less: Receipts	\$ \$	2,253,118R -	\$ \$	4,531,189R -
	to changes to the teacher salary schedule.	Net Appropriation		2,253,118	\$	4,531,189
			•	-	•	,==:,,

Co	nference Report on the Base, Capital and Expansion Budget		FY 2021-22	FY:	2022-23
60	Low Wealth/Small County Recruitment Bonus	Requirements	\$ 4,300,000 R	\$	4,300,000R
	Provides a bonus of up to \$1,000 to match local funds on a	•	\$ -	\$	4,300,0001
	1:1 basis to recruit teachers and instructional support personnel to LEAs receiving funding from the Small County or Low Wealth allotment.	Net Appropriation FTE	· 	\$	4,300,000
61	Comp. Increase Reserve - DPI	Demoisements	¢ 4.540.050D	¢	2 004 507 D
	Provides funding for a salary increase of 2.5% in FY 2021-22,	•	\$ 1,546,656R \$ -	\$ \$	3,094,597R
	and an additional salary increase of 2.5% in FY 2022-23. Also	Net Appropriation	`	*—	3,094,597
	provides funding for teachers paid based on the teacher salary schedule.	FTE	-	•	-
62	Residential School Salary Supplements	Requirements	\$ 305,000 R	\$	305,000R
	Provides funding to increase salary supplements for licensed		\$ -	\$	-
	personnel in residential schools to more closely align to the salary supplements provided by adjoining local school	Net Appropriation	\$ 305,000	\$	305,000
	systems.	FTE	-		-
63	State Retirement Contributions - School District		_	_	_
03	Personnel	Requirements	\$ 38,064,621 R 42,739,224 NR	\$	84,883,805R 65,215,603NR
	Increases the State's contribution for members of the	Less: Receipts	\$ -	\$	-
	Teachers' and State Employees' Retirement System (TSERS)	Net Appropriation	·	\$	150,099,408
	supported by the General Fund to fund the actuarially determined contribution and retiree medical premiums, and to	FTE	-	·	-
	provide one-time cost-of-living supplements to retirees of 2%				
	in FY 2021-22 and 3% in FY 2022-23.				
64	State Retirement Contributions - DPI	Requirements	\$ 252,913R	\$	559,070R
	Increases the State's contribution for members of the	. toquii o i i o	283,972NR		412,647NR
	Teachers' and State Employees' Retirement System (TSERS)	Less: Receipts	\$ <u> </u>	\$	<u>-</u>
	supported by the General Fund to fund the actuarially determined contribution and retiree medical premiums, and to	Net Appropriation	\$ 536,885	\$	971,717
	provide one-time cost-of-living supplements to retirees of 2%	FTE	-		-
	in FY 2021-22 and 3% in FY 2022-23.				
65	State Health Plan - School District Personnel	Requirements	\$ 107,928,633R	\$	167,176,842R
	Provides additional funding to continue health benefit	Less: Receipts	\$	\$	<u>-</u>
	coverage for enrolled active employees supported by the General Fund for the 2021-23 fiscal biennium.	Net Appropriation	\$ 107,928,633	\$	167,176,842
		FTE	-		-
66	State Health Plan - DPI	Requirements	\$ 500,838R	\$	774,022R
	Provides additional funding to continue health benefit	•	\$ -	\$	-
	coverage for enrolled active employees supported by the General Fund for the 2021-23 fiscal biennium.	Net Appropriation	\$ 500,838	\$	774,022
	General Fund for the 2021-23 fiscal plennium.	FTE	-		-
67	Unfunded Liability Solvency Reserve - School District	Requirements	\$ -	\$	21,893,073NR
	Personnel	•	\$ -	\$	21,893,073NR
	Allocates funds from the Unfunded Liability Solvency Reserve	Net Appropriation		\$	-
	to pay additional contributions to the Teachers' and State Employees' Retirement System and Retiree Health Benefit	FTE	<u>-</u>		-
	Fund.				
68	Unfunded Liability Solvency Reserve - DPI	Requirements	\$ -	\$	141,986NR
	Allocates funds from the Unfunded Liability Solvency Reserve	•	• \$ -	\$	141,986NR
	to pay additional contributions to the Teachers' and State	Net Appropriation	·	<u> </u>	-
	Employees' Retirement System and Retiree Health Benefit Fund.	FTE	-	•	-

Со	nference Report on the Base, Capital and Expansion Budget			FY 2021-22	FY	2022-23
	te Fiscal Recovery Fund	Requirements	\$	-	\$	-
rui	id Code: xxxx	Less: Receipts	\$		\$	<u>-</u>
		Net Appropriation	\$	-	\$	-
		FTE		-		-
69	State Fiscal Recovery Fund - Premium Pay Bonuses - Public Schools Fund Code: xxxx	Requirements Less: Receipts	\$ \$	301,258,568 N 301,258,568 N		-
	Provides a \$1,000 bonus for full-time State employees and local education employees, regardless of funding source. Also provides an additional \$500 bonus to employees in at least one of the following employee groups: 1) Employees with an annual salary of less than \$75,000, 2) Law enforcement officers, 3) Employees in the Department of Public Safety, Division of Adult Correction and Juvenile Justice, with job duties requiring frequent in-person contact, or 4) Employees of the Department of Health and Human Services in a position at a 24-hour residential or treatment facility.	Net Appropriation FTE	\$	-	\$	- -
70	State Fiscal Recovery Fund - Premium Pay Bonuses Fund Code: xxxx	Requirements Less: Receipts	\$ \$	1,580,095N 1,580,095N		-
	Provides a \$1,000 bonus for full-time State employees and local education employees, regardless of funding source. Also provides an additional \$500 bonus to employees in at least one of the following employee groups: 1) Employees with an annual salary of less than \$75,000, 2) Law enforcement officers, 3) Employees in the Department of Public Safety, Division of Adult Correction and Juvenile Justice, with job duties requiring frequent in-person contact, or 4) Employees of the Department of Health and Human Services in a position at a 24-hour residential or treatment facility.	Net Appropriation FTE	· -		\$	
71	Smart School Bus Pilot Fund Code: xxxx	Requirements	\$	18,148,000 N		-
	Allocates funds for the 2021 Smart School Bus Pilot. The 2021 Smart School Bus Pilot Program will allow for enhanced safety protocols and Wi-Fi connectivity on school buses in response to the COVID-19 pandemic.	Less: Receipts Net Appropriation FTE	\$_ \$	18,148,000 Ni - -	[₹] \$	- - -
72	Crosby Scholars Fund Code: xxxx	Requirements	\$	500,000 N		-
	Allocates a directed grant to the Crosby Scholars Community Partnership in Forsyth, Rowan, and Iredell counties to provide scholarships for students seeking higher education and who are eligible for Pell grants. Crosby Scholars Forsyth will receive \$300,000, and Crosby Scholars Rowan and Crosby Scholars Iredell will each receive \$100,000.	Less: Receipts Net Appropriation FTE	\$	500,000 NI - -	₹ \$_ \$	- - -
Sta	te Fiscal Recovery Fund Revised Budget	Requirements	\$	321,486,663	\$	-
		Less: Receipts	\$	321,486,663 0	\$ ¢	<u>-</u>
		Net Appropriation FTE	Ψ	-	Ψ	-
Ter	chnical Adjustments					
	Average Salary Adjustment	Requirements	\$	62,076,002R	\$	62,076,002R
	Provides funding to reflect an increase in the average salary of various public school positions.	Less: Receipts Net Appropriation FTE	\$	62,076,002 R 	\$_ \$	62,076,002R - 62,076,002

Co	nference Report on the Base, Capital and Expansion Budget			FY 2021-22	<u>F</u>	Y 2022-23
74	Average Daily Membership Adjustments	Requirements	\$	3,568,493R	\$	3,568,493R
	Provides funding for an allotted Average Daily Membership (ADM) of 1,553,632 students in FY 2021-22. This revision includes adjustments to multiple position, dollar, and categorical allotments, including the updated number of students identified as Exceptional Children (EC) and Limited English Proficient (LEP).	•	\$_	3,568,493	\$	3,568,493
75	Children with Disabilities Reserve Provides additional one-time funds to the Department of	•	\$	25,000,000NR		-
	Public Instruction (DPI) to establish the Children with Disabilities Reserve for the FY 2021-22 school year. The reserve is to be used in cases where the enrollment of students with disabilities exceeds the original anticipated enrollment of students with disabilities.	Less: Receipts Net Appropriation FTE	\$_ \$	25,000,000	\$	
76	K-12 ADM Contingency Reserve	Requirements	\$	10,000,000NR	\$	-
	Provides additional one-time funds to the ADM reserve for the	•	\$	-	\$	-
	FY 2021-22 school year. The ADM reserve is to be used in cases where ADM exceeds the original anticipated ADM used for allotments to the local education agencies. The revised net appropriation for the ADM contingency reserve is \$12.8 million.	Net Appropriation FTE	\$	10,000,000	\$	-
	nte Public School Fund	Requirements	\$	11,960,747,399	•	11,960,747,399
	nd Code: 1800, 1808, 1810, 1811, 1821, 1830, 1840, 60, 1870	Less: Receipts	\$	2,074,380,165	5	2,074,380,165
	35, 1010	Net Appropriation	\$	9,886,367,234	\$	9,886,367,234
		FTE		1.000		1.000
77	State Public School Fund (SPSF) Fund Code: 1800	Requirements Less: Receipts	\$ \$	- 30,000,000R	\$ \$	- 31,608,823R
	Modifies the budget to reflect additional receipts from the transfer of Sales and Use Tax proceeds from the Department of Revenue to the SPSF as established in S.L. 2005-276 and reduces the net General Fund appropriation by the same amount. Total requirements for the SPSF are not affected by this adjustment.	Net Appropriation FTE	-	(30,000,000)	\$	(31,608,823)
78	State Public School Fund	Requirements	\$	-	\$	-
	Fund Code: 1800	Less: Receipts	\$_	36,000,000 NR	\$	_
	Modifies the budget to reflect additional nonrecurring receipts from the Civil Penalty and Forfeiture Fund to the SPSF and reduces the net General Fund appropriation by the same amount. Total requirements for the SPSF are not affected by this adjustment.	Net Appropriation FTE	\$	(36,000,000)	\$	-
79	Instructional Support - School Psychologists Fund Code: 1800	Requirements Less: Receipts	\$ \$	(31,010,969)R	\$ \$	(31,010,969)R
	Reduces the funding for the Instructional Support Allotment to reflect the transfer of 362 school psychologist positions to a new School Psychologist Allotment. The revised total requirements for this allotment, including ADM adjustments, are \$545.0 million in each year of the biennium.	Net Appropriation FTE	_	(31,010,969)	\$	(31,010,969)
80	School Psychologist Allotment Fund Code: 1800	Requirements Less: Receipts	\$ \$	40,862,520R	\$	40,862,520R
	Reflects the transfer of 362 school psychologist positions from the Instructional Support Allotment and provides funding sufficient to hire an additional 115 school psychologist positions. The revised net appropriation for this new allotment is \$40.9 million in each year of the biennium.	Net Appropriation FTE		40,862,520	\$	40,862,520

Со	nference Report on the Base, Capital and Expansion Budget		FY 2021-22		<u>FY</u>	<u>/ 2022-23</u>
81	Children with Disabilities Fund Code: 1800	•	\$ 13,175,727F \$ -	۲ ,	\$ \$	13,175,727R
	Provides funds to support an increase in the funding cap for the Children with Disabilities Allotment from 12.75 percent to 13 percent as well as additional per-student funding. The revised net appropriation for this allotment, including ADM adjustments, is \$918.2 million in each year of the biennium.	Net Appropriation S	·		* _	13,175,727
82	Career and Technical Education Test Fees	Requirements	\$ 6,500,000 F	۲ :	\$	6,500,000R
	Fund Code: 1800	Less: Receipts	\$ <u> </u>	\$	\$_	
	Provides additional funding to defray student fees for examinations leading to industry certifications and credentials. The revised net appropriation for this purpose is \$7.8 million in each year of the biennium.	Net Appropriation S FTE	6,500,000	\$	\$	6,500,000 -
83	Transportation Reserve Fund for Homeless and Foster Children Fund Code: 1860	Requirements	\$ 2,824,616F 175,384N		\$	2,824,616R
	Provides funding for the new Transportation Reserve Fund for		<u> </u>	,	\$_	<u>-</u>
	Homeless and Foster Children, a fund that will be used to support the extraordinary transportation costs of qualifying students.	Net Appropriation S FTE	3,000,000	(\$	2,824,616 -
84	Transportation Grant Program Fund Code: 1830	Requirements	\$ 2,353,847F 146,153N		\$	2,353,847R
	Provides funds to establish a Charter School Transportation	Less: Receipts	\$ <u>-</u>	,	\$_	_
	Grant Program. Charter schools with at least 50 percent of students qualifying for the free and reduced-price lunch program can apply for reimbursement of up to 65 percent of their student transportation costs.	Net Appropriation S FTE	2,500,000	\$	\$	2,353,847
85	Classroom Supplies Fund Code: 1800	•	\$ - \$ -	;	\$ ¢	1,900,000R
	Provides additional funding for the Classroom Materials/Instructional Supplies/Equipment Allotment. The revised total requirements for this allotment, including ADM adjustments, are \$47.5 million in FY 2021-22 and \$49.4 million in FY 2022-23.	Net Appropriation S	·	•	* <u>-</u>	1,900,000
86	Cooperative Innovative High Schools Fund Code: 1821	Requirements	\$ 1,880,000 F	۲ :	\$	1,880,000R
	Provides supplemental funding to the 8 Cooperative	Less: Receipts	\$,	\$_	
	Innovative High Schools identified in Section 4A(b) of S.L. 2020-64. The revised net appropriation for this purpose is \$28.4 million in each year of the biennium.	Net Appropriation 5	1,880,000	•	\$	1,880,000 -
87	Small County School System Supplemental Funding Fund Code: 1800	•	\$ 110,000 F	۲ :	\$	110,000R
	Provides additional funds to support the consolidation of the smallest 2 tiers of the Small County School System Supplemental Funding Allotment.	Less: Receipts Net Appropriation S FTE	110,000	,	\$_ \$	110,000
Sta	te Public School Fund Revised Budget	Requirements	\$ 11,997,764,677	\$	1	11,999,343,140
	.	•	\$ 2,140,380,165	\$		2,105,988,988
		Net Appropriation		\$		9,893,354,152
_		FTE	1.000			1.000
	partment of Public Instruction	Requirements	\$ 124,470,227	\$		124,470,227
108	nd Code: 1000, 1005, 1021, 1080, 1081, 1082, 1083, 88, 1091, 1092, 1093, 1100, 1300, 1330, 1400, 1450,		7 3,408,157	\$ \$		73,408,157
150	00, 1600, 1640, 1660, 1704	Net Appropriation	51,062,070	φ		51,062,070
		FTE	705.977			705.977

Со	nference Report on the Base, Capital and Expansion Budget			FY 2021-22	FY	2022-23
88	Base Budget Correction Fund Code: 1500	Requirements Less: Receipts	\$ \$	(934,011)R	\$	(934,011)R
	Eliminates an increase included in the base budget for Information Technology (IT) Subscription Support. Base budget increases for this purpose are not allowed by the State Budget Act (G.S. 143C-1-1(d)(1c)).	se budget for Support. Base Net Appropriation		(934,011)	\$ \$	(934,011) -
89	School Safety Grants Program Fund Code: 1000	Requirements Less: Receipts	\$ \$	9,695,000 NR	\$ \$	9,695,000NR
	Provides funds for a new competitive grant program to support students in crisis, school safety training, and safety equipment in schools.	Net Appropriation FTE	_	9,695,000	\$	9,695,000
90	Cybersecurity Fund Code: 1500	Requirements	\$ \$	7,000,000NR	\$ \$	7,000,000NR
	Provides funds for DPI to develop and implement statewide cybersecurity protection for K-12 schools throughout the State.	Less: Receipts Net Appropriation FTE	_ : -	7,000,000	\$	7,000,000
91	Early Grade Literacy Fund Code: 1400	Requirements Less: Receipts	\$ \$	6,500,000NR	\$ \$	5,500,000NR
	Provides funds for DPI to carry out the activities of S.L. 2021-8, the Excellent Public Schools Act of 2021, including literacy interventions.	s funds for DPI to carry out the activities of S.L. 2021-8, lellent Public Schools Act of 2021, including literacy	· -	6,500,000	\$ \$	5,500,000
92	Computer Science Fund Code: 1600	Requirements	\$	750,000 R 2,500,000 NR	\$	750,000R
	Provides additional funding for the Computer Science Initiative at DPI. These funds will support 5 Education Program Consultant III positions to serve as regional computer science consultants and will provide training in computer science for K-12 teachers across the State. The revised net appropriation for the Computer Science Initiative is \$3.6 million in FY 2021-22 and \$1.1 million in FY 2022-23.	Less: Receipts Net Appropriation FTE	\$_ \$	3,250,000 5.000	\$_ *	750,000 5.000
93	School Safety Training Facility Fund Code: 1000	Requirements	\$	1,700,000 R 300,000 NR	\$	1,700,000R
	Provides funds to the Center for Safer Schools to create and operate a new training facility for school safety in conjunction with the Department of Public Safety.	Less: Receipts Net Appropriation FTE	\$_ \$	2,000,000	\$ \$	1,700,000
94	Information Technology Rates Fund Code: 1500	Requirements	\$	876,883R	\$ ¢	876,883R
	Adjusts funding based on the FY 2021-22 approved Department of Information Technology rates. This amount reflects the net impact of the change in subscription rates and the change in service delivery rates.	Less: Receipts Net Appropriation FTE	Ψ <u>-</u> 1\$	876,883	\$	876,883 -
95	IT Subscription Support Fund Code: 1500	Requirements	\$	593,597R	\$	593,597R
	Provides funds to support costs associated with IT subscriptions. The revised net appropriation for this purpose is \$600,000 in each year of the biennium.	Less: Receipts Net Appropriation FTE	\$_ \$	593,597	* \$	593,597
96	Holocaust and Genocide Education Fund Code: 1600	Requirements	\$	350,000 NR	\$	400,000NR
	Provides funds for DPI to acquire curriculum content and implement professional development addressing the Holocaust and genocide, in consultation with the State Board of Education, the NC Council on the Holocaust, and the North Carolina Center for the Advancement of Teaching (NCCAT).	Less: Receipts Net Appropriation FTE	\$_ \\$	350,000	\$ \$	400,000

Conference Report on the Base, Capital and Expansion Budget		FY 2021-22	<u>FY</u>	2022-23
97 Military Family Counselors Fund Code: 1330	•	\$ 350,000 R	\$ \$	350,000R
Provides funding for 2 FTE for additional regional military counselors in Cumberland and Onslow Counties and 1 FTE for a State-level consultant to support districts outside military communities.	Less: Receipts Net Appropriation 5 FTE		\$_ \$	350,000 3.000
98 Financial and Business Services Personnel Fund Code: 1300	•	\$ 330,000 R	\$ \$	330,000R
Provides funding for 3 additional positions in the Financial and Business Services Division of DPI: a Budget Analyst II, a Teacher Allotment Consultant, and a Finance and Business Compliance Analyst II, and associated operating costs.	Net Appropriation S		\$_	330,000 3.000
99 Charter School Data Management System Fund Code: 1600	•	\$ 250,000 R		250,000R
Provides funding to support the cloud-based data platform for charter schools that is used to collect and monitor academic, financial, and operational data.	Less: Receipts Net Appropriation FTE	\$ <u>-</u> \$ 250,000	\$_ \$	250,000
100 Internal Auditors Fund Code: 1000	•	\$ 190,190R	\$ \$	190,190R
Provides funding for 2 additional Auditor II positions and associated operating costs at DPI.	Net Appropriation S		\$_ \$	190,190 2.000
101 School Bus Routing Fund Code: 1330	•	\$ 50,000R	\$ \$	50,000R
Provides additional funding for the Transportation Information Management System (TIMS) that coordinates school bus routing. The revised net appropriation for TIMS is \$488,000 in each year of the biennium.	Net Appropriation S	·——	\$	50,000
Department of Public Instruction Revised Budget	•	\$ 154,971,886 \$ 73,408,157	\$ \$	151,221,886 73,408,157
	Net Appropriation	\$ 81,563,729	\$	77,813,729
	FTE	718.977		718.977
North Carolina Center for the Advancement of Teaching Fund Code: 1410	•	4,094,079 200	\$ \$	4,094,079 200
	Net Appropriation	\$ 4,093,879	\$	4,093,879
	FTE	44.250		44.250
102 North Carolina Center for the Advancement of Teaching (NCCAT) Fund Code: 1410 Provides funds to DPI for NCCAT to support the continued	Less: Receipts Net Appropriation	1,411,256N 1,411,256	R \$ 	- - -
professional development of teachers. North Carolina Center for the Advancement of	FTE Requirements	5,505,335	\$	4,094,079
Teaching Revised Budget	Less: Receipts	\$ 200	\$	200
	Net Appropriation		\$	4,093,879
	FTE	44.250		44.250
Residential Schools for the Deaf and Blind Fund Code: 1861, 1862, 1863, 1864	•	\$ 25,315,192 \$ 545,433	\$ \$	25,315,192 545,433
	Net Appropriation		\$	24,769,759
	FTE	312.360		312.360

Conference Report on the Base, Capital and Expansion Budget			FY 2021-22	<u>F</u>	Y 2022-23
103 No direct change	Requirements Less: Receipts Net Appropriation FTE	\$ \$_ \$	- - - -	\$ \$ \$	- - - -
Residential Schools for the Deaf and Blind Revised Budget	Requirements Less: Receipts	\$ \$	25,315,192 545,433	\$ \$	25,315,192 545,433
	Net Appropriation	\$	24,769,759	\$	24,769,759
	FTE		312.360		312.360
Reserves and Transfers Fund Code: 1900	Requirements Less: Receipts	\$	57,807,127 17,580,625	\$	57,807,127 17,580,625
	Net Appropriation	\$	40,226,502	\$	40,226,502
	FTE		-		-
104 Elementary and Secondary School Emergency Relief (ESSER) III Fund Code: 1900	Requirements Less: Receipts	\$ \$_	338,678,036N 338,678,036N	IR \$	- -
Appropriates the remaining federal funds from ESSER III to DPI to address statewide needs related to the COVID-19 pandemic. These funds are in addition to funds appropriated in S.L. 2021-25. The total revised requirements and receipts from ESSER III are \$3.6 billion.	Net Appropriation FTE	1 \$	-	\$	-
105 Teacher Assistants (TAs) to Teachers Fund Code: 1900	Requirements	\$	(575,000) F 575,000 N		(575,000) R 575,000 NR
Reduces recurring funding for the TAs to Teachers program and increases nonrecurring funding by the same amount. The program provides tuition expenses for TAs enrolled in coursework to earn a teaching license. The revised net appropriation for this program remains \$875,815 in each year of the biennium.	Less: Receipts Net Appropriation FTE	\$_ \\$	- - -	\$ \$	
106 Innovation Zone Grants Fund Code: 1900	Requirements Less: Receipts	\$ \$	(450,552) F	₹ \$ \$	(450,552)R
Eliminates funding for the unused Innovation Zone grant program, which provided the opportunity for public school units to form regional innovation zones.	Net Appropriation	· -	(450,552)	\$	(450,552)
107 School Connectivity Initiative Fund Code: 1900	Requirements Less: Receipts	\$ \$	4,600,000 F	₹ \$ \$	4,600,000R
Provides additional funds for the School Connectivity Initiative, which brings broadband connectivity to all K-12 public school buildings in the State. New funds will match the federal increase from \$150 to \$167 per student over 5 years. The revised net appropriation for the School Connectivity Initiative is \$36.5 million in each year of the biennium.	Net Appropriation FTE	\$	4,600,000	\$	4,600,000
108 NC Association of School Business Officers Fund Code: 1900	Requirements	\$	2,225,000 F		2,225,000R
Provides funds for DPI to contract with the NC Association of School Business Officers to provide ongoing technical and strategic assistance with regard to maximizing the benefit of public school units' fiscal resources.	Less: Receipts Net Appropriation FTE	\$_ \\$	2,225,000	\$ \$	2,225,000
109 Advanced Teaching Roles Fund Code: 1900	Requirements Less: Receipts	\$ \$	2,040,000 F	₹ \$ \$	2,040,000R
Provides additional funding to expand the Advanced Teaching Roles Program as established in G.S. 115C-311. The revised net appropriation for Advanced Teaching Roles is \$3.5 million in each year of the biennium.	Net Appropriation	_	2,040,000	\$	2,040,000

Conference Report on the Base, Capital and Expansion Budget			FY 2021-22	<u>FY 2</u>	2022-23
110 ScholarPath Fund Code: 1900	Requirements	\$	1,500,000NR	\$	-
Provides funds to DPI to contract with MyScholar LLC to create a 12th-Grade Transition Pilot. DPI shall implement an education planning and communication platform that helps students and parents prepare for the 12th-grade transition by utilizing O*NET Data to connect and match students to current opportunities in high-demand careers while protecting student data through deindividualized methods.	Less: Receipts Net Appropriation FTE	\$_ \$	1,500,000	\$ \$	
111 Indirect Cost Receipts Fund Code: 1900	Requirements	\$	- (4, 404,000)NID	\$	-
Provides funding to offset a shortfall in indirect cost receipts generated from the administration of federal grants.	Less: Receipts Net Appropriation FTE	\$_ \$	(1,404,000) NR 1,404,000	\$	<u>-</u> - -
112 DPI Recruitment and Retention Fund Code: 1900	Requirements Less: Receipts	\$ \$	1,400,000R	\$ \$	1,400,000R
Provides additional funds for recruitment and retention of staff at DPI.	Net Appropriation	· -	1,400,000	\$	1,400,000
113 TeachNC Fund Code: 1900	Requirements	\$	100,000 R 880,000 NR	\$	100,000R 880,000NR
Provides funding for the adoption of the TeachNC platform as well as an Education Program Consultant I position and	Less: Receipts	\$_	<u>-</u>	\$	<u>-</u>
associated operating costs to administer TeachNC, the online platform to recruit teacher candidates and teachers, as well as to manage statewide recruitment efforts.	Net Appropriation FTE	, \$	980,000 1.000	\$	980,000 1.000
114 Career and College Ready Graduate Fund Code: 1900	Requirements Less: Receipts	\$ \$	546,500R	\$ \$	546,500R
Provides funding to support the Career and College Ready Graduate Program, which introduces college developmental mathematics and developmental reading and English content as well as remediation opportunities during high school. These funds will also support 1 Education Program Administrator I position to administer the program.	Net Appropriation FTE	-	546,500 1.000	\$	546,500 1.000
115 Renewal School System Evaluation Fund Code: 1900	Requirements	\$	300,000NR	\$	-
Provides funds for a comprehensive evaluation of the Renewal	Less: Receipts Net Appropriation	\$_ •	300,000	\$ <u></u>	<u>-</u>
School System, a program authorized by S.L. 2018-32 and designed to give the Local Education Agency meeting certain criteria additional budgetary and policy flexibility.	FTE	ι Ψ	-	Ψ	-
116 Feminine Hygiene Products Fund Code: 1900	Requirements	\$	250,000NR		-
Provides funding for grants to schools for feminine hygiene	Less: Receipts Net Appropriation	\$_ . \$	250,000	\$	
products for students.	FTE		-	•	-
117 Dual Enrollment and Opportunity Study Fund Code: 1900	Requirements	\$	100,000NR	\$	-
Provides funding for the State Board of Education to contract	Less: Receipts	\$_ •	100,000	\$	<u>-</u>
with a third-party to examing dual enrollment courses offered under the Career and College Promise Program and to study factors impacting students' ability to complete high school courses leading to college credit.	Net Appropriation FTE	ι Φ	-	Þ	- -
118 Recommendations for Students with Disabilities Funding Fund Code: 1900	Requirements	\$	27,500NR		-
Provides funds to DPI to contract with a third-party entity to	Less: Receipts Net Appropriation	\$_ . \$	27,500	\$	<u>-</u>
make recommendations on how to categorize and set funding levels for the allocations related to students with disabilities.	FTE	. 7	-	•	-

Conference Report on the Base, Capital and Expansion Budget			FY 2021-22	<u>FY</u>	2022-23
Reserves and Transfers Revised Budget	Requirements	\$	410,003,611	\$	69,148,075
	Less: Receipts	\$	354,854,661	\$	17,580,625
	Net Appropriation	\$	55,148,950	\$	51,567,450
	FTE		2.000		2.000
Pass-through Grants	Requirements	\$	9,800,966	\$	9,800,966
Fund Code: 1901	Less: Receipts	\$	-	\$	-
	Net Appropriation	\$	9,800,966	\$	9,800,966
	FTE		-		-
119 Guilford County Career and Technical Education Pilot Fund Code: 1901	•	\$ \$	2,000,000 NI	₹\$	-
Provides a directed grant to Guilford County Schools to	Net Appropriation	_	2,000,000	* -	_
expand the Innovative Signature Career Academy Program. The program will establish signature career academies at 6 high schools that specialize in defined areas of career and technical education.	FTE		-	·	-
120 Economics and Financial Literacy Fund Code: 1901	•	\$ \$	1,063,000 NI	₹\$	-
Provides a directed grant to the North Carolina Council on	Net Appropriation	· —	1,063,000	* -	_
Economic Education to provide economics and personal finance professional development and teacher stipends in support of the program required by S.L. 2019-82.	FTE	·	-	·	-
121 Life Changing Experiences Pilot Program Fund Code: 1901	•	\$ \$	500,000 NI	₹\$	-
Provides funds for DPI to contract with the Children and	Net Appropriation	· -	500,000	\$-	
Parent Resource Group, Inc. for the Life Changing Experiences Program, a 3-dimensional and interactive multimedia education program that focuses on activities that negatively impact teenagers, including alcohol and drugs, dangerous driving, violence, and bullying.	FTE		-		-
122 Muddy Sneakers Fund Code: 1901	Requirements	\$	500,000 NI	₹\$	-
	Less: Receipts	\$_		\$_	
Provides a directed grant to Muddy Sneakers to support experiential learning programs that aim to improve the scientific aptitude of 5th graders through supplemental, hands-on field instruction of the State science standards.	Net Appropriation FTE	\$	500,000 -	\$	-
123 NC STEM Network Fund Code: 1901		\$	500,000 NI	₹\$	-
Provides funding for a directed grant to the North Carolina's		\$ _	500,000	*_ \$	-
Eastern Alliance Corporation to expand the existing 10-county STEM East Network into a 29-county eastern North Carolina STEM Network.	Net Appropriation FTE	Ψ	-	Ψ	-
124 Mt. Calvary Center for Leadership Development Fund Code: 1901	•	\$ \$	250,000 NI	₹\$	250,000NR
Provides a directed grant to the Mt. Calvary Leadership Development Corporation, Inc. for its Center for Leadership Development.	Net Appropriation FTE	_	250,000	\$	250,000
125 Communities in Schools of Cape Fear Fund Code: 1901	•	\$ \$	70,000 NI	₹\$	70,000NR
Provides a directed grant to Communities in Schools of Cape Fear to expand their services.	Net Appropriation FTE		70,000	\$	70,000

Conference Report on the Base, Capital and Expansion Budget		FY 2021-22	Ī	FY 2022-23
126 Vanguard Educational Institute Fund Code: 1901 Provides a directed grant to the Vanguard Educational Institute to support its Roanoke Ecological Science Camp program.	Requirements \$ Less: Receipts \$ Net Appropriation \$ FTE	50,000 N - 50,000	IR \$ \$ \$	-
Pass-through Grants Revised Budget	Requirements \$ Less: Receipts \$	14,733,966	\$ \$	10,120,966 -
	Net Appropriation \$	14,733,966	\$	10,120,966
	FTE	-		-
Total Legislative Changes	Requirements \$ Less: Receipts \$ Net Appropriation \$	1,311,191,059 724,760,699 586,430,360	\$	964,242,042 53,643,882 910,598,160
	FTE	15.000		15.000
	Recurring \$ Nonrecurring \$ Net Appropriation \$	506,359,871 80,070,489 586,430,360	\$	820,599,910 89,998,250 910,598,160
	FTE	15.000		15.000
Revised Budget Revised Requirements Revised Receipts Revised Net Appropriation Revised FTE	\$ \$ \$	13,493,426,049 2,890,675,279 10,602,750,770 1,078,587	\$	13,146,477,032 2,219,558,462 10,926,918,570 1,078,587

Conference Report on the Base, Capital and Expansion Budget

23515-Public Instruction - IT Projects

			FY 2021-22		FY 2022-23
Recommended Base Budget Requirements Receipts		\$ \$	1,066,891 -	\$ \$	1,066,891 -
Net Appropriation from (Increase to) Fund Balance		\$	1,066,891	\$	1,066,891
FTE			8.000		8.000
Legislative Changes					_
Public Instruction-IT Projects Fund Code: 2531					
127 School Business System Modernization	Requirements	\$	48,748,522NI	₹\$	37,850,910NF
Fund Code: 2531	Less: Receipts	\$ <u></u>	48,748,522NI	₹ \$	37,850,910NF
Budgets receipts transferred from the IT Reserve to advance the School Business System Modernization Plan as directed by S.L. 2016-94 and S.L. 2017-57. The plan includes an Enterprise Resource Planning (ERP) system for integrated payroll and human resources information, an integrated Statelevel licensure system, and reporting of financial information for increased transparency and analytics.	Net Change FTE	\$	- -	\$	-
Total Legislative Changes		•	40.740.500		07.050.040
	Requirements Less: Receipts	\$ \$	48,748,522 48,748,522		37,850,910 37,850,910
	Net Change	\$		\$	-
	FTE		-		-
Revised Budget					
Revised Requirements		\$	49,815,413	\$	38,917,801
Revised Receipts		\$	48,748,522	\$	37,850,910
Revised Net Appropriation from (Increase to) Fund Balance		\$	1,066,891	\$	1,066,891
Revised FTE			8.000		8.000
Fund Balance Availability Statement					
Estimated Beginning Fund Balance			(13,465,721)		(14,532,612)
Less: Net Appropriation from (Increase to) Fund Balance		\$	1,066,891	\$	1,066,891
Estimated Year-End Fund Balance		\$	(14,532,612)		(15,599,503)

Public Instruction - IT Projects B 37

29110-Public Instruction - Public School Building Fund

			FY 2021-22	į	FY 2022-23
Recommended Base Budget					
Requirements		\$	175,032,828		175,032,828
Receipts		\$ <u> </u>	176,972,473	\$ <u> </u>	176,972,473
Net Appropriation from (Increase to) Fund Balance		\$ <u> </u>	(1,939,645)	\$ _	(1,939,645)
FTE			-		-
Legislative Changes					
Public School Capital Fund Code: 2912, 29xx					
128 Needs-Based Public School Capital Fund	Requirements	\$	70,252,612R	\$	78,252,612R
Fund Code: 2912	Less: Receipts	\$	70,252,612R	\$	78,252,612R
Provides additional funding for the Needs-Based Public School Capital Fund. Including the statutory appropriation of prior year lottery surplus funds, the total amount available for new grants is \$375.3 million in FY 2021-22 and \$153.3 million in FY 2022-23.	Net Change FTE	\$	-	\$	-
129 Public School Building R&R Fund	Requirements	\$	30,000,000R	\$	50,000,000R
Fund Code: 29xx	Less: Receipts	\$	30,000,000R	\$	50,000,000R
Creates a new annual allocation to counties for repairs and	Net Change	\$		\$	
renovations of K-12 educational facilities. Each county will receive an allocation of \$300,000 in FY 2021-22 and \$500,000 in FY 2022-23.	FTE		-		-
Total Legislative Changes					
	Requirements	\$	100,252,612		128,252,612
	Less: Receipts	\$	100,252,612	\$	128,252,612
	Net Change	\$	-	\$	-
	FTE		-		-
Revised Budget					
Revised Requirements		\$	275,285,440		303,285,440
Revised Receipts		\$	277,225,085		305,225,085
Revised Net Appropriation from (Increase to) Fund Balance		\$	(1,939,645)	\$	(1,939,645)
Revised FTE			-		
Fund Balance Availability Statement					
Estimated Beginning Fund Balance			337,591,627		339,531,272
Less: Net Appropriation from (Increase to) Fund Balance		\$	(1,939,645)		(1,939,645)
Estimated Year-End Fund Balance		\$	339,531,272	- 5	341,470,917

Conference Report on the Base, Capital and Expansion Budget

73510-Public Instruction - Internal Service

			FY 2021-22	FY 2022-23
Recommended Base Budget Requirements Receipts		\$ \$	153,566,611 153,566,611	153,566,611 153,566,611
Net Appropriation from (Increase to) Fund Balance FTE		\$	-	\$ <u>-</u>
Legislative Changes				-
Public Instruction-Internal Service Fund Code: 7104, 7200				
130 State Textbook Fund Fund Code: 7104	Requirements Less: Receipts	\$ \$	(66,438) R (66,438) R	(66,438) F (66,438) F
Budgets the reduced transfer from the State Public School Fund (13510-1800), as reflected in the ADM adjustment, to support the State Textbook Fund.	Net Change FTE	\$	- -	\$ -
131 School Bus Replacement Fund Fund Code: 7200	Requirements Less: Receipts	\$ \$	(20,378,086) R (20,378,086) R	(20,378,086) F (20,378,086) F
Budgets the reduced transfer from the State Public School Fund (13510-1830), as reflected in the ADM adjustment, to support school bus replacement.	Net Change FTE	\$	-	\$ -
Total Legislative Changes				
	Requirements Less: Receipts	\$ \$	(20,444,524) (20,444,524)	(20,444,524) (20,444,524)
	Net Change	\$		\$ -
	FTE		_	
Revised Budget				_
Revised Requirements		\$	133,122,087	133,122,087
Revised Receipts		\$	133,122,087	133,122,087
Revised Net Appropriation from (Increase to) Fund Balance Revised FTE		\$	<u>-</u>	\$
Fund Balance Availability Statement				
Estimated Beginning Fund Balance			98,515,374	98,515,374
Less: Net Appropriation from (Increase to) Fund Balance		\$		\$ <u> </u>
Estimated Year-End Fund Balance		\$	98,515,374	\$ 98,515,374

University of North Carolina

General Fund Budget

	FY 2021-22	FY 2022-23
Base Budget		
Requirements	\$5,138,485,059	\$5,148,601,531
Receipts	\$1,975,078,408	\$1,975,078,408
Net Appropriation	\$3,163,406,651	\$3,173,523,123
Legislative Change		
Requirements	\$719,345,454	\$520,848,255
Receipts	\$354,504,925	\$53,775,970
Net Appropriation	\$364,840,529	\$467,072,285
Revised Budget		
Requirements	\$5,857,830,513	\$5,669,449,786
Receipts	\$2,329,583,333	\$2,028,854,378
Net Appropriation	\$3,528,247,180	\$3,640,595,408

General Fund FTE

Base Budget	35,522.314	35,522.314
Legislative Change	36.000	67.000
Revised Budget	35.558.314	35,589,314

Summary of General Fund Appropriations Fiscal Year 2021-22 2021 Legislative Session

University of North Carolina		Base Budget		Lec	gislative Change	<u>es</u>	j		
Bdgt	_		Net		_	Net	_		Net
Code Budget Name	Requirements	Receipts		Requirements	Receipts	Appropriation	Requirements	Receipts	Appropriation
16010 UNC Board of Governors	44,570,092	46,899	44,523,193	2,782,818	372,818	2,410,000	47,352,910	419,717	46,933,193
16011 UNC BOG - Institutional Programs	40,623,790	-	40,623,790	423,400,397	191,277,624	232,122,773	464,024,187	191,277,624	272,746,563
16012 UNC BOG - Related Educational Programs	164,000,476	54,031,975	109,968,501	38,403,710	25,500,000	12,903,710	202,404,186	79,531,975	122,872,211
16015 UNC BOG - Aid to Private Institutions	201,349,756	-	201,349,756	94,272,165	64,000,000	30,272,165	295,621,921	64,000,000	231,621,921
16020 UNC at Chapel Hill - Academic Affairs	648,084,858	365,711,754	282,373,104	90,330,000	68,330,000	22,000,000	738,414,858	434,041,754	304,373,104
16021 UNC at Chapel Hill - Health Affairs	334,357,192	131,819,411	202,537,781	6,100,000	1,500,000	4,600,000	340,457,192	133,319,411	207,137,781
16022 UNC at Chapel Hill - Area Health Ed.	49,948,874	-	49,948,874	4,800,000	-	4,800,000	54,748,874	-	54,748,874
16030 NC State University - Academic Affairs	864,287,918	436,305,429	427,982,489	14,800,000	(133,334)	14,933,334	879,087,918	436,172,095	442,915,823
16031 NC State University - Ag. Research	73,189,643	17,662,615	55,527,028	244,330	-	244,330	73,433,973	17,662,615	55,771,358
16032 NC State University - Coop. Extension	59,619,549	18,144,142	41,475,407	1,762,500	1,700,000	62,500	61,382,049	19,844,142	41,537,907
16040 UNC at Greensboro	289,992,935	108,204,808	181,788,127	2,400,000	-	2,400,000	292,392,935	108,204,808	184,188,127
16050 UNC at Charlotte	425,327,003	165,165,330	260,161,673	5,600,000	-	5,600,000	430,927,003	165,165,330	265,761,673
16055 UNC at Asheville	62,523,226	21,876,242	40,646,984	10,000,000	-	10,000,000	72,523,226	21,876,242	50,646,984
16060 UNC at Wilmington	249,933,584	102,044,807	147,888,777	-	-	-	249,933,584	102,044,807	147,888,777
16065 East Carolina Univ Academic Affairs	407,120,602	170,099,826	237,020,776	-	-	-	407,120,602	170,099,826	237,020,776
16066 East Carolina Univ Health Affairs	92,019,394	13,133,406	78,885,988	2,950,000	-	2,950,000	94,969,394	13,133,406	81,835,988
16070 NC A&T University	183,014,245	87,797,776	95,216,469	11,000,000	(133,333)	11,133,333	194,014,245	87,664,443	106,349,802
16075 Western Carolina University	161,859,440	28,112,897	133,746,543	-	-	-	161,859,440	28,112,897	133,746,543
16080 Appalachian State University	267,783,708	117,875,700	149,908,008	500,000	(133,333)	633,333	268,283,708	117,742,367	150,541,341
16082 UNC at Pembroke	94,110,944	15,789,132	78,321,812	500,000	500,000	-	94,610,944	16,289,132	78,321,812
16084 Winston-Salem State University	87,439,197	22,435,103	65,004,094	-	-	-	87,439,197	22,435,103	65,004,094
16086 Elizabeth City State University	39,493,791	3,660,169	35,833,622	-	-	-	39,493,791	3,660,169	35,833,622
16088 Fayetteville State University	79,732,941	24,568,975	55,163,966	-	-	=	79,732,941	24,568,975	55,163,966
16090 North Carolina Central University	139,027,491	51,836,529	87,190,962	3,832,627	-	3,832,627	142,860,118	51,836,529	91,023,589
16092 UNC School of the Arts	50,366,379	16,472,124	33,894,255	364,253	364,253	=	50,730,632	16,836,377	33,894,255
16094 NC School of Science and Mathematics	28,708,031	2,283,359	26,424,672	5,302,654	1,360,230	3,942,424	34,010,685	3,643,589	30,367,096
Total	\$5,138,485,059	\$1,975,078,408	\$3,163,406,651	\$719,345,454	\$354,504,925	364,840,529	\$5,857,830,513	\$2,329,583,333	\$3,528,247,180

Summary of General Fund Appropriations Fiscal Year 2022-23 2021 Legislative Session

University of North Carolina		Base Budget		Leg	islative Change	es es	ļ		
Bdgt			Net			Net			Net
Code Budget Name	Requirements	Receipts	Appropriation	Requirements	Receipts	Appropriation	Requirements	Receipts	Appropriation
16010 UNC Board of Governors	44,570,092	46,899	44,523,193	622,318	212,318	410,000	45,192,410	259,217	44,933,193
16011 UNC BOG - Institutional Programs	40,623,790	-	40,623,790	358,094,112	7,398,652	350,695,460	398,717,902	7,398,652	391,319,250
16012 UNC BOG - Related Educational Programs	164,000,476	54,031,975	109,968,501	56,757,284	46,235,000	10,522,284	220,757,760	100,266,975	120,490,785
16015 UNC BOG - Aid to Private Institutions	211,349,756	-	211,349,756	51,872,165	-	51,872,165	263,221,921	-	263,221,921
16020 UNC at Chapel Hill - Academic Affairs	648,084,858	365,711,754	282,373,104	1,430,000	330,000	1,100,000	649,514,858	366,041,754	283,473,104
16021 UNC at Chapel Hill - Health Affairs	334,357,192	131,819,411	202,537,781	4,600,000	-	4,600,000	338,957,192	131,819,411	207,137,781
16022 UNC at Chapel Hill - Area Health Ed.	49,948,874	-	49,948,874	4,800,000	-	4,800,000	54,748,874	-	54,748,874
16030 NC State University - Academic Affairs	864,349,068	436,305,429	428,043,639	7,366,666	(133,334)	7,500,000	871,715,734	436,172,095	435,543,639
16031 NC State University - Ag. Research	73,189,643	17,662,615	55,527,028	244,330	-	244,330	73,433,973	17,662,615	55,771,358
16032 NC State University - Coop. Extension	59,619,549	18,144,142	41,475,407	-	-	-	59,619,549	18,144,142	41,475,407
16040 UNC at Greensboro	289,992,935	108,204,808	181,788,127	-	-	-	289,992,935	108,204,808	181,788,127
16050 UNC at Charlotte	425,327,003	165,165,330	260,161,673	5,600,000	-	5,600,000	430,927,003	165,165,330	265,761,673
16055 UNC at Asheville	62,523,226	21,876,242	40,646,984	7,000,000	-	7,000,000	69,523,226	21,876,242	47,646,984
16060 UNC at Wilmington	249,933,584	102,044,807	147,888,777	-	-	-	249,933,584	102,044,807	147,888,777
16065 East Carolina Univ Academic Affairs	407,123,708	170,099,826	237,023,882	-	-	-	407,123,708	170,099,826	237,023,882
16066 East Carolina Univ Health Affairs	92,019,394	13,133,406	78,885,988	2,950,000	-	2,950,000	94,969,394	13,133,406	81,835,988
16070 NC A&T University	183,029,849	87,797,776	95,232,073	12,866,667	(133,333)	13,000,000	195,896,516	87,664,443	108,232,073
16075 Western Carolina University	161,897,131	28,112,897	133,784,234	-	-	-	161,897,131	28,112,897	133,784,234
16080 Appalachian State University	267,783,708	117,875,700	149,908,008	(133,333)	(133,333)	-	267,650,375	117,742,367	149,908,008
16082 UNC at Pembroke	94,109,865	15,789,132	78,320,733	-	-	-	94,109,865	15,789,132	78,320,733
16084 Winston-Salem State University	87,439,197	22,435,103	65,004,094	-	-	-	87,439,197	22,435,103	65,004,094
16086 Elizabeth City State University	39,493,791	3,660,169	35,833,622	-	-	-	39,493,791	3,660,169	35,833,622
16088 Fayetteville State University	79,732,941	24,568,975	55,163,966	-	-	-	79,732,941	24,568,975	55,163,966
16090 North Carolina Central University	139,027,491	51,836,529	87,190,962	-	-	-	139,027,491	51,836,529	87,190,962
16092 UNC School of the Arts	50,366,379	16,472,124	33,894,255	-	-	-	50,366,379	16,472,124	33,894,255
16094 NC School of Science and Mathematics	28,708,031	2,283,359	26,424,672	6,778,046	-	6,778,046	35,486,077	2,283,359	33,202,718
Total	\$5,148,601,531	\$1,975,078,408	\$3,173,523,123	\$520,848,255	\$53,775,970	\$467,072,285	\$5,669,449,786	\$2,028,854,378	\$3,640,595,408

Summary of General Fund Total Requirements FTE Fiscal Year 2021-22 2021 Legislative Session

Univers	ity of North Carolina	Base	Base Legislative Changes				
Bdgt Code	Budget Name	Total Requirements	Net Appropriation	Receipts	Total Requirements		
16010	UNC Board of Governors	263.000	-	2.000	265.000		
16011	UNC BOG - Institutional Programs	-	-	-			
16012	UNC BOG - Related Educational Programs	-	-	-			
16015	UNC BOG - Aid to Private Institutions	-	-	-			
16020	UNC at Chapel Hill - Academic Affairs	3,904.280	-	-	3,904.280		
16021	UNC at Chapel Hill - Health Affairs	1,729.808	-	-	1,729.808		
16022	UNC at Chapel Hill - Area Health Ed.	59.070	-	-	59.070		
16030	NC State University - Academic Affairs	5,957.180	-	-	5,957.180		
16031	NC State University - Ag. Research	628.450	2.000	-	630.450		
16032	NC State University - Coop. Extension	610.280	-	-	610.280		
16040	UNC at Greensboro	2,381.892	-	-	2,381.892		
16050	UNC at Charlotte	3,389.468	-	-	3,389.468		
16055	UNC at Asheville	604.141	-	-	604.141		
16060	UNC at Wilmington	2,178.160	-	-	2,178.160		
16065	East Carolina Univ Academic Affairs	3,277.488	-	-	3,277.488		
16066	East Carolina Univ Health Affairs	577.300	-	-	577.300		
16070	NC A&T University	1,691.230	-	-	1,691.230		
16075	Western Carolina University	1,374.070	-	-	1,374.070		
16080	Appalachian State University	2,327.385	-	-	2,327.385		
16082	UNC at Pembroke	797.768	-	-	797.768		
16084	Winston-Salem State University	811.574	-	-	811.574		
16086	Elizabeth City State University	346.911	-	-	346.911		
	Fayetteville State University	735.596	-	-	735.596		
	North Carolina Central University	1,176.160	-	=	1,176.160		
16092	UNC School of the Arts	453.340	-	-	453.340		
	NC School of Science and Mathematics	247.763	32.000	-	279.763		
Total F1	TE	35,522.314	34.000	2.000	35,558.314		

Summary of General Fund Total Requirements FTE Fiscal Year 2022-23 2021 Legislative Session

Univers	ity of North Carolina	Base	Legislative	Changes	Revised
Bdgt Code	Budget Name	Total Requirements	Net Appropriation	Receipts	Total Requirements
16010	UNC Board of Governors	263.000	-	2.000	265.000
16011	UNC BOG - Institutional Programs	-	-	-	-
16012	UNC BOG - Related Educational Programs	-	-	-	-
16015	UNC BOG - Aid to Private Institutions	-	-	-	-
16020	UNC at Chapel Hill - Academic Affairs	3,904.280	-	-	3,904.280
16021	UNC at Chapel Hill - Health Affairs	1,729.808	-	-	1,729.808
16022	UNC at Chapel Hill - Area Health Ed.	59.070	-	-	59.070
16030	NC State University - Academic Affairs	5,957.180	-	-	5,957.180
16031	NC State University - Ag. Research	628.450	2.000	-	630.450
16032	NC State University - Coop. Extension	610.280	-	-	610.280
16040	UNC at Greensboro	2,381.892	-	-	2,381.892
16050	UNC at Charlotte	3,389.468	-	-	3,389.468
16055	UNC at Asheville	604.141	-	-	604.141
16060	UNC at Wilmington	2,178.160	-	-	2,178.160
16065	East Carolina Univ Academic Affairs	3,277.488	-	-	3,277.488
16066	East Carolina Univ Health Affairs	577.300	-	-	577.300
16070	NC A&T University	1,691.230	-	-	1,691.230
16075	Western Carolina University	1,374.070	-	-	1,374.070
16080	Appalachian State University	2,327.385	-	-	2,327.385
16082	UNC at Pembroke	797.768	-	-	797.768
16084	Winston-Salem State University	811.574	-	-	811.574
16086	Elizabeth City State University	346.911	-	-	346.911
16088	Fayetteville State University	735.596	-	-	735.596
16090	North Carolina Central University	1,176.160	-	-	1,176.160
16092	UNC School of the Arts	453.340	-	-	453.340
16094	NC School of Science and Mathematics	247.763	63.000	-	310.763
Total F	re .	35,522.314	65.000	2.000	35,589.314

16010-UNC Board of Governors

Recommended Base Budget		FY 2021-22	FY 2022-23	
Requirements	\$	44,570,092 \$	44,570,092	
Less: Receipts	\$	46,899 \$	46,899	
Net Appropriation	\$	44,523,193 \$	44,523,193	
FTE		263.000	263.000	
Legislative Changes				
State Fiscal Recovery Fund Fund Code: xxxx	Requirements \$	- \$	i -	
	Less: Receipts \$	- \$	<u>-</u>	
	Net Appropriation \$	- \$	<u>-</u>	
	FTE	-	-	
132 North Carolina Arboretum COVID-19 Expenses Fund Code: xxxx Allocates funds to the UNC System Office for the North Carolina Arboretum to offset expenses incurred to directly respond to the COVID-19 pandemic.	Requirements \$	138,000NR	\$ -	
	Less: Receipts \$	138,000NR	\$ -	
	Net Appropriation \$		\$	
	FTE	-	-	
133 PBS North Carolina COVID-19 Expenses Fund Code: xxxx	Requirements \$	22,500NR	\$ -	
	Less: Receipts	•		
Allocates funds to the UNC System Office for PBS North Carolina to offset expenses incurred to directly respond to the	Net Appropriation \$	_	\$	
COVID-19 pandemic.	FTE	-	-	
State Fiscal Recovery Fund Revised Budget	Requirements \$	160,500 \$	-	
	Less: Receipts \$	160,500 \$	<u>-</u>	
	Net Appropriation \$	0 \$	-	
	FTE	-	-	
134 Go Global NC	Requirements \$, , ,	\$ (440,000) F	
Reduces funds provided to the UNC System Office to reflect the elimination of Go Global NC as a UNC-affiliated	Less: Receipts		\$	
organization.	Net Appropriation \$ FTE	(440,000)	\$ (440,000)	
	FIE	-	-	
135 Educational Career Alignment Study	Requirements \$	2,000,000NR	\$ -	
Provides funds to the UNC System Office to contract with an independent research organization for a study of the costs,	Less: Receipts \$	-	\$	
outcomes, and return on investment of the different education programs at each UNC constituent institution.	Net Appropriation \$ FTE	2,000,000	\$ -	
	112			
136 UNC System Office Initiatives	Requirements \$	850,000 R	\$ 850,000 F	
Provides funds to the UNC System Office for system-wide priorities including cybersecurity, enhanced capital planning, business intelligence, and health affairs strategies.	Less: Receipts		\$	
	Net Appropriation \$ FTE	850,000 -	\$ 850,000 -	
137 Capital and Infrastructure Staff	Requirements \$	212,318R	\$ 212,318F	
Provides funds from the State Capital and Infrastructure Fund (SCIF) for 2 positions at the UNC System Office to assist in the management of capital projects, including operating funds for each position.	Less: Receipts \$		\$ 212,318F	
	Net Appropriation \$		\$ 2.000	

UNC Board of Governors B 45

Total Legislative Changes			
	Requirements \$	2,782,818	\$ 622,318
	Less: Receipts \$	372,818	\$ 212,318
	Net Appropriation \$	2,410,000	\$ 410,000
	FTE	2.000	2.000
	Recurring \$	410,000	\$ 410,000
	Nonrecurring \$	2,000,000	\$ -
	Net Appropriation \$	2,410,000	\$ 410,000
	FTE	2.000	2.000
Revised Budget			_
Revised Requirements	\$	47,352,910	\$ 45,192,410
Revised Receipts	\$	419,717	\$ 259,217
Revised Net Appropriation	\$	46,933,193	\$ 44,933,193
Revised FTE		265.000	265.000

UNC Board of Governors B 46

16011-UNC BOG - Institutional Programs

Recommended Base Budget			FY 2021-22	FY 2022-23	
Requirements		\$	40,623,790 \$		40,623,790
Less: Receipts		\$	- \$		-
Net Appropriation		\$	40,623,790 \$		40,623,790
FTE					-
Legislative Changes					
Reserve for Salaries and Benefits					
138 Compensation Increase Reserve	Requirements	\$	78,637,061 R	\$	157,274,123R
Provides funding for an across-the-board salary increase of	Less: Receipts	\$	-	\$	-
2.5% in FY 2021-22, and an additional across-the-board salary increase of 2.5% in FY 2022-23.	Net Appropriation	\$	78,637,061	\$	157,274,123
Increase of 2.5% In F1 2022-23.	FTE		-		-
139 UNC Faculty Recruitment and Retention Fund	Requirements	\$	5,000,000R	\$	5,000,000R
Provides additional funding to the UNC faculty recruitment	Less: Receipts	\$	-	\$	-
and retention fund.	Net Appropriation	\$	5,000,000	\$	5,000,000
	FTE		-		-
140 State Retirement Contributions - TSERS Members	Requirements	\$	7,081,313R	\$	15,653,429R
Increases the State's contribution for members of the	rtoquiromonto	•	7,950,948NR	•	11,553,721N
Teachers' and State Employees' Retirement System (TSERS)	Less: Receipts	\$	-	\$	-
supported by the General Fund to fund the actuarially determined contribution and retiree medical premiums, and to	Net Appropriation	\$	15,032,261	\$	27,207,150
provide one-time cost-of-living supplements to retirees of 2% in FY 2021-22 and 3% in FY 2022-23.	FTE		-		-
141 State Retirement Contributions - ORP Members	Requirements	\$	(4,944,590)R	\$	(633,922)R
Adjusts the State's contribution for members of the Optional	Less: Receipts	\$	-	\$	-
Retirement Program (ORP) supported by the General Fund to	Net Appropriation	\$	(4,944,590)	\$	(633,922)
fund retiree medical premiums.	FTE		· · · · · · · · · · · · · · · · · · ·		-
142 State Health Plan	Requirements	\$	23,372,891R	\$	36,121,741R
Provides additional funding to continue health benefit	Less: Receipts	\$	-	\$	-
coverage for enrolled active employees supported by the General Fund for the 2021-23 fiscal biennium.	Net Appropriation	\$	23,372,891	\$	36,121,741
General Fund for the 2021-23 listal plennium.	FTE		-		-
143 Unfunded Liability Solvency Reserve	Requirements	\$	_	\$	7,398,652N
Allocates funds from the Unfunded Liability Solvency Reserve	Less: Receipts	\$	-	\$	7.398.652N
to pay additional contributions to the Teachers' and State	Net Appropriation	\$	-	\$	-
Employees' Retirement System and Retiree Health Benefit Fund.	FTE		-		-
State Fiscal Recovery Fund	Requirements	\$	- \$		
Fund Code: xxxx	Less: Receipts	\$	- \$		-
	Net Appropriation	\$	- \$		-
	FTE				

144 State Fiscal Recovery Fund - Premium Pay Bonuses **Fund Code: xxxx**

Provides a \$1,000 bonus for full-time State employees and local education employees, regardless of funding source. Also provides an additional \$500 bonus to employees in at least one of the following employee groups: 1) Employees with an annual salary of less than \$75,000, 2) Law enforcement officers, 3) Employees in the Department of Public Safety, Division of Adult Correction and Juvenile Justice, with job duties requiring frequent in-person contact, or 4) Employees of the Department of Health and Human Services in a position at a 24-hour residential or treatment facility.

\$ Requirements 92,277,624NR \$ \$ 92.277.624NR \$ Less: Receipts Net Appropriation \$ \$ FTE

FY 2022-23

FY 2021-22

145 Project Kitty Hawk Fund Code: xxxx

Allocates funds to establish a public-private partership for digital learning courses with the goal of generating postsecondary learning and career advancement opportunities in response to the COVID-19 pandemic.

146 Ultraviolet-C Sterilization Units Fund Code: xxxx

Allocates funds to the UNC Board of Governors to purchase ultraviolet-C sterilization units to disinfect surfaces to prevent the spread of COVID-19. This equipment shall be divided equally between Elizabeth City State University (ECSU), Fayetteville State University (FSU), and the University of North Carolina at Pembroke (UNCP).

State Fiscal Recovery Fund Revised Budget

Requirements	\$ 97,000,000NR	\$	-
Less: Receipts	\$ 97,000,000NR	\$	-
Net Appropriation	\$ -	\$	-
FTE	-		-
Requirements	\$ 2,000,000NR	\$	-
Less: Receipts	\$ 2,000,000NR	\$	-
Net Appropriation	\$ -	\$	-
FTE	-		-
Requirements	\$ 191,277,624	5	-
Less: Receipts	\$ 191,277,624	\$	<u>-</u>

Net Appropriation \$

FTE

0 \$

147 UNC Enrollment Growth

Provides funds to the UNC Board of Governors to be used to fund enrollment growth at constituent institutions of the University of North Carolina.

148 Building Reserve

Provides funds to the UNC Board of Governors to the Building Reserve for the operation and maintenance of newly completed building projects at constituent institutions of the University of North Carolina.

149 NC Promise Tuition Plan

Provides funds for the NC Promise Tuition Plan, which sets tuition at \$500 per semester for North Carolina residents and \$2,500 per semester for non-residents at ECSU, UNCP, and Western Carolina University. The revised net appropriation for the NC Promise Tuition Plan is \$66.0 million in FY 2021-22 and \$82.5 million in FY 2022-23.

150 Fayetteville State University Addition to NC Promise **Tuition Plan**

Provides funds to include FSU in the NC Promise Tuition Plan beginning in FY 2022-23. The revised net appropriation for the NC Promise Tuition Plan is \$66.0 million in FY 2021-22 and \$82.5 million in FY 2022-23.

Requirements Less: Receipts Net Appropriation FTE	\$ \$ \$	66,960,514R - 66,960,514 -	\$ _ \$	66,960,514R - 66,960,514
Requirements	\$	26,047,751 R 2,804,782 NF	\$	26,047,751R
Less: Receipts	\$	-	\$	-
Net Appropriation FTE	\$	28,852,533	\$	26,047,751
Requirements Less: Receipts Net Appropriation	\$ \$ 	15,000,000R - 15,000,000	\$ \$ *	20,000,000R - 20,000,000
Requirements Less: Receipts Net Appropriation	\$ \$ \$	-	\$ \$_ \$	11,500,000R
FTE	*	-	*	-

Conference Report on the Base, Capital and Expansion Budget			FY 2021-22	<u>F</u>	Y 2022-23
151 NC Food Innovation Lab	Requirements	\$	1,500,000 NF	₹\$	_
Provides additional funds to the NC Food Innovation Lab at the NC Research Campus in Kannapolis to support new and existing staff salaries and benefits, added working capital, and expanded lease capacity. Funding for this purpose will be replaced by receipts generated by the lab. The revised net appropriation for the program is \$2.2 million in FY 2021-22 and \$700.000 in FY 2022-23.	Less: Receipts Net Appropriation FTE		1,500,000	\$	- - - -
appropriation for the program is \$2.2 million in FY 2021-22 and \$700,000 in FY 2022-23.					
152 UNC Laboratory Schools	Requirements	\$	1,000,000R	\$	1,000,000R
Provides additional funds to UNC Laboratory Schools for	Less: Receipts \$	\$_	<u>-</u>	\$	<u>-</u>
support services as the program expands to operate 9 schools. The revised net appropriation for this program is \$3.0 million in each year of the biennium.	Net Appropriation FTE	\$	1,000,000	\$	1,000,000
153 Education Facility Planning Funds for UNC Wilmington	Requirements	\$	994,000 NF	? \$	_
Provides funds to the UNC Board of Governors to be held in	Less: Receipts	\$	-	\$	_
reserve and provided to the University of North Carolina at	Net Appropriation	\$	994,000	\$	-
Wilmington for a new education facility at Isaac Bear Early College High School upon signing a memorandum of agreement with New Hanover County Schools.	FTE		-		-
154 Report on Implementation of Science of Reading by Educator Preparation Programs	Requirements Less: Receipts	\$ \$	500,000 NF	₹ \$	-
Provides funds to the UNC Board of Governors to contract for	Net Appropriation \$	-	500,000	\$	-
a report on the progress among educator preparation programs on the implementation of required changes related to the Science of Reading.	FTE		· -		-
155 Information Technology Rates	Requirements	\$	128,103R	\$	128,103R
Adjusts funding based on the FY 2021-22 approved	Less: Receipts	\$	-	\$	120,1031
Department of Information Technology rates. This amount reflects the net impact of the change in subscription rates and the change in service delivery rates.	Net Appropriation FTE	· -	128,103	\$	128,103
156 Advanced Placement Test Fees	Requirements	\$	90,000R	\$	90,000 R
Provides funds for the registration fees of Advanced	Less: Receipts	\$	-	\$	-
Placement course tests of students enrolled at the North Carolina School of Science and Mathematics (NCSSM) or the University of North Carolina School of the Arts (UNCSA) High School Academic Program.	Net Appropriation FTE		90,000	\$	90,000
Total Legislative Changes	Requirements Less: Receipts	\$ \$	423,400,397 191,277,624		358,094,112 7,398,652
	Net Appropriation		232,122,773		350,695,460
	FTE	· •		<u> </u>	
		_		_	-
	Recurring	\$ \$	218,373,043 13,749,730		339,141,739
			232,122,773		11,553,721 350,695,460
	Net Appropriation	φ	232,122,773	Ą	350,695,460
Revised Budget	FTE		-		<u>-</u>
Revised Requirements		\$	464,024,187	\$	398,717,902
Revised Receipts		\$	191,277,624	\$	7,398,652
Revised Net Appropriation		\$	272,746,563	\$	391,319,250

Revised FTE

16012-UNC BOG - Related Educational Programs

Recommended Base Budget			FY 2021-22	<u>F)</u>	Y 2022-23
Requirements	:	\$	164,000,476 \$		164,000,476
Less: Receipts	:	\$	54,031,975 \$		54,031,975
Net Appropriation	:	\$	109,968,501 \$		109,968,501
FTE		_	-		-
Legislative Changes					
State Fiscal Recovery Fund	Requirements	\$	- \$		-
Fund Code: xxxx	Less: Receipts	\$	- \$	1	
	Net Appropriation	\$	- \$		-
	FTE		-		-
157 Longleaf Commitment Grants	Requirements	\$	25,500,000NR	\$	_
Fund Code: xxxx	Less: Receipts	\$	25,500,000NR		_
Allocates funds to the State Education Assistance Authority (SEAA) to administer the Longleaf Commitment Program. This program provides need-based grants to eligible students graduating from high school in the FY 2021-22 academic year to cover tuition and fees at a community college for up to 2	Net Appropriation FTE	\$		\$	-
years.					
State Fiscal Recovery Fund Revised Budget	Requirements	\$	25,500,000 \$		-
	Less: Receipts	\$	25,500,000 \$	i	-
	Net Appropriation	\$	0 \$	i	<u>-</u>
	FTE		-		-
158 National Guard Tuition Assistance Program	Requirements	\$	(2,112,815)R	\$	(2,112,815) F
Adjusts the budget to reflect the transfer of the North Carolina National Guard Tuition Assistance Program (NC TAP) from	Less: Receipts	\$_	- (2.442.247)	\$ _	- (0.440.047)
SEAA to the Department of Public Safety as a Type I transfer, per G.S. 143A-6. The revised net appropriation for NC TAP to SEAA is \$0 in each year of the biennium.	Net Appropriation FTE	, Þ	(2,112,815) -	\$	(2,112,815)
159 The University of North Carolina Need-Based Financial Aid Program Expansion	Requirements Less: Receipts	\$ \$	6,296,525R	\$ \$	6,296,5251
Provides additional funds to The University of North Carolina Need-Based Financial Aid Program to increase the program requirements by 5 percent. This program will be consolidated into the newly established North Carolina Need-Based Scholarship Program for Public Colleges and Universities in	Net Appropriation FTE	\$	6,296,525 -	\$	6,296,525
FY 2022-23.				\$	(125,930,498)
160 The University of North Carolina Need-Based Financial Aid Program Consolidation	Requirements Less: Receipts	\$ \$	-	\$	(48,031,975)

161 North Carolina Need-Based Scholarship Program for Public Colleges and Universities

Consolidates The University of North Carolina Need-Based Financial Aid Program, the Community College Need-Based Assistance Program, and the North Carolina Education Lottery Scholarship and establishes the North Carolina Need-Based Scholarship Program for Public Colleges and Universities. The total requirements for the consolidated scholarship after expansion are \$179.9 million in FY 2022-23. The consolidated scholarship is supported by \$41.2 million from the Education Lottery Fund and \$53.1 million from the Escheat Fund.

Requirements	\$ -	\$ 172,330,498R
Less: Receipts	\$ <u> </u>	\$ 94,266,975R
Net Appropriation	\$ -	\$ 78,063,523
FTE	_	-

FY 2022-23

FY 2021-22

162 SEAA Information Technology Systems Update

Provides funds to update the higher education State scholarship system.

163 North Carolina School of Science and Mathematics and UNC School of the Arts Tuition Grants

Provides funds to establish a 4-year scholarship for students graduating from NCSSM or UNCSA High School Academic Program who enroll full-time at a UNC constituent institution, beginning with the NCSSM and UNCSA High School Academic Program classes of 2021.

164 North Carolina Principal Fellows Program

Provides additional funds to the North Carolina Principal Fellows Program to increase the number of school administrator candidates supported by the program. The revised net appropriation to the program is \$7.8 million in FY 2021-22 and \$9.3 million in FY 2022-23.

165 SEAA Financial Aid Public Awareness Campaign

Provides funds to SEAA to raise awareness of changes to the scholarship programs for students attending public colleges and universities

166 SEAA Upfit and Moving Costs

Provides funds to SEAA for relocation expenses.

167 Free Application for Federal Student Aid Outreach

Provides funds to SEAA to improve communication and outreach to students, families, and schools. This outreach shall include promoting completion of the Free Application for Federal Student Aid (FAFSA). SEAA may establish positions with these funds.

168 Washington Center Internship Scholarship Program

Provides funds for a scholarship to students who are residents of North Carolina and are enrolled in their second year or higher at a UNC constituent institution to attend a semester or summer term internship program at the Washington Center for Internships and Academic Seminars located in Washington, D.C.

169 Comprehensive Transition Postsecondary Scholarship Program

Provides funds to administer and distribute awards for the Comprehensive Transition Postsecondary Scholarship Program for certain students with intellectual disabilities who attend UNC constituent institutions.

	_			
Requirements	\$	3,500,000NR		-
Less: Receipts Net Appropriation	<u></u> *_	3,500,000	\$	
FTE	Ψ	3,300,000	Ψ	-
Requirements	\$	1,750,000 R	\$	3,500,000R
Less: Receipts	<u>\$</u> _		<u>\$</u> _	
Net Appropriation FTE	Þ	1,750,000	\$	3,500,000
FIE		-		-
D '	•		•	4 500 000 0
Requirements Less: Receipts	\$ \$	-	\$ \$	1,500,000R
Net Appropriation			<u>*</u> —	1,500,000
FTE	•	-	•	-
	_			
Requirements	\$	1,250,000NR	_	-
Less: Receipts Net Appropriation	<u></u> *_	1,250,000	\$	-
FTE	Ψ	1,230,000	Ψ	-
112				
Requirements	\$	850,000 NR		-
Less: Receipts	<u>\$</u> _	<u> </u>	<u>\$</u> _	
Net Appropriation	\$	850,000	\$	-
FTE		-		-
Requirements	\$	745,000 R	\$	745,000R
Less: Receipts	\$	<u>-</u>	\$	
Net Appropriation	\$	745,000	\$	745,000
FTE		-		-
Requirements	\$	500,000NR	\$	-
Less: Receipts	\$	<u>-</u>	\$	-
Net Appropriation	\$	500,000	\$	-
FTE		-		=
Requirements	\$	-	\$	303,574R
Less: Receipts	\$	<u>-</u>	\$	=
Net Appropriation	\$	-	\$	303,574
FTE		-		-

Conference Report on the Base, Capital and Expansion Budget		FY 2021-22	FY	2022-23
170 SEAA Data Analytics Provides funds to SEAA to collect and analyze data related to State grants and other programs. SEAA may establish a position with these funds.		\$ 125,000 F \$ \$ 125,000	₹ \$ \$ _ \$	125,000R - 125,000
Total Legislative Changes	Less: Receipts	\$ 38,403,710 \$ 25,500,000	\$	56,757,284 46,235,000
	Net Appropriation FTE	\$ 12,903,710 	\$	10,522,284
	Recurring	\$ 6,803,710 \$ 6,100,000		10,522,284
	Net Appropriation	\$ 12,903,710	\$	10,522,284
	FTE	-	1	-
Revised Budget		¢ 200 404 40¢	•	222 757 762
Revised Requirements Revised Receipts		\$ 202,404,186 \$ 79,531,975		220,757,760 100,266,975
Revised Receipts Revised Net Appropriation Revised FTE		\$ 79,531,975 \$ 122,872,211 -		120,490,785

16015-UNC BOG - Aid to Private Institutions

Recommended Base Budget			FY 2021-22	FY	2022-23
Requirements		\$	201,349,756 \$		211,349,756
Less: Receipts		\$	- \$		-
Net Appropriation		\$	201,349,756 \$		211,349,756
FTE			-		-
Legislative Changes					
State Fiscal Recovery Fund	Requirements	\$	- \$	\$	-
Fund Code: xxxx	Less: Receipts	\$	- \$	\$	=
	Net Appropriation	\$	- \$	\$	-
	FTE		-		=
171 Private Colleges and Universities COVID-19 Support	Requirements	\$	51,000,000NR	\$	
Fund Code: xxxx	Less: Receipts	\$	51,000,000NR		
Allocates funds to North Carolina private colleges and	Net Appropriation	· -	-	` * —	
universities to offset expenditures incurred to directly respond to the COVID-19 pandemic and for allowable uses related to	FTE		-		
revenue loss mitigation and certain capital improvements to congregate settings.					
172 Patriot Foundation Recovery Scholarship Program	Requirements	\$	10,000,000NR	\$	
Fund Code: xxxx	Less: Receipts	\$	10,000,000 NR	\$	
Allocates funds for a need-based scholarship recovery program for children of currently serving members of the	Net Appropriation	\$	-	\$	
Armed Forces and for certain disabled veterans along with	FTE		-		
their children and spouses to attend postsecondary					
institutions in order to recover from learning loss caused by the COVID-19 pandemic.					
173 Marine Corps Scholarship Foundation Recovery Program	Requirements	\$	3,000,000NR	\$	
Fund Code: xxxx	Less: Receipts	\$	3,000,000NR		
Allocates funds for a need-based scholarship recovery	Net Appropriation	\$	-	\$ 	
program for children of currently serving members of the Armed Forces and for certain disabled veterans along with	FTE		-		
their children and spouses to attend postsecondary					
institutions in order to recover from learning loss caused by the COVID-19 pandemic.					
•		_			
State Fiscal Recovery Fund Revised Budget	Requirements	\$		\$ •	-
	Less: Receipts Net Appropriation	\$	64,000,000 \$		
		ıψ	0 1	₽	-
	FTE		-		-
474 Opportunity Scholarchin Creat Food Become					
174 Opportunity Scholarship Grant Fund Reserve	Requirements	\$	19,000,000 NR	\$	
Provides funds in addition to the amount provided per G.S. 115C-562.8(b) to the Opportunity Scholarship Grant Fund	Less: Receipts	\$_	-	\$ <u></u> _	
Reserve (Reserve). Funds appropriated to the Reserve in a	Net Appropriation)	19,000,000	\$	
given fiscal year are used to award scholarship grants the subsequent fiscal year. The revised net appropriation to the	FTE		-		
Reserve is \$103.8 million in FY 2021-22 and \$94.8 million in					

FY 2022-23.

175 Opportunity Scholarship Program

Provides funds to the Opportunity Scholarship Program. The additional funds provided for this purpose shall not be allocated to the Reserve, and shall instead be made available for awards in the year the funds are provided. The revised amount allocated for awards is \$74.8 million from the Reserve in FY 2021-22 and \$103.8 million from the Reserve plus the additional \$30.0 million provided for a total of \$133.8 million in FY 2022-23.

	•		
Requirements	\$	-	\$ 30,000,000R
Less: Receipts	\$		\$ <u>-</u>
Net Appropriation	\$	-	\$ 30,000,000
FTE		-	-

FY 2022-23

FY 2021-22

176 Personal Education Savings Accounts Expansion

Provides additional funds to the Personal Education Savings Account (ESA), which will be consolidated into the Personal Education Student Accounts for Children with Disabilities (PESA) Program in FY 2022-23. Of the additional funds allocated in FY 2021-22, SEAA shall prioritize awards to those families who received a grant through federal funds provided in S.I. 2020-97.

Requirements \$	3,000,000R	\$ 9,650,000R
Less: Receipts \$	<u>-</u>	\$ <u>-</u>
Net Appropriation \$	3,000,000	\$ 9,650,000
FTE	-	_

177 Special Education Scholarship for Children with Disabilities Expansion

Provides additional funds to the Special Education Scholarship for Children with Disabilities, which will be consolidated into the PESA Program in FY 2022-23. Of the additional funds allocated in FY 2021-22, SEAA shall prioritize awards to those families who received a grant through federal funds provided in S.L. 2020-97.

Requirements	\$ 2,000,000R	\$ 5,950,000R
Less: Receipts	\$ <u>-</u>	\$ <u>-</u>
Net Appropriation	\$ 2,000,000	\$ 5,950,000
FTF	_	_

178 Special Education Scholarship for Children with Disabilities and ESA Consolidation

Eliminates funds for the Special Education Scholarship for Children with Disabilities and ESA, consolidating these funds into the newly established PESA Program.

179 Personal Education Student Accounts for Children with Disabilities Program

Consolidates the Special Education Scholarship for Children with Disabilities and ESA and establishes the PESA Program. The revised net appropriation for the new program after expansion is \$31.6 million in FY 2022-23.

expansion is \$31.6 million in FY 2022-23. 180 Wake Forest Institute for Regenerative Medicine

Provides additional funds to the Wake Forest Institute for Regenerative Medicine (WFIRM). The revised net appropriation to WFIRM is \$10.0 million in each year of the biennium.

181 NC Need-Based Scholarship

Provides additional funds for the NC Need-Based Scholarship for students attending private postsecondary institutions. The revised net appropriation for the program is \$91.1 million in each year of the biennium.

182 Patriot Foundation

Provides funds to the Patriot Foundation for the North Carolina Patriot Star Family Scholarship Program. This program provides scholarships for children of currently serving members of the Armed Forces and for certain disabled veterans along with their children and spouses to attend eligible postsecondary institutions. The revised net appropriation for this purpose is \$700,000 in each year of the biennium.

Requirements	\$	-	\$	(16,043,166)R
Less: Receipts	\$	<u>-</u>	\$	<u>-</u>
Net Appropriation	\$	=	\$	(16,043,166)
FTE		-		-
Requirements	\$	-	\$	16,043,166R
Less: Receipts	\$	-	\$	-
Net Appropriation	\$	-	\$	16,043,166
FTE		-		-
.	•	0.000.000.00	•	0.000.000
Requirements	\$	3,000,000R	\$	3,000,000R
Less: Receipts	<u>\$</u>	<u>-</u>	\$ _	
Net Appropriation	\$	3,000,000	\$	3,000,000
FTE		-		-
Requirements	\$	2,222,165R	\$	2,222,165R
Less: Receipts	\$	<u>-</u>	\$	<u>-</u>
Net Appropriation	\$	2,222,165	\$	2,222,165
FTE		-		-
Requirements	\$	700,000R	\$	700,000R
Less: Receipts	\$	-	\$	-
Net Appropriation	\$	700,000	\$	700,000
FTE		-		-

183 Marine Corps Scholarship Foundation

Provides funds to the Marine Corps Scholarship Foundation for the North Carolina Patriot Star Family Scholarship Program. This program provides scholarships for children of currently serving members of the Armed Forces and for certain disabled veterans along with their children and spouses to attend eligible postsecondary institutions. The revised net appropriation for this purpose is \$350,000 in each year of the biennium.

	FY 2021-22	<u>F</u>	Y 2022-23
Requirements	\$ 350,000R	\$	350,000R
Less: Receipts	\$ <u>-</u>	\$	<u>-</u>
Net Appropriation	\$ 350,000	\$	350,000
FTE	-		-

Total Legislative Changes			
	Requirements \$	94,272,165	\$ 51,872,165
	Less: Receipts \$	64,000,000	\$ -
	Net Appropriation \$	30,272,165	\$ 51,872,165
	FTE	-	-
	Recurring \$	11,272,165	\$ 51,872,165
	Nonrecurring \$	19,000,000	\$ -
	Net Appropriation \$	30,272,165	\$ 51,872,165
	FTE	-	-
Revised Budget			
Revised Requirements	\$	295,621,921	\$ 263,221,921
Revised Receipts	\$	64,000,000	\$ -
Revised Net Appropriation	\$	231,621,921	\$ 263,221,921
Revised FTE		-	-

16020-UNC at Chapel Hill - Academic Affairs

Recommended Base Budget			FY 2021-22	FY 2	022-23
Requirements	:	\$	648,084,858 \$	6	48,084,858
Less: Receipts		\$	365,711,754 \$	3	65,711,754
Net Appropriation	:	\$	282,373,104 \$	2	82,373,104
FTE			3,904.280		3,904.280
Legislative Changes					
State Fiscal Recovery Fund	Requirements	\$	- \$		_
Fund Code: xxxx	Less: Receipts	\$	- \$		
	Net Appropriation	\$	- \$		
	FTE		-		-
184 COVID-19 Research Grants	Requirements	\$	30,000,000NR	\$	-
Fund Code: xxxx	Less: Receipts	\$	30,000,000NR	\$	-
Allocates funds to the North Carolina Policy Collaboratory (Collaboratory) to award research grants to monitor, assess, and address the public health and economic impacts of the COVID-19 pandemic.	Net Appropriation FTE	\$	<u>-</u> -	\$	-
185 Innovative Highly Treated Wastewater Pilot Program	Requirements	\$	20,000,000NR	\$	-
Fund Code: xxxx	Less: Receipts	\$	20,000,000NR		-
Allocates funds to the Collaboratory for a water and sewer project that establishes the Innovative Highly Treated Wastewater Pilot Program.	Net Appropriation FTE	\$	-	\$	-
186 Rapidly Emerging Antiviral Drug Development Initiative Fund Code: xxxx	Requirements	\$	18,000,000NR	\$	-
Allocates funds to the Vice Chancellor for Research at the	Less: Receipts	\$_	18,000,000 NR	\$	-
University of North Carolina at Chapel Hill for the Rapidly Emerging Antiviral Drug Development Initiative to advance development of therapeutics for the COVID-19 pandemic.	Net Appropriation FTE	\$	-	\$	-
State Fiscal Recovery Fund Revised Budget	Requirements	\$	68,000,000 \$		
	Less: Receipts	\$	68,000,000 \$		
	Net Appropriation	\$	0 \$		-
	FTE		-		-
187 Water Safety Act					
Provides funds to the Collaboratory to implement requirements of the 2021 Water Safety Act, including	Requirements	\$	100,000 R 14,150,000 NR		100,000
\$100,000 for the creation and operation of an online database	Less: Receipts	\$_ _		<u></u>	100.000
of Aqueous Film-Forming Foams.	Net Appropriation FTE	ι Φ	14,250,000	\$	100,000
188 Study of Cyanobacterial Algal Bloom Treatment	Requirements	\$	5,000,000NR	\$	-
Provides funds to the Collaboratory to evaluate the	Less: Receipts	\$	· · ·	\$	-
effectiveness and efficacy of an approved in situ treatment of the nutrient impaired surface waters in lakes and reservoirs on cyanobacterial harmful algal blooms.	Net Appropriation FTE	\$	5,000,000	\$	-

Conference Report on the Base, Capital and Expansion Budge	t		FY 2021-22	FY:	2022-23
189 Collaboratory Research Funds	Requirements	\$	1,000,000R	\$	1,000,000R
Provides additional funds to the Collaboratory to facilitate the dissemination of the policy and research expertise of the University of North Carolina and other institutions of higher education within North Carolina for practical use by State and local governments. Funds provided for this purpose in FY 2021-22 shall be used for the study of coastal and marine fisheries.	Less: Receipts Net Appropriation FTE	\$_	1,000,000	\$ \$	1,000,000
190 Research Grants for Historically Minority-Serving Institutions	Requirements	\$	500,000 R 500,000 NR	\$	500,000R
Provides funds to the Collaboratory to award competitive research grants to constituent institutions of the University of North Carolina identified as Historically Minority-Serving Institutions. The revised net appropriation for this purpose is \$1.0 million in FY 2021-22 and \$500,000 in FY 2022-23.	Less: Receipts Net Appropriation FTE	\$ \$	1,000,000	\$ \$	500,000 -
191 Jordan and Falls Lake Study	Requirements	\$	750,000NR	\$	(500,000)R
Provides additional funds for the study and analysis of nutrient		\$	-	\$	-
management strategies of Jordan Lake and Falls Lake in FY 2021-22. Recurring funding for the program is eliminated in FY 2022-23. The revised net appropriation for the study is \$1.3 million in FY 2021-22 and \$0 in FY 2022-23.	Net Appropriation FTE	\$	750,000 -	\$	(500,000)
192 FerryMon Water Monitoring	Requirements	\$	170,000NR	\$	170,000NR
Allocates funds from the Department of Environmental Quality	Less: Receipts	\$	170,000NR		170,000NR
(DEQ) to the Collaboratory for the continuation of a ferry-based water quality monitoring system.	Net Appropriation	· -	- -	\$	- -
193 ModMon River Monitoring	Doguiromento	¢	460 000 NB	¢	460 000ND
Allocates funds from DEQ to the Collaboratory for the	Requirements Less: Receipts	\$ \$	160,000NR 160,000NR		160,000NR 160,000NR
continuation of a water quality modeling and monitoring program in the Neuse River and Neuse River estuary.	Net Appropriation FTE	· —	-	\$	- - -
Total Legislative Changes					
	Requirements	\$	90,330,000 \$		1,430,000
	Less: Receipts	\$	68,330,000 \$		330,000
	Net Appropriation	\$	22,000,000 \$		1,100,000
	FTE		-		-
	Recurring	\$	1,600,000 \$	i	1,100,000
	Nonrecurring	\$	20,400,000 \$		<u>-</u>
	Net Appropriation	\$	22,000,000 \$		1,100,000
		\$	22,000,000 \$		1,100,000
Revised Budget	Net Appropriation		-		<u> </u>
Revised Requirements	Net Appropriation	\$	738,414,858 \$		649,514,858
_	Net Appropriation		-	;	

16021-UNC at Chapel Hill - Health Affairs

Recommended Base Budget			FY 2021-22	<u>F</u>	Y 2022-23
Requirements		\$	334,357,192	\$	334,357,192
Less: Receipts		\$	131,819,411	\$	131,819,411
Net Appropriation		\$	202,537,781	\$	202,537,781
FTE		_	1,729.808		1,729.808
Legislative Changes					
194 Western School of Medicine - Asheville		•	4 000 000 B	•	4 000 000
Provides additional funds for the UNC School of Medicine's	Requirements	\$ \$	4,600,000R	\$ \$	4,600,000 F
Asheville Campus, a joint program between the UNC School	Less: Receipts Net Appropriation	· -	4,600,000	Ψ_ \$	4,600,000
of Medicine, other UNC System universities, and the Mountain Area Health Education Center.	FTE	ΙΨ	4,000,000	Ψ	4,000,000
	112				
195 Adult Care Home Accreditation Pilot Program	Requirements	\$	1,500,000 N	R \$	-
Allocates funds from the Department of Health and Human Services for an adult care home accreditation pilot program to	Less: Receipts	\$_	1,500,000 N	R \$ _	_
be administered by the Cecil G. Sheps Center for Health	Net Appropriation	า \$	-	\$	-
Services Research.	FTE		-		-
Total Legislative Changes	Requirements	\$	6,100,000	\$	4,600,000
	Less: Receipts	\$	1,500,000	\$	-
	Net Appropriation	1 \$	4,600,000	\$	4,600,000
	FTE		-		-
	Recurring	\$	4,600,000	\$	4,600,000
	Nonrecurring	\$		\$	-
	Net Appropriation	ր \$	4,600,000	\$	4,600,000
	FTE		-		-
Revised Budget					
Revised Requirements		\$	340,457,192		338,957,192
Revised Receipts		\$	133,319,411		131,819,411
Revised Net Appropriation		\$	207,137,781	\$	207,137,781
Revised FTE			1,729.808		1,729.808

16022-UNC at Chapel Hill - Area Health Ed.

Recommended Base Budget			FY 2021-22		FY 2022-23
Requirements	;	\$	49,948,874	\$	49,948,874
Less: Receipts	:	\$	-	\$	-
Net Appropriation	:	\$ _	49,948,874	\$_	49,948,874
FTE			59.070		59.070
Legislative Changes					
196 Southern Regional Area Health Education Center	Requirements	\$	4,800,000 R	\$	4,800,000 F
Provides funds to the Southern Regional Area Health	Less: Receipts	\$_	-	\$	<u> </u>
Education Center (SR AHEC) to support additional residencies in the SR AHEC service areas.	Net Appropriation FTE	\$	4,800,000	\$	4,800,000
Total Legislative Changes	Requirements	\$	4,800,000		4,800,000
	Less: Receipts	\$	-	\$	
	Net Appropriation	\$	4,800,000	\$	4,800,000
	FTE				<u> </u>
	Recurring Nonrecurring	\$ \$	4,800,000 -	\$ \$	4,800,000 -
	Net Appropriation	\$	4,800,000	\$	4,800,000
	FTE		-		-
Revised Budget					
Revised Requirements		\$	54,748,874		54,748,874
Revised Receipts		\$		\$	
Revised Net Appropriation		\$	54,748,874	\$	54,748,874
Revised FTE			59.070		59.070

16030-NC State University - Academic Affairs

Recommended Base Budget			FY 2021-22	<u>F</u>	Y 2022-23
Requirements		\$	864,287,918 \$		864,349,068
Less: Receipts		\$	436,305,429 \$		436,305,429
Net Appropriation		\$	427,982,489 \$		428,043,639
FTE		_	5,957.180		5,957.180
Legislative Changes					
197 Engineering North Carolina's Future NCSU	Requirements	\$	12,500,000NR	\$	7,500,000NR
Provides funds to North Carolina State University (NCSU) for	Less: Receipts	\$	-	\$	-
faculty, staff, equipment, facility improvements, and other resources needed to support an expansion of the College of Engineering.	Net Appropriation FTE	\$	12,500,000	\$	7,500,000
198 Innovation in Manufacturing Biopharmaceuticals	Requirements	\$	2,000,000NR	\$	_
Provides funds for NCSU's participation in a collaborative	Less: Receipts	\$	-,,	\$	-
effort to accelerate the development of innovative manufacturing processes for biopharmaceutical products. Funds will support the Biomanufacturing Training and Education Center at NCSU and serve as matching funds for a federal grant from the National Institute of Standards and Technology.	Net Appropriation FTE	\$	2,000,000	\$	<u>-</u>
199 Soldier to Agriculture Program	Requirements	\$	150,000NR	\$	<u>-</u>
Provides funds for the Soldier to Agriculture Program at	Less: Receipts	\$	-	\$	-
NCSU's Agriculture Institute, which introduces veterans to career opportunities in agriculture.	Net Appropriation FTE	\$	150,000	\$	- -
200 Student Beekeeping Grant Program	Requirements	\$	150,000 NR	\$	<u>-</u>
Provides funds for NCSU to create beekeeping programs for	Less: Receints	\$	-	\$	_

201 NC Clean Energy Technology Center

the State.

Provides funds to offset the elimination of a transfer of funds from DEQ. The revised net appropriation for this program is \$133,334 in FY 2021-22 and \$0 in FY 2022-23.

high school chapters of Future Farmers of America located in

Requirements \$ Less: Receipts \$ Net Appropriation \$ FTE	150,000 NR - - 150,000	\$ \$ \$	- - - -
Requirements \$	(133,334)R 133,334NR	\$	(133,334)R
Less: Receipts \$	(133,334)R	\$	(133,334)R
Net Appropriation \$	133,334	\$	-
FTE	-		-

Total Legislative Changes			
	Requirements \$	14,800,000	\$ 7,366,666
	Less: Receipts \$	(133,334)	\$ (133,334)
	Net Appropriation \$	14,933,334	\$ 7,500,000
	FTE	-	-
	Recurring \$	-	\$ -
	Nonrecurring \$	14,933,334	\$ 7,500,000
	Net Appropriation \$	14,933,334	\$ 7,500,000
	FTE	-	-
Revised Budget			
Revised Requirements	\$	879,087,918	\$ 871,715,734
Revised Receipts	\$	436,172,095	\$ 436,172,095
Revised Net Appropriation	\$	442,915,823	\$ 435,543,639
Revised FTE		5,957.180	5,957.180

16031-NC State University - Ag. Research

Recommended Base Budget			FY 2021-22	<u>F`</u>	<u> </u>
Requirements		\$	73,189,643	\$	73,189,643
Less: Receipts		\$	17,662,615	\$	17,662,615
Net Appropriation		\$	55,527,028	\$	55,527,028
FTE		_	628.450		628.450
Legislative Changes					
202 Agricultural Educational Coordinators	Requirements	\$	244,330R	\$	244,330F
Provides funds for 2 additional Agricultural Education	Less: Receipts	\$	-	\$	-
Coordinators. These coordinators will assist with the program planning and instructional delivery of agriculture curriculum,	Net Appropriation	n \$	244,330	\$	244,330
coordinate professional development and teacher in-services, and conduct technical assistance visits to programs.	FTE		2.000		2.000
Total Legislative Changes	Requirements	\$	244,330	\$	244,330
	Less: Receipts	\$	-	\$	-
	Net Appropriation	n \$	244,330	\$	244,330
	FTE		2.000		2.000
	Recurring	\$	244,330	\$	244,330
	Nonrecurring	\$	-	\$	-
	Net Appropriation	n \$	244,330	\$	244,330
	FTE		2.000		2.000
Revised Budget					
Revised Requirements		\$	73,433,973		73,433,973
Revised Receipts		\$	17,662,615		17,662,615
Revised Net Appropriation Revised FTE		\$	55,771,358 630.450	Ф	55,771,358 630.450
INCOMPOSE I IL			030.430		030.430

16032-NC State University - Coop. Extension

Recommended Base Budget			FY 2021-22		FY 2022-23
Requirements		\$	59,619,549	\$	59,619,549
Less: Receipts		\$	18,144,142	\$	18,144,142
Net Appropriation		\$	41,475,407	\$	41,475,407
FTE		_	610.280	_	610.280
Legislative Changes					
State Fiscal Recovery Fund	Requirements	\$	-	\$	-
Fund Code: xxxx	Less: Receipts	\$	-	\$	-
	Net Appropriation	ո \$	-	\$	-
	FTE		-		
203 4-H Centers and Camps COVID-19 Support	Requirements	\$	1,700,000 NI	R \$	
Fund Code: xxxx	Less: Receipts	\$	1,700,000NI		
Allocates funds to 4-H centers and camps in the State to offset	Net Appropriation	\$	 	\$	
revenue loss caused by the COVID-19 pandemic. Of the funds provided, \$750,000 is allocated to the Betsy-Jeff Penn Center in Rockingham County, \$600,000 to the Eastern 4-H Center in Tyrrell County, and \$350,000 to the Millstone 4-H Camp in Richmond County.	FTE		-		
State Fiscal Recovery Fund Revised Budget	Requirements	\$	1,700,000	\$	
	Less: Receipts	\$	1,700,000	\$	-
	Net Appropriation	ո \$	0	\$	
	FTE		-		-
204 NCSU Food Safety Extension Program	Requirements	\$	62,500 NI	R \$	
Provides funds for the NCSU Food Safety Extension Program to develop standard operating procedures and training to	Less: Receipts	\$_	_	\$	
recover unserved prepared food for the purpose of reducing food waste.	Net Appropriation FTE) \$	62,500	\$	
Tatal Lawislative Champea					
Total Legislative Changes	Requirements	\$	1,762,500	\$	
	Less: Receipts	\$	1,700,000	\$	
	Net Appropriation	ո \$	62,500	\$	
	FTE		-		
	Recurring	\$	-	\$	
	Nonrecurring	\$	62,500	•	-
	Net Appropriation	1 \$	62,500		
	FTE		-		
Revised Budget					
Revised Requirements		\$	61,382,049		59,619,549
Revised Receipts		\$	19,844,142		18,144,142
Revised Net Appropriation		\$	41,537,907	\$	41,475,407
Revised FTE			610.280		610.280

16040-UNC at Greensboro

				FY 2022-23
	\$	289,992,935	\$	289,992,935
	\$	108,204,808	\$	108,204,808
	\$	181,788,127	\$	181,788,127
		2,381.892		2,381.892
Requirements	\$	2,400,000N	R \$	
Less: Receipts	\$	<u>-</u>	\$	
	n \$	2,400,000	\$	
FTE		-		
Requirements	\$	2,400,000	\$	-
Less: Receipts	\$	-	\$	-
Net Appropriation	n \$	2,400,000	\$	-
FTE		-		-
Recurring	\$	-	\$	-
Nonrecurring	\$	2,400,000	\$	-
Net Appropriation	n \$	2,400,000	\$	-
FTE		-		-
			_	
				289,992,935
				108,204,808 181,788,127
	Þ		Ф	2,381.892
	Less: Receipts Net Appropriation FTE Requirements Less: Receipts Net Appropriation FTE Recurring Nonrecurring Net Appropriation	Requirements \$ Less: Receipts \$ Net Appropriation \$ FTE Requirements \$ Less: Receipts \$ Net Appropriation \$ FTE Recurring \$ Nonrecurring \$ Net Appropriation \$	\$ 181,788,127 2,381.892 Requirements \$ 2,400,000N Less: Receipts \$ - Net Appropriation \$ 2,400,000 FTE Requirements \$ 2,400,000 Less: Receipts \$ - Net Appropriation \$ 2,400,000 FTE Recurring \$ - Nonrecurring \$ 2,400,000 Net Appropriation \$ 2,400,000 FTE Recurring \$ - Nonrecurring \$ 2,400,000 FTE \$ 292,392,935 \$ 108,204,808	\$ 181,788,127 \$ 2,381.892 Requirements \$ 2,400,000NR \$ Less: Receipts \$ - \$ \$

UNC at Greensboro B 64

16050-UNC at Charlotte

Recommended Base Budget			FY 2021-22	<u>F</u>	Y 2022-23
Requirements	;	\$	425,327,003	5	425,327,003
Less: Receipts	:	\$	165,165,330	_	165,165,330
Net Appropriation \$ FTE		\$ _	260,161,673	•	260,161,673
			3,389.468		3,389.468
Legislative Changes					
206 Engineering North Carolina's Future UNCC	Requirements	\$	5,000,000 NF	> \$	5,000,000N
Provides funds to the University of North Carolina at Charlotte	Less: Receipts	\$	5,000,000141	\Ψ \$	5,000,0001
(UNCC) for faculty, staff, equipment, facility improvements, and other resources needed to support an expansion of the College of Engineering.	Net Appropriation FTE	_	5,000,000	\$	5,000,000
207 Burson Data Center	Paguiromento	\$	600,000R	\$	600,000R
Provides funds for the expansion of the Burson Data Center at	Requirements Less: Receipts	\$	600,000 K	\$	600,000R -
UNCC to create a hub for data science, cybersecurity, and artificial intelligence.	Net Appropriation	· -	600,000	\$	600,000
Total Legislative Changes	Requirements	\$		\$	5,600,000
Total Legislative Changes	Less: Receipts	\$	-	\$	<u> </u>
Total Legislative Changes	•	\$		\$	5,600,000 - 5,600,000
Total Legislative Changes	Less: Receipts	\$	-	\$	<u> </u>
Total Legislative Changes	Less: Receipts Net Appropriation	\$	-	\$ \$	<u> </u>
Total Legislative Changes	Less: Receipts Net Appropriation FTE	\$	5,600,000	\$ \$	5,600,000
Total Legislative Changes	Less: Receipts Net Appropriation FTE Recurring	\$ \$ \$ \$	5,600,000	\$ \$ \$ \$	5,600,000
Total Legislative Changes	Less: Receipts Net Appropriation FTE Recurring Nonrecurring	\$ \$ \$ \$	5,600,000 - 600,000 5,000,000	\$ \$ \$ \$	5,600,000 - 600,000 5,000,000
Total Legislative Changes Revised Budget	Less: Receipts Net Appropriation FTE Recurring Nonrecurring Net Appropriation	\$ \$ \$ \$	5,600,000 - 600,000 5,000,000 5,600,000	\$ \$ \$ \$ \$	5,600,000 - 600,000 5,000,000 -
Revised Budget Revised Requirements	Less: Receipts Net Appropriation FTE Recurring Nonrecurring Net Appropriation	\$ \$ \$ \$	5,600,000 - 600,000 5,000,000 5,600,000 - 430,927,003	\$ \$ \$ \$	5,600,000 - 600,000 5,000,000 - 430,927,003
	Less: Receipts Net Appropriation FTE Recurring Nonrecurring Net Appropriation	\$ \$ \$ \$	5,600,000 - 600,000 5,000,000 5,600,000	\$ \$ \$ \$ \$ \$	5,600,000 - 600,000 5,000,000 -

UNC at Charlotte B 65

16055-UNC at Asheville

Recommended Base Budget			FY 2021-22	<u>F`</u>	<u> </u>
Requirements		\$	62,523,226	\$	62,523,226
Less: Receipts		\$	21,876,242	\$	21,876,242
Net Appropriation		\$	40,646,984	\$	40,646,984
FTE		_	604.141		604.141
Legislative Changes					_
200 Hadamus duate Chudant Fanallus ant and Cusaca Funding					
208 Undergraduate Student Enrollment and Success Funding	Requirements	\$	5,000,000R	\$	5,000,000F
Provides funds to the University of North Carolina at Asheville (UNCA) to improve student enrollment and outcomes. The	Less: Receipts	\$_		\$ <u> </u>	<u>-</u>
funding for this program shall be allocated to UNCA only after	Net Appropriation	n \$	5,000,000	\$	5,000,000
the Chancellor and the Board of Trustees of UNCA submit	FTE		-		-
plans for approval to the UNC System President and UNC Board of Governors that address enhancements in					
undergraduate student enrollment, retention, timely degree					
completion, and career placement.					
209 Student Debt Reduction	Requirements	\$	3,000,000 N	R \$	_
Provides funds to reduce debt for students accepted and	Less: Receipts	\$	5,000,00011	\$	_
entering UNCA with adjusted gross incomes of \$65,000 or	Net Appropriation	· -	3,000,000	* <u></u> -	
less who are North Carolina residents. These funds shall be applied as a credit to qualifying students' accounts to assist in	FTE		-	•	-
limiting student debt. Funds made available to UNCA for this					
program shall be matched on the basis of \$1 in non-State					
funds for every \$1 in State funds.					
210 UNCA Talent Scholarship	Requirements	\$	2,000,000R	\$	2,000,000 F
Provides funds to a merit-based scholarship for up to 400	Less: Receipts	\$	-,,	\$	_,,-
students annually from rural, first-generation, or	Net Appropriation	n \$	2,000,000	\$	2,000,000
underrepresented communities who attend UNCA.	FTE		-		-
Total Legislative Changes	Requirements	\$	10,000,000	\$	7,000,000
	Less: Receipts	\$	-	\$	-
	Net Appropriation	n \$	10,000,000	\$	7,000,000
	FTE		-		-
	Recurring	\$	7,000,000	\$	7,000,000
	Nonrecurring	\$	3,000,000		-
	Net Appropriation	n \$	10,000,000		7,000,000
	FTE				_
Revised Budget					
Revised Requirements		\$	72,523,226	\$	69,523,226
Revised Receipts		\$	21,876,242	\$	21,876,242
Revised Net Appropriation		\$	50,646,984	\$	47,646,984
Revised FTE			604.141		604.141

UNC at Asheville B 66

16060-UNC at Wilmington

Recommended Base Budget			FY 2021-22	<u>F</u>	Y 2022-23
Requirements	;	\$	249,933,584	\$	249,933,584
Less: Receipts	\$	\$	102,044,807	\$	102,044,807
Net Appropriation	;	\$ _	147,888,777	\$	147,888,777
FTE			2,178.160		2,178.160
Legislative Changes					
211 No direct change	Requirements	\$	-	\$	
	Less: Receipts	\$	-	\$	
	Net Appropriation	\$	-	\$	
	FTE		-		
Total Legislative Changes					
	Requirements	\$	_	\$	_
	Less: Receipts	\$	-	\$	-
	Net Appropriation	\$	-	\$	-
	FTE		-		-
	Recurring	\$	-	\$	-
	Nonrecurring	\$	-	\$	-
	Net Appropriation	\$	-	\$	-
	FTE		-		-
Revised Budget		_		_	
Revised Requirements		\$	249,933,584		249,933,584
Revised Receipts Revised Net Appropriation		ф ¢	102,044,807 147,888,777		102,044,807 147,888,777
Revised FTE		Φ	2,178.160	Φ	2,178.160

UNC at Wilmington B 67

16065-East Carolina Univ. - Academic Affairs

Recommended Base Budget			FY 2021-22	<u>F</u> `	Y 2022-23
Requirements	,	\$	407,120,602 \$;	407,123,708
Less: Receipts	:	\$	170,099,826 \$;	170,099,826
Net Appropriation	,	\$ _	237,020,776 \$		237,023,882
FTE			3,277.488		3,277.488
Legislative Changes					
212 No direct change	Requirements	\$	-	\$	
	Less: Receipts	\$	-	\$	
	Net Appropriation	\$	-	\$	
	FTE		-		
Total Legislative Changes					
Total Logiciative Ghanges	Requirements	\$	-	\$	-
	Less: Receipts	\$	- :	\$	-
	Net Appropriation	\$	- :	\$	-
	FTE		-		-
	Recurring	\$	- :	\$	-
	Nonrecurring	\$	- :	\$	-
	Net Appropriation	\$	-	\$	-
	FTE		-		-
Revised Budget		•	407 400 000	•	407 400 700
Revised Requirements Revised Receipts		\$	407,120,602		407,123,708
Revised Net Appropriation		\$ \$	170,099,826 237,020,776		170,099,826 237,023,882
Revised FTE		Ψ	3,277.488	Ψ	3,277.488

16066-East Carolina Univ. - Health Affairs

Recommended Base Budget			FY 2021-22	ļ	FY 2022-23
Requirements		\$	92,019,394	\$	92,019,394
Less: Receipts Net Appropriation FTE		\$	13,133,406	\$	13,133,406
		\$	78,885,988	\$ _	78,885,988
		_	577.300		577.300
Legislative Changes					
213 ECU Residency Program Support	Requirements	\$	2,950,000R	\$	2,950,000F
Provides funds to support the residency program at the Brody	Less: Receipts	\$	-	\$	-
School of Medicine at East Carolina University (ECU).	Net Appropriation	n \$	2,950,000	\$	2,950,000
Total Legislative Changes		_			
	Requirements	\$ \$	2,950,000	\$ \$	2,950,000
	Less: Receipts Net Appropriation		2,950,000	•	2,950,000
	FTE		-		-
	Recurring	\$	2,950,000	\$	2,950,000
	Nonrecurring	\$	-	\$	
	Net Appropriation	า \$	2,950,000	\$	2,950,000
	FTE		-		-
Revised Budget Revised Requirements		\$	94,969,394	¢	94,969,394
Revised Receipts		\$	13,133,406		13,133,406
Revised Net Appropriation		\$	81,835,988		81,835,988
Revised FTE		•	577.300	•	577.300

16070-NC A&T University

Recommended Base Budget		FY 2021-22	FY 2022-23
Requirements	\$	183,014,245	\$ 183,029,849
Less: Receipts	\$	87,797,776	\$ 87,797,776
Net Appropriation	\$	95,216,469	\$ 95,232,073
FTE		1,691.230	1,691.230
Legislative Changes			
214 NC A&T Doctoral Programs	Poquiromento 9	5,500,000R	\$ 7.500.000 R
Provides funds to support doctoral programs at North Carolina Agricultural and Technical State University (NC A&T).	Requirements \$ Less: Receipts \$		\$ 7,500,000 R \$
These funds will support new faculty and graduate student services for the doctoral programs including computer science, various engineering fields, energy and environmental systems, education, and rehabilitation counseling.	Net Appropriation \$ FTE	5,500,000	\$ 7,500,000
215 NC A&T Agriculture Research and Cooperative Extension	Requirements \$	3,000,000R	\$ 3,000,000R
Provides funds to support the State matching requirement for NC A&T's Research and Cooperative Extension federal	Less: Receipts \$	§	\$
grants.	Net Appropriation \$ FTE	3,000,000	\$ 3,000,000
216 Engineering North Carolina's Future NC A&T	Requirements \$	2,500,000 NF	R \$ 2,500,000N
Provides funds to NC A&T for additional faculty, staff, equipment, facility improvements, and other resources	Less: Receipts		\$
needed to support an expansion of the College of Engineering.	Net Appropriation \$ FTE	2,500,000	\$ 2,500,000 -
217 NC A&T Center for Energy Research and Technology	Requirements \$, ,	
Provides funds to offset the elimination of a transfer of funds from DEQ. The revised net appropriation for this program is	Less: Receipts \$	133,333NF (133,333)R	
\$133,333 in FY 2021-22 and \$0 in FY 2022-23.	Net Appropriation \$		\$ -
	FTE	-	-
Total Legislative Changes			
	Requirements \$ Less: Receipts \$		
	Less: Receipts \$ Net Appropriation \$		<u>-</u>
	FTE	<u> </u>	<u>-</u>
	Recurring S		
	Net Appropriation \$		
	FTE		-
Revised Budget	FIE	<u>-</u>	<u>-</u>
Revised Requirements	\$	194,014,245	\$ 195,896,516
Revised Receipts	\$		
Revised Net Appropriation	9	• •	
Revised FTE		1,691.230	1,691.230

NC A&T University B 70

16075-Western Carolina University

Recommended Base Budget		FY 2021-22	FY 2022-23
Requirements	\$	161,859,440	161,897,131
Less: Receipts	\$	28,112,897	28,112,897
Net Appropriation	\$	133,746,543	133,784,234
FTE		1,374.070	1,374.070
Legislative Changes			
218 No direct change	Requirements \$	-	\$
	Less: Receipts \$	-	\$
	Net Appropriation \$	-	\$
	FTE	-	
Total Legislative Changes			
	Requirements \$	-	\$ -
	Less: Receipts \$	-	\$ -
	Net Appropriation \$	-	\$ -
	FTE	-	-
	Recurring \$	-	\$ -
	Nonrecurring \$	-	\$ -
	Net Appropriation \$	-	\$ -
	FTE	-	-
Revised Budget		404.050.440	A 404 00= 404
Revised Requirements	\$	161,859,440	
Revised Receipts Revised Net Appropriation	\$ \$	28,112,897 133,746,543	
Revised FTE	Ψ	1,374.070	1,374.070

Western Carolina University B 71

16080-Appalachian State University

Recommended Base Budget			FY 2021-22	<u>F</u>	Y 2022-23
Requirements		\$	267,783,708	\$	267,783,708
Less: Receipts		\$	117,875,700	\$	117,875,700
Net Appropriation		\$	149,908,008	\$	149,908,008
FTE		_	2,327.385		2,327.385
Legislative Changes					
219 Rural Medicine Resource Initiative	Doguiromento	¢	500 000 N	n ¢	
Provides funds to Appalachian State University (ASU) for the	Requirements Less: Receipts	\$ \$	500,000N	κ Ψ \$	_
Rural Medical Resource Initiative.	Net Appropriation	٠.	500,000	\$_ \$	
	FTE		-	·	_
220 Appalachian Energy Center at ASU	Requirements	\$	(133,333)R	\$	(133,333)R
Provides funds to offset the elimination of a transfer of funds from DEQ. The revised net appropriation for this program is	Requirements	۲	133,333N		(100,000)1
	Less: Receipts	\$	(133,333)R	\$	(133,333) F
\$133,333 in FY 2021-22 and \$0 in FY 2022-23.	Net Appropriation	\$	133,333	\$	-
	FTE		-		-
Total Legislative Changes					
	Requirements	\$	500,000		(133,333)
	Less: Receipts	\$	(133,333)	\$	(133,333)
	Net Appropriation	\$	633,333	\$	0
	FTE		-		-
	Recurring	\$	-	\$	-
	Nonrecurring	\$	633,333	\$	<u>-</u>
	Net Appropriation	\$	633,333	\$	-
	FTE		-		<u>-</u>
Revised Budget					
Revised Requirements		\$	268,283,708		267,650,375
Revised Receipts		\$ \$	117,742,367		117,742,367
Revised Net Appropriation Revised FTE		Þ	150,541,341 2,327.385	Ф	149,908,008 2,327.385
IVEALSER I IF			2,321.305		2,321.305

Appalachian State University B 72

16082-UNC at Pembroke

Recommended Base Budget			FY 2021-22		FY 2022-23
Requirements		\$	94,110,944	\$	94,109,865
Less: Receipts		\$	15,789,132	\$	15,789,132
Net Appropriation		\$	78,321,812	\$	78,320,733
FTE			797.768		797.768
Legislative Changes					
State Fiscal Recovery Fund	Requirements	\$	-	\$	-
Fund Code: xxxx	Less: Receipts	\$	-	\$	-
	Net Appropriatio	n \$	-	\$	-
	FTE		-		-
221 Mobile Medical Units	Requirements	\$	500,000N	R \$	
Fund Code: xxxx	Less: Receipts	\$	500,000 N	R \$	
Allocates funds to the University of North Carolina at Pembroke for the operation of mobile medical units in rural	Net Appropriatio	n \$	-	\$	
and at-risk communities to respond to the impacts of the COVID-19 pandemic.	FTE		-		
State Fiscal Recovery Fund Revised Budget	Requirements	\$	500,000	\$	-
	Less: Receipts	\$	500,000	\$	-
	Net Appropriatio	n \$	0	\$	-
	FTE		-		-
Total Legislative Changes					
	Requirements	\$ \$	500,000 500,000		-
	Less: Receipts				
	Net Appropriatio	n \$	0	\$	-
	FTE		-		-
	Recurring	\$	-	\$	-
	Nonrecurring	\$	-	\$	
	Net Appropriatio	n \$	-	\$	-
	FTE		-		-
Revised Budget		_			
Revised Requirements		\$	94,610,944		94,109,865
Revised Receipts Revised Net Appropriation		\$ \$	16,289,132 78,321,812		15,789,132 78,320,733
Revised FTE		φ	797.768	Ψ	797.768

UNC at Pembroke B 73

16084-Winston-Salem State University

Recommended Base Budget			FY 2021-22	<u>F`</u>	Y 2022-23
Requirements	4	\$	87,439,197 \$;	87,439,197
Less: Receipts	\$	\$	22,435,103	.	22,435,103
Net Appropriation	4	\$	65,004,094	; <u> </u>	65,004,094
FTE			811.574		811.574
Legislative Changes					
222 No direct change	Requirements	\$	-	\$	
		\$	<u>-</u>	\$_	
	Net Appropriation	\$	-	\$	
	FTE		-		
Total Legislative Changes					
	Requirements	\$	-	\$	-
	Less: Receipts	\$	-	\$	-
	Net Appropriation	\$	-	\$	-
	FTE		-		-
	Recurring	\$	-	\$	-
	Nonrecurring	\$	-	\$	-
	Net Appropriation	\$	-	\$	-
	FTE		-		-
Revised Budget		¢	07 420 407	¢.	07 420 407
Revised Requirements Revised Receipts		\$ \$	87,439,197 22,435,103		87,439,197 22,435,103
Revised Net Appropriation		Ф \$	65,004,094		65,004,094
Revised FTE		7	811.574	₹	811.574

16086-Elizabeth City State University

Recommended Base Budget		FY 2021-22	FY 2022-23
Requirements	\$	39,493,791	\$ 39,493,79
Less: Receipts	\$	3,660,169	\$ 3,660,16
Net Appropriation	\$	35,833,622	\$ 35,833,62
FTE		346.911	346.91
Legislative Changes			
223 No direct change	Requirements	-	\$
		<u>-</u>	\$
	Net Appropriation 9	-	\$
	FTE	-	
Total Legislative Changes			
	Requirements	-	\$
	Less: Receipts	-	\$
	Net Appropriation	-	\$
	FTE	-	
	Recurring	-	\$
	Nonrecurring	-	\$
	Net Appropriation	-	\$
	FTE	-	
Revised Budget		20 402 704	¢ 20.402.70
Revised Requirements Revised Receipts		39,493,791 3,660,169	
Revised Net Appropriation		35,833,622	
Revised FTE	•	346.911	346.91

16088-Fayetteville State University

Recommended Base Budget		FY 2021-22	FY 2022-23
Requirements	\$	79,732,941 \$	79,732,941
Less: Receipts	\$	24,568,975 \$	24,568,975
Net Appropriation	\$	55,163,966 \$	55,163,966
FTE		735.596	735.596
Legislative Changes			
224 No direct change	Requirements	-	\$
	'	-	\$
	Net Appropriation S	-	\$
	FTE	-	
Total Legislative Changes			
	Requirements	- :	\$ -
	Less: Receipts		\$ -
	Net Appropriation 9	- :	\$ -
	FTE	-	-
	Recurring	- :	\$ -
	Nonrecurring	- :	\$ -
	Net Appropriation	- :	\$ -
	FTE	-	-
Revised Budget		70 722 044	t 70.722.044
Revised Requirements Revised Receipts		79,732,941 24,568,975	
Revised Net Appropriation		55,163,966	
Revised FTE		735.596	735.596

Fayetteville State University B 76

16090-North Carolina Central University

Recommended Base Budget		<u> </u>	Y 2021-22	<u> </u>	Y 2022-23
Requirements	\$	5	139,027,491 \$		139,027,491
Less: Receipts	5	51,836,529 \$ 87,190,962 \$		51,836,529 87,190,962	
Net Appropriation	•				
FTE			1,176.160		1,176.160
Legislative Changes					
225 NCCU Laboratory Equipment and Instruments	Requirements	\$	3,011,000NF	• ¢	
Provides additional funds to North Carolina Central University	•	φ \$	3,011,000101	\$	
(NCCU) for laboratory equipment and instruments.	Net Appropriation	·—	3,011,000	\$	
	FTE		-		
226 NCCU Campus Security Improvements	Requirements	\$	821,627NF	₹\$	
Provides funds for additional campus security measures and		\$	-	\$	
improvements at NCCU.	Net Appropriation	\$	821,627	\$	
	FTE		-		
Total Legislative Changes					
	Requirements	\$	3,832,627	\$	-
	Less: Receipts	\$	- :	\$	-
	N	_			
	Net Appropriation	\$	3,832,627	\$	-
	FTE FTE	\$	3,832,627	\$	<u>-</u> -
	FTE	\$	3,832,627		- - -
	FTE Recurring		-	\$	- - -
	FTE Recurring	\$ \$	- :	\$ \$	- - - -
	FTE Recurring Nonrecurring	\$ \$	3,832,627	\$ \$	- - - -
Revised Budget	FTE Recurring Nonrecurring Net Appropriation FTE	\$ \$ \$	3,832,627 3,832,627	\$ \$	- - - -
Revised Requirements	FTE Recurring Nonrecurring Net Appropriation FTE	\$ \$ \$	3,832,627 3,832,627 	\$ \$ \$	139,027,491
	FTE Recurring Nonrecurring Net Appropriation FTE	\$ \$ \$	3,832,627 3,832,627	\$ \$ \$	139,027,491 51,836,529 87,190,962

16092-UNC School of the Arts

Recommended Base Budget			FY 2021-22	j	FY 2022-23
Requirements		\$	50,366,379	\$	50,366,379
Less: Receipts		\$	16,472,124	\$	16,472,124
Net Appropriation		\$	33,894,255	\$ _	33,894,255
FTE		_	453.340		453.340
Legislative Changes					
State Fiscal Recovery Fund	Requirements	\$	-	\$	-
Fund Code: xxxx	Less: Receipts	\$	-	\$	-
	Net Appropriation	\$	-	\$	-
	FTE		-		-
227 UNC School of the Arts COVID-19 Expenses	Requirements	\$	364,253 NF	R \$	
Fund Code: xxxx	Less: Receipts	\$	364,253 NF	R \$	
Allocates funds to offset expenses incurred by the UNCSA High School Academic Program to directly respond to the	Net Appropriation	\$	-	\$	
COVID-19 pandemic.	FTE		-		
State Fiscal Recovery Fund Revised Budget	Requirements	\$	364,253	\$	
	Less: Receipts	\$	•	\$	_
	Net Appropriation	\$	0	\$	-
	FTE		-		-
Total Legislative Changes					
	Requirements	\$	364,253	\$	-
	Less: Receipts	\$	364,253	\$	-
	Net Appropriation	\$	0	\$	-
	FTE		-		-
	Recurring	\$	-	\$	-
	Nonrecurring	\$	-	\$	-
	Net Appropriation	\$	-	\$	-
	FTE		-		
Revised Budget					
Revised Requirements		\$	50,730,632		50,366,379
Revised Receipts		\$	16,836,377		16,472,124
Revised Net Appropriation		\$	33,894,255	\$	33,894,255
Revised FTE			453.340		453.340

UNC School of the Arts B 78

16094-NC School of Science and Mathematics

	j	FY 2021-22	FY	2022-23
\$	6	28,708,031 \$		28,708,031
\$	3	2,283,359 \$		2,283,359
\$; —	26,424,672 \$		26,424,672
		247.763		247.763
Requirements	\$	- \$		-
Less: Receipts	\$	- \$		
Net Appropriation	\$	- \$		-
FTE		-		-
Requirements 5	\$	1,360,230NR	\$	-
				-
Net Appropriation \$	\$		\$	-
FTE		-		-
Requirements	\$	1,360,230 \$		_
•			;	-
Net Appropriation \$	\$	0 \$		-
FTE		-		-
		2,608,160R 1,334,264NR		6,430,634R 347,412NF
	· —	-	· —	
FTE	Þ	3,942,424	Þ	6,778,046 63.000
Requirements 5	\$	5 302 654 \$		6 778 046
	\$ \$	5,302,654 \$ 1,360,230 \$		6,778,046 -
	\$	5,302,654 \$ 1,360,230 \$ 3,942,424 \$	i	6,778,046 - 6,778,046
Less: Receipts	\$	1,360,230 \$	i	<u>-</u>
Less: Receipts Net Appropriation S FTE	\$	1,360,230 \$ 3,942,424 \$	i 	6,778,046
Less: Receipts Net Appropriation S FTE Recurring	\$	1,360,230 \$ 3,942,424 \$ 32.000		6,778,046
Less: Receipts Net Appropriation S FTE Recurring	\$ \$ \$ \$	1,360,230 \$ 3,942,424 \$ 32.000 2,608,160 \$		6,778,046 63.000 6,430,634
Less: Receipts Net Appropriation \$ FTE Recurring Nonrecurring	\$ \$ \$ \$	1,360,230 \$ 3,942,424 \$ 32.000 2,608,160 \$ 1,334,264 \$		63.000 6,430,634 347,412
Less: Receipts Net Appropriation FTE Recurring Nonrecurring Net Appropriation FTE	\$ \$ \$ \$	1,360,230 \$ 3,942,424 \$ 32.000 2,608,160 \$ 1,334,264 \$ 3,942,424 \$ 32.000		6,778,046 63.000 6,430,634 347,412 6,778,046
Less: Receipts Net Appropriation FTE Recurring Nonrecurring Net Appropriation FTE	\$ \$ \$ \$	1,360,230 \$ 3,942,424 \$ 32.000 2,608,160 \$ 1,334,264 \$ 3,942,424 \$ 32.000 34,010,685 \$		6,778,046 63.000 6,430,634 347,412 6,778,046 63.000
Less: Receipts Net Appropriation S FTE Recurring Nonrecurring Net Appropriation S FTE	\$ \$ \$ \$	1,360,230 \$ 3,942,424 \$ 32.000 2,608,160 \$ 1,334,264 \$ 3,942,424 \$ 32.000		6,778,046 63.000 6,430,634 347,412 6,778,046
	Requirements Less: Receipts Net Appropriation FTE Requirements Less: Receipts Net Appropriation	Requirements \$ Less: Receipts \$ Net Appropriation \$ FTE Requirements \$ Less: Receipts \$ Net Appropriation \$ FTE Requirements \$ Less: Receipts \$ Net Appropriation \$ FTE Requirements \$ Less: Receipts \$ Net Appropriation \$ FTE	\$ 2,283,359 \$ \$ 26,424,672 \$ 247.763 Requirements \$ - \$ Less: Receipts \$ - \$ Net Appropriation \$ - \$ FTE	\$ 2,283,359 \$ 26,424,672 \$ 247.763 Requirements \$ - \$ 247.763 Requirements \$ - \$ Net Appropriation \$ - \$ 1,360,230 NR \$ Less: Receipts \$ 1,360,230 NR \$ Net Appropriation \$ - \$ 1,360,230 NR \$ Net Appropriation \$ - \$ 1,360,230 NR \$ Net Appropriation \$ - \$ 1,360,230 NR \$ Less: Receipts \$ 1,360,230 \$ Net Appropriation \$ 0 \$ Net Appropriation \$ Net Appropriation \$ 0 \$ Net Appropriation \$ Net Appropriat

Health and Human Services Section C

Aging and Adult Services Budget Code 14411

General Fund Budget						
	FY 2021-22	FY 2022-23				
Base Budget						
Requirements	\$156,196,515	\$122,881,371				
Receipts	\$111,901,760	\$78,586,616				
Net Appropriation	\$44,294,755	\$44,294,755				
Legislative Changes						
Requirements	\$25,447,362	\$8,808,799				
Receipts	\$19,261,647	\$682,568				
Net Appropriation	\$6,185,715	\$8,126,231				
Revised Budget						
Requirements	\$181,643,877	\$131,690,170				
Receipts	\$131,163,407	\$79,269,184				
Net Appropriation	\$50,480,470	\$52,420,986				
Gen	eral Fund FTE					
Base Budget	77.000	77.000				
Legislative Changes	-	-				
Revised Budget	77.000	77.000				

Aging and Adult Services C 1

Summary of General Fund Appropriations Fiscal Year 2021-22 2021 Legislative Session

Aging	Aging and Adult Services										
Budge	et Code 14411		Base Budget		<u>Le</u>	gislative Change	<u>s</u>				
Fund				Net			Net			Net	
Code	Fund Name	Requirements	Receipts	Appropriation	Requirements	Receipts	Appropriation	Requirements	Receipts	Appropriation	
1110	Service Support	1,907,452	1,150,072	757,380	-	-	-	1,907,452	1,150,072	757,380	
1160	Prof. Development/Capacity Building	200,000	200,000	-	-	-	-	200,000	200,000	-	
1167	Emergency Shelter	36,003,230	36,003,230	-	-	-	-	36,003,230	36,003,230	-	
1260	Access Outreach - Aging Adults	2,477,519	1,133,765	1,343,754	=	-	-	2,477,519	1,133,765	1,343,754	
1270	Qual. Improv./Wellness/Health Promotion	1,380,530	1,312,846	67,684	=	-	-	1,380,530	1,312,846	67,684	
1370	Senior Nutrition/Fan Programs	13,013,221	12,605,964	407,257	-	-	-	13,013,221	12,605,964	407,257	
1451	Community Based Services and Supports	72,775,949	41,434,419	31,341,530	4,000,000	400,000	3,600,000	76,775,949	41,834,419	34,941,530	
1452	Alzheimer's/Dementia Support Services	8,448,241	6,171,972	2,276,269	150,000	-	150,000	8,598,241	6,171,972	2,426,269	
1453	At-Risk Case Management	180,697	121,360	59,337	-	-	-	180,697	121,360	59,337	
1454	Key Program	6,279,371	84,358	6,195,013	2,000,000	-	2,000,000	8,279,371	84,358	8,195,013	
1480	Senior Community/Employment Services	2,293,604	2,283,541	10,063	-	-	-	2,293,604	2,283,541	10,063	
1510	Adult Protective Services & Guardianship	5,322,795	4,747,924	574,871	-	-	-	5,322,795	4,747,924	574,871	
1550	Long Term Care - Ombudsman Services	5,121,333	4,207,694	913,639	-	-	-	5,121,333	4,207,694	913,639	
1570	State/County Special Assistance Admin.	775,028	427,070	347,958	-	-	-	775,028	427,070	347,958	
1910	Reserves and Transfers	-	-	-	355,881	35,881	320,000	355,881	35,881	320,000	
1991	Indirect Cost - Reserve	17,545	17,545	-	-	-	_	17,545	17,545	_	
xxxx	State Fiscal Recovery Fund	-	-	-	18,825,766	18,825,766	-	18,825,766	18,825,766	-	
Reser	ve for Salaries and Benefits										
N/A	Compensation Increase Reserve	-	-	-	67,565	-	67,565	67,565	-	67,565	
N/A	Unfunded Liability Solvency Reserve	-	-	-	-	-	-	-	-	-	
N/A	State Retirement Contributions	-	-	-	25,285	-	25,285	25,285	-	25,285	
N/A	State Health Plan	-	-	-	22,865	-	22,865	22,865	-	22,865	
Total		\$156,196,515	\$111,901,760	\$44,294,755	\$25,447,362	\$19,261,647	\$6,185,715	\$181,643,877	\$131,163,407	\$50,480,470	

Aging and Adult Services C 2

Summary of General Fund Appropriations Fiscal Year 2022-23 2021 Legislative Session

Aging	and Adult Services									
Budge	et Code 14411		Base Budget		<u>Le</u>	<u>Legislative Changes</u> <u>Revised Budget</u>				
Fund				Net			Net			Net
Code	Fund Name	Requirements	Receipts	Appropriation	Requirements	Receipts	Appropriation	Requirements	Receipts	Appropriation
1110	Service Support	1,907,452	1,150,072	757,380	-	-	-	1,907,452	1,150,072	757,380
1160	Prof. Development/Capacity Building	200,000	200,000	-	-	-	-	200,000	200,000	-
1167	Emergency Shelter	12,701,193	12,701,193	-	-	-	-	12,701,193	12,701,193	-
1260	Access Outreach - Aging Adults	2,452,248	1,108,494	1,343,754	-	-	-	2,452,248	1,108,494	1,343,754
1270	Qual. Improv./Wellness/Health Promotion	1,111,828	1,044,144	67,684	-	-	-	1,111,828	1,044,144	67,684
1370	Senior Nutrition/Fan Programs	11,868,452	11,461,195	407,257	-	-	-	11,868,452	11,461,195	407,257
1451	Community Based Services and Supports	66,074,116	34,732,586	31,341,530	6,400,000	640,000	5,760,000	72,474,116	35,372,586	37,101,530
1452	Alzheimer's/Dementia Support Services	6,781,900	4,505,631	2,276,269	150,000	-	150,000	6,931,900	4,505,631	2,426,269
1453	At-Risk Case Management	180,697	121,360	59,337	-	-	-	180,697	121,360	59,337
1454	Key Program	6,279,371	84,358	6,195,013	2,000,000	=	2,000,000	8,279,371	84,358	8,195,013
1480	Senior Community/Employment Services	2,293,604	2,283,541	10,063	-	=	-	2,293,604	2,283,541	10,063
1510	Adult Protective Services & Guardianship	5,322,795	4,747,924	574,871	-	=	-	5,322,795	4,747,924	574,871
1550	Long Term Care - Ombudsman Services	4,915,142	4,001,503	913,639	-	=	-	4,915,142	4,001,503	913,639
1570	State/County Special Assistance Admin.	775,028	427,070	347,958	-	-	-	775,028	427,070	347,958
1910	Reserves and Transfers	-	-	-	35,881	35,881	-	35,881	35,881	-
1991	Indirect Cost - Reserve	17,545	17,545	-	-	-	-	17,545	17,545	-
xxxx	State Fiscal Recovery Fund	-	-	-	-	-	-	-	-	-
Reser	ve for Salaries and Benefits									
N/A	Compensation Increase Reserve	-	=	=	135,130	=	135,130	135,130	=	135,130
N/A	Unfunded Liability Solvency Reserve	-	-	-	6,687	6,687	-	6,687	6,687	-
N/A	State Retirement Contributions	-	-	-	45,764	-	45,764	45,764	-	45,764
N/A	State Health Plan	-	-	-	35,337	-	35,337	35,337	-	35,337
Total		\$122,881,371	\$78,586,616	\$44,294,755	\$8,808,799	\$682,568	\$8,126,231	\$131,690,170	\$79,269,184	\$52,420,986

Summary of General Fund Total Requirements FTE Fiscal Year 2021-22 2021 Legislative Session

Budget	Code 14411	Base Legislativ		<u>Changes</u>	Revised
Fund Code	Fund Name	Total Requirements	Net Appropriation	Receipts	Total Requirements
1110	Service Support	15.000	-		15.000
1160	Prof. Development/Capacity Building	-	-		
1167	Emergency Shelter	3.000	-		3.000
1260	Access Outreach - Aging Adults	3.000	-		3.000
1270	Qual. Improv./Wellness/Health Promotion	1.000	-		1.000
1370	Senior Nutrition/Fan Programs	-	-		
1451	Community Based Services and Supports	9.000	-		9.000
1452	Alzheimer's/Dementia Support Services	4.000	-		4.000
1453	At-Risk Case Management	2.000	-		2.000
1454	Key Program	11.000	-		11.000
1480	Senior Community/Employment Services	1.000	-		1.000
1510	Adult Protective Services & Guardianship	15.000	-		15.000
1550	Long Term Care - Ombudsman Services	5.000	-		5.000
1570	State/County Special Assistance Admin.	8.000	-		8.000
1910	Reserves and Transfers	-	-		
1991	Indirect Cost - Reserve	-	-		
XXXX	State Fiscal Recovery Fund	-	-		
Total F	TE	77.000	_		. 77.000

Summary of General Fund Total Requirements FTE Fiscal Year 2022-23 2021 Legislative Session

Budget	Code 14411	<u>Base</u>	Base Legislative Changes				
Fund Code	Fund Name	Total Requirements	Net Appropriation	Receipts	Total Requirements		
1110	Service Support	15.000	-	-	15.000		
1160	Prof. Development/Capacity Building	-	-	-			
1167	Emergency Shelter	3.000	-	-	3.000		
1260	Access Outreach - Aging Adults	3.000	-	-	3.000		
1270	Qual. Improv./Wellness/Health Promotion	1.000	-	-	1.000		
1370	Senior Nutrition/Fan Programs	-	-	-			
1451	Community Based Services and Supports	9.000	-	-	9.000		
1452	Alzheimer's/Dementia Support Services	4.000	-	-	4.000		
1453	At-Risk Case Management	2.000	-	-	2.000		
1454	Key Program	11.000	-	-	11.000		
1480	Senior Community/Employment Services	1.000	-	-	1.000		
1510	Adult Protective Services & Guardianship	15.000	-	-	15.000		
1550	Long Term Care - Ombudsman Services	5.000	-	-	5.000		
1570	State/County Special Assistance Admin.	8.000	-	-	8.000		
1910	Reserves and Transfers	-	-	-			
1991	Indirect Cost - Reserve	-	-	-			
XXXX	State Fiscal Recovery Fund	-	-	-			
Total F	TE	77.000	_	-	77.000		

Conference Report on the Base, Capital and Expansion Budget

14411-Aging and Adult Services

Re	commended Base Budget			FY 2021-22	<u>F`</u>	<u>Y 2022-23</u>
Re	quirements		\$	156,196,515 \$		122,881,371
Le	ss: Receipts		\$_	111,901,760 \$		78,586,616
Ne	t Appropriation		\$	44,294,755 \$		44,294,755
FT	E			77.000		77.000
Le	gislative Changes					
₹e	serve for Salaries and Benefits					
1	Compensation Increase Reserve	Requirements	\$	67,565R	\$	135,130R
	Provides funding for an across-the-board salary increase of	Less: Receipts	\$	-	\$	-
	2.5% in FY 2021-22, and an additional across-the-board salary increase of 2.5% in FY 2022-23.	Net Appropriation	\$	67,565	\$	135,130
	Increase of 2.376 In 1 1 2022-23.	FTE		-		-
	State Retirement Contributions	Requirements	\$	11,911R	\$	26,330R
	Increases the State's contribution for members of the		·	13,374NR	•	19,434N
	Teachers' and State Employees' Retirement System (TSERS) supported by the General Fund to fund the actuarially	Less: Receipts	\$	-	\$_	-
	determined contribution and retiree medical premiums, and to	Net Appropriation	\$	25,285	\$	45,764
	provide one-time cost-of-living supplements to retirees of 2% in FY 2021-22 and 3% in FY 2022-23.	FTE		-		-
	State Health Plan	Requirements	\$	22,865R	\$	35,337F
	Provides additional funding to continue health benefit	Less: Receipts	\$	22,00011	\$	-
	coverage for enrolled active employees supported by the	Net Appropriation	· - · \$	22,865	· \$	35,337
	General Fund for the 2021-23 fiscal biennium.	FTE		, -		-
	Unfunded Liability Solvency Reserve	Requirements	\$	_	\$	6,687N
	Allocates funds from the Unfunded Liability Solvency Reserve	Less: Receipts	\$	-	\$	6,687N
	to pay additional contributions to the Teachers' and State	Net Appropriation	\$	-	\$	
	Employees' Retirement System and Retiree Health Benefit Fund.	FTE		-		-
	nte Fiscal Recovery Fund	Requirements	\$			
	nd Code: xxxx	Less: Receipts	\$	- \$		-
		Net Appropriation	\$	- \$;	-
		FTE		-		-
	State Fiscal Recovery Fund - Premium Pay Bonuses	Requirements	\$	115,766NR	\$	_
	Fund Code: xxxx	Less: Receipts	\$	115,766NR		-
	Provides a \$1,000 bonus for full-time State employees and	Net Appropriation	\$	-	\$	_
	local education employees, regardless of funding source. Also provides an additional \$500 bonus to employees in at least one of the following employee groups: 1) Employees with an annual salary of less than \$75,000, 2) Law enforcement officers, 3) Employees in the Department of Public Safety, Division of Adult Correction and Juvenile Justice, with job duties requiring frequent in-person contact, or 4) Employees of the Department of Health and Human Services in a position at a 24-hour residential or treatment	FTE		-		-

Con	ference Report on the Base, Capital and Expansion Budget		FY 2021-22	FY 2022-23
	Rapid Rehousing for Individuals and Families at Risk of	Requirements	\$ 15,000,000NR	: \$ -
	Homelessness Fund Code: xxxx	Less: Receipts	\$ 15,000,000NR	: \$ -
	Provides funding from the State Fiscal Recovery Fund for rapid rehousing services, activities to increase local capacity for services to prevent homelessness, and home improvements and home repairs for vulnerable seniors ages 60 and older.	Net Appropriation S	-	\$ -
	Nutrition Services for Older Adults Fund Code: xxxx		3,585,000NR	
	Provides funding from the State Fiscal Recovery Fund for nutrition services for older adults in response to the COVID-19 pandemic.	Less: Receipts Net Appropriation S FTE	3,585,000 NR - -	\$ <u>-</u> \$ -
	Hospice of Davidson County, North Carolina, Inc. Fund Code: xxxx	•	125,000 NR	
	Provides economic assistance from the State Fiscal Recovery Fund for Hospice of Davidson County, North Carolina, Inc., a nonprofit that provides hospice care and related services in Davidson County and surrounding counties.	Less: Receipts Net Appropriation 5 FTE	125,000 NR - -	\$ <u>-</u> \$ -
Stat	e Fiscal Recovery Fund Revised Budget	Requirements	18,825,766	
		•		\$ -
		Net Appropriation	0 9	-
		FTE	-	-
	vice Support	Requirements	1,907,452	\$ 1,907,452
Fun	d Code: 1110	Less: Receipts	1,150,072	1,150,072
		Net Appropriation S	757,380	\$ 757,380
		FTE	15.000	15.000
9	No direct change	•	-	\$ -
			<u> </u>	\$
		Net Appropriation S FTE	-	\$ - -
Serv	rice Support Revised Budget	Requirements	1,907,452	\$ 1,907,452
		•		1 ,150,072
		Net Appropriation	757,380	\$ 757,380
		FTE	15.000	15.000
	essional Development and Capacity Building	Requirements	200,000	\$ 200,000
Fun	d Code: 1160	Less: Receipts	200,000	\$ 200,000
		Net Appropriation S	0 5	\$ 0
		FTE	-	-
10	No direct change	•	5 - 5 -	\$ - \$ <u>-</u> \$ -

Conference Report on the Base, Capital and Expansion Budget		FY 2021-22	<u>FY</u>	FY 2022-23		
Professional Development and Capacity Building	Requirements	\$ 200,000	\$	200,000		
Revised Budget	Less: Receipts	\$ 200,000	\$	200,000		
	Net Appropriation	\$ 0	\$	0		
	FTE	-		-		
Emergency Shelter	Requirements	\$ 36,003,230	\$	12,701,193		
Fund Code: 1167	Less: Receipts	\$ 36,003,230	\$	12,701,193		
	Net Appropriation	\$ 0	\$	0		
	FTE	3.000		3.000		
11 No direct change	Requirements	\$ -	\$	-		
	Less: Receipts	\$	\$_			
	Net Appropriation	\$ -	\$	-		
	FTE	-		-		
Emergency Shelter Revised Budget	Requirements	\$ 36,003,230	\$	12,701,193		
	Less: Receipts	\$ 36,003,230	\$	12,701,193		
	Net Appropriation	\$ 0	\$	0		
	FTE	3.000		3.000		
Access Outreach- Aging Adults	Requirements	\$ 2,477,519	\$	2,452,248		
Fund Code: 1260	Less: Receipts	\$ 1,133,765		1,108,494		
	Net Appropriation	\$ 1,343,754	\$	1,343,754		
	FTE	3.000		3.000		
12 No direct change	Requirements	\$ -	\$	-		
	Less: Receipts	\$ -	\$	-		
	Net Appropriation	\$ -	\$			
	FTE	-		-		
Access Outreach- Aging Adults Revised Budget	Requirements	\$ 2,477,519	\$	2,452,248		
	Less: Receipts	\$ 1,133,765		1,108,494		
	Net Appropriation			1,343,754		
	FTE	3.000		3.000		
Quality Improvement - Wellness and Health Promotion	Requirements	\$ 1,380,530	\$	1,111,828		
Fund Code: 1270	Less: Receipts	\$ 1,312,846	\$	1,044,144		
	Net Appropriation	\$ 67,684	\$	67,684		
	FTE	1.000		1.000		
13 No direct change	Requirements	\$ -	\$	-		
	Less: Receipts	\$	\$_	-		
	Net Appropriation FTE	\$ -	\$	-		
Quality Improvement - Wellness and Health Promotion		¢ 4.000.500	•	4 444 000		
Revised Budget	Requirements	\$ 1,380,530 \$ 1.312.846		1,111,828 1,044,144		
-	Less: Receipts Net Appropriation	, ,, ,, ,,		67,684		
	FTE	1.000		1.000		

Conference Report on the Base, Capital and Expansion Budget			FY 2021-22	Ē	Y 2022-23
Home and Community Care Block Grant Fund Code: 1370, 1451			85,789,170 54,040,383	\$ \$	77,942,568 46,193,781
	Net Appropriation	ո \$	31,748,787	\$	31,748,787
	FTE		9.000		9.000
14 Home and Community Care Block Grant Expansion Fund Code: 1451	Requirements Less: Receipts	\$ \$	4,000,000R 400,000R		* *
Provides additional funding for the Home and Community Care Block Grant (HCCBG), which provides in-home and community-based services for older adults and their unpaid primary caregivers. This expansion will reduce the HCCBG waitlist by an estimated 1,500 individuals. The revised net appropriation for the HCCBG is \$34.7 million in FY 2021-22 and \$36.9 million in FY 2022-23.	Net Appropriation FTE	n \$ ¯	3,600,000	\$	5,760,000
Home and Community Care Block Grant Revised	Requirements	\$	89,789,170	\$	84,342,568
Budget	Less: Receipts	\$	54,440,383	\$	46,833,781
	Net Appropriation	1 \$	35,348,787	\$	37,508,787
	FTE		9.000		9.000
Alzheimer's and Dementia Support	Requirements	\$	8,448,241	\$	6,781,900
Fund Code: 1452	Less: Receipts	\$	6,171,972	\$	4,505,631
	Net Appropriation	ֆ	2,276,269	\$	2,276,269
	FTE		4.000		4.000
15 Memory & Movement Charlotte Fund Code: 1452	Requirements Less: Receipts	\$ \$	150,000 N	IR \$	·
Provides a directed grant to Memory & Movement Charlotte to support individuals with Alzheimer's, Parkinson's, and other forms of memory and movement disorder.	Net Appropriation FTE	1 \$ ¯	150,000	\$	150,000
Alzheimer's and Dementia Support Revised Budget	Requirements	\$	8,598,241	\$	6,931,900
	Less: Receipts	\$	6,171,972	\$	4,505,631
	Net Appropriation	ի \$	2,426,269	\$	2,426,269
	FTE		4.000		4.000
At Risk Case Management	Requirements	\$	180,697	\$	180,697
Fund Code: 1453	Less: Receipts	\$	121,360	\$	121,360
	Net Appropriation	ի \$	59,337	\$	59,337
	FTE		2.000		2.000
16 No direct change	Requirements	\$	-	\$	-
	Less: Receipts	\$_	_	\$	
	Net Appropriation FTE	1 \$ ¯	-	\$	
At Risk Case Management Revised Budget	Requirements	\$	180,697	\$	180,697
	Less: Receipts	\$	121,360	\$	121,360
	Net Appropriation	ո \$	59,337	\$	59,337
	FTE		2.000		2.000

Conference Report on the Base, Capital and Expansion Budget		FY 2021-22	FY 2	2022-23
Key Program Fund Code: 1454	•	\$ 6,279,371 \$ 84,358	\$ \$	6,279,371 84,358
	Net Appropriation	\$ 6,195,013	\$	6,195,013
	FTE	11.000		11.000
17 Key Rental Assistance Program Fund Code: 1454	•	\$ 2,000,000F	₹ \$	2,000,000R
Increases funding for the Key Rental Assistance Program to provide rental subsidies for eligible low-income, disabled individuals. The program's revised net appropriation for rental subsidies is \$7.3 million in each year of the biennium.	Net Appropriation S	2,000,000	\$	2,000,000
Key Program Revised Budget	Requirements	\$ 8,279,371	\$	8,279,371
	Less: Receipts	\$ 84,358	\$	84,358
	Net Appropriation	\$ 8,195,013	\$	8,195,013
	FTE	11.000		11.000
Senior Community Services Employment Services Fund Code: 1480	•	\$ 2,293,604 \$ 2,283,541	\$ \$	2,293,604 2,283,541
	Net Appropriation	\$ 10,063	\$	10,063
	FTE	1.000		1.000
18 No direct change		\$ - \$ <u>-</u> \$ -	\$ \$ \$	- - - -
Senior Community Services Employment Services	Requirements	\$ 2,293,604	\$	2,293,604
Revised Budget	Less: Receipts	\$ 2,283,541	\$	2,283,541
	Net Appropriation	\$ 10,063	\$	10,063
	FTE	1.000		1.000
Adult Protective Services and Guardianship Fund Code: 1510	•	\$ 5,322,795	\$	5,322,795
runa Code. 1310		\$ 4,747,924	\$	4,747,924
	Net Appropriation	\$ 574,871	\$	574,871
	FTE	15.000		15.000
19 No direct change	·	\$ - \$ \$ -	\$ \$ \$	- - -
Adult Protective Services and Guardianship Revised	Requirements	\$ 5,322,795	\$	5,322,795
Budget		\$ 4,747,924	\$	4,747,924
	Net Appropriation	\$ 574,871	\$	574,871
	FTE	15.000		15.000
Long-Term Care - Ombudsman Services Fund Code: 1550	•	\$ 5,121,333 \$ 4,207,694	\$ \$	4,915,142
	Less: Receipts Net Appropriation		\$ \$	4,001,503 913,639
	FTE	5.000	-	5.000
		0.000		0.000

Со	nference Report on the Base, Capital and Expansion Budget		FY 2021-22	FY	2022-23
20	No direct change	Requirements		\$	_
		Less: Receipts		\$	_
		Net Appropriation \$	-	\$	-
		FTE	-		-
	ng-Term Care - Ombudsman Services Revised	Requirements	5,121,333	\$	4,915,142
Bu	dget	Less: Receipts	4,207,694	\$	4,001,503
		Net Appropriation \$	913,639	\$	913,639
		FTE	5.000		5.000
Sta	te/County Special Assistance Administration	Requirements	775,028	\$	775,028
Fu	nd Code: 1570	Less: Receipts	427,070	\$	427,070
		Net Appropriation \$	347,958	\$	347,958
		FTE	8.000		8.000
21	No direct change	Requirements	; -	\$	-
		Less: Receipts		\$	-
		Net Appropriation \$	-	\$	-
		FTE	-		-
Sta	te/County Special Assistance Administration	Requirements	775,028	\$	775,028
Re	vised Budget	Less: Receipts	427,070	\$	427,070
		Net Appropriation \$	347,958	\$	347,958
		FTE	8.000		8.000
Res	serves and Transfers	Requirements	-	\$	-
Fu	nd Code: 1910	Less: Receipts	-	\$	-
		Net Appropriation	-	\$	-
		FTE	-		-
22	Friends of the Homeless, Inc.	Requirements	250,0001	√R \$	-
	Fund Code: 1910	Less: Receipts	·	\$	-
	Provides a directed grant to Friends of the Homeless, Inc., a homeless shelter in Lenoir County.	Net Appropriation \$	250,000	\$	-
	Homeless sheller in Lenon County.	FTE	-		-
23	Brunswick Senior Resources, Inc.	Requirements	50,000	IR\$	-
	Fund Code: 1910	Less: Receipts	S	\$	<u>-</u>
	Provides a directed grant to Brunswick Senior Resources, Inc., a nonprofit in Brunswick County that provides programs	Net Appropriation \$	50,000	\$	-
	and services for adults ages 50 and older.	FTE	-		-
24	Lincoln County Senior Services	Requirements	20,0001	IR\$	-
	Fund Code: 1910	Less: Receipts	S	\$	<u>-</u>
	Provides a directed grant to the senior center in Lincoln County.	Net Appropriation \$	20,000	\$	-
		FTE	-		-
25	SSBG - Administration	Requirements	35,881 F	₹ \$	35,881R
	Fund Code: 1910	Less: Receipts			35,881R
	Increases federal Social Services Block Grant (SSBG) funding to support legislative increases for receipt-supported positions.	Net Appropriation \$		\$	-
	L				

Conference Report on the Base, Capital and Expansion Budget	:	FY 2021-22	FY 2022-23		
Reserves and Transfers Revised Budget	Requirements	\$ 355,881	\$	35,881	
	Less: Receipts	\$ 35,881	\$	35,881	
	Net Appropriation	\$ 320,000	\$	0	
	FTE	-		-	
Indirect Cost Reserve	Requirements	\$ 17,545	\$	17,545	
Fund Code: 1991	Less: Receipts	\$ 17,545	\$	17,545	
	Net Appropriation	\$ 0	\$	0	
	FTE	-		-	
26 No direct change	Requirements	\$ -	\$	-	
	Less: Receipts	\$ -	\$	-	
	Net Appropriation	\$	\$	-	
	FTE	-		-	
Indirect Cost Reserve Revised Budget	Requirements	\$ 17,545	\$	17,545	
		\$ 17,545	\$	17,545	
	Net Appropriation	\$ 0	\$	0	
	FTE	-		-	
Total Legislative Changes			_		
	•	\$ 25,447,362		8,808,799	
		\$ 19,261,647	\$	682,568	
	Net Appropriation	\$ 6,185,715	\$	8,126,231	
	FTE		•		
	Recurring	\$ 5,702,341	\$	7,956,797	
	Nonrecurring	\$ 483,374	\$	169,434	
	Net Appropriation	\$ 6,185,715	\$	8,126,231	
				-	
	FTE				
Revised Budget		A 404 040 0==		404 000 470	
Revised Requirements		\$ 181,643,877 \$ 424,462,403		131,690,170	
		\$ 181,643,877 \$ 131,163,407 \$ 50,480,470	\$	131,690,170 79,269,184 52,420,986	

Central Management and Support Budget Code 14410

General Fund Budget								
	FY 2021-22	FY 2022-23						
Base Budget								
Requirements	\$235,183,857	\$235,255,297						
Receipts	\$91,972,760	\$92,015,961						
Net Appropriation	\$143,211,097	\$143,239,336						
Legislative Changes								
Requirements	\$194,161,721	\$125,772,302						
Receipts	\$145,193,172	\$88,429,039						
Net Appropriation	\$48,968,549	\$37,343,263						
Revised Budget								
Requirements	\$429,345,578	\$361,027,599						
Receipts	\$237,165,932	\$180,445,000						
Net Appropriation	\$192,179,646	\$180,582,599						
Gene	eral Fund FTE							
Base Budget	988.000	988.000						
•								
Legislative Changes	1.000	1.000						

Summary of General Fund Appropriations Fiscal Year 2021-22 2021 Legislative Session

Central Management and Support									
Budget Code 14410		Base Budget		Lec	gislative Change	<u>s</u>		Revised Budget	
Fund			Net			Net			Net
Code Fund Name	Requirements	Receipts	Appropriation	Requirements	Receipts	Appropriation	Requirements	Receipts	Appropriation
1119 Service Support - Administration	8,543,462	1,872,050	6,671,412	(147,637)	(21,290)	(126,347)	8,395,825	1,850,760	6,545,065
1120 Service Support - Central Management	39,392,342	5,238,599	34,153,743	-	-	-	39,392,342	5,238,599	34,153,743
1121 Service Support - Controller's Office	20,095,511	8,843,697	11,251,814	-	-	-	20,095,511	8,843,697	11,251,814
1122 ITD - Information System Services	97,641,369	52,021,554	45,619,815	133,679,748	100,975,301	32,704,447	231,321,117	152,996,855	78,324,262
1124 NC Council on Developmental Disabilities	3,897,491	3,799,171	98,320	-	-	-	3,897,491	3,799,171	98,320
1126 Central Regional Maintenance - Dix	11,552,086	3,270,695	8,281,391	-	-	-	11,552,086	3,270,695	8,281,391
1127 Prog. Eval., Report. & Accountability	557,674	87,761	469,913	(547,436)	(86,226)	(461,210)	10,238	1,535	8,703
1129 Rural Health Services Administration	1,199,400	413,358	786,042	-	-	-	1,199,400	413,358	786,042
1162 Rural Health Recruitment and Retention	4,473,600	2,648,866	1,824,734	4,000,000	-	4,000,000	8,473,600	2,648,866	5,824,734
1168 Telemedicine	1,833,137	-	1,833,137	-	-	-	1,833,137	-	1,833,137
1169 Rural Health Infrastructure	21,560,302	2,744,890	18,815,412	13,684,144	4,909,144	8,775,000	35,244,446	7,654,034	27,590,412
1374 Low Income Drug and Medical Assistance	5,820,025	3,695,706	2,124,319	600,000	-	600,000	6,420,025	3,695,706	2,724,319
1910 Reserves and Transfers	17,655,570	6,374,525	11,281,045	1,571,344	562,250	1,009,094	19,226,914	6,936,775	12,290,139
1991 Indirect Cost - Reserve	587,890	587,890	-	-	-	-	587,890	587,890	-
1992 Prior Year - Earned Revenue	373,998	373,998	-	-	-	-	373,998	373,998	-
xxxx State Fiscal Recovery Fund	-	-	-	38,853,993	38,853,993	-	38,853,993	38,853,993	-
Reserve for Salaries and Benefits									
N/A Compensation Increase Reserve	-	-	-	1,472,927	-	1,472,927	1,472,927	-	1,472,927
N/A Unfunded Liability Solvency Reserve	-	=	-	-	-	-	-	-	-
N/A State Retirement Contributions	-	-	-	551,223	-	551,223	551,223	-	551,223
N/A State Health Plan	-	-	-	443,415	-	443,415	443,415	-	443,415
Total	\$235,183,857	\$91,972,760	\$143,211,097	\$194,161,721	\$145,193,172	\$48,968,549	\$429,345,578	\$237,165,932	\$192,179,646

Central Management and Support

Summary of General Fund Appropriations Fiscal Year 2022-23 2021 Legislative Session

Centra	al Management and Support										
Budge	et Code 14410	Base Budget			Legislative Changes			Revised Budget			
Fund				Net			Net			Net	
Code	Fund Name	Requirements	Receipts	Appropriation	Requirements	Receipts	Appropriation	Requirements	Receipts	Appropriation	
1119	Service Support - Administration	8,543,462	1,872,050	6,671,412	(147,637)	(21,290)	(126,347)	8,395,825	1,850,760	6,545,065	
1120	Service Support - Central Management	39,392,342	5,238,599	34,153,743	-	-	-	39,392,342	5,238,599	34,153,743	
1121	Service Support - Controller's Office	20,095,511	8,843,697	11,251,814	-	-	-	20,095,511	8,843,697	11,251,814	
1122	ITD - Information System Services	97,712,809	52,064,755	45,648,054	121,171,453	87,828,527	33,342,926	218,884,262	139,893,282	78,990,980	
1124	NC Council on Developmental Disabilities	3,897,491	3,799,171	98,320	-	-	-	3,897,491	3,799,171	98,320	
1126	Central Regional Maintenance - Dix	11,552,086	3,270,695	8,281,391	-	-	-	11,552,086	3,270,695	8,281,391	
1127	Prog. Eval., Report. & Accountability	557,674	87,761	469,913	(547,436)	(86,226)	(461,210)	10,238	1,535	8,703	
1129	Rural Health Services Administration	1,199,400	413,358	786,042	-	-	-	1,199,400	413,358	786,042	
1162	Rural Health Recruitment and Retention	4,473,600	2,648,866	1,824,734	=	=	-	4,473,600	2,648,866	1,824,734	
1168	Telemedicine	1,833,137	-	1,833,137	-	=	-	1,833,137	=	1,833,137	
1169	Rural Health Infrastructure	21,560,302	2,744,890	18,815,412	350,000	=	350,000	21,910,302	2,744,890	19,165,412	
1374	Low Income Drug and Medical Assistance	5,820,025	3,695,706	2,124,319	600,000	=	600,000	6,420,025	3,695,706	2,724,319	
1910	Reserves and Transfers	17,655,570	6,374,525	11,281,045	(428,656)	562,250	(990,906)	17,226,914	6,936,775	10,290,139	
1991	Indirect Cost - Reserve	587,890	587,890	-	-	=	-	587,890	587,890		
1992	Prior Year - Earned Revenue	373,998	373,998	-	=	=	=	373,998	373,998		
XXXX	State Fiscal Recovery Fund	-	-	-	-	-	-	-	-		
Reser	ve for Salaries and Benefits										
N/A	Compensation Increase Reserve	-	-	-	2,945,854	-	2,945,854	2,945,854	-	2,945,854	
N/A	Unfunded Liability Solvency Reserve	-	-	-	145,778	145,778	-	145,778	145,778		
N/A	State Retirement Contributions	-	-	-	997,668	-	997,668	997,668	-	997,668	
N/A	State Health Plan	-	-	-	685,278	-	685,278	685,278	-	685,278	
Total		\$235,255,297	\$92,015,961	\$143,239,336	\$125,772,302	\$88,429,039	\$37,343,263	\$361,027,599	\$180,445,000	\$180,582,599	

Central Management and Support

Summary of General Fund Total Requirements FTE Fiscal Year 2021-22 2021 Legislative Session

Budget	Code 14410	<u>Base</u>	Legislative	Legislative Changes			
Fund Code	Fund Name	Total Requirements	Net Appropriation	Receipts	Total Requirements		
1119	Service Support - Administration	78.000	-	-	78.000		
1120	Service Support - Central Management	118.500	-	-	118.500		
1121	Service Support - Controller's Office	212.000	-	-	212.000		
1122	ITD - Information System Services	415.000	-	4.000	419.000		
1124	NC Council on Developmental Disabilities	10.000	-	-	10.000		
1126	Central Regional Maintenance - Dix	103.000	-	-	103.000		
1127	Prog. Eval., Report. & Accountability	3.000	(3.000)	-			
1129	Rural Health Services Administration	11.000	-	-	11.000		
1162	Rural Health Recruitment and Retention	4.000	-	-	4.000		
1168	Telemedicine	-	-	-			
1169	Rural Health Infrastructure	26.500	-	-	26.500		
1374	Low Income Drug and Medical Assistance	7.000	-	-	7.000		
1910	Reserves and Transfers	-	-	-			
1991	Indirect Cost - Reserve	-	-	-			
1992	Prior Year - Earned Revenue	-	-	-			
XXXX	State Fiscal Recovery Fund	-	-	-			
Total F	TE	988.000	(3.000)	4.000	989.000		

Summary of General Fund Total Requirements FTE Fiscal Year 2022-23 2021 Legislative Session

Central	Management and Support				
Budget	Code 14410	<u>Base</u>	Legislative	<u>Changes</u>	Revised
Fund Code	Fund Name	Total Requirements	Net Appropriation	Receipts	Total Requirements
1119	Service Support - Administration	78.000	-	-	78.000
1120	Service Support - Central Management	118.500	-	-	118.500
1121	Service Support - Controller's Office	212.000	-	-	212.000
1122	ITD - Information System Services	415.000	-	4.000	419.000
1124	NC Council on Developmental Disabilities	10.000	-	-	10.000
1126	Central Regional Maintenance - Dix	103.000	-	-	103.000
1127	Prog. Eval., Report. & Accountability	3.000	(3.000)	-	
1129	Rural Health Services Administration	11.000	-	-	11.000
1162	Rural Health Recruitment and Retention	4.000	-	-	4.000
1168	Telemedicine	-	-	-	
1169	Rural Health Infrastructure	26.500	-	-	26.500
1374	Low Income Drug and Medical Assistance	7.000	-	-	7.000
1910	Reserves and Transfers	-	-	-	
1991	Indirect Cost - Reserve	-	-	-	
1992	Prior Year - Earned Revenue	-	-	-	
XXXX	State Fiscal Recovery Fund	-	-	-	
Total F	TE	988.000	(3.000)	4.000	989.000

Conference Report on the Base, Capital and Expansion Budget

14410-Central Management and Support

Re	commended Base Budget		FY 2021-22	FY 2022-23
Re	quirements	\$	235,183,857 \$	235,255,297
Les	ss: Receipts	\$	91,972,760 \$	92,015,961
Ne	Appropriation	\$	143,211,097 \$	143,239,336
FT			988.000	988.000
Le	gislative Changes			
Re	serve for Salaries and Benefits			
27	Compensation Increase Reserve	Requirements \$	1,472,927R	\$ 2,945,854R
	Provides funding for an across-the-board salary increase of	Less: Receipts \$	<u> </u>	\$
	2.5% in FY 2021-22, and an additional across-the-board salary increase of 2.5% in FY 2022-23.	Net Appropriation \$	1,472,927	\$ 2,945,854
		FTE	-	-
28	State Retirement Contributions	Requirements \$	259,667R	\$ 574,001R
	Increases the State's contribution for members of the	•	291,556NR	423,667NF
	Teachers' and State Employees' Retirement System (TSERS) supported by the General Fund to fund the actuarially	Less: Receipts \$		\$
	determined contribution and retiree medical premiums, and to	Net Appropriation \$	551,223	\$ 997,668
	provide one-time cost-of-living supplements to retirees of 2% in FY 2021-22 and 3% in FY 2022-23.	FTE	-	-
29	State Health Plan	Requirements \$	443,415R	\$ 685,278R
	Provides additional funding to continue health benefit	Less: Receipts	•	\$ -
	coverage for enrolled active employees supported by the General Fund for the 2021-23 fiscal biennium.	Net Appropriation \$	443,415	\$ 685,278
	General Fund for the 2021 25 histar blenmum.	FTE	-	-
30	Unfunded Liability Solvency Reserve	Requirements \$	<u>-</u>	\$ 145,778NF
	Allocates funds from the Unfunded Liability Solvency Reserve	Less: Receipts \$		\$ 145,778NF
	to pay additional contributions to the Teachers' and State Employees' Retirement System and Retiree Health Benefit	Net Appropriation \$	-	\$
	Fund.	FTE	-	-
Sta	te Fiscal Recovery Fund	Requirements \$	- .	
Fu	nd Code: xxxx	Less: Receipts \$	- \$	-
		Net Appropriation \$	- \$	-
		FTE	-	-
31	State Fiscal Recovery Fund - Premium Pay Bonuses	Requirements \$	2,728,761 NR	. \$ -
	Fund Code: xxxx	Less: Receipts \$	2,728,761 NR	\$
	Provides a \$1,000 bonus for full-time State employees and local education employees, regardless of funding source. Also provides an additional \$500 bonus to employees in at	Net Appropriation \$	-	\$ -
	least one of the following employee groups: 1) Employees with an annual salary of less than \$75,000, 2) Law enforcement officers, 3) Employees in the Department of Public Safety, Division of Adult Correction and Juvenile Justice, with job duties requiring frequent in-person contact, or 4) Employees of the Department of Health and Human Services in a position at a 24-hour residential or treatment facility.			

Conference Report on the Base, Capital and Expansion Budget

32 Camino Community Development Corporation, Inc. Fund Code: xxxx

Provides funding from the State Fiscal Recovery Fund for Camino Community Development Corporation, Inc., a nonprofit in Mecklenburg County that serves low-income families through primary care, behavioral health, and wellness services, as well as a thrift store and food pantry. Funding is for mobile units to support service delivery.

Requirements 7,500,000 NR Less: Receipts 7,500,000 NR Net Appropriation FTE

FY 2022-23

FY 2021-22

33 Winston-Salem Hospital-Based Violence Intervention Program

Fund Code: xxxx

Provides funding from the State Fiscal Recovery Fund for the City of Winston-Salem to create a Hospital-Based Violence Intervention Program in response to the COVID-19 pandemic. This program identifies and links patients at risk of repeat violent injury with hospital-based and community-based resources to address underlying risk factors.

Requirements	\$ 500,000NR	\$
Less: Receipts	\$ 500,000 NR	\$
Net Appropriation	\$ -	\$
FTF	_	

34 Duke University Hospital-Based Violence Intervention Program

Fund Code: xxxx

Provides funding from the State Fiscal Recovery Fund for the Duke University Hospital-Based Violence Intervention Program in response to the COVID-19 pandemic. Duke University Hospital operates this program in coordination with the City of Durham to identify and link patients at risk of repeat violent injury with hospital-based and community-based resources to address underlying risk factors.

Requirements	\$	375,232NR \$
Less: Receipts	\$	375,232NR \$
Net Appropriation	n \$	- \$
FTE		-

35 Trellis Supportive Care Fund Code: xxxx

Provides funding from the State Fiscal Recovery Fund for Trellis Supportive Care, a nonprofit with offices in Davie, Forsyth, Stokes, and Rowan counties, to provide hospice and palliative care.

Requirements	\$	250,000NR	\$	-
Less: Receipts	\$	250,000 NR	\$	-
Net Appropriation	\$	_	\$	-
FTE		-		-

36 The North Carolina Association of Free & Charitable Clinics

Fund Code: xxxx

Provides funding from the State Fiscal Recovery fund for a directed grant the North Carolina Association of Free & Charitable Clinics, to respond to the public health emergency by supporting member clinics.

Requirements	\$ 15,000,000NR \$	
Less: Receipts	\$ 15,000,000NR \$	
Net Appropriation	\$ - \$	
FTE	-	

37 Virtual Behavioral Health Services Fund Code: xxxx

Provides funding from the State Fiscal Recovery Fund to the Office of Rural Health to establish a competitive grant program to support virtual behavioral health services.

Requirements	\$	10,000,000NR	\$	-
Less: Receipts	\$	10,000,000 NR	\$	-
Net Appropriation	\$	-	\$	-
FTE		-		-
	•			
Requirements	\$	1,000,000 NR	\$	-
Less: Receipts	\$	1,000,000 NR	\$	-
Net Appropriation	\$	-	\$	-
•	\$			

FTE

38 Atrium Health School-Based Virtual Health Fund Code: xxxx

Provides funding from the State Fiscal Recovery Fund for a directed grant to Atrium Health, Inc., to respond to the public health emergency by providing school-based virtual health services to classrooms in Anson County and Winston-Salem/Forsyth County school districts.

Со	nference Report on the Base, Capital and Expansion Budget			FY 2021-22		FY	2022-23
39	NC Statewide Telepsychiatry Program Fund Code: xxxx	Requirements Less: Receipts	\$	1,500,000 N 1,500,000 N			-
	Provides funding from the State Fiscal Recovery Fund to NC Statewide Telepsychiatry Program to respond to the public health emergency by providing virtual psychiatric assessments and consultations to patients using telemedicine technologies. The revised total requirements for this program are \$3.3 million in FY 2021-22 and \$1.8 million in FY 2022-23.	Net Appropriation FTE	· -	1,300,000N - -	K	\$ _	
Sta	te Fiscal Recovery Fund Revised Budget	Requirements Less: Receipts	\$ \$	38,853,993 38,853,993	\$		-
		Net Appropriation	\$	0	\$		-
		FTE		-			-
	ntral Management and Support nd Code: 1119, 1120, 1121, 1124, 1126, 1127	Requirements Less: Receipts	\$ \$	84,038,566 23,111,973	\$		84,038,566 23,111,973
		Net Appropriation	\$	60,926,593	\$		60,926,593
		FTE		524.500			524.500
40	Office of Program Evaluation, Reporting, and Accountability Fund Code: 1127	Requirements Less: Receipts	\$	(547,436) R (86,226) R		\$ \$	(547,436) R (86,226) R
	Eliminates funding for the Office of Program Evaluation, Reporting, and Accountability (OPERA). The Office is eliminated effective July 1, 2021.	Net Appropriation FTE	\$	(461,210) (3.000)		\$	(461,210) (3.000)
41	Base Budget Correction - Internal Service and Utility Adjustments Fund Code: 1119 Eliminates an increase included in the base budget for internal service and utility adjustments. Base budget increases for these purposes are not allowed by the State Budget Act (G.S. 143C-1.1(d)(1c)).	Requirements Less: Receipts Net Appropriation FTE	\$ \$ \$	(1,725,477)R (714,358)R (1,011,119)		\$ _ \$	(1,725,477)R (714,358)R (1,011,119)
42	Internal Service and Utility Adjustments Fund Code: 1119 Provides funding for internal service and utility adjustments.	Requirements Less: Receipts Net Appropriation FTE	\$ \$ \$	1,577,840 R 693,068 R 884,772		\$ 	1,577,840R 693,068R 884,772
Ce	ntral Management and Support Revised Budget	Requirements Less: Receipts Net Appropriation	\$ \$	83,343,493 23,004,457 60,339,036	\$		83,343,493 23,004,457 60,339,036
		FTE	_	521.500	_		521.500
	ormation Technology nd Code: 1122, 1123	Requirements Less: Receipts Net Appropriation	\$ \$	97,641,369 52,021,554 45,619,815	\$		97,712,809 52,064,755 45,648,054
		FTE		415.000			415.000
43	NC FAST Operations and Maintenance Fund Code: 1122 Provides funding to support ongoing operations of North Carolina Families Accessing Services through Technology (NC FAST). NC FAST is an information technology system	Requirements Less: Receipts Net Appropriation FTE	\$ \$ \$	59,353,657R 39,359,210R 19,994,447		\$ \$_ \$	59,353,657R 39,359,210R 19,994,447
	used to support the operations of the county departments of						

social services.

Conference Report on the Base, Capital and Expansion Budge	t	FY 2021-22	FY 2022-23
44 NC FAST Managed Care Fund Code: 1122	Requirements \$	31,763,547NR	
Budgets the transfer of funds from the Medicaid Transformation Reserve and federal receipts for updates and changes for Medicaid transformation, document management system support, and Independent Verification & Validation support.	Less: Receipts \$ Net Appropriation \$ FTE	31,763,547NR - -	\$17,600,266NR \$
45 MES Operations and Maintenance Fund Code: 1122	Requirements \$	41,700,000R	\$ 42,976,958R
	Less: Receipts \$	28,990,000R	\$ 29,628,479 R
Provides funding for Medicaid Enterprise System (MES) technical implementation, including system integration services, the Medicaid Contract Management System, and Independent Verification & Validation support, as well as MES modules, including Electronic Visit Verification, Encounters Processing, and Data Analytics Management.	Net Appropriation \$ FTE	12,710,000	\$ 13,348,479
46 Base Budget Correction - ITD Adjustment to Receipt	Requirements \$	_	\$ -
Projections	Less: Receipts \$	8,922,975R	\$ 8,922,975R
Fund Code: 1122	Net Appropriation \$	(8,922,975)	\$ (8,922,975)
Eliminates an increase included in the base budget for an adjustment to Information Technology Division (ITD) receipt projections. Base budget increases for this purpose are not allowed by the State Budget Act (G.S. 143C-1.1(d)(1c)).	FTE	-	-
47 ITD Adjustment to Receipt Projections Fund Code: 1122	Requirements \$	-	\$ -
	Less: Receipts \$	(8,922,975) R	\$ (8,922,975) R
Provides funding for an adjustment to ITD receipt projections.	Net Appropriation \$	8,922,975	\$ 8,922,975
	FTE	-	-
48 LIHEAP - AR4CA Replacement System	Requirements \$	50,000R	\$ 166,750R
Fund Code: 1122	Less: Receipts \$	50,000R	\$166,750R
Provides federal Low Income Home Energy Assistance Program (LIHEAP) block grant funding for an Accountable Results for Community Action (AR4CA) replacement system. Total LIHEAP block grant funding for the replacement system is \$50,000 in FY 2021-22 and \$166,750 in FY 2022-23.	Net Appropriation \$ FTE	-	\$ <u>-</u>
49 CSBG - AR4CA Replacement System Fund Code: 1122	Requirements \$	327,944R	\$ 589,222R
	Less: Receipts \$	327,944R	\$589,222R
Provides federal Community Services Block Grant (CSBG) funding for the AR4CA replacement system. Total CSBG funding for the replacement system is \$327,944 in FY 2021-22 and \$589,222 in FY 2022-23.	Net Appropriation \$ FTE	-	\$ -
50 LIHEAP - Administration	Requirements \$	150,000R	\$ 150,000R
Fund Code: 1122	Less: Receipts \$	150,000R	\$ 150,000R
Increases federal LIHEAP block grant funding to support legislative increases for receipt-supported positions and eligible operating expenses.	Net Appropriation \$ FTE	-	\$ -
51 CCDF - ITD Support of DCDEE Databases and IT Systems	Requirements \$	334,600R	\$ 334,600R
Fund Code: 1122	Less: Receipts \$	334,600R	\$ 334,600R
Adjusts federal Child Care and Development Fund (CCDF) block grant funding due to technology support positions and associated funding moving from the Division of Child Development and Early Education (DCDEE) to Central Management and Support.	Net Appropriation \$ FTE	4.000	4.000
Information Technology Revised Budget	Requirements \$	231,321,117 \$	218,884,262
	Less: Receipts \$	152,996,855	
	Net Appropriation \$	78,324,262 \$	-
	FTE	419.000	419.000

Со	nference Report on the Base, Capital and Expansion Budget			FY 2021-22	FY	2022-23
	ice of Rural Health nd Code: 1129, 1162, 1168, 1169, 1374	Requirements Less: Receipts	\$ \$	* *	\$ \$	34,886,464 9,502,820
		Net Appropriation	\$	25,383,644	\$	25,383,644
		FTE		48.500		48.500
52	Small Rural Hospital Improvement Program Fund Code: 1169 Budgets receipts made available through the American Rescue Plant Act of 2021 for the federal Small Rural Hospital Improvement Program to support small rural hospitals in North	Requirements Less: Receipts Net Appropriation FTE	\$ \$ \$	4,909,144NR 4,909,144NR - -		- - - -
53	Carolina with COVID-19 testing and mitigation. NC MedAssist Fund Code: 1374 Funds for NC MedAssist for additional prescription assistance services for indigent and uninsured persons. The revised net appropriation for NC MedAssist is \$1.0 million in each year of the biennium.	Requirements Less: Receipts Net Appropriation FTE	\$ \$ \$	600,000 NR 600,000	\$ \$_ \$	600,000NR - 600,000
54	Rural Health Loan Assistance Repayment Program Fund Code: 1162 Provides funding for loan repayment incentives to recruit doctors, physician assistants, dentists, nurse practitioners, and certified nurse midwives to rural areas. The revised net appropriation for Recruitment and Retention incentives is \$5.8 million in FY 2021-22 and \$1.8 million in FY 2022-23.	Requirements Less: Receipts Net Appropriation FTE	\$ \$ \$	4,000,000 NR - - 4,000,000	\$ \$_ \$	- - - -
55	Ashe Memorial Hospital Fund Code: 1169 Provides a directed grant to Ashe Memorial Hospital in Jefferson, NC.	Requirements Less: Receipts Net Appropriation FTE	\$ \$ \$	125,000 NR 	\$ \$_ \$	- - - -
56	Cabarrus Public Health Interest Fund Code: 1169 Provides a directed grant to Cabarrus Public Health Interest, a nonprofit affiliated with the Public Health Authority of Cabarrus County.	Requirements Less: Receipts Net Appropriation FTE	\$ \$ 1 \$	150,000 NR - - 150,000	\$ \$_ \$	- - - -
57	Cumberland HealthNET Fund Code: 1169 Provides a directed grant to Cumberland HealthNET, a collaborative network of community organizations with a primary focus of improving the health outcomes for the uninsured by linking them with a medical home and other needed health and community services.	Requirements Less: Receipts Net Appropriation FTE	\$ \$_ 1 \$	250,000 NR 250,000 	\$ \$_ \$	- - - -
58	Free Clinic of Rockingham County, Inc. Fund Code: 1169 Provides a directed grant to the Free Clinic of Rockingham County, Inc., previously known as the Free Clinic of Reidsville and Vicinity, Inc.	Requirements Less: Receipts Net Appropriation FTE	\$ \$ 1 \$	250,000 NR 	\$ \$_ \$	- - - -
59	Davidson Medical Ministries Clinic, Inc. Fund Code: 1169 Provides a directed grant to Davidson Medical Ministries, Inc., in Lexington, NC. Funds are to support continued operations and facilitate healthcare services to those who are uninsured and/or unable to pay for medical services.	Requirements Less: Receipts Net Appropriation FTE	\$ \$ \$	300,000 NR 	\$ \$_ \$	- - - -

Conference Report on the Base, Capital and Expansion Budget			FY 2021-22	FY 20) <u>22-23</u>
60 Health Center in Cleveland County Fund Code: 1169	Requirements	\$	5,000,000NR	\$	-
Provides a directed grant to Atrium Health to support the	Less: Receipts	\$	-	\$	
development of a Federally Qualified Health Center (FQHC) or FQHC look-alike in Cleveland County.	Net Appropriation FTE	\$	5,000,000	\$	-
61 Healthreach Community Clinic Fund Code: 1169	Requirements	\$	500,000 NR	\$	-
Provides a directed grant to Healthreach Community Clinic, a	Less: Receipts	\$	500,000	\$	<u> </u>
free clinic that provides health services in Iredell County.	Net Appropriation FTE	Φ	500,000	Þ	-
62 Local Start Dental, Inc. Fund Code: 1169	Requirements Less: Receipts	\$ \$	575,000 NR	\$ \$	-
Provides a directed grant to Local Start Dental, Inc., to be used for clinical services and to purchase supplies and dental equipment. Funds will support free and low-cost dental services in Durham, NC.	Net Appropriation FTE	٠.	575,000 -	\$	
63 Nash Health Care Foundation Fund Code: 1169	Requirements	\$	225,000 NR		-
Provides a directed grant to Nash Health Care Foundation for	Less: Receipts	\$	225 000	\$	<u>-</u>
its Community Paramedic Program.	Net Appropriation FTE	ι Φ	225,000	Ф	-
64 North Carolina Dental Society Foundation Fund Code: 1169	Requirements Less: Receipts	\$ \$	200,000 NR	\$	-
Provides a directed grant to the North Carolina Dental Society	Net Appropriation	٠.	200,000	\$ 	<u>-</u>
Foundation to support dental services and supplies for the Missions of Mercy dental clinics.	FTE		-	•	-
65 The Stedman-Wade Health Services, Inc. Fund Code: 1169	Requirements	\$ \$	500,000 NR	\$	-
Provides a directed grant to The Stedman-Wade Health	Less: Receipts Net Appropriation		500,000	\$	<u>-</u>
Services, Inc., a community health center in Cumberland County.	FTE		-	•	-
66 Surry Medical Ministries Clinic Fund Code: 1169	Requirements Less: Receipts	\$ \$	300,000 NR	\$ \$	-
Provides a directed grant to Surry Medical Ministries	Net Appropriation	٠.	300.000	\$	
Foundation, Inc., in Mount Airy, NC. Funds are to support continued operations and facilitate healthcare services to those who are uninsured and/or unable to pay for medical services.	FTE		-		-
67 Veterans Health Care Pilot Program Fund Code: 1169	Requirements	\$	400,000 NR		350,000NR
Provides funds to develop and implement a two-year pilot program in Cumberland County to provide health care and job training services to veterans.	Less: Receipts Net Appropriation FTE	\$	400,000	\$ \$	350,000
Office of Rural Health Revised Budget	Requirements	\$	53,170,608 \$	<u> </u>	35,836,464
	•	\$	14,411,964	:	9,502,820
	Less: Receipts	Ф	, ,		0,002,020
	Less: Receipts Net Appropriation		38,758,644		26,333,644
	·				
Reserves, Transfers, Prior Year Revenue and Adjustments	Net Appropriation FTE Requirements	\$	38,758,644 \$ 48.500 18,617,458 \$	i	26,333,644 48.500 18,617,458
	Net Appropriation FTE	\$	38,758,644 \$ 48.500	3	26,333,644 48.500

FTE

Со	nference Report on the Base, Capital and Expansion Budget		į	FY 2021-22	FY	2022-23
68	Information Technology Rates Fund Code: 1910	Requirements Less: Receipts	\$ \$	(1,652,116)R	\$ \$	(1,652,116)R
	Adjusts funding based on the FY 2021-22 approved Department of Information Technology rates. This amount reflects the net impact of the change in subscription rates and the change in service delivery rates.	Net Appropriation		(1,652,116)	\$ \$	(1,652,116)
69	Salary Reserve Adjustment Fund Code: 1910	Requirements Less: Receipts	\$ \$	(38,790)R	\$ \$	(38,790)R
	Adjusts the Central Management and Support salary reserve to restore funds that were transferred from OPERA on a temporary basis to the Department of Military and Veterans Affairs.	Net Appropriation FTE	_	(38,790)	\$	(38,790)
70	Competitive Grants/Nonprofit Organizations Fund Code: 1910	Requirements	\$	700,000NR		700,000NR
	Provides additional funding for competitive grants for nonprofit organizations. New grant funding of \$700,000 in each year of the biennium will be divided equally between North Carolina Senior Games, Inc.; Special Olympics North Carolina, Inc.; and Cross Trail Outfitters of North Carolina, Inc. The revised net appropriation for competitive grants for nonprofit organizations is \$11.4 million in each year of the biennium.	Less: Receipts Net Appropriation FTE	\$_ \$	700,000	\$	700,000
71	North Carolina Medical Society Fund Code: 1910	Requirements Less: Receipts	\$ \$	1,500,000NR	\$ \$	-
	Provides a directed grant to the North Carolina Medical Society. Funds are for the Foundation for Children with Neuroimmune Disorders to create a continuing medical education program for NC physicians for Pediatric Acuteonset Neuropsychiatric Syndrome (PANS) and Pediatric Autoimmune Neuropsychiatric Disorders Associated with Streptococcal Infections (PANDAS).	Net Appropriatio	· -	1,500,000	\$ \$	- - -
72	North Carolina Healthcare Quality Alliance, Inc. Fund Code: 1910	Requirements	\$	300,000NR		-
	Provides a directed grant to the North Carolina Healthcare Quality Alliance, Inc., a nonprofit in Durham, NC that promotes and facilitates the improvement of health care delivery across the State.	Less: Receipts Net Appropriation FTE	\$ \$	300,000	\$ \$	<u>-</u> - -
73	Meg's Smile Foundation, Inc. Fund Code: 1910	Requirements Less: Receipts	\$ \$	100,000NR	_	-
	Provides a directed grant to Meg's Smile Foundation, Inc., a nonprofit in Wake County that provides gifts and/or fun days to children affected by serious illnesses who are treated in North Carolina hospitals.	Net Appropriation	· —	100,000	\$ \$	- - -
74	Blue Ridge Hope Fund Code: 1910	Requirements	\$	90,000 NR	\$	-
	Provides a directed grant to Blue Ridge Hope, a nonprofit in Rutherford County that provides services related to health and wellness, including grief coaching, mental health counseling, and nutrition coaching, and supports social justice related initiatives.	Less: Receipts Net Appropriation FTE	\$_ \$	90,000	\$ \$	
75	Mt. Pleasant Community, Inc. Fund Code: 1910	Requirements	\$	10,000NR	\$	-
	Provides a directed grant to Mt. Pleasant Community, Inc., a community center in Nash County.	Less: Receipts Net Appropriation FTE	\$_ \$	10,000	\$ \$	<u>-</u> - -
		1 1L		-		-

Conference Report on the Base, Capital and Expansion Budge	:	FY 2021-22	<u>FY</u>	2022-23
76 SSBG - Office of the Secretary/Controller's Office Administration Fund Code: 1910	Requirements \$ Less: Receipts \$ Net Appropriation \$	504,873R 504,873R		504,873R 504,873R
Increases federal Social Services Block Grant (SSBG) funding to support legislative increases for receipt-supported positions and eligible operating expenses.		-	Ψ	-
77 SSBG - Department-wide Administration Fund Code: 1910	Requirements \$	57,377R		57,377R
Increases federal SSBG funding to support legislative	Less: Receipts \$	57,377R	_	57,377R
increases and fringe benefits department-wide.	Net Appropriation \$ FTE	-	\$	-
Reserves, Transfers, Prior Year Revenue and	Requirements \$	20,188,802	\$	18,188,802
Adjustments Revised Budget	Less: Receipts \$	7,898,663	\$	7,898,663
	Net Appropriation \$	12,290,139	\$	10,290,139
	FTE	-		-
Total Legislative Changes				
	Requirements \$	194,161,721	\$	125,772,302
	Less: Receipts \$	145,193,172	\$	88,429,039
	Net Appropriation \$	48,968,549	\$	37,343,263
	FTE	1.000		1.000
	Recurring \$	32,601,993	\$	35,269,596
	Nonrecurring \$	16,366,556	\$	2,073,667
	Net Appropriation \$	48,968,549	\$	37,343,263
	FTE	1.000		1.000
Revised Budget	FTE			1.000
Revised Requirements	FTE \$	429,345,578		361,027,599
Revised Requirements Revised Receipts	FTE \$	429,345,578 237,165,932	\$	361,027,599 180,445,000
Revised Requirements	FTE \$	429,345,578	\$	361,027,599

24410-Central Management - Special Fund

			FY 2021-22	FY 2022-23
Recommended Base Budget Requirements		\$	3,967,286 \$	3,967,286
Receipts		\$	3,967,289 \$	3,967,289
Net Appropriation from (Increase to) Fund Balance		\$	(3) \$	(3)
FTE		_	69.000	69.000
Legislative Changes				
Medicaid Management Information Systems Fund Code: 2413				
78 ITD Support of Medicaid Applications	Requirements	\$	5,400,000NR	\$ 5,000,000NI
Budgets the transfer of funds from the Medicaid	Less: Receipts	\$ _	5,400,000NR	•
Transformation Reserve and federal receipts for Information Technology Division (ITD) support of Medicaid applications		\$	- (\$ -
DIRM - IT NC FAST Fund Code: 2411				
79 NC FAST Child Welfare Case Management	Requirements	\$	34,776,428NR	\$ 36,476,430NI
Fund Code: 2411	Less: Receipts	\$	34,776,428NR	\$36,476,430NI
Budgets the transfer of funds from the Medicaid Transformation Reserve and federal receipts to augment an	Net Change	\$	- :	-
enhance the child welfare case management component of North Carolina Families Accessing Services through Technology (NC FAST) and to deploy the child welfare case management component statewide.	f		-	-
80 NC FAST Infrastructure Modernization	Requirements	\$	10,682,910NR	\$ 20,119,147NI
Fund Code: 2411	Less: Receipts	\$_	10,682,910NR	\$20,119,147NI
Budgets the transfer of funds from the Medicaid Transformation Reserve and federal receipts to address infrastructure requirements for 24 hours a day, 7 days a we access to NC FAST, including migration to a cloud-based solution.	Net Change FTE ek	\$	- ! -	- -
81 Technical Adjustment	Requirements	\$	- ;	\$ -
Fund Code: 2411	Less: Receipts	\$	(6).1	\$(3)R
Provides a technical adjustment to base budget receipts.	Net Change FTE	\$	3 5	\$ 3
Total Legislative Changes				
	Requirements	\$	50,859,338 \$	
	Less: Receipts	\$	50,859,335 \$	
	Net Change	\$	3 \$	3
Pavisad Pudma	FTE		-	
Revised Budget Revised Requirements		\$	54,826,624 \$	65,562,863
Revised Receipts		\$	54,826,624 \$	
Revised Net Appropriation from (Increase to) Fund Balance		\$	- \$	
Revised FTE			69.000	69.000
Fund Balance Availability Statement				
Estimated Beginning Fund Balance			157,184,651	157,184,651
Less: Net Appropriation from (Increase to) Fund Balance		\$	- \$	<u>-</u>
Estimated Year-End Fund Balance		\$	157,184,651 \$	157,184,651

Child Development and Early Education Budget Code 14420

Gana	ral Fund Rudge	54
Gene	ral Fund Budge	3 1
	FY 2021-22	FY 2022-23
Base Budget		
Requirements	\$807,780,318	\$807,780,318
Receipts	\$579,117,011	\$579,117,011
Net Appropriation	\$228,663,307	\$228,663,307
Legislative Changes		
Requirements	\$537,246,706	\$11,657,344
Receipts	\$523,244,186	(\$2,518,010
Net Appropriation	\$14,002,520	\$14,175,354
Revised Budget		
Requirements	\$1,345,027,024	\$819,437,662
Receipts	\$1,102,361,197	\$576,599,001
Net Appropriation	\$242,665,827	\$242,838,661
Ger	neral Fund FTE	
Base Budget	336.000	336.000
Legislative Changes	(4.000)	(4.000)
Revised Budget	332.000	332.000

Summary of General Fund Appropriations Fiscal Year 2021-22 2021 Legislative Session

	Development and Early Education		Paga Budgat		1	riolativa Chanca	•		Davised Budget	
	et Code 14420		Base Budget	NI - 4					Revised Budget	NI - 4
Fund Code		Requirements	Receipts	Net Appropriation	Requirements	Receipts	Net Appropriation	Requirements	Receipts	Net Appropriation
	Service Support	5,623,718	3,440,956	2,182,762	(500,100)	(500,100)	-	5,123,618	2,940,856	2,182,762
1151	Child Care - Regulation	16,957,113	16,956,610	503	-	-	-	16,957,113	16,956,610	503
1152	DHHS - Criminal Record Checks	2,696,698	1,944,663	752,035	-	-	-	2,696,698	1,944,663	752,035
1161	Child Care - Capacity Building	39,843,650	39,792,278	51,372	-	-	-	39,843,650	39,792,278	51,372
1162	Smart Start Child Care Related Activities	52,371,075	-	52,371,075	-	-	-	52,371,075	-	52,371,075
1271	Smart Start Family Support Activities	25,434,178	-	25,434,178	10,000,000	-	10,000,000	35,434,178	-	35,434,178
1272	Child Care - Rated License	2,870,615	2,870,615	-	-	-	-	2,870,615	2,870,615	
1330	Pre-Kindergarten Program	182,182,185	147,287,725	34,894,460	1,676,747	(23,253)	1,700,000	183,858,932	147,264,472	36,594,460
1380	Subsidized Child Care	402,833,692	359,064,970	43,768,722	484,591	484,591	-	403,318,283	359,549,561	43,768,722
1381	Smart Start Subsidized Child Care	71,073,270	7,392,654	63,680,616	-	-	-	71,073,270	7,392,654	63,680,616
14A0	Smart Start Health Related Activities	5,527,584	-	5,527,584	-	-	-	5,527,584	-	5,527,584
1910	Reserves and Transfers	-	-	-	504,985,789	502,777,789	2,208,000	504,985,789	502,777,789	2,208,000
1991	Indirect Reserve	366,540	366,540	-	-	-	-	366,540	366,540	
xxxx	State Fiscal Recovery Fund	-	-	-	20,505,159	20,505,159	-	20,505,159	20,505,159	
Reser	ve for Salaries and Benefits									
N/A	Compensation Increase Reserve	-	-	=	52,892	=	52,892	52,892	-	52,892
N/A	Unfunded Liability Solvency Reserve	-	-	=	-	=	-	-	-	
N/A	State Retirement Contributions	-	-	=	19,794	=	19,794	19,794	-	19,794
N/A	State Health Plan	-	-	_	21,834	_	21,834	21,834	-	21,834
Total		\$807,780,318	\$579,117,011	\$228,663,307	\$537,246,706	\$523,244,186	\$14,002,520	\$1,345,027,024	\$1,102,361,197	\$242,665,827

Child Development and Early Education

Summary of General Fund Appropriations Fiscal Year 2022-23 2021 Legislative Session

Child	Development and Early Education									
Budge	et Code 14420		Base Budget		Le	gislative Change	<u>s</u>		Revised Budget	
Fund				Net			Net			Net
Code	Fund Name	Requirements	Receipts	Appropriation	Requirements	Receipts	Appropriation	Requirements	Receipts	Appropriation
1110	Service Support	5,623,718	3,440,956	2,182,762	(500,100)	(500,100)	-	5,123,618	2,940,856	2,182,762
1151	Child Care - Regulation	16,957,113	16,956,610	503	-	-	-	16,957,113	16,956,610	503
1152	DHHS - Criminal Record Checks	2,696,698	1,944,663	752,035	-	-	-	2,696,698	1,944,663	752,035
1161	Child Care - Capacity Building	39,843,650	39,792,278	51,372	-	-	-	39,843,650	39,792,278	51,372
1162	Smart Start Child Care Related Activities	52,371,075	-	52,371,075	-	=	-	52,371,075	-	52,371,075
1271	Smart Start Family Support Activities	25,434,178	-	25,434,178	10,000,000	-	10,000,000	35,434,178	-	35,434,178
1272	Child Care - Rated License	2,870,615	2,870,615	-	_	-	-	2,870,615	2,870,615	-
1330	Pre-Kindergarten Program	182,182,185	147,287,725	34,894,460	3,476,747	(23,253)	3,500,000	185,658,932	147,264,472	38,394,460
1380	Subsidized Child Care	402,833,692	359,064,970	43,768,722	(1,999,892)	(1,999,892)	-	400,833,800	357,065,078	43,768,722
1381	Smart Start Subsidized Child Care	71,073,270	7,392,654	63,680,616	-	=	=	71,073,270	7,392,654	63,680,616
14A0	Smart Start Health Related Activities	5,527,584	-	5,527,584	-	=	-	5,527,584	-	5,527,584
1910	Reserves and Transfers	-	-	-	500,000	-	500,000	500,000	-	500,000
1991	Indirect Reserve	366,540	366,540	-	-	=	-	366,540	366,540	-
xxxx	State Fiscal Recovery Fund	-	-	-	-	-	-	-	-	-
Reser	ve for Salaries and Benefits									
N/A	Compensation Increase Reserve	-	-	-	105,784	-	105,784	105,784	-	105,784
N/A	Unfunded Liability Solvency Reserve	-	-	-	5,235	5,235	-	5,235	5,235	-
N/A	State Retirement Contributions	-	-	-	35,826	-	35,826	35,826	-	35,826
N/A	State Health Plan	-	-	-	33,744	-	33,744	33,744	-	33,744
Total		\$807,780,318	\$579,117,011	\$228,663,307	\$11,657,344	(\$2,518,010)	\$14,175,354	\$819,437,662	\$576,599,001	\$242,838,661

Child Development and Early Education

Summary of General Fund Total Requirements FTE Fiscal Year 2021-22 2021 Legislative Session

Cilia D	evelopment and Early Education				
Budget	Code 14420	Base	Legislative	<u>Changes</u>	Revised
Fund Code	Fund Name	Total Requirements	Net Appropriation	Receipts	Total Requirements
1110	Service Support	39.000	-	(4.000)	35.000
1151	Child Care - Regulation	219.000	-	-	219.000
1152	DHHS - Criminal Record Checks	20.000	-	-	20.000
1161	Child Care - Capacity Building	19.000	-	-	19.000
1162	Smart Start Child Care Related Activities	-	-	-	
1271	Smart Start Family Support Activities	-	-	-	
1272	Child Care - Rated License	-	-	-	
1330	Pre-Kindergarten Program	8.000	-	-	8.000
1380	Subsidized Child Care	31.000	-	-	31.000
1381	Smart Start Subsidized Child Care	-	-	-	
14A0	Smart Start Health Related Activities	-	-	-	
1910	Reserves and Transfers	-	-	-	
1991	Indirect Reserve	-	-	-	
XXXX	State Fiscal Recovery Fund	-	-	-	
Total F	TE	336.000	-	(4.000)	332.000

Summary of General Fund Total Requirements FTE Fiscal Year 2022-23 2021 Legislative Session

Cilia D	evelopment and Early Education				
Budget	Code 14420	Base	Legislative	<u>Changes</u>	Revised
Fund Code	Fund Name	Total Requirements	Net Appropriation	Receipts	Total Requirements
1110	Service Support	39.000	-	(4.000)	35.000
1151	Child Care - Regulation	219.000	-	-	219.000
1152	DHHS - Criminal Record Checks	20.000	-	-	20.000
1161	Child Care - Capacity Building	19.000	-	-	19.000
1162	Smart Start Child Care Related Activities	-	-	-	
1271	Smart Start Family Support Activities	-	-	-	
1272	Child Care - Rated License	-	-	-	
1330	Pre-Kindergarten Program	8.000	-	-	8.000
1380	Subsidized Child Care	31.000	-	-	31.000
1381	Smart Start Subsidized Child Care	-	-	-	
14A0	Smart Start Health Related Activities	-	-	-	
1910	Reserves and Transfers	-	-	-	
1991	Indirect Reserve	-	-	-	
XXXX	State Fiscal Recovery Fund	-	-	-	
Total F	TE	336.000	-	(4.000)	332.000

Conference Report on the Base, Capital and Expansion Budget

14420-Child Development and Early Education

Re	Recommended Base Budget			FY 2021-22	FY 2022-23		
Re	quirements		\$	807,780,318 \$		807,780,318	
Les	ss: Receipts		\$_	579,117,011 \$		579,117,011	
Ne	Appropriation	;	\$_	228,663,307 \$		228,663,307	
FT				336.000		336.000	
Le	gislative Changes						
Re	serve for Salaries and Benefits						
82	Compensation Increase Reserve	Requirements	\$	52,892R	\$	105,784R	
	Provides funding for an across-the-board salary increase of 2.5% in FY 2021-22, and an additional across-the-board salary	Less: Receipts	\$_	-	\$ _	- 405 704	
	increase of 2.5% in FY 2022-23.	Net Appropriation FTE	\$	52,892 -	\$	105,784 -	
83	State Retirement Contributions	Requirements	\$	9,324R	\$	20,612R	
	Increases the State's contribution for members of the			10,470NR		15,214NR	
	Teachers' and State Employees' Retirement System (TSERS) supported by the General Fund to fund the actuarially	Less: Receipts	\$_	<u>-</u>	\$ _	<u>-</u>	
	determined contribution and retiree medical premiums, and to provide one-time cost-of-living supplements to retirees of 2% in FY 2021-22 and 3% in FY 2022-23.	Net Appropriation FTE	\$	19,794 -	\$	35,826 -	
84	State Health Plan	Requirements	\$	21,834R	\$	33,744R	
	Provides additional funding to continue health benefit	Less: Receipts	\$		\$	-	
	coverage for enrolled active employees supported by the General Fund for the 2021-23 fiscal biennium.	Net Appropriation	\$	21,834	\$	33,744	
	General i unu ioi the 2021-23 iistai biennium.	FTE		-		-	
85	Unfunded Liability Solvency Reserve	Requirements	\$	-	\$	5,235NR	
	Allocates funds from the Unfunded Liability Solvency Reserve	Less: Receipts	\$_	<u>-</u>	\$	5,235NR	
	to pay additional contributions to the Teachers' and State Employees' Retirement System and Retiree Health Benefit Fund.	Net Appropriation \$	\$	-	\$	-	
Sta	te Fiscal Recovery Fund	Requirements	\$	- \$			
Fu	nd Code: xxxx	Less: Receipts	\$	- \$		<u>-</u>	
		Net Appropriation	\$	- \$		-	
		FTE		-		=	
86	State Fiscal Recovery Fund - Premium Pay Bonuses Fund Code: xxxx	Requirements	\$	505,159NR	\$	-	
	Provides a \$1,000 bonus for full-time State employees and	Less: Receipts	\$_	505,159NR	\$	-	
	local education employees, regardless of funding source. Also provides an additional \$500 bonus to employees in at least one of the following employee groups: 1) Employees with an annual salary of less than \$75,000, 2) Law enforcement officers, 3) Employees in the Department of	Net Appropriation FTE	\$	- -	\$	-	
	Public Safety, Division of Adult Correction and Juvenile Justice, with job duties requiring frequent in-person contact, or 4) Employees of the Department of Health and Human Services in a position at a 24-hour residential or treatment facility.						

Со	nference Report on the Base, Capital and Expansion Budget			FY 2021-22	<u>F</u>	<u>/ 2022-23</u>
87	Start-up and Capital Grants Fund Code: xxxx Provides funds from the State Fiscal Recovery Fund for start- up and capital grants to NC Pre-K classrooms and child care centers across the State.	Requirements Less: Receipts Net Appropriation FTE	\$ \$_ \$	20,000,000 N 20,000,000 N - -		- - - -
Sta	ate Fiscal Recovery Fund Revised Budget	Requirements Less: Receipts Net Appropriation	\$ \$	20,505,159 20,505,159 0	\$ \$	- -
		FTE		-		-
	rvice Support nd Code: 1110	Requirements Less: Receipts Net Appropriation	\$ \$	5,623,718 3,440,956 2,182,762	\$ \$	5,623,718 3,440,956 2,182,762
		FTE	_	39.000	_	39.000
88	CCDF - Administrative Expenses Fund Code: 1110 Adjusts federal Child Care and Development Fund (CCDF) block grant funding for administrative expenses, including direct deposit for child care payments, and moves 4 technology support positions to Central Management and Support. Total CCDF block grant funding for this purpose is \$9.7 million in each year of the biennium.	Requirements Less: Receipts Net Appropriation FTE	\$ \$_ \$	(500,100) R (500,100) R (500,100) R - (4.000)		(500,100) R (500,100) R - (4.000)
Se	rvice Support Revised Budget	Requirements Less: Receipts	\$	5,123,618 2,940,856	\$	5,123,618 2,940,856
		Net Appropriation	\$	2,182,762	\$	2,182,762
	ild Care - Regulation nd Code: 1151	Requirements Less: Receipts Net Appropriation FTE	\$	35.000 16,957,113 16,956,610 503 219.000	\$ \$	35.000 16,957,113 16,956,610 503 219.000
89	No direct change	Requirements Less: Receipts Net Appropriation FTE	\$ \$_ \$		\$ \$_ \$	- - - -
Ch	ild Care - Regulation Revised Budget	Requirements Less: Receipts Net Appropriation	\$ \$	16,957,113 16,956,610 503	\$ \$	16,957,113 16,956,610 503
		FTE		219.000		219.000
	HS Criminal Records Checks nd Code: 1152	Requirements Less: Receipts	\$	2,696,698 1,944,663	\$	2,696,698 1,944,663
		Net Appropriation	\$	752,035	\$	752,035
		FTE	_	20.000	_	20.000

Conference Report on the Base, Capital and Expansion Budget		FY 2021-22	<u>F`</u>	Y 2022-23
90 No direct change	Requirements	\$ -	\$	-
	Less: Receipts	\$	\$_	
	Net Appropriation	\$ -	\$	-
	FTE	-		-
DHHS Criminal Records Checks Revised Budget	Requirements	\$ 2,696,698	\$	2,696,698
	Less: Receipts	\$ 1,944,663	\$	1,944,663
	Net Appropriation	\$ 752,035	\$	752,035
	FTE	20.000		20.000
Child Care - Capacity Building	Requirements	\$ 39,843,650	\$	39,843,650
Fund Code: 1161	Less: Receipts	\$ 39,792,278	\$	39,792,278
	Net Appropriation	\$ 51,372	\$	51,372
	FTE	19.000		19.000
91 No direct change	Requirements	\$ -	\$	-
	Less: Receipts	\$	\$_	<u>-</u>
	Net Appropriation	-	\$	-
	FTE	-		-
Child Care - Capacity Building Revised Budget	Requirements	\$ 39,843,650	\$	39,843,650
	Less: Receipts	\$ 39,792,278	\$	39,792,278
	Net Appropriation	\$ 51,372	\$	51,372
	FTE	19.000		19.000
Smart Start	Requirements	\$ 154,406,107	\$	154,406,107
Fund Code: 1162, 1271, 1381, 14A0	Less: Receipts	\$ 7,392,654	\$	7,392,654
	Net Appropriation	\$ 147,013,453	\$	147,013,453
	FTE	-		-
92 Smart Start	Requirements	\$ 10,000,000	R \$	10,000,000R
Fund Code: 1271	Less: Receipts	\$	\$_	
Provides additional funding for Smart Start.	Net Appropriation	\$ 10,000,000	\$	10,000,000
	FTE	-		-
Smart Start Revised Budget	Requirements	\$ 164,406,107	\$	164,406,107
	Less: Receipts	\$ 7,392,654	\$	7,392,654
	Net Appropriation	\$ 157,013,453	\$	157,013,453
	FTE	-		-
Child Care- Rated License	Requirements	\$ 2,870,615	\$	2,870,615
Fund Code: 1272	Less: Receipts	\$ 2,870,615	\$	2,870,615
	Net Appropriation	\$ 0	\$	0
	FTE	-		-
93 No direct change	Requirements	\$ -	\$	-
		\$	\$_	<u> </u>
	Net Appropriation	\$ <u> </u>	\$	
	FTE	-		-

Co	nference Report on the Base, Capital and Expansion Budget		FY 2021-22	<u> </u>	FY 2022-23
Chi	ld Care- Rated License Revised Budget	Requirements	\$ 2,870,615	\$	2,870,615
		Less: Receipts	\$ 2,870,615	\$	2,870,615
		Net Appropriation	\$ 0	\$	0
		FTE	-		-
	-Kindergarten Program	Requirements	\$ 182,182,185	\$	182,182,185
Fur	nd Code: 1330	Less: Receipts	\$ 147,287,725	\$	147,287,725
		Net Appropriation	\$ 34,894,460	\$	34,894,460
		FTE	8.000		8.000
94	NC Pre-K Child Care Center Rate Increase	Requirements	\$ 1,700,000 R	\$	3,500,0001
	Fund Code: 1330	Less: Receipts	\$ 	\$; <u> </u>
	Provides funding to increase NC Pre-K rates for child care centers by 2% in FY 2021-22 and by an additional 2% in FY 2022-23.	Net Appropriation FTE	\$ 1,700,000	\$	3,500,000
95	Technical Correction - NC Education Lottery Receipts	Requirements	\$ (23,253)R	\$	(23,253)
	Fund Code: 1330	Less: Receipts	\$ (23,253) R	\$	(23,253)
	Corrects an adjustment included in the base budget for receipts budgeted to the NC Pre-K program from the	Net Appropriation	\$ -	\$	-
	Education Lottery Fund. The total amount of receipts transferred from the Education Lottery Fund to the NC Pre-K program is \$78,252,110 in each year of the biennium.	FTE	-		-
Pre	-Kindergarten Program Revised Budget	Requirements	\$ 183,858,932	\$	185,658,932
		Less: Receipts	\$ 147,264,472	\$	147,264,472
		Net Appropriation	\$ 36,594,460	\$	38,394,460
		FTE	8.000		8.000
	osidized Child Care	Requirements	\$ 402,833,692	\$	402,833,692
Fur	nd Code: 1380	Less: Receipts	\$ 359,064,970	\$	359,064,970
		Net Appropriation	\$ 43,768,722	\$	43,768,722
		FTE	31.000		31.000
96	TANF Contingency Funds - Child Care Subsidy	Requirements	\$ 2,350,520R	\$	-
	Fund Code: 1380	Less: Receipts	\$ 2,350,520R	\$;
	Adjusts federal Temporary Assistance for Needy Families (TANF) Emergency Contingency Funds for the Child Care Subsidy program due to increased availability. Total TANF Contingency block grant funding for this purpose is \$35.8 million in FY 2021-22 and \$33.4M in FY 2022-23.	Net Appropriation FTE	\$ -	\$;
97	CCDF - Child Care Subsidy	Requirements	\$ 1,542,325 R	\$	1,408,3621
	Fund Code: 1380	Less: Receipts	\$ 1,542,325 _R	\$	1,408,362
	Adjusts federal CCDF block grant funding for child care services through the Child Care Subsidy program due to	Net Appropriation FTE	\$ -	\$; - -
	increased availability. Total CCDF block grant funding for this purpose is \$241.0 million in FY 2021-22 and \$240.9 million in FY 2022-23.	FIL			
98	increased availability. Total CCDF block grant funding for this purpose is \$241.0 million in FY 2021-22 and \$240.9 million in FY 2022-23. CCDF - Quality and Availability Initiatives	Requirements	\$ (3,408,254)R	: \$	3 ,408,254)
98	increased availability. Total CCDF block grant funding for this purpose is \$241.0 million in FY 2021-22 and \$240.9 million in FY 2022-23.		\$ (3,408,254)R (3,408,254)R		(3,408,254) (3,408,254)

Conference Report on the Base, Capital and Expansion Budget		E	Y 2021-22	<u>FY</u>	<u>′ 2022-23</u>
Subsidized Child Care Revised Budget	Requirements	\$	403,318,283	\$	400,833,800
	Less: Receipts	\$	359,549,561	\$	357,065,078
	Net Appropriation	\$	43,768,722	\$	43,768,722
	FTE		31.000		31.000
Reserves and Transfers	Requirements	\$	-	\$	-
Fund Code: 1910	Less: Receipts	\$	-	\$	<u>-</u>
	Net Appropriation	\$	-	\$	-
	FTE		-		-
99 Ready for School, Ready for Life Fund Code: 1910	Requirements	\$ \$	1,208,0001	IR \$	-
Provides a directed grant to Ready for School, Ready for Life,	Less: Receipts Net Appropriation	_	1,208,000	-\$_ \$	<u>-</u>
a nonprofit in Guilford County that provides children and their families with resources for healthy development.	FTE	•	-	•	-
100 Child Development Center Fund Code: 1910	Requirements	\$	500,000	IR\$	-
	Less: Receipts	\$		\$_	<u>-</u>
Provides a directed grant to Child Development Center, Inc., a nonprofit in New Hanover County that provides services to preschool age children with special needs.	Net Appropriation FTE	\$	500,000	\$	-
101 Reach Out and Read	Requirements	\$	500,000	IR\$	500,000N
Fund Code: 1910	Less: Receipts	\$	_	\$_	<u>-</u>
Provides a directed grant to Reach Out and Read, a nonprofit that works with pediatricians to provide books to children.	Net Appropriation FTE	\$	500,000	\$	500,000
102 CCDF - American Rescue Plan Act Fund Code: 1910	Requirements	\$	502,777,7891	IR\$	-
Budgets supplemental CCDF block grant funds provided by	Less: Receipts	\$	502,777,789	_	-
the American Rescue Plan Act.	Net Appropriation FTE	\$	-	\$	-
Reserves and Transfers Revised Budget	Requirements	\$	504,985,789	\$	500,000
	Less: Receipts	\$	502,777,789	\$	<u>-</u>
	Net Appropriation	\$	2,208,000	\$	500,000
	FTE		-		-
Indirect Reserve	Requirements	\$	366,540	\$	366,540
Fund Code: 1991	Less: Receipts	\$	366,540	\$	366,540
	Net Appropriation	\$	0	\$	0
	FTE		-		-
103 No direct change	Requirements	\$	-	\$	-
	Less: Receipts	\$	-	\$_	
	Net Appropriation FTE	\$	-	\$	-
Indirect Reserve Revised Budget	Requirements	\$	366,540	\$	366,540
-	Less: Receipts	\$	366,540	\$	366,540
	Net Appropriation		0	\$	0

Total Legislative Changes			
	Requirements \$	537,246,706	\$ 11,657,344
	Less: Receipts \$	523,244,186	\$ (2,518,010)
	Net Appropriation \$	14,002,520	\$ 14,175,354
	FTE	(4.000)	(4.000)
	Recurring \$	11,784,050	\$ 13,660,140
	Nonrecurring \$	2,218,470	\$ 515,214
	Net Appropriation \$	14,002,520	\$ 14,175,354
	FTE	(4.000)	(4.000)
Revised Budget			
Revised Requirements	\$	1,345,027,024	\$ 819,437,662
Revised Receipts	\$	1,102,361,197	\$ 576,599,001
Revised Net Appropriation	\$	242,665,827	\$ 242,838,661
Revised FTE		332.000	332.000

Health Benefits Budget Code 14445

	General	Fund	Budo	iet
--	---------	------	------	-----

	FY 2021-22	FY 2022-23					
Base Budget							
Requirements	\$14,864,863,270	\$14,864,874,323					
Receipts	\$10,941,685,770	\$10,941,688,914					
Net Appropriation	\$3,923,177,500	\$3,923,185,409					
Legislative Changes	Legislative Changes						
Requirements	\$5,238,986,988	\$3,955,876,163					
Receipts	\$5,184,828,193	\$3,354,145,305					
Net Appropriation	\$54,158,795	\$601,730,858					
Revised Budget							
Requirements	\$20,103,850,258	\$18,820,750,486					
Receipts	\$16,126,513,963	\$14,295,834,219					
Net Appropriation	\$3,977,336,295	\$4,524,916,267					

General Fund FTE

Base Budget	469.000	469.000
Legislative Changes	-	-
Revised Budget	469.000	469.000

Health Benefits C 38

Summary of General Fund Appropriations Fiscal Year 2021-22 2021 Legislative Session

Health	n Benefits									
Budge	et Code 14445		Base Budget		<u>Le</u>	gislative Change	<u>s</u>		Revised Budget	
Fund				Net			Net			Net
Code	Fund Name	Requirements	Receipts	Appropriation	Requirements	Receipts	Appropriation	Requirements	Receipts	Appropriation
1101	Medical Assistance Administration	161,947,389	114,298,362	47,649,027	(77,612)	(1,638,806)	1,561,194	161,869,777	112,659,556	49,210,221
1103	Health Information Technology	29,281,494	28,753,619	527,875	-	-	-	29,281,494	28,753,619	527,875
1310	Medical Assistance Payments	13,025,671,735	8,732,278,851	4,293,392,884	1,124,549,080	1,114,235,000	10,314,080	14,150,220,815	9,846,513,851	4,303,706,964
1311	Community Care North Carolina	214,509,663	146,251,532	68,258,131	-	-	<u>-</u>	214,509,663	146,251,532	68,258,131
1320	Medical Assistance Cost Settlements	301,798,914	277,539,891	24,259,023	-	-	-	301,798,914	277,539,891	24,259,023
1330	Payment Adjustments	(63,621,846)	(44,471,369)	(19,150,477)	-	-		(63,621,846)	(44,471,369)	(19,150,477)
1331	Rebates	(1,310,122,748)	(886,067,314)	(424,055,434)	-	-	-	(1,310,122,748)	(886,067,314)	(424,055,434)
1337	Supplemental Hospital Payments	2,296,728,756	2,411,380,438	(114,651,682)	-	-	_	2,296,728,756	2,411,380,438	(114,651,682)
1360	Health Choice Claims Payments	203,909,885	158,615,239	45,294,646	-	-	_	203,909,885	158,615,239	45,294,646
1361	Community Care North Carolina	7,699,041	5,917,190	1,781,851	-	-	_	7,699,041	5,917,190	1,781,851
1363	Health Choice Cost Settlements	(2,647,470)	(2,630,578)	(16,892)	-	-	-	(2,647,470)	(2,630,578)	(16,892)
1364	Health Choice Payment Adjustments	(232,847)	(165,468)	(67,379)	-	-	-	(232,847)	(165,468)	(67,379)
1365	Health Choice Rebate	(461,183)	(417,110)	(44,073)	-	-	-	(461,183)	(417,110)	(44,073)
1991	Federal Indirect Reserve	402,487	402,487	-	-	-	-	402,487	402,487	-
XXXX	State Fiscal Recovery Fund	-	-	-	133,750,221	133,750,221	-	133,750,221	133,750,221	-
Division	onwide									
N/A	Transformation Projects and Programs	-	-	-	424,240,516	424,240,516	-	424,240,516	424,240,516	-
N/A	Parents of Children in Foster Care	-	-	-	26,950,000	18,820,000	8,130,000	26,950,000	18,820,000	8,130,000
N/A	Medicaid Services in Charter Schools	-	-	-	5,551,590	5,551,590	-	5,551,590	5,551,590	-
N/A	Medicaid and NC Health Choice Rebase	-	-	-	3,485,090,914	3,451,712,672	33,378,242	3,485,090,914	3,451,712,672	33,378,242
N/A	Extension of Postpartum Benefits	-	=	-	38,157,000	38,157,000	-	38,157,000	38,157,000	-
Reser	ve for Salaries and Benefits									
N/A	Unfunded Liability Solvency Reserve	-	=	-	-	-	-	-	-	-
N/A	State Retirement Contributions	-		-	172,988		172,988	172,988	-	172,988
N/A	State Health Plan	-	-	-	140,048	-	140,048	140,048	-	140,048
N/A	Compensation Increase Reserve	-	-	-	462,243	-	462,243	462,243	-	462,243
Total		\$14,864,863,270	\$10,941,685,770	\$3,923,177,500	\$5,238,986,988	\$5,184,828,193	\$54,158,795	\$20,103,850,258	\$16,126,513,963	\$3,977,336,295

Summary of General Fund Appropriations Fiscal Year 2022-23 2021 Legislative Session

Health	n Benefits									
Budge	et Code 14445	5 <u>Base Budget</u> <u>Legislative Changes</u>			<u>s</u>		Revised Budget			
Fund				Net			Net			Net
Code	Fund Name	Requirements	Receipts	Appropriation	Requirements	Receipts	Appropriation	Requirements	Receipts	Appropriation
1101	Medical Assistance Administration	161,958,442	114,301,506	47,656,936	(77,612)	(2,688,806)	2,611,194	161,880,830	111,612,700	50,268,130
1103	Health Information Technology	29,281,494	28,753,619	527,875	-	-	-	29,281,494	28,753,619	527,875
1310	Medical Assistance Payments	13,025,671,735	8,732,278,851	4,293,392,884	632,761,707	615,647,627	17,114,080	13,658,433,442	9,347,926,478	4,310,506,964
1311	Community Care North Carolina	214,509,663	146,251,532	68,258,131	-	-	-	214,509,663	146,251,532	68,258,131
1320	Medical Assistance Cost Settlements	301,798,914	277,539,891	24,259,023	-	-	-	301,798,914	277,539,891	24,259,023
1330	Payment Adjustments	(63,621,846)	(44,471,369)	(19,150,477)	-	-	-	(63,621,846)	(44,471,369)	(19,150,477)
1331	Rebates	(1,310,122,748)	(886,067,314)	(424,055,434)	-	-	-	(1,310,122,748)	(886,067,314)	(424,055,434)
1337	Supplemental Hospital Payments	2,296,728,756	2,411,380,438	(114,651,682)	-	-	-	2,296,728,756	2,411,380,438	(114,651,682)
1360	Health Choice Claims Payments	203,909,885	158,615,239	45,294,646	-	-	-	203,909,885	158,615,239	45,294,646
1361	Community Care North Carolina	7,699,041	5,917,190	1,781,851	-	-	-	7,699,041	5,917,190	1,781,851
1363	Health Choice Cost Settlements	(2,647,470)	(2,630,578)	(16,892)	-	-	-	(2,647,470)	(2,630,578)	(16,892)
1364	Health Choice Payment Adjustments	(232,847)	(165,468)	(67,379)	-	-	-	(232,847)	(165,468)	(67,379)
1365	Health Choice Rebate	(461,183)	(417,110)	(44,073)	-	-	-	(461,183)	(417,110)	(44,073)
1991	Federal Indirect Reserve	402,487	402,487	-	-	-	-	402,487	402,487	-
XXXX	State Fiscal Recovery Fund	-	-	-	-	-	-	-	-	=
Divisi	onwide									
N/A	Transformation Projects and Programs	-	=	=	374,204,806	374,204,806	-	374,204,806	374,204,806	-
N/A	Parents of Children in Foster Care	-	-	-	55,600,000	37,600,000	18,000,000	55,600,000	37,600,000	18,000,000
N/A	Medicaid Services in Charter Schools	-	-	-	9,596,000	9,596,000	-	9,596,000	9,596,000	=
N/A	Medicaid and NC Health Choice Rebase	-	-	-	2,725,211,495	2,162,659,929	562,551,566	2,725,211,495	2,162,659,929	562,551,566
N/A	Extension of Postpartum Benefits	-	-	-	157,080,000	157,080,000	-	157,080,000	157,080,000	=
Reser	ve for Salaries and Benefits									
N/A	Unfunded Liability Solvency Reserve	-	-	-	45,749	45,749	-	45,749	45,749	-
N/A	State Retirement Contributions	-	-	-	313,094	-	313,094	313,094	-	313,094
N/A	State Health Plan	-	-	-	216,438	-	216,438	216,438	-	216,438
N/A	Compensation Increase Reserve	-	-	-	924,486	-	924,486	924,486	-	924,486
Total		\$14,864,874,323	\$10,941,688,914	\$3,923,185,409	\$3,955,876,163	\$3,354,145,305	\$601,730,858	\$18,820,750,486	\$14,295,834,219	\$4,524,916,267

Summary of General Fund Total Requirements FTE Fiscal Year 2021-22 2021 Legislative Session

Health	Benefits							
Budget	Code 14445	Base	Legislative	Legislative Changes				
Fund Code	Fund Name	Total Requirements	Net Appropriation	Receipts	Total Requirements			
1101	Medical Assistance Administration	458.000	-	-	458.000			
1103	Health Information Technology	11.000	-	-	11.000			
1310	Medical Assistance Payments	-	-	-				
1311	Community Care North Carolina	-	-	-				
1320	Medical Assistance Cost Settlements	-	-	-				
1330	Payment Adjustments	-	-	-				
1331	Rebates	-	-	-				
1337	Supplemental Hospital Payments	-	-	-				
1360	Health Choice Claims Payments	-	-	-				
1361	Community Care North Carolina	-	-	-				
1363	Health Choice Cost Settlements	-	-	-				
1364	Health Choice Payment Adjustments	-	-	-				
1365	Health Choice Rebate	-	-	-				
1991	Federal Indirect Reserve	-	-	-				
XXXX	State Fiscal Recovery Fund	-	-	-				
Total F	TE	469.000	-		469.000			

Summary of General Fund Total Requirements FTE Fiscal Year 2022-23 2021 Legislative Session

Health	Benefits							
Budget	Code 14445	Base	Legislative	Legislative Changes				
Fund Code	Fund Name	Total Requirements	Net Appropriation	Receipts	Total Requirements			
1101	Medical Assistance Administration	458.000	-	-	458.000			
1103	Health Information Technology	11.000	-	-	11.000			
1310	Medical Assistance Payments	-	-	-				
1311	Community Care North Carolina	-	-	-				
1320	Medical Assistance Cost Settlements	-	-	-				
1330	Payment Adjustments	-	-	-				
1331	Rebates	-	-	-				
1337	Supplemental Hospital Payments	-	-	-				
1360	Health Choice Claims Payments	-	-	-				
1361	Community Care North Carolina	-	-	-				
1363	Health Choice Cost Settlements	-	-	-				
1364	Health Choice Payment Adjustments	-	-	-				
1365	Health Choice Rebate	-	-	-				
1991	Federal Indirect Reserve	-	-	-				
XXXX	State Fiscal Recovery Fund	-	-	-				
Total F	TE	469.000	-		469.000			

Recommended Base Budget			FY 2021-22	E	Y 2022-23
Requirements		\$	14,864,863,270 \$		14,864,874,323
Less: Receipts		\$_	10,941,685,770 \$		10,941,688,914
Net Appropriation		\$	3,923,177,500 \$		3,923,185,409
FTE		_	469.000		469.000
Legislative Changes					
Reserve for Salaries and Benefits					
104 Compensation Increase Reserve	Requirements	\$	462,243R	\$	924,486R
Provides funding for an across-the-board salary increase of	Less: Receipts	\$	-	\$	-
2.5% in FY 2021-22, and an additional across-the-board salary increase of 2.5% in FY 2022-23.	Net Appropriation	1 \$	462,243	\$	924,486
105 State Retirement Contributions	Requirements	\$	81,490R	\$	180,136R
Increases the State's contribution for members of the	Requirements	٧	91,498NR	Ψ	132,958NF
Teachers' and State Employees' Retirement System (TSERS)	Less: Receipts	\$_	<u>-</u>	\$_	<u>-</u>
supported by the General Fund to fund the actuarially determined contribution and retiree medical premiums, and to provide one-time cost-of-living supplements to retirees of 2% in FY 2021-22 and 3% in FY 2022-23.	Net Appropriation FTE	1 \$ ¯	172,988	\$	313,094
106 State Health Plan	Requirements	\$	140,048R	\$	216,438R
Provides additional funding to continue health benefit	Less: Receipts	\$	-	\$	-
coverage for enrolled active employees supported by the General Fund for the 2021-23 fiscal biennium.	Net Appropriation	*	140,048	\$	216,438
107 Unfunded Liability Solvency Reserve	Requirements	\$	_	\$	45,749NF
Allocates funds from the Unfunded Liability Solvency Reserve	Less: Receipts	\$	- -	\$	45,749NF
to pay additional contributions to the Teachers' and State Employees' Retirement System and Retiree Health Benefit Fund.	Net Appropriation	• -	-	\$	-
State Fiscal Recovery Fund	Requirements	\$	- \$		
Fund Code: xxxx	Less: Receipts	\$	- \$		-
	Net Appropriation	ֆ	- \$		_
	FTE		-		-
108 State Fiscal Recovery Fund - Premium Pay Bonuses	Requirements	\$	750,221NR	\$	-
Fund Code: xxxx	Less: Receipts	\$	750,221 NR		-
Provides a \$1,000 bonus for full-time State employees and local education employees, regardless of funding source. Also provides an additional \$500 bonus to employees in at least one of the following employee groups: 1) Employees with an annual salary of less than \$75,000, 2) Law enforcement officers, 3) Employees in the Department of Public Safety, Division of Adult Correction and Juvenile Justice, with job duties requiring frequent in-person contact, or 4) Employees of the Department of Health and Human Services in a position at a 24-hour residential or treatment facility.	Net Appropriation FTE	า \$ ¯	<u>-</u>	\$	<u>-</u>

Conference Report on the Base, Capital and Expansion Budget		FY 2021-22	FY 2022-23
109 State Fiscal Recovery Fund - Premium Pay Bonuses Fund Code: xxxx	Requirements \$	133,000,000 NR	-
Provides a \$2,000 bonus for eligible direct care workers	Less: Receipts \$	133,000,000 NR	: \$ <u>-</u>
employed by eligible providers enrolled in the Medicaid or NC Health Choice program.	Net Appropriation \$ FTE	-	\$ - -
State Fiscal Recovery Fund Revised Budget	Requirements \$	133,750,221	\$ -
	Less: Receipts \$	133,750,221	\$ <u>-</u>
	Net Appropriation \$	0 :	\$ <u>-</u>
	FTE	-	-
Medical Assistance Administration	Requirements \$	161,947,389	\$ 161,958,442
Fund Code: 1101	Less: Receipts \$	114,298,362	\$ 114,301,506
	Net Appropriation \$	47,649,027	\$ 47,656,936
	FTE	458.000	458.000
10 Base Budget Correction	Requirements \$	(77,612)R	\$ (77,612)R
Fund Code: 1101	Less: Receipts \$	(38,806)R	\$ (38,806)R
Eliminates increases included in the base budget for phone services, postage, and car rentals. Base budget increases for these purposes are not allowed by the State Budget Act (G.S. 143C-1.1(d)(1c)).	Net Appropriation \$ FTE	(38,806)	\$ (38,806)
111 Suspension of Provider Enrollment Fee Fund Code: 1101	Requirements \$	-	\$ -
	Less: Receipts \$	(1,600,000)NR	(2,650,000) NF
Provides funds to backfill lost fee revenue from a temporary suspension of the State's provider enrollment fee.	Net Appropriation \$ FTE	1,600,000	\$ 2,650,000
Medical Assistance Administration Revised Budget	Requirements \$	161,869,777	\$ 161,880,830
	Less: Receipts \$	112,659,556	\$ 111,612,700
	Net Appropriation \$	49,210,221	\$ 50,268,130
	FTE	458.000	458.000
Health Information Technology	Requirements \$	29,281,494	\$ 29,281,494
Fund Code: 1103	Less: Receipts \$	28,753,619	\$ 28,753,619
	Net Appropriation \$	527,875	\$ 527,875
	FTE	11.000	11.000
112 No direct change	Requirements \$	-	\$ -
	Less: Receipts \$	<u>-</u>	\$ <u> </u>
	Net Appropriation \$	-	\$
	FTE	-	-
Health Information Technology Revised Budget	Requirements \$	29,281,494	\$ 29,281,494
	Less: Receipts \$	28,753,619	\$ 28,753,619
	Net Appropriation \$	527,875	\$ 527,875
	FTE	11.000	11.000
Medical Assistance Payments	Requirements \$	13,025,671,735	\$ 13,025,671,735
Fund Code: 1310	Less: Receipts \$	8,732,278,851	\$ 8,732,278,851
	Net Appropriation \$	4,293,392,884	\$ 4,293,392,884
	FTE		

Conference Report on the Base, Capital and Expansion Budget			FY 2021-22	FΥ	2022-23
113 State Savings on Medicaid Home and Community-Based Services Fund Code: 1310	Requirements Less: Receipts	\$ \$_	- 274,800,000NR	\$ \$_	<u>-</u>
Recognizes additional federal receipts from the 10 percentage point increase in federal match for qualifying Medicaid home and community-based services (HBCS) authorized by the federal American Rescue Plan Act. The projected receipts represent the additional match on HCBS spending projected for April 1, 2021 through March 31, 2022.	Net Appropriation FTE	\$	(274,800,000)	\$	-
114 Transfer to HCBS Special Fund Fund Code: 1310	Requirements Less: Receipts	\$ \$	274,800,000NR	\$ \$	-
Transfers General Fund savings from the additional federal match for HCBS to a new HCBS Fund. The amount transferred represents projected savings from the enhanced match for services provided between April 1, 2021 and March 31, 2022 and must be used to strengthen, enhance, and expand Medicaid HCBS programs.	Net Appropriation FTE		274,800,000	\$	<u>-</u> -
115 Additional Innovations Waiver Slots	Requirements	\$	16,000,000R	\$	80,000,000R
Fund Code: 1310 Provides funding for an additional 1,000 individuals with	Less: Receipts	\$	10,824,000 R 5,176,000 NR	\$	54,120,000R 25,880,000NR
intellectual and developmental disabilities to access services through the State's Medicaid Innovations waiver: 400 new slots effective no later than March 1, 2022 and 600 additional slots effective no later than July 1, 2022. The State share of costs, \$3.9 million in FY 2021-22 and \$25.9 million in FY 2022-23, will be paid from the HCBS Fund.	Net Appropriation FTE	\$	- - -	\$	
116 Additional Slots for Community Alternatives Program for	Requirements	\$	2,317,000R	\$	3,085,467R
Disabled Adults Fund Code: 1310	Less: Receipts	\$	1,567,000 R	\$	2,085,467R
Provides funding for at least 114 additional slots in the Community Alternatives Program for Disabled Adults (CAP/DA) Medicaid waiver, effective no later than June 30, 2022. The program provides individualized home and community-based services for medically fragile adults at risk of institutionalization. The State share of funding, \$500,000 in FY 2021-22 and \$1.0 million in FY 2022-23, will be transferred from the HCBS Fund.	Net Appropriation FTE	• \$ •	750,000 NR - -	\$	1,000,000NR - -
117 Additional Slots for Medicaid Home and Community-	Requirements	\$	20,000,000R	\$	20,000,000R
Based Waiver Programs Fund Code: 1310	Less: Receipts	\$	13,530,000 R 6,470,000 NR		13,514,000R 6,486,000NR
Provides funding to add more slots to any of the following	Net Appropriation	- \$	6,470,000 NR	\$	6,486,000 NR
Medicaid waiver programs as determined by the Division of Health Benefits: Innovations, community alternatives programs, and Traumatic Brain Injury. The State share of funding, \$4.3 million in FY 2021-22 and \$6.5 million in FY 2022-23, will be paid from the HCBS Fund.	FTE		-		-
118 HCBS Direct Care Worker Wages	Requirements	\$	157,500,000R	\$	210,000,000R
Fund Code: 1310 Provides funding to increase Medicaid reimbursement rates to	Less: Receipts	\$	106,549,000 R	\$	141,892,000R
HCBS providers for the purpose of increasing direct care worker wages. The State share of funding, \$33.9 million in FY 2021-22 and \$68.1 million in FY 2022-23, will be transferred from the HCBS Fund.	Net Appropriation FTE	• •	50,951,000NR - - -	\$	68,108,000NR - -
119 Medicaid Rate for Private Duty Nursing	Requirements	\$	12,900,000R	\$	27,480,000R
Fund Code: 1310 Increases the Medicaid reimbursement rate for private duty	Less: Receipts	\$	8,727,000R	\$	18,568,000R
nursing services to \$11.25 per 15 minutes (\$45/hour). The State share of funding, \$3.1 million in FY 2021-22 and \$8.9 million in FY 2022-23, will be transferred from the HCBS Fund.	Net Appropriation FTE	\$	4,173,000 NR - -	\$	8,912,000NR - -

Conference Report on the Base, Capital and Expansion Budget			FY 2021-22	<u>F</u>	Y 2022-23
120 Medicaid Costs for Special Assistance In-Home Parity Fund Code: 1310	Requirements Less: Receipts	\$ \$	-	\$ \$	44,755,000R 30,240,000R
Provides funding for an estimated 1,900 new Medicaid recipients eligible due to State-County Special Assistance In-	Net Appropriation			\$	14,515,000 NR
Home program changes. The State share of funding, \$14.5 million, will be transferred from the HCBS Fund.	FTE		-		-
121 Transitions to Community Living Initiative Fund Code: 1310	Requirements	\$	2,100,000R	\$	2,100,000R
Increases funding for the Transitions to Community Living Initiative, which supports eligible Medicaid beneficiaries with	Less: Receipts	\$	1,421,000 R 679,000 NR	\$	1,419,000R 681,000NR
mental illness in transitioning from institutions to community settings in accordance with the 2012 US Department of Justice Settlement. The State share of funding, \$452,200 in FY 2021-22 and \$681,000 in FY 2022-23, will be transferred from the HCBS Fund.	Net Appropriation FTE	\$	-	\$	- -
122 Wage Increase for Direct Care Workers in Intermediate	Requirements	\$	31,500,000R	\$	67,200,000R
Care Facilities Fund Code: 1310	Less: Receipts	\$	21,500,000R	\$	45,400,000R
Provides funding for a wage increase for direct care workers	Net Appropriation	\$	10,000,000	\$	21,800,000
employed by intermediate care facilities for individuals with intellectual disabilities (ICF/IIDs). Capitation rates for local management entities/managed care organizations will be increased to support higher reimbursement rates for ICF/IIDs, and 80% of the rate increases must be used to enhance the rate of pay for direct care workers at the facilities.	FTE		-		-
123 Electronic Visit Verification System Fund Code: 1310	Requirements	\$	628,160 R	\$	628,160R
Provides ongoing funding for operations and maintenance of	Less: Receipts	\$	314,080R	\$	314,080R
the Electronic Visit Verification system implemented in 2020. The system supports program integrity for Medicaid services requiring in-home visits from providers.	Net Appropriation FTE	\$	314,080	\$	314,080 -
124 Increase in Medicaid Copayments Fund Code: 1310	Requirements	\$	-	\$	(15,456,000)R
Increases Medicaid beneficiary copayments to \$4, effective	Less: Receipts	\$	<u>-</u>	\$	(10,456,000)R
July 1, 2022. Medicaid payments to providers will be adjusted to account for the \$1-2 increase in the copayments.	Net Appropriation FTE	\$	-	\$	(5,000,000)
125 Fee-for-Service Claims Run Out	Requirements	\$	606,803,920NR	\$	192,969,080NR
Fund Code: 1310	Less: Receipts	\$	606,803,920NR	\$	192,969,080NR
Provides funds for the run out of Medicaid and NC Health Choice fee-for-service claims associated with beneficiaries enrolled in managed care. The State share of these costs, an estimated \$159.1 million in FY 2021-22 and \$65.3 million in FY 2022-23, will be transferred from the Medicaid Transformation Fund.	Net Appropriation FTE	\$	-	\$	-
Medical Assistance Payments Revised Budget	Requirements	\$	14,150,220,815 \$;	13,658,433,442
	Less: Receipts	\$	9,846,513,851 \$;	9,347,926,478
	Net Appropriation	\$	4,303,706,964 \$;	4,310,506,964
	FTE		-		-
Health Choice Medical Assistance Payments	Requirements	\$	203,909,885 \$;	203,909,885
Fund Code: 1360	Less: Receipts	\$	158,615,239	<u> </u>	158,615,239
	Net Appropriation	\$	45,294,646 \$;	45,294,646
	FTE		-		-

Conference Report on the Base, Capital and Expansion Budget		FY 2021-22	<u>FY</u>	2022-23
126 No direct change	Requirements \$	-	\$	-
	Less: Receipts \$	-	\$	-
	Net Appropriation \$	-	\$	-
	FTE	-		-
Health Choice Medical Assistance Payments Revised Budget	Requirements \$	203,909,885	\$	203,909,885
Budget	Less: Receipts \$	158,615,239	\$	158,615,239
	Net Appropriation \$	45,294,646	\$	45,294,646
	FTE	-		-
Community Care of North Carolina	Requirements \$	222,208,704	\$	222,208,704
Fund Code: 1311, 1361	Less: Receipts \$	152,168,722	\$	152,168,722
	Net Appropriation \$	70,039,982	\$	70,039,982
	FTE	-		-
127 No direct change	Requirements \$	-	\$	-
	Less: Receipts \$		\$_	-
	Net Appropriation \$	-	\$	-
	FTE	-		-
Community Care of North Carolina Revised Budget	Requirements \$	222,208,704	\$	222,208,704
	Less: Receipts \$	152,168,722	\$	152,168,722
	Net Appropriation \$	70,039,982	\$	70,039,982
	FTE	-		-
Medical Assistance Cost Settlements	Requirements \$	299,151,444	\$	299,151,444
Fund Code: 1320, 1363	Less: Receipts \$	274,909,313	\$	274,909,313
	Net Appropriation \$	24,242,131	\$	24,242,131
	FTE	-		-
128 No direct change	Requirements \$	-	\$	-
	Less: Receipts \$	-	\$	-
	Net Appropriation \$	-	\$	-
	FTE	-		-
Medical Assistance Cost Settlements Revised Budget	Requirements \$	299,151,444	\$	299,151,444
	Less: Receipts \$	274,909,313	\$	274,909,313
	Net Appropriation \$	24,242,131	\$	24,242,131
	FTE	-		-
Program Integrity	Requirements \$	(63,854,693)	\$	(63,854,693)
Fund Code: 1330, 1364	Less: Receipts \$	(44,636,837)	\$	(44,636,837)
	Net Appropriation \$	(19,217,856)	\$	(19,217,856)
	FTE	-		-
129 No direct change	Requirements \$	-	\$	-
	Less: Receipts \$		\$_	
	Net Appropriation \$ FTE	-	\$	-
	1 IL	-		-

Conference Report on the Base, Capital and Expansion Budget		FY 2021-22	<u> </u>	Y 2022-23
Program Integrity Revised Budget	Requirements	(63,854,693)	\$	(63,854,693)
	Less: Receipts	(44,636,837)	\$	(44,636,837)
	Net Appropriation \$	(19,217,856)	\$	(19,217,856)
	FTE	-		-
Rebates	Requirements	(1,310,583,931)	\$	(1,310,583,931)
Fund Code: 1331, 1365	Less: Receipts	(886,484,424)	\$	(886,484,424)
	Net Appropriation \$	(424,099,507)	\$	(424,099,507)
	FTE	-		-
130 No direct change	Requirements	-	\$	
	Less: Receipts		\$	
	Net Appropriation \$	-	\$	
	FTE	-		
Rebates Revised Budget		(1,310,583,931)	\$	(1,310,583,931)
	Less: Receipts	(, - , , ,	\$	(886,484,424)
	Net Appropriation \$	(424,099,507)	\$	(424,099,507)
	FTE	-		-
Consolidated Supplemental Payments	Requirements	2,296,728,756	\$	2,296,728,756
Fund Code: 1337	Less: Receipts		\$	2,411,380,438
	Net Appropriation \$	(114,651,682)	\$	(114,651,682)
	FTE	-		-
131 No direct change	Requirements	· -	\$,
	Less: Receipts	-	\$	
	Net Appropriation \$	-	\$	
	FTE	-		
Consolidated Supplemental Payments Revised Budget	Requirements	2,296,728,756	\$	2,296,728,756
	Less: Receipts	2,411,380,438	\$	2,411,380,438
	Net Appropriation \$	(114,651,682)	\$	(114,651,682)
	FTE	-		-
Reserves and Transfers	Requirements	402,487	\$	402,487
Fund Code: 1340, 1350, 1910, 1991, 1992, 1993	Less: Receipts	402,487	\$	402,487
	Net Appropriation \$	0	\$	0
	FTE	-		-
132 No direct change	Requirements	-	\$	
	Less: Receipts		\$	
	Net Appropriation \$	- -	\$	
Reserves and Transfers Revised Budget	Requirements	402,487	\$	402,487
	Less: Receipts	•	\$	402,487
	Net Appropriation \$,	\$	0

Conference Report on the Base, Capital and Expansion Budget			FY 2021-22	<u>E</u>	Y 2022-23
Divisionwide					
133 Medicaid and NC Health Choice Rebase	Requirements	\$	1,792,983,893R	\$	2,725,211,495R
Provides funding for projected changes in Medicaid enrollment, enrollment mix, utilization, prices, and federal match rate, as well as the transition to managed care on July	Less: Receipts	\$	1,692,107,021 NR 1,537,039,145 R 1,914,673,527 NR	\$	2,162,659,929R
1, 2021.	Net Appropriation FTE	\$	33,378,242	\$	562,551,566
134 Transformation Projects and Programs	Requirements	\$	424,240,516NR	\$	374,204,806NR
Provides funds to support the transition to Medicaid managed care and the Healthy Opportunities pilot program. The State share of costs, \$133.1 million in FY 2021-22 and \$119.0 million in FY 2022-23, will be transferred from the Medicaid Transformation Fund.	Less: Receipts Net Appropriation FTE	\$	424,240,516NR - - -		374,204,806NR
135 Extension of Postpartum Benefits	Requirements	\$	38,157,000 NR	\$	157,080,000NR
Provides funds to extend Medicaid benefits for the pregnant	Less: Receipts	\$	38,157,000 NR		157,080,000NR
women eligibility category from 60 days postpartum to 12 months postpartum, effective April 1, 2022 through March 31, 2027. The State share of funding, \$12.5 million in FY 2021-22 and \$50.8 million in FY 2022-23, will be paid from additional hospital assessment receipts.	Net Appropriation FTE	-	-	\$	-
136 Parents of Children in Foster Care	Requirements	\$	26,950,000R	\$	55,600,000R
Provides funds to allow the parents of children temporarily	Less: Receipts	\$	18,820,000 R	\$	37,600,000R
placed into the child welfare system to retain Medicaid eligibility if the parent is making reasonable efforts to comply with the court-ordered reunification plan. The Department of Health and Human Services must apply for a waiver to authorize the change in eligibility.	Net Appropriation FTE	\$	8,130,000	\$	18,000,000
137 Medicaid Services in Charter Schools	Requirements	\$	5,551,590R	\$	9,596,000R
Budgets additional requirements and receipts to support the	Less: Receipts	\$	5,551,590R	\$	9,596,000R
authorization for charter schools to certify public expenditures. Like other public schools, charter schools will pay the non-federal share of Medicaid costs.	Net Appropriation FTE	\$	-	\$	-
Total Legislative Changes					
	Requirements Less: Receipts	\$ \$	5,238,986,988 5,184,828,193		3,955,876,163 3,354,145,305
	Net Appropriation	\$	54,158,795	\$	601,730,858
	FTE		-		-
	Recurring Nonrecurring	\$ \$		\$ \$	724,529,900 (122,799,042)
	Net Appropriation	\$	54,158,795	\$	601,730,858
	FTE		-		-
Revised Budget			00 100 0 0	•	40.000 ==== :==
Revised Requirements		\$ ¢			18,820,750,486
Revised Receipts Revised Net Appropriation		\$ \$	16,126,513,963 3,977,336,295		14,295,834,219 4,524,916,267
Revised FTE		Ψ	469.000	<u> </u>	469.000

244XX-Medicaid Transformation Fund

			FY 2021-22	<u> </u>	Y 2022-23
Recommended Base Budget					
Requirements		\$ \$	- :	\$ •	-
Receipts		٠.			<u>-</u>
Net Appropriation from (Increase to) Fund Balance		\$_	<u> </u>	\$ <u> </u>	<u>-</u>
FTE			-		
Legislative Changes					
Availability Fund Code: 2aaa					
138 Medicaid Transformation Fund Availability Fund Code: 2aaa	Requirements Less: Receipts	\$ \$	- 430,820,000NR	\$ \$	- 46,000,000NF
Budgets receipts from the Medicaid Transformation Reserve. These funds will be transferred to the Division of Health Benefits as needed to support fee-for-service claims run out and qualified Medicaid transformation expenses.	Net Change FTE	\$	(430,820,000)	\$	(46,000,000)
Fee-for-Service Claims Run Out Fund Code: 2bbb					
139 Fee-for-Service Claims Run Out Fund Code: 2bbb	Requirements Less: Receipts	\$ \$	159,141,588NR -	\$	65,327,523NF -
Transfers the State share of funds needed to pay the run out of Medicaid and NC Health Choice fee-for-service claims associated with beneficiaries who have enrolled in managed care. Run-out claims will be paid by the Division of Health Benefits.	Net Change FTE	\$	159,141,588	\$	65,327,523
Medicaid Transformation Administration Fund Code: 2ccc					
140 Medicaid Transformation Expenses Fund Code: 2ccc	Requirements Less: Receipts	\$ \$	133,078,000NR -	\$	119,004,000NF -
Transfers funds to the Division of Health Benefits to support the State share of Medicaid transformation costs approved as qualifying needs.	Net Change FTE	\$	133,078,000	\$	119,004,000
Total Legislative Changes					
	Requirements Less: Receipts	\$ \$			184,331,523 46,000,000
	Net Change	\$	(138,600,412)	\$	138,331,523
	FTE		-		-
Revised Budget					
Revised Requirements		\$	292,219,588		184,331,523
Revised Requirements Revised Receipts		\$	430,820,000	\$	46,000,000
Revised Requirements				\$	
Revised Requirements Revised Receipts Revised Net Appropriation from (Increase to) Fund Balance Revised FTE		\$	430,820,000	\$	46,000,000
Revised Requirements Revised Receipts Revised Net Appropriation from (Increase to) Fund Balance Revised FTE Fund Balance Availability Statement		\$	430,820,000	\$	46,000,000 138,331,523
Revised Requirements Revised Receipts Revised Net Appropriation from (Increase to) Fund Balance Revised FTE		\$	430,820,000	\$	46,000,000

Medicaid Transformation Fund C 50

244YY-HCBS Fund

			FY 2021-22	FY 2022-23
Recommended Base Budget				
Requirements		\$	- \$	-
Receipts		\$		-
Net Appropriation from (Increase to) Fund Balance		\$		<u>-</u>
FTE			-	<u>-</u>
Legislative Changes				
Availability Fund Code: 2yyy				
141 HCBS Fund Availability	Requirements	\$	- \$	-
Fund Code: 2yyy	Less: Receipts	\$_	274,800,000NR \$	<u> </u>
Budgets savings from the additional 10 percentage point federal match on Medicaid home and community-based services (HCBS). Funds can be used through March 31, 2024 for HCBS enhancements.	Net Change FTE	\$	(274,800,000) \$	-
Home and Community Based Service Enhancements Fund Code: 2fff				
142 Waiver Expansion and Waitlist Reduction Fund Code: 2fff	Requirements Less: Receipts	\$ \$	8,690,000NR \$ - \$	33,366,000NF
Transfers funding to the Division of Health Benefits (DHB) to expand the number of individuals accessing services through the Innovations waiver, community alternatives program waivers, and the Traumatic Brain Injury waiver.	Net Change FTE	\$	8,690,000	33,366,000
143 HCBS Direct Care Worker Wage Increases Fund Code: 2fff	Requirements Less: Receipts	\$ \$	33,941,000NR \$	
Transfers funding to DHB to support wage increases for the Medicaid HCBS direct care workforce through increased provider reimbursements.	Net Change FTE	\$	33,941,000	68,108,000
144 Increase Medicaid Private Duty Nursing Rate Fund Code: 2fff	Requirements Less: Receipts	\$ \$	3,128,100NR \$ - \$	
Transfers funding to DHB to increase the reimbursement rate for private duty nursing services.	Net Change FTE	\$	3,128,100	·
145 Medicaid Costs for Special Assistance In-Home Parity Fund Code: 2fff	Requirements Less: Receipts	\$ \$	- \$ - \$	
Transfers funding to DHB to pay the State share of Medicaid costs resulting from changes to the Special Assistance In-Home program.	Net Change FTE	\$		14,515,000
146 Special Assistance Costs/In-Home Parity Fund Code: 2fff	Requirements Less: Receipts	\$ \$	- \$ - \$	5,397,000NF
Transfers funding to the Division of Social Services to pay the State share of Special Assistance In-Home payments resulting from changes to the program.	Net Change FTE	\$	- - -	5,397,000
147 Transitions to Community Living Initiative Fund Code: 2fff	Requirements Less: Receipts	\$ \$	452,200NR \$	681,000NF
Transfers funding to DHB for the State share of Medicaid costs associated with the Transitions to Community Living Initiative.	Net Change FTE	\$	452,200 \$	681,000

HCBS Fund C 51

Total Legislative Changes			
	Requirements	\$ 46,211,300	\$ 130,979,000
	Less: Receipts	\$ 274,800,000	\$ -
	Net Change	\$ (228,588,700)	\$ 130,979,000
	FTE	-	-
Revised Budget			
Revised Requirements		\$ 46,211,300	\$ 130,979,000
Revised Receipts		\$ 274,800,000	\$ -
Revised Net Appropriation from (Increase to) Fund Balance		\$ (228,588,700)	\$ 130,979,000
Revised FTE		-	-
Fund Balance Availability Statement			
Estimated Beginning Fund Balance			228,588,700
Less: Net Appropriation from (Increase to) Fund Balance		\$ (228,588,700)	\$ 130,979,000
Estimated Year-End Fund Balance		\$ 228,588,700	\$ 97,609,700

HCBS Fund C 52

Health Service Regulation Budget Code 14470

	FY 2021-22	FY 2022-23
	<u> </u>	1 1 2022-20
Base Budget		
Requirements	\$76,225,433	\$76,231,658
Receipts	\$55,313,486	\$55,319,711
Net Appropriation	\$20,911,947	\$20,911,947
Legislative Changes		
Requirements	\$5,200,501	\$2,155,829
Receipts	\$1,101,571	\$283,429
Net Appropriation	\$4,098,930	\$1,872,400
Revised Budget		
Requirements	\$81,425,934	\$78,387,487
Receipts	\$56,415,057	\$55,603,140
Net Appropriation	\$25,010,877	\$22,784,347
Gene	eral Fund FTE	
Base Budget	578.500	578.500
Legislative Changes	-	-
Revised Budget	578.500	578.500

Summary of General Fund Appropriations Fiscal Year 2021-22 2021 Legislative Session

Health	h Service Regulation									
Budge	et Code 14470		Base Budget		<u>Le</u>	gislative Change	<u>s</u>	<u> </u>	Revised Budget	
Fund				Net			Net			Net
Code	Fund Name	Requirements	Receipts	Appropriation	Requirements	Receipts	Appropriation	Requirements	Receipts	Appropriation
1110	Service Support	8,075,198	6,356,848	1,718,350	11,901	11,901	-	8,087,099	6,368,749	1,718,350
1151	Acute/Home Care Licensure & Cert.	5,122,712	4,270,372	852,340	-	-	-	5,122,712	4,270,372	852,340
1152	Nursing Home/Adult Care Licensure & Cert.	20,259,566	13,731,919	6,527,647	3,154,647	154,647	3,000,000	23,414,213	13,886,566	9,527,647
1153	Construction	6,679,805	5,050,491	1,629,314	-	-	-	6,679,805	5,050,491	1,629,314
1154	Health Care Personnel Registry	4,889,089	3,705,130	1,183,959	-	-	-	4,889,089	3,705,130	1,183,959
1155	Jails & Detention Centers Inspections	184,043	-	184,043	-	-	-	184,043	-	184,043
1156	Mental Health Licensure & Cert.	7,391,815	4,758,678	2,633,137	65,278	65,278	-	7,457,093	4,823,956	2,633,137
1157	Radiation Protection	5,878,382	5,878,382	-	-	-	-	5,878,382	5,878,382	-
1161	Statewide Health Planning	2,651,064	1,600	2,649,464	-	-	-	2,651,064	1,600	2,649,464
1162	Hospital Preparedness	9,834,192	9,834,192	-	-	<u> </u>		9,834,192	9,834,192	<u> </u>
1163	Local Emergency Medical Services	3,988,363	454,670	3,533,693	210,000	<u> </u>	210,000	4,198,363	454,670	3,743,693
1991	Indirect Reserve	1,271,204	1,271,204		-	<u> </u>		1,271,204	1,271,204	
xxxx	State Fiscal Recovery Fund	-	-	-	869,745	869,745	-	869,745	869,745	<u>-</u>
Reser	ve for Salaries and Benefits									
N/A	Compensation Increase Reserve	-	-	-	521,392	-	521,392	521,392	-	521,392
N/A	Unfunded Liability Solvency Reserve	-	-	-	-	-	-	-	-	-
N/A	State Retirement Contributions				195,124	<u> </u>	195,124	195,124		195,124
N/A	State Health Plan	-	-	-	172,414	-	172,414	172,414	-	172,414
Division	onwide									
N/A	Internal Service and Rental Adjustment	-	-	-	648,090	156,365	491,725	648,090	156,365	491,725
N/A	Base Budget Correction	-	-	-	(648,090)	(156,365)	(491,725)	(648,090)	(156,365)	(491,725)
Total		\$76,225,433	\$55,313,486	\$20,911,947	\$5,200,501	\$1,101,571	\$4,098,930	\$81,425,934	\$56,415,057	\$25,010,877

Summary of General Fund Appropriations Fiscal Year 2022-23 2021 Legislative Session

Health	n Service Regulation									
Budge	et Code 14470		Base Budget		Lec	gislative Change	<u>s</u>	Į.	Revised Budget	
Fund				Net			Net			Net
Code	Fund Name	Requirements	Receipts	Appropriation	Requirements	Receipts	Appropriation	Requirements	Receipts	Appropriation
1110	Service Support	8,075,198	6,356,848	1,718,350	11,901	11,901	-	8,087,099	6,368,749	1,718,350
1151	Acute/Home Care Licensure & Cert.	5,122,712	4,270,372	852,340	-	-	-	5,122,712	4,270,372	852,340
1152	Nursing Home/Adult Care Licensure & Cert.	20,259,566	13,731,919	6,527,647	154,647	154,647	-	20,414,213	13,886,566	6,527,647
1153	Construction	6,679,805	5,050,491	1,629,314	-	-	-	6,679,805	5,050,491	1,629,314
1154	Health Care Personnel Registry	4,889,089	3,705,130	1,183,959	-	-	-	4,889,089	3,705,130	1,183,959
1155	Jails & Detention Centers Inspections	184,043	-	184,043	-	-	-	184,043	-	184,043
1156	Mental Health Licensure & Cert.	7,391,815	4,758,678	2,633,137	65,278	65,278	-	7,457,093	4,823,956	2,633,137
1157	Radiation Protection	5,884,607	5,884,607	=	-	=	-	5,884,607	5,884,607	-
1161	Statewide Health Planning	2,651,064	1,600	2,649,464	-	=	-	2,651,064	1,600	2,649,464
1162	Hospital Preparedness	9,834,192	9,834,192	-	-	-	-	9,834,192	9,834,192	-
1163	Local Emergency Medical Services	3,988,363	454,670	3,533,693	210,000	-	210,000	4,198,363	454,670	3,743,693
1991	Indirect Reserve	1,271,204	1,271,204	-	-	-	-	1,271,204	1,271,204	-
xxxx	State Fiscal Recovery Fund	-	-	-	-	-	-	-	-	-
Reser	ve for Salaries and Benefits									
N/A	Compensation Increase Reserve	-	-	-	1,042,784	-	1,042,784	1,042,784	-	1,042,784
N/A	Unfunded Liability Solvency Reserve	-	-	-	51,603	51,603	-	51,603	51,603	-
N/A	State Retirement Contributions	-	-	-	353,158	-	353,158	353,158	-	353,158
N/A	State Health Plan	-	-	-	266,458	-	266,458	266,458	-	266,458
Divisi	onwide									
N/A	Internal Service and Rental Adjustment	-	-	-	648,090	156,365	491,725	648,090	156,365	491,725
N/A	Base Budget Correction	-	-	-	(648,090)	(156,365)	(491,725)	(648,090)	(156,365)	(491,725)
Total		\$76,231,658	\$55,319,711	\$20,911,947	\$2,155,829	\$283,429	\$1,872,400	\$78,387,487	\$55,603,140	\$22,784,347

Summary of General Fund Total Requirements FTE Fiscal Year 2021-22 2021 Legislative Session

Health :	Service Regulation				
Budget Code 14470		Base Legislative		<u>Changes</u>	Revised
Fund Code	Fund Name	Total Requirements	Net Appropriation	Receipts	Total Requirements
1110	Service Support	30.000	-		- 30.000
1151	Acute/Home Care Licensure & Cert.	54.000	-		- 54.000
1152	Nursing Home/Adult Care Licensure & Cert.	207.000	-		- 207.000
1153	Construction	50.000	-		- 50.000
1154	Health Care Personnel Registry	50.000	-		- 50.000
1155	Jails & Detention Centers Inspections	2.000	-		- 2.000
1156	Mental Health Licensure & Cert.	75.000	-		- 75.000
1157	Radiation Protection	48.500	-		- 48.500
1161	Statewide Health Planning	21.000	-		- 21.000
1162	Hospital Preparedness	9.500	-		- 9.500
1163	Local Emergency Medical Services	31.500	-		- 31.500
1991	Indirect Reserve	-	-		-
XXXX	State Fiscal Recovery Fund	-	-		-
Total F	TE	578.500	-		- 578.500

Summary of General Fund Total Requirements FTE Fiscal Year 2022-23 2021 Legislative Session

Health	Service Regulation				
Budget	Code 14470	Base	Legislative	<u>Changes</u>	Revised
Fund Code	Fund Name	Total Requirements	Net Appropriation	Receipts	Total Requirements
1110	Service Support	30.000	-	-	30.000
1151	Acute/Home Care Licensure & Cert.	54.000	-	-	54.000
1152	Nursing Home/Adult Care Licensure & Cert.	207.000	-	-	207.000
1153	Construction	50.000	-	-	50.000
1154	Health Care Personnel Registry	50.000	-	-	50.000
1155	Jails & Detention Centers Inspections	2.000	-	-	2.000
1156	Mental Health Licensure & Cert.	75.000	-	-	75.000
1157	Radiation Protection	48.500	-	-	48.500
1161	Statewide Health Planning	21.000	-	-	21.000
1162	Hospital Preparedness	9.500	-	-	9.500
1163	Local Emergency Medical Services	31.500	-	-	31.500
1991	Indirect Reserve	-	-	-	
XXXX	State Fiscal Recovery Fund	-	-	-	
Total F	TE	578.500	-	-	578.500

Conference Report on the Base, Capital and Expansion Budget

14470-Health Service Regulation

Recommended Base Budget		E	Y 2021-22	<u>FY</u>	2022-23
Requirements	;	\$	76,225,433 \$		76,231,658
Less: Receipts	:	\$	55,313,486 \$		55,319,711
Net Appropriation	;	\$	20,911,947 \$		20,911,947
FTE		· <u> </u>	578.500		578.500
Legislative Changes					
Reserve for Salaries and Benefits					
148 Compensation Increase Reserve	Requirements	\$	521,392R	\$	1,042,784R
Provides funding for an across-the-board salary increase of	Less: Receipts	\$		\$	-
2.5% effective July 1, 2021, and an additional across-the- board salary increase of 2.5% effective July 1, 2022.	Net Appropriation	\$	521,392	\$	1,042,784
board Salary increase of 2.5% effective July 1, 2022.	FTE		-		-
149 State Retirement Contributions	Requirements	\$	91,918R	\$	203,187R
Increases the State's contribution for members of the	rtequirements	*	103,206NR	•	149,971N
Teachers' and State Employees' Retirement System (TSERS)	Less: Receipts	\$	-	\$	-
supported by the General Fund to fund the actuarially determined contribution and retiree medical premiums, and to	Net Appropriation	\$	195,124	\$	353,158
provide one-time cost-of-living supplements to retirees of 2%	FTE		-		-
in FY 2021-22 and 3% in FY 2022-23.					
150 State Health Plan	Requirements	\$	172,414R	\$	266,458R
Provides additional funding to continue health benefit	Less: Receipts	\$	· ·	\$	-
coverage for enrolled active employees supported by the General Fund for the 2021-23 fiscal biennium.	Net Appropriation	\$	172,414	\$	266,458
General Fund for the 2021-23 listal plennium.	FTE		-		-
151 Unfunded Liability Solvency Reserve	Requirements	\$	_	\$	51,603N
Allocates funds from the Unfunded Liability Solvency Reserve	Less: Receipts	\$		\$	51,603N
to pay additional contributions to the Teachers' and State	Net Appropriation	· —		\$ *	-
Employees' Retirement System and Retiree Health Benefit Fund.	FTE		-		-
State Fiscal Recovery Fund Fund Code: xxxx	Requirements	\$	- \$		-
rund Code: xxxx	Less: Receipts	\$	- \$		<u> </u>
	Net Appropriation	\$	- \$		-
	FTE		-		-
152 State Fiscal Recovery Fund - Premium Pay Bonuses	Requirements	\$	869,745NR	\$	_
Fund Code: xxxx	Less: Receipts	\$	869,745NR		_
Provides a \$1,000 bonus for full-time State employees and local education employees, regardless of funding source.	Net Appropriation	\$		\$	-
Also provides an additional \$500 bonus to employees in at	FTE		-		-
least one of the following employee groups: 1) Employees					
with an annual salary of less than \$75,000, 2) Law enforcement officers, 3) Employees in the Department of					
Public Safety, Division of Adult Correction and Juvenile					
Justice, with job duties requiring frequent in-person contact,					
or 4) Employees of the Department of Health and Human Services in a position at a 24-hour residential or treatment					
facility.					

Conference Report on the Base, Capital and Expansion Budget		FY 2021-22	FY.	2022-23
State Fiscal Recovery Fund Revised Budget	Requirements	869,745	\$	-
	Less: Receipts	869,745	\$	<u>-</u>
	Net Appropriation \$	0	\$	-
	FTE	-		-
Service Support	Requirements \$	8,075,198	\$	8,075,198
Fund Code: 1110	Less: Receipts	6,356,848	\$	6,356,848
	Net Appropriation \$	1,718,350	\$	1,718,350
	FTE	30.000		30.000
153 SSBG - Service Support	Requirements \$	11,901 R	\$	11,901R
Fund Code: 1110	Less: Receipts	11,901 F	\$	11,901R
Budgets additional federal Social Services Block Grant (SSBG) funding for legislative increases for receipt-supported positions.	Net Appropriation \$ FTE		\$	-
Service Support Revised Budget	Requirements	8,087,099	\$	8,087,099
	Less: Receipts	• • •	\$	6,368,749
	Net Appropriation \$	1,718,350	\$	1,718,350
	FTE	30.000		30.000
Acute and Home Care Licensure and Certification	Requirements	5,122,712	\$	5,122,712
Fund Code: 1151	Less: Receipts	, ,	\$	4,270,372
	Net Appropriation \$	852,340	\$	852,340
	FTE	54.000		54.000
154 No direct change	Requirements \$.	\$	_
	Less: Receipts		\$	-
	Net Appropriation \$	-	\$	-
Acute and Home Care Licensure and Certification	Requirements	5,122,712	\$	5,122,712
Revised Budget	Less: Receipts	-, ,	\$	4,270,372
	Net Appropriation \$	852,340	\$	852,340
	FTE	54.000		54.000
Nursing Home and Adult Care Licensure and Certification	Requirements	20,259,566	\$	20,259,566
Fund Code: 1152	Less: Receipts	13,731,919	\$	13,731,919
	Net Appropriation \$	6,527,647	\$	6,527,647
	FTE	207.000		207.000
155 SSBG - Adult Care Licensure Program Fund Code: 1152	Requirements			154,647R
Budgets additional federal SSBG funding for the Adult Care	Less: Receipts			154,647R
Licensure Program for legislative increases for receipt- supported positions.	Net Appropriation \$ FTE	-	\$	-
156 Adult Care Accreditation Pilot Program	Requirements	3,000,000N	IR \$	-
	Less: Receipts		\$	<u> </u>
program to be administered by the Cecil G. Sheps Center for Health Service Research, located at the University of North	Net Appropriation \$ FTE	3,000,000	\$	-
156 Adult Care Accreditation Pilot Program Fund Code: 1152 Provides funding for an adult care home accreditation pilot program to be administered by the Cecil G. Sheps Center for	Requirements \$\text{SECONDERS: Receipts SECONDERS}\$	<u> </u>	\$	- - - - -

Conference Report on the Base, Capital and Expansion Budget		FY 2021-22	<u>FY</u>	2022-23
Nursing Home and Adult Care Licensure and	Requirements	\$ 23,414,213	\$	20,414,213
Certification Revised Budget	Less: Receipts	\$ 13,886,566	\$	13,886,566
	Net Appropriation	\$ 9,527,647	\$	6,527,647
	FTE	207.000		207.000
Construction	Requirements	\$ 6,679,805	\$	6,679,805
Fund Code: 1153	Less: Receipts	\$ 5,050,491	\$	5,050,491
	Net Appropriation	\$ 1,629,314	\$	1,629,314
	FTE	50.000		50.000
157 No direct change	Requirements	\$ -	\$	
		\$	\$ _	
	Net Appropriation	\$ -	\$	
	FTE	-		
Construction Revised Budget	Requirements	\$ 6,679,805	\$	6,679,805
	Less: Receipts	\$ 5,050,491	\$	5,050,491
	Net Appropriation	\$ 1,629,314	\$	1,629,314
	FTE	50.000		50.000
Health Care Personnel Registry	Requirements	\$ 4,889,089	\$	4,889,089
Fund Code: 1154	•	\$ 3,705,130	\$	3,705,130
	Net Appropriation	\$ 1,183,959	\$	1,183,959
	FTE	50.000		50.000
158 No direct change	Requirements	\$ -	\$	
	•	\$ -	\$	
	Net Appropriation	\$	\$	
	FTE	-		
Health Care Personnel Registry Revised Budget	Requirements	\$ 4,889,089	\$	4,889,089
		\$ 3,705,130	\$	3,705,130
	Net Appropriation	\$ 1,183,959	\$	1,183,959
	FTE	50.000		50.000
Jails and Detention Centers Inspection	Requirements	\$ 184,043	\$	184,043
Fund Code: 1155		\$ -	\$	-
	Net Appropriation	\$ 184,043	\$	184,043
	FTE	2.000		2.000
159 No direct change	Requirements	\$ -	\$	
Fund Code: 1155	•	\$ -	\$	
	Net Appropriation	\$	\$	
	FTE	-		
Jails and Detention Centers Inspection Revised Budget	Requirements	\$ 184,043	\$	184,043
		\$ -	\$	
	Net Appropriation	\$ 184,043	\$	184,043
	FTE	2.000		2.000

Conference Report on the Base, Capital and Expansion Budget		FY 2021-22	FY 2022-23
Mental Health Licensure and Certification Fund Code: 1156	Requirements \$ Less: Receipts \$	* *	\$ 7,391,815 \$ 4,758,678
	Net Appropriation \$,,-	
	FTE	75.000	75.000
160 SSBG - Mental Health Licensure and Certification Fund Code: 1156	Requirements \$ Less: Receipts \$	•	•
Budgets additional federal SSBG funding for legislative increases for receipt-supported positions.	Net Appropriation \$ FTE	-	\$ -
Mental Health Licensure and Certification Revised Budget	Requirements \$ Less: Receipts \$	* *	\$ 7,457,093 \$ 4,823,956
	Net Appropriation \$	2,633,137	\$ 2,633,137
	FTE	75.000	75.000
Radiation Protection Fund Code: 1157	Requirements \$ Less: Receipts \$	* *	\$ 5,884,607 \$ 5,884,607
	Net Appropriation \$	0	\$ 0
	FTE	48.500	48.500
161 No direct change	Requirements \$ Less: Receipts \$ Net Appropriation \$ FTE		\$ - \$ - \$ -
Radiation Protection Revised Budget	Requirements \$ Less: Receipts \$		\$ 5,884,607 \$ 5,884,607
	Net Appropriation \$	0	\$ 0
	FTE	48.500	48.500
Statewide Health Planning Fund Code: 1161	Requirements \$ Less: Receipts \$ Net Appropriation \$	1,600	\$ 2,651,064 \$ 1,600 \$ 2,649,464
	FTE	21.000	21.000
162 No direct change	Requirements \$ Less: Receipts \$ Net Appropriation \$ FTE		\$ - \$
Statewide Health Planning Revised Budget	Requirements \$ Less: Receipts \$		\$ 2,651,064 \$ 1,600
	Net Appropriation \$	2,649,464	\$ 2,649,464
	FTE	21.000	21.000
Hospital Preparedness Fund Code: 1162	Requirements \$ Less: Receipts \$		\$ 9,834,192 \$ 9,834,192
	Net Appropriation \$	0	\$ 0
	FTE	9.500	9.500

Conference Report on the Base, Capital and Expansion Budget			FY 2021-22		FY 2022-23
163 No direct change	Requirements Less: Receipts Net Appropriation	\$ \$_ \$	- - -		\$ - \$ \$ -
	FTE		-		-
Hospital Preparedness Revised Budget	Requirements Less: Receipts	\$ \$	9,834,192 9,834,192	\$ \$	
	Net Appropriation	\$	0	\$	0
	FTE		9.500		9.500
Local Emergency Medical Services Fund Code: 1163	Requirements Less: Receipts	\$ \$	3,988,363 454,670	\$ \$, ,
	Net Appropriation		3,533,693		,
	FTE		31.500		31.500
164 Community Paramedicine Program Fund Code: 1163 Provides a directed grant to New Hanover Regional Medical	Requirements Less: Receipts	\$ \$	210,0001		\$ 210,000NR \$
Center for the Community Paramedicine Program, which brings some medical services directly to the patient in their home, avoiding duplicate services and unnecessary trips to the hospital.	Net Appropriation FTE	\$	210,000		\$ 210,000
Local Emergency Medical Services Revised Budget	Requirements	\$	4,198,363	\$	
	Less: Receipts	\$	454,670	\$	
	Net Appropriation	1 \$	3,743,693	\$	
	FTE		31.500		31.500
Indirect Reserve Fund Code: 1991	Requirements	\$	1,271,204	\$	* *
ruliu Coue. 1991	Less: Receipts	\$	1,271,204	\$	
	Net Appropriation	1 \$	0	\$	0
	FTE		-		-
165 No direct change	Requirements Less: Receipts Net Appropriation FTE	\$ \$ \$	- - - -		\$ - \$ - \$ -
Indirect Reserve Revised Budget	Description	•	4.074.004	•	4 074 004
munect reserve revised budget	Requirements Less: Receipts	\$ \$	1,271,204 1,271,204	\$ \$	* *
	Net Appropriation	\$	0	\$	
	FTE		-		-
Divisionwide					
166 Base Budget Correction	Requirements	\$	(648,090) F	3	\$ (648,090)R
Eliminates an increase included in the base budget for internal	Less: Receipts	\$	(156,365) F		\$ (156,365)R
service adjustments. Base budget increases for this purpose are not allowed by the State Budget Act (G.S. 143C-1.1(d) (1c)).	Net Appropriation FTE	\$	(491,725)		\$ (491,725)

Conference Report on the Base, Capital and Expansion Budget			FY 2021-22		FY 2022-23		
167 Internal Service and Rental Adjustment Provides increases for internal services and vehicle rental rates.	Requirements Less: Receipts Net Appropriation	\$	648,090 R 156,365 R 491,725		156,365R		
	FTE	Ψ	-	Ψ	-		
Total Legislative Changes							
	Requirements	\$	5,200,501	\$	2,155,829		
	Less: Receipts	\$	1,101,571	\$	283,429		
	Net Appropriation	\$	4,098,930	\$	1,872,400		
	FTE		-				
	Recurring	\$	785,724	\$			
		\$ \$	785,724 3,313,206	•	1,512,429 359,971		
	Recurring	\$,	\$			
	Recurring Nonrecurring	\$	3,313,206	\$	359,971		
Revised Budget	Recurring Nonrecurring Net Appropriation	\$	3,313,206	\$	359,971		
Revised Budget Revised Requirements	Recurring Nonrecurring Net Appropriation	\$	3,313,206	\$	359,971		
	Recurring Nonrecurring Net Appropriation	\$	3,313,206 4,098,930	\$	359,971 1,872,400		
Revised Requirements	Recurring Nonrecurring Net Appropriation	\$	3,313,206 4,098,930 - 81,425,934	\$ \$ \$ \$	359,971 1,872,400 - 78,387,487		

Mental Hlth/Dev. Disabl./Subs. Abuse Serv. Budget Code 14460

	- 1/ 0004 00	T V 0000 00
	FY 2021-22	FY 2022-23
Base Budget		
Requirements	\$1,601,236,593	\$1,601,236,595
Receipts	\$813,466,768	\$813,466,768
Net Appropriation	\$787,769,825	\$787,769,827
Legislative Changes		
Requirements	\$265,408,805	\$105,884,649
Receipts	\$210,049,253	\$34,657,337
Net Appropriation	\$55,359,552	\$71,227,312
Revised Budget		
Requirements	\$1,866,645,398	\$1,707,121,244
Receipts	\$1,023,516,021	\$848,124,105
Net Appropriation	\$843,129,377	\$858,997,139
Gen	eral Fund FTE	
	eral Fund FTE	11,271.100
Gen Base Budget Legislative Changes		

Summary of General Fund Appropriations Fiscal Year 2021-22 2021 Legislative Session

Mental Hlth/Dev. Disabl./Subs. Abuse Serv.									
Budget Code 14460		Base Budget		<u>Le</u>	gislative Change	<u>s</u>		Revised Budget	
Fund			Net			Net			Net
Code Fund Name	Requirements	Receipts	Appropriation	Requirements	Receipts	Appropriation	Requirements	Receipts	Appropriation
1110 Service Support	28,298,991	9,418,031	18,880,960	989,572	989,572	-	29,288,563	10,407,603	18,880,960
1160 MH/DD/SA Workforce Development	13,395,066	9,784,802	3,610,264	-	-	-	13,395,066	9,784,802	3,610,264
1262 Enforce Underage Drinking Laws	603,574	603,574	-	-		-	603,574	603,574	-
1271 Gen SA Prevention - Quality Improvement	10,100,829	9,635,020	465,809	-	-	-	10,100,829	9,635,020	465,809
1332 Targeted Substance Abuse Prevention	1,540,268	1,525,268	15,000	-	-	-	1,540,268	1,525,268	15,000
1422 Comm. Services - Single Stream Funding	276,855,816		276,855,816	-	-	-	276,855,816		276,855,816
1442 Comm. Substance Abuse Services-Child	3,416,397	3,416,397	-	-	-	-	3,416,397	3,416,397	-
1443 Community Services - Riddle Center	2,325,410	261,058	2,064,352	-	-	-	2,325,410	261,058	2,064,352
1444 Community Mental Health Services - Child	8,917,096	8,781,361	135,735	681,241	681,241	-	9,598,337	9,462,602	135,735
1445 Developmental Disability Services - Child	1,159,805	-	1,159,805	-	-	-	1,159,805	-	1,159,805
1451 Comm. Services - Traumatic Brain Injury	2,523,086	150,000	2,373,086	2,600,000	-	2,600,000	5,123,086	150,000	4,973,086
1452 PATH Homelessness	2,068,333	2,068,333	-	-	-	-	2,068,333	2,068,333	-
1461 Community Mental Health Services - Adult	26,209,032	14,991,364	11,217,668	17,305,554	2,228,399	15,077,155	43,514,586	17,219,763	26,294,823
1462 Developmental Disability Services - Adult	5,517,168	4,257,998	1,259,170	-	-	-	5,517,168	4,257,998	1,259,170
1463 Comm. Substance Abuse Services - Adult	101,913,125	56,785,138	45,127,987	-	-	-	101,913,125	56,785,138	45,127,987
1464 Community Crisis Services	45,463,702	249,500	45,214,202	3,069,298	1,569,298	1,500,000	48,533,000	1,818,798	46,714,202
1543 Whitaker School	5,713,784	4,481,821	1,231,963	-	-	-	5,713,784	4,481,821	1,231,963
1546 Wright School - Child	3,517,002	510	3,516,492	-	-	-	3,517,002	510	3,516,492
1561 Broughton Hospital - Adult	173,018,365	74,327,809	98,690,556	5,650,000	-	5,650,000	178,668,365	74,327,809	104,340,556
1562 Cherry Hospital - Adult	167,662,422	66,778,539	100,883,883	-	-	-	167,662,422	66,778,539	100,883,883
1563 Central Regional Hospital - Adult	230,006,861	98,877,770	131,129,091	-	-	=	230,006,861	98,877,770	131,129,091
1565 Caswell Developmental Center - Adult	101,949,669	91,097,079	10,852,590	-	-	=	101,949,669	91,097,079	10,852,590
1566 Murdoch Developmental Center - Adult	122,431,606	116,084,748	6,346,858	-	-	=	122,431,606	116,084,748	6,346,858
1567 J Iverson Riddle Dev. Center - Adult	72,479,649	67,152,995	5,326,654	=	-	=	72,479,649	67,152,995	5,326,654
156A Longleaf Neuro-Med Treatment Ctr-Adult	40,375,723	36,579,780	3,795,943	-	-	-	40,375,723	36,579,780	3,795,943
156B Black Mtn. Neuro-Med Trtmt Ctr-Adult	33,314,284	31,907,820	1,406,464	-	-	-	33,314,284	31,907,820	1,406,464
156C O'Berry Neuro-Med Treatment Ctr-Adult	57,312,108	51,102,631	6,209,477	-	-	=	57,312,108	51,102,631	6,209,477
156D Julian F Keith ADATC - Adult	18,695,443	18,695,443	-	-		-	18,695,443	18,695,443	-
156E RJ Blackley ADATC - Adult	17,863,940	17,863,940	-	-	-	-	17,863,940	17,863,940	_
156F Walter B Jones ADATC - Adult	16,199,742	16,199,742	-	-	-	-	16,199,742	16,199,742	-

Summary of General Fund Appropriations Fiscal Year 2021-22 2021 Legislative Session

Menta	al Hith/Dev. Disabl./Subs. Abuse Serv.									
Budg	et Code 14460		Base Budget		Legislative Changes			Revised Budget		
Fund Code		Requirements	Receipts	Net Appropriation	Requirements	Receipts	Net Appropriation	Requirements	Receipts	Net Appropriation
1910	Reserves and Transfers	10,000,000	-	10,000,000	164,978,797	125,463,035	39,515,762	174,978,797	125,463,035	49,515,762
1991	Reserve - Indirect Cost	388,297	388,297	-	-	-	-	388,297	388,297	
xxxx	State Fiscal Recovery Fund	-	-	-	57,545,533	57,545,533	-	57,545,533	57,545,533	
Reser	ve for Salaries and Benefits									
N/A	Compensation Increase Reserve	-	-	-	7,048,546	-	7,048,546	7,048,546	-	7,048,546
N/A	Unfunded Liability Solvency Reserve	-	-	-	-	-	-	-	-	
N/A	State Retirement Contributions	-	-	-	2,626,466	-	2,626,466	2,626,466	-	2,626,466
N/A	State Health Plan	-	-	-	2,913,798	-	2,913,798	2,913,798	-	2,913,798
Divisi	onwide									
N/A	DSOHF Receipt Adjustment	-	-	-	-	(13,000,000)	13,000,000	-	(13,000,000)	13,000,000
N/A	Communication Accounts Adjustments	-	-	-	723,447	-	723,447	723,447	-	723,447
N/A	Base Budget Correction - DSOHF Receipts	-	-	-	-	34,572,175	(34,572,175)	-	34,572,175	(34,572,175)
N/A	Base Budget Correction - Communications	-	-	-	(723,447)	-	(723,447)	(723,447)	-	(723,447)
Total		\$1,601,236,593	\$813,466,768	\$787,769,825	\$265,408,805	\$210,049,253	\$55,359,552	\$1,866,645,398	\$1,023,516,021	\$843,129,377

Summary of General Fund Appropriations Fiscal Year 2022-23 2021 Legislative Session

Mental Hlth/Dev. Disabl./Subs. Abuse Serv.									
Budget Code 14460		Base Budget		<u>Le</u>	gislative Change	<u>s</u>]	Revised Budget	
Fund			Net			Net			Net
Code Fund Name	Requirements	Receipts	Appropriation	Requirements	Receipts	Appropriation	Requirements	Receipts	Appropriation
1110 Service Support	28,298,993	9,418,031	18,880,962	989,572	989,572	-	29,288,565	10,407,603	18,880,962
1160 MH/DD/SA Workforce Development	13,395,066	9,784,802	3,610,264	-	-	-	13,395,066	9,784,802	3,610,264
1262 Enforce Underage Drinking Laws	603,574	603,574	-	-	-	-	603,574	603,574	-
1271 Gen SA Prevention - Quality Improvement	10,100,829	9,635,020	465,809	-	-	-	10,100,829	9,635,020	465,809
1332 Targeted Substance Abuse Prevention	1,540,268	1,525,268	15,000	-	-	-	1,540,268	1,525,268	15,000
1422 Comm. Services - Single Stream Funding	276,855,816	-	276,855,816	-	-	-	276,855,816	-	276,855,816
1442 Comm. Substance Abuse Services-Child	3,416,397	3,416,397	-	-	-	-	3,416,397	3,416,397	-
1443 Community Services - Riddle Center	2,325,410	261,058	2,064,352	-	-	-	2,325,410	261,058	2,064,352
1444 Community Mental Health Services - Child	8,917,096	8,781,361	135,735	(347,076)	(347,076)	-	8,570,020	8,434,285	135,735
1445 Developmental Disability Services - Child	1,159,805	-	1,159,805	-	-	-	1,159,805	-	1,159,805
1451 Comm. Services - Traumatic Brain Injury	2,523,086	150,000	2,373,086	2,000,000	-	2,000,000	4,523,086	150,000	4,373,086
1452 PATH Homelessness	2,068,333	2,068,333	-	-	=	-	2,068,333	2,068,333	-
1461 Community Mental Health Services - Adult	26,209,032	14,991,364	11,217,668	15,715,682	638,527	15,077,155	41,924,714	15,629,891	26,294,823
1462 Developmental Disability Services - Adult	5,517,168	4,257,998	1,259,170	-	=	-	5,517,168	4,257,998	1,259,170
1463 Comm. Substance Abuse Services - Adult	101,913,125	56,785,138	45,127,987	-	-	-	101,913,125	56,785,138	45,127,987
1464 Community Crisis Services	45,463,702	249,500	45,214,202	2,807,749	1,307,749	1,500,000	48,271,451	1,557,249	46,714,202
1543 Whitaker School	5,713,784	4,481,821	1,231,963	-	-	-	5,713,784	4,481,821	1,231,963
1546 Wright School - Child	3,517,002	510	3,516,492	-	-	-	3,517,002	510	3,516,492
1561 Broughton Hospital - Adult	173,018,365	74,327,809	98,690,556	5,650,000	=	5,650,000	178,668,365	74,327,809	104,340,556
1562 Cherry Hospital - Adult	167,662,422	66,778,539	100,883,883	-	=	-	167,662,422	66,778,539	100,883,883
1563 Central Regional Hospital - Adult	230,006,861	98,877,770	131,129,091	-	-	-	230,006,861	98,877,770	131,129,091
1565 Caswell Developmental Center - Adult	101,949,669	91,097,079	10,852,590	-	-	-	101,949,669	91,097,079	10,852,590
1566 Murdoch Developmental Center - Adult	122,431,606	116,084,748	6,346,858	-	-	-	122,431,606	116,084,748	6,346,858
1567 J Iverson Riddle Dev. Center - Adult	72,479,649	67,152,995	5,326,654	-	-	-	72,479,649	67,152,995	5,326,654
156A Longleaf Neuro-Med Treatment Ctr-Adult	40,375,723	36,579,780	3,795,943	-	-	-	40,375,723	36,579,780	3,795,943
156B Black Mtn. Neuro-Med Trtmt Ctr-Adult	33,314,284	31,907,820	1,406,464	-	-	-	33,314,284	31,907,820	1,406,464
156C O'Berry Neuro-Med Treatment Ctr-Adult	57,312,108	51,102,631	6,209,477	-	=	-	57,312,108	51,102,631	6,209,477
156D Julian F Keith ADATC - Adult	18,695,443	18,695,443	-	-		=	18,695,443	18,695,443	
156E RJ Blackley ADATC - Adult	17,863,940	17,863,940	-	-	-	-	17,863,940	17,863,940	_
156F Walter B Jones ADATC - Adult	16,199,742	16,199,742	-	-	-	-	16,199,742	16,199,742	-

Summary of General Fund Appropriations Fiscal Year 2022-23 2021 Legislative Session

Menta	l Hlth/Dev. Disabl./Subs. Abuse Serv.									
Budge	et Code 14460		Base Budget		Lec	gislative Change	<u>s</u>	<u> </u>	Revised Budget	
Fund				Net			Net			Net
Code	Fund Name	Requirements	Receipts	Appropriation	Requirements	Receipts	Appropriation	Requirements	Receipts	Appropriation
1910	Reserves and Transfers	10,000,000	-	10,000,000	55,019,862	9,801,787	45,218,075	65,019,862	9,801,787	55,218,075
1991	Reserve - Indirect Cost	388,297	388,297	-	-	-	-	388,297	388,297	-
xxxx	State Fiscal Recovery Fund	-	-	-	-	-	-	-	-	
Reser	ve for Salaries and Benefits									
N/A	Compensation Increase Reserve	-	-	-	14,097,428	-	14,097,428	14,097,428	-	14,097,428
N/A	Unfunded Liability Solvency Reserve	-	-	-	694,603	694,603	-	694,603	694,603	-
N/A	State Retirement Contributions	-	-	ı	4,753,686	-	4,753,686	4,753,686	-	4,753,686
N/A	State Health Plan	-	-	-	4,503,143	-	4,503,143	4,503,143	-	4,503,143
Divisi	onwide									
N/A	DSOHF Receipt Adjustment	-	-	-	-	(13,000,000)	13,000,000	-	(13,000,000)	13,000,000
N/A	Communication Accounts Adjustments	-	-	-	723,449	-	723,449	723,449	-	723,449
N/A	Base Budget Correction - DSOHF Receipts	-	-	-	-	34,572,175	(34,572,175)	-	34,572,175	(34,572,175)
N/A	Base Budget Correction - Communications	-	-	-	(723,449)	-	(723,449)	(723,449)	-	(723,449)
Total		\$1,601,236,595	\$813,466,768	\$787,769,827	\$105,884,649	\$34,657,337	\$71,227,312	\$1,707,121,244	\$848,124,105	\$858,997,139

Summary of General Fund Total Requirements FTE Fiscal Year 2021-22 2021 Legislative Session

Budget	Code 14460	<u>Base</u>	<u>Legislative</u>	Changes	Revised
Fund Code	Fund Name	Total Requirements	Net Appropriation	Receipts	Total Requirements
1110	Service Support	208.000	-	-	208.000
1160	MH/DD/SA Workforce Development	-	-	-	
1262	Enforce Underage Drinking Laws	-	-	-	
1271	Gen SA Prevention - Quality Improvement	1.000	-	-	1.000
1332	Targeted Substance Abuse Prevention	1.000	-	-	1.000
1422	Comm. Services - Single Stream Funding	-	-	-	
1442	Comm. Substance Abuse Services-Child	-	-	-	
1443	Community Services - Riddle Center	26.000	-	-	26.000
1444	Community Mental Health Services - Child	1.000	-	-	1.000
1445	Developmental Disability Services - Child	-	-	-	
1451	Comm. Services - Traumatic Brain Injury	-	-	-	
1452	PATH Homelessness	-	-	-	
1461	Community Mental Health Services - Adult	-	-	-	
1462	Developmental Disability Services - Adult	-	-	-	
1463	Comm. Substance Abuse Services - Adult	10.000	-	-	10.000
1464	Community Crisis Services	-	-	-	
1543	Whitaker School	70.600	-	-	70.600
1546	Wright School - Child	40.700	-	-	40.700
1561	Broughton Hospital - Adult	1,439.000	-	-	1,439.000
1562	Cherry Hospital - Adult	1,347.100	-	-	1,347.100
1563	Central Regional Hospital - Adult	1,839.650	-	-	1,839.650
1565	Caswell Developmental Center - Adult	1,391.000	-	-	1,391.000
1566	Murdoch Developmental Center - Adult	1,667.000	-	-	1,667.000
1567	J Iverson Riddle Dev. Center - Adult	966.750	-	-	966.750
156A	Longleaf Neuro-Med Treatment Ctr-Adult	520.800	-	-	520.800
156B	Black Mtn. Neuro-Med Trtmt Ctr-Adult	468.000	-	-	468.000
156C	O'Berry Neuro-Med Treatment Ctr-Adult	761.000	-	-	761.000
156D	Julian F Keith ADATC - Adult	197.000	-	-	197.000
156E	RJ Blackley ADATC - Adult	157.000	-	-	157.000
156F	Walter B Jones ADATC - Adult	158.500	-	-	158.500
1910	Reserves and Transfers	-	-	3.000	3.000
1991	Reserve - Indirect Cost	-	-	-	
XXXX	State Fiscal Recovery Fund	-	-	-	
Total F	re	11,271.100		3.000	11,274.100

Summary of General Fund Total Requirements FTE Fiscal Year 2022-23 2021 Legislative Session

Budget	Code 14460	Base	Legislative Changes		Revised
Fund Code	Fund Name	Total Requirements	Net Appropriation	Receipts	Total Requirements
1110	Service Support	208.000	-	-	208.000
1160	MH/DD/SA Workforce Development	-	-	-	
1262	Enforce Underage Drinking Laws	-	-	-	
1271	Gen SA Prevention - Quality Improvement	1.000	-	-	1.000
1332	Targeted Substance Abuse Prevention	1.000	-	-	1.000
1422	Comm. Services - Single Stream Funding	-	-	-	
1442	Comm. Substance Abuse Services-Child	-	_	-	
1443	Community Services - Riddle Center	26.000	-	-	26.000
1444	Community Mental Health Services - Child	1.000	-	-	1.000
1445	Developmental Disability Services - Child	-	-	-	
1451	Comm. Services - Traumatic Brain Injury	-	-	-	
1452	PATH Homelessness	-	-	-	
1461	Community Mental Health Services - Adult	-	-	-	
1462	Developmental Disability Services - Adult	-	-	-	
1463	Comm. Substance Abuse Services - Adult	10.000	-	-	10.000
1464	Community Crisis Services	-	-	-	
1543	Whitaker School	70.600	-	-	70.600
1546	Wright School - Child	40.700	-	-	40.700
1561	Broughton Hospital - Adult	1,439.000	-	-	1,439.000
1562	Cherry Hospital - Adult	1,347.100	-	-	1,347.100
1563	Central Regional Hospital - Adult	1,839.650	_	_	1,839.650
1565	Caswell Developmental Center - Adult	1,391.000	_	_	1,391.000
1566	Murdoch Developmental Center - Adult	1,667.000	-	-	1,667.000
1567	J Iverson Riddle Dev. Center - Adult	966.750	-	-	966.750
156A	Longleaf Neuro-Med Treatment Ctr-Adult	520.800	-	-	520.800
156B	Black Mtn. Neuro-Med Trtmt Ctr-Adult	468.000	-	-	468.000
156C	O'Berry Neuro-Med Treatment Ctr-Adult	761.000	-	-	761.000
156D	Julian F Keith ADATC - Adult	197.000	_	-	197.000
156E	RJ Blackley ADATC - Adult	157.000	_	-	157.000
156F	Walter B Jones ADATC - Adult	158.500	_	-	158.500
1910	Reserves and Transfers	-	_	3.000	3.000
1991	Reserve - Indirect Cost	-	_	-	
xxxx	State Fiscal Recovery Fund	-	-	-	
Total F	TE	11,271.100		3.000	11,274.100

Recommended Base Budget			FY 2021-22	FY 2022-23
Requirements	,	\$	1,601,236,593 \$	1,601,236,595
Less: Receipts	\$	\$ _	813,466,768	813,466,768
Net Appropriation	;	\$ <u>_</u>	787,769,825 \$	787,769,827
FTE			11,271.100	11,271.100
Legislative Changes				
Reserve for Salaries and Benefits				
168 Compensation Increase Reserve	Requirements	\$	7,048,546R	\$ 14,097,428R
Provides funding for a salary increase of 2.5% in FY 2021-22, and an additional salary increase of 2.5% in FY 2022-23. Also provides funding for teachers paid based on the teacher salary schedule.	Less: Receipts Net Appropriation FTE	\$_ \$	7,048,546	\$ <u>-</u> \$ 14,097,428
169 State Retirement Contributions	Poquiromonto	\$	1 227 261 P	\$ 2.724.007P
Increases the State's contribution for members of the	Requirements	Ψ	1,237,261 R 1,389,205 NR	\$ 2,734,997R 2,018,689NR
Teachers' and State Employees' Retirement System (TSERS) supported by the General Fund to fund the actuarially	Less: Receipts	\$_	<u>-</u> !	\$
determined contribution and retiree medical premiums, and to provide one-time cost-of-living supplements to retirees of 2% in FY 2021-22 and 3% in FY 2022-23.	Net Appropriation FTE	\$	2,626,466 -	\$ 4,753,686 -
170 State Health Plan	Requirements	\$	2,913,798R	\$ 4,503,143R
Provides additional funding to continue health benefit	Less: Receipts	\$_		\$
coverage for enrolled active employees supported by the General Fund for the 2021-23 fiscal biennium.	Net Appropriation FTE	\$	2,913,798	\$ 4,503,143 -
171 Unfunded Liability Solvency Reserve	Requirements	\$	- !	\$ 694,603NF
Allocates funds from the Unfunded Liability Solvency Reserve	Less: Receipts	\$		\$ 694,603NF
to pay additional contributions to the Teachers' and State Employees' Retirement System and Retiree Health Benefit Fund.	Net Appropriation FTE	\$	- :	\$ <u>-</u>
State Fiscal Recovery Fund	Requirements	\$	- \$	
Fund Code: xxxx	Less: Receipts	\$	- \$	-
	Net Appropriation	\$	- \$	
	FTE		-	-
172 State Fiscal Recovery Fund - Premium Pay Bonuses	Requirements	\$	16,945,533NR	\$ -
Fund Code: xxxx	Less: Receipts	\$_	16,945,533NR	\$ <u> </u>
Provides a \$1,000 bonus for full-time State employees and local education employees, regardless of funding source. Also provides an additional \$500 bonus to employees in at least one of the following employee groups: 1) Employees with an annual salary of less than \$75,000, 2) Law enforcement officers, 3) Employees in the Department of Public Safety, Division of Adult Correction and Juvenile Justice, with job duties requiring frequent in-person contact, or 4) Employees of the Department of Health and Human Services in a position at a 24-hour residential or treatment facility.	Net Appropriation FTE	\$	-	- -

Conference Report on the Base, Capital and Expansion Budget		FY 2021-22	FY 2022-23
173 Temporary Funding Assistance for ICF/IIDs Fund Code: xxxx	•	\$ 12,600,000 NR \$ 12,600,000 NR	
Provides funds from the State Fiscal Recovery Fund to local management entities/managed care organizations (LME/MCOs) for temporary funding assistance for intermediate care facilities for individuals with intellectual disabilities (ICF/IID) services on a per diem basis. Funds are to assist with additional costs to these facilities incurred due to the COVID-19 public health emergency.	Net Appropriation FTE		\$ -
174 Forsyth & Mecklenburg Counties Crisis Behavioral Health Program Joint Partnerships Fund Code: xxxx	•	\$ 25,000,000 NR \$ 25,000,000 NR	
Provides funds from the State Fiscal Recovery Fund for Forsyth and Mecklenburg Counties for crisis behavioral health joint partnerships with local hospital systems, local behavioral health crisis centers, local emergency services providers, and LME/MCOs.	Net Appropriation FTE	-	\$ -
175 Incident Response Improvement System Fund Code: xxxx	•	\$ 2,500,000 NR	
Provides funds from the State Fiscal Recovery Fund to replace the Incident Response Improvement System, a web-based application through which service providers are required to report incidents that may affect the health and safety of individuals receiving publicly funded behavioral health services.	Less: Receipts Net Appropriation FTE	\$2,500,000NR \$	\$ \$
176 Brynn Marr Hospital Fund Code: xxxx	•	\$ 500,000 NR	
Provides funds from the State Fiscal Recovery Fund for Brynn Marr Hospital, Inc., a psychiatric hospital in Onslow County.	Less: Receipts Net Appropriation FTE	\$500,000 NR \$ -	\$ <u>-</u> \$ -
State Fiscal Recovery Fund Revised Budget	•		\$ - \$ -
	Net Appropriation	\$ 0 :	-
	FTE	-	-
Service Support Fund Code: 1110	•	, ,	\$ 28,298,993 \$ 9,418,031
	Net Appropriation	\$ 18,880,960	\$ 18,880,962
	FTE	208.000	208.000
177 MHBG - Administration Fund Code: 1110	•	\$ 123,120R \$ 123,120R	\$ 123,120R \$ 123,120R
Adjusts funding for administration from the federal Community Mental Health Services Block Grant (MHBG) to reflect actual costs. Total MHBG funding for this purpose is \$323,120 in each year of the biennium.	Net Appropriation FTE		\$ - 123,120K
178 SABG - Administration Fund Code: 1110	Requirements	\$ 866,452R	\$ 866,452R
Adjusts funding for administration from the federal Substance Abuse Prevention and Treatment Block Grant (SABG) to reflect actual costs. Total SABG funding for this purpose is \$1.3 million in each year of the biennium.	Less: Receipts Net Appropriation FTE	\$ 866,452 R \$ -	\$ 866,452 R \$ -

\$1.3 million in each year of the biennium.

			 2022-23
Service Support Revised Budget	Requirements	29,288,563	\$ 29,288,565
	Less: Receipts	10,407,603	\$ 10,407,603
	Net Appropriation \$	18,880,960	\$ 18,880,962
	FTE	208.000	208.000
MH/DD/SA Workforce Development	Requirements	13,395,066	\$ 13,395,066
Fund Code: 1160	Less: Receipts	9,784,802	\$ 9,784,802
	Net Appropriation	3,610,264	\$ 3,610,264
	FTE	-	-
179 No direct change	Requirements	-	\$ -
	Less: Receipts	-	\$ -
	Net Appropriation \$	-	\$ -
	FTE	-	-
MH/DD/SA Workforce Development Revised Budget		13,395,066	\$ 13,395,066
	Less: Receipts	9,784,802	\$ 9,784,802
	Net Appropriation \$	3,610,264	\$ 3,610,264
	FTE	-	-
Enforce Underage Drinking Laws	Requirements	603,574	\$ 603,574
Fund Code: 1262	Less: Receipts	603,574	\$ 603,574
	Net Appropriation \$	0	\$ 0
	FTE	-	-
180 No direct change	Requirements		\$ -
		-	\$ _
	Net Appropriation \$	-	\$ -
	FTE	-	-
Enforce Underage Drinking Laws Revised Budget	Requirements	603,574	\$ 603,574
	Less: Receipts	603,574	\$ 603,574
	Net Appropriation \$	0	\$ 0
	FTE	-	-
General Prevention - Quality Improvement	Requirements	10,100,829	\$ 10,100,829
Fund Code: 1271	Less: Receipts	9,635,020	\$ 9,635,020
	Net Appropriation \$	465,809	\$ 465,809
	FTE	1.000	1.000
181 No direct change	Requirements		\$ -
	•	-	\$ -
	Net Appropriation \$	-	\$ -
	FTE	-	-
General Prevention - Quality Improvement Revised	Requirements	10,100,829	\$ 10,100,829
Budget	Less: Receipts	9,635,020	\$ 9,635,020
	Net Appropriation \$	465,809	\$ 465,809
	FTE	1.000	1.000

Conference Report on the Base, Capital and Expansion Budget		FY 2021-22	<u>F</u>	<u>/ 2022-23</u>
Targeted Substance Abuse Prevention	Requirements \$	1,540,268	\$	1,540,268
Fund Code: 1332	Less: Receipts \$	1,525,268	\$	1,525,268
	Net Appropriation \$	15,000	\$	15,000
	FTE	1.000		1.000
182 No direct change	Requirements \$	-	\$	-
	Less: Receipts \$		\$_	-
	Net Appropriation \$	-	\$	-
	FTE	-		-
Targeted Substance Abuse Prevention Revised Budget	Requirements \$	1,540,268	\$	1,540,268
	Less: Receipts \$	1,525,268	\$	1,525,268
	Net Appropriation \$	15,000	\$	15,000
	FTE	1.000		1.000
Single Stream Funding	Requirements \$	276,855,816	\$	276,855,816
Fund Code: 1422	Less: Receipts \$	-	\$	-
	Net Appropriation \$	276,855,816	\$	276,855,816
	FTE	-		-
183 No direct change	Requirements \$	_	\$	-
	Less: Receipts \$	-	\$	-
	Net Appropriation \$	-	\$	-
	FTE	-		-
Single Stream Funding Revised Budget	Requirements \$	276,855,816	\$	276,855,816
	Less: Receipts \$	-	\$	
	Net Appropriation \$	276,855,816	\$	276,855,816
	FTE	-		-
Community Substance Abuse Services - Child	Requirements \$	3,416,397	\$	3,416,397
Fund Code: 1442	Less: Receipts \$	3,416,397	\$	3,416,397
	Net Appropriation \$	0	\$	0
	FTE	-		-
184 No direct change	Requirements \$	_	\$	_
	Less: Receipts \$	_	\$	_
	Net Appropriation \$		\$	-
	FTE	-		-
Community Substance Abuse Services - Child Revised	Requirements \$	3,416,397	\$	3,416,397
Budget	Less: Receipts \$	3,416,397	\$	3,416,397
	Net Appropriation \$	0	\$	0
	FTE	-		-
Riddle Center	Requirements \$	2,325,410	\$	2,325,410
Fund Code: 1443	Less: Receipts \$	261,058	\$	261,058
	Net Appropriation \$	2,064,352	\$	2,064,352
	FTE	26.000		26.000

2,325,410 261,058 2,064,352 26.000 8,917,096 8,781,361 135,735 1.000 (347,076)R (347,076)R
261,058 2,064,352 26.000 8,917,096 8,781,361 135,735 1.000 (347,076) R
261,058 2,064,352 26.000 8,917,096 8,781,361 135,735 1.000 (347,076) R
261,058 2,064,352 26.000 8,917,096 8,781,361 135,735 1.000 (347,076) R
2,064,352 26.000 8,917,096 8,781,361 135,735 1.000 (347,076) R
26.000 8,917,096 8,781,361 135,735 1.000 (347,076)R
8,917,096 8,781,361 135,735 1.000 (347,076)R
8,781,361 135,735 1.000 (347,076)R
135,735 1.000 (347,076)R
1.000 (347,076)R
(347,076)R
(247 076) D
(347,070) K
-
8,570,020
8,434,285
135,735
1.000
1,159,805
1,159,805
-
_
_
-
1,159,805
1,159,805
-
2,523,086
150,000
2,373,086
<u> </u>
1,600,000R
_

Conference Report on the Base, Capital and Expansion Budget		FY 2021-22 FY 202		FY 2022-23	
189 Traumatic Brain Injury Pilot Fund Code: 1451	Requirements Less: Receipts	\$ \$	900,000 N		300,000NR
Provides funds to continue the adult and pediatric TBI pilot program established in S.L. 2017-57 Sec. 11F.9. These funds also reimburse the contractor for uncompensated activities related to this pilot program undertaken during FY 2019-20 and FY 2020-21.	Net Appropriation FTE	· -			300,000
190 Mt. Olive Family Medicine Center Concussion Clinic Fund Code: 1451	Requirements Less: Receipts	\$ \$	100,000 N		100,000NR
Provides a directed grant to Mt. Olive Family Medicine Center, Inc., a nonprofit in Wayne County, to support its Concussion Clinic and provide concussion education, baseline testing, and post-concussion assessment and care to schools and adolescent athletes in eastern North Carolina.	Net Appropriation FTE	· -	100,000		100,000
Traumatic Brain Injury Revised Budget	Requirements	\$	5,123,086	\$	4,523,086
	Less: Receipts	\$	150,000	\$	150,000
	Net Appropriation	\$	4,973,086	\$	4,373,086
	FTE		-		-
Path Homelessness	Requirements	\$	2,068,333	\$	2,068,333
Fund Code: 1452	Less: Receipts	\$	2,068,333	\$	2,068,333
	Net Appropriation	\$	0	\$	0
	FTE		-		-
191 No direct change	Requirements Less: Receipts	\$ \$	- -	\$	-
	Net Appropriation FTE	\$	- -	\$	- -
Path Homelessness Revised Budget	Requirements	\$	2,068,333	\$	2,068,333
	Less: Receipts	\$	2,068,333	\$	2,068,333
	Net Appropriation	\$	0	\$	0
	FTE		-		-
Community Mental Health Services - Adult	Requirements	\$	26,209,032	\$	26,209,032
Fund Code: 1461	Less: Receipts	\$	14,991,364	\$	14,991,364
	Net Appropriation	\$	11,217,668	\$	11,217,668
	FTE		-		-
192 Transitions to Community Living Initiative Fund Code: 1461	Requirements	\$	15,077,155R	\$	15,077,155R
Completes the phased-in implementation of the Transitions to	Less: Receipts	\$_	<u> </u>		<u> </u>
Community Living Initiative (TCLI) to ensure compliance with the 2012 US Department of Justice settlement. This funding expands the number of individuals transitioning into housing slots, increases the number of referrals to supported employment, and serves more individuals in Assertive Community Treatment. The revised net appropriation for TCLI across all Health and Human Services divisions is \$68.2 million in each year of the biennium.	Net Appropriation FTE	1 \$	15,077,155	•	15,077,155 -

Conference Report on the Base, Capital and Expansion Budget			FY 2021-22	FY 2022-23		
193 MHBG - First Psychotic Symptom Treatment Fund Code: 1461 Adjusts funding for first psychotic symptom treatment for individuals with early serious mental illness through the federal MHBG due to changes in the required set-aside, which is now 10%. The revised total requirements for this purpose are \$4.2 million in FY 2021-22 and \$2.6 million in FY 2022-23.	Requirements Less: Receipts Net Appropriation FTE	\$ \$ \$	2,228,399 R 2,228,399 R - -		638,527R 638,527R - -	
Community Mental Health Services - Adult Revised Budget	Requirements Less: Receipts Net Appropriation	\$ \$ \$	43,514,586 17,219,763 26,294,823	\$ \$	41,924,714 15,629,891 26,294,823	
	FTE		-		-	
Community Developmental Disability Services - Adult Fund Code: 1462	Requirements Less: Receipts	\$	5,517,168 4,257,998	\$ \$	5,517,168 4,257,998	
	Net Appropriation FTE	•	1,259,170	Þ	1,259,170	
194 No direct change	Requirements Less: Receipts Net Appropriation FTE	\$ \$ \$	- - - -	\$ \$_ \$	- - - -	
Community Developmental Disability Services - Adult Revised Budget	Requirements Less: Receipts Net Appropriation	\$ \$ \$	5,517,168 4,257,998 1,259,170	\$ \$	5,517,168 4,257,998 1,259,170	
	FTE		-		-	
Community Substance Abuse Services - Adult Fund Code: 1463	Requirements Less: Receipts Net Appropriation FTE	\$ \$ \$	101,913,125 56,785,138 45,127,987	\$ \$ \$	101,913,125 56,785,138 45,127,987	
195 No direct change	Requirements Less: Receipts Net Appropriation FTE	\$ \$ \$	- - - -	\$ \$_ \$	- - - -	
Community Substance Abuse Services - Adult Revised Budget	Requirements Less: Receipts Net Appropriation	\$ \$	101,913,125 56,785,138 45,127,987	\$ \$	101,913,125 56,785,138 45,127,987	
	FTE		10.000		10.000	
Community Crisis Services Fund Code: 1464	Requirements Less: Receipts Net Appropriation	\$ \$ \$	45,463,702 249,500 45,214,202	\$ \$	45,463,702 249,500 45,214,202	
	FTE		-		-	
196 Dix Crisis Intervention Center Fund Code: 1464	Requirements Less: Receipts	\$ \$	1,500,000N	R \$	1,500,000NR -	
Provides funding for a behavioral health urgent care pilot program at Dix Crisis Intervention Center in Onslow County.	Net Appropriation FTE	\$	1,500,000	\$	1,500,000 -	

Conference Report on the Base, Capital and Expansion Budget		FY 2021-22	FY	2022-23
197 MHBG - Crisis Services Fund Code: 1464	Requirements \$ Less: Receipts \$			1,307,749R 1,307,749R
Adjusts funding for crisis services through the federal MHBG due to the new 5% crisis set-aside. The revised total requirements for this purpose are \$1.6 million in FY 2021-22 and \$1.3 million in FY 2022-23.	Net Appropriation \$		\$	-
Community Crisis Services Revised Budget	Requirements \$	48,533,000	\$	48,271,451
	Less: Receipts \$	1,818,798	\$	1,557,249
	Net Appropriation \$	46,714,202	\$	46,714,202
	FTE	-		
Whitaker School	Requirements \$	5,713,784	\$	5,713,784
Fund Code: 1543	Less: Receipts \$	4,481,821	\$	4,481,821
	Net Appropriation \$	1,231,963	\$	1,231,963
	FTE	70.600		70.600
198 No direct change	Requirements \$	-	\$	_
	Less: Receipts \$		\$_	
	Net Appropriation \$ FTE	-	\$	-
Whitaker School Revised Budget	Requirements \$	5,713,784	\$	5,713,784
	Less: Receipts \$	4,481,821	\$	4,481,821
	Net Appropriation \$	1,231,963	\$	1,231,963
	FTE	70.600		70.600
Wright School - Child	Requirements \$	3,517,002	\$	3,517,002
Fund Code: 1546	Less: Receipts \$	510	\$	510
	Net Appropriation \$	3,516,492	\$	3,516,492
	FTE	40.700		40.700
199 No direct change	Requirements \$	-	\$	_
	Less: Receipts \$		\$_	
	Net Appropriation \$ FTE	-	\$	-
Wright School - Child Revised Budget	Requirements \$	3,517,002	\$	3,517,002
	Less: Receipts \$	510	\$	510
	Net Appropriation \$	3,516,492	\$	3,516,492
	FTE	40.700		40.700
Broughton Hospital Fund Code: 1561	Requirements \$		\$	173,018,365
Fullu Coue. 1301	Less: Receipts \$		\$	74,327,809
	Net Appropriation \$	98,690,556	\$	98,690,556
	FTE	1,439.000		1,439.000
200 Broughton Hospital Building Reserves Fund Code: 1561	Requirements \$ Less: Receipts \$		\$ \$_	5,650,000R -
Increases funding for operations, including utilities and maintenance agreements, at the new Broughton Hospital.	Net Appropriation \$ FTE	5,650,000	\$	5,650,000

Cherry Hospital Fund Code: 1562	Requirements Less: Receipts Net Appropriation FTE Requirements Less: Receipts Net Appropriation FTE	74,327,809 104,340,556 1,439.000 167,662,422 66,778,539	\$ \$ \$	178,668,365 74,327,809 104,340,556 1,439.000
	Net Appropriation \$ FTE Requirements Less: Receipts Net Appropriation \$	104,340,556 1,439.000 167,662,422 66,778,539	\$	104,340,556 1,439.000
	Requirements \$Less: Receipts \$Net Appropriation \$	1,439.000 6 167,662,422 6 66,778,539	\$	1,439.000
	Requirements \$ Less: Receipts \$ Net Appropriation \$	6 167,662,422 6 66,778,539		
	Less: Receipts \$	66,778,539		167 660 400
Fund Code: 1562	Net Appropriation \$, -,	\$	167,662,422
		100,883,883	_	66,778,539
	FTE		\$	100,883,883
		1,347.100		1,347.100
201 No direct change	Requirements \$		\$	-
	Less: Receipts \$	i	\$_	-
	Net Appropriation \$	-	\$	-
	FTE	-		-
Cherry Hospital Revised Budget	Requirements \$	- , ,	\$	167,662,422
	Less: Receipts \$	66,778,539	\$	66,778,539
	Net Appropriation \$	100,883,883	\$	100,883,883
	FTE	1,347.100		1,347.100
Central Regional Hospital	Requirements \$	230,006,861	\$	230,006,861
Fund Code: 1563	Less: Receipts \$	98,877,770	\$	98,877,770
	Net Appropriation \$	131,129,091	\$	131,129,091
	FTE	1,839.650		1,839.650
202 No direct change	Requirements \$		\$	-
	Less: Receipts \$	-	\$	-
	Net Appropriation \$	-	\$	-
	FTE	-		-
Central Regional Hospital Revised Budget	Requirements \$	230,006,861	\$	230,006,861
	Less: Receipts \$	98,877,770	\$	98,877,770
	Net Appropriation \$	131,129,091	\$	131,129,091
	FTE	1,839.650		1,839.650
Caswell Developmental Center	Requirements \$	101,949,669	\$	101,949,669
Fund Code: 1565	Less: Receipts \$	91,097,079	\$	91,097,079
	Net Appropriation \$	10,852,590	\$	10,852,590
	FTE	1,391.000		1,391.000
203 No direct change	Requirements \$; -	\$	
	Less: Receipts		\$	-
	Net Appropriation \$	-	\$	-
	FTE	-		-
Caswell Developmental Center Revised Budget	Requirements \$	101,949,669	\$	101,949,669
	Less: Receipts \$	91,097,079	\$	91,097,079
	Net Appropriation \$	10,852,590	\$	10,852,590
	FTE	1,391.000		1,391.000

Conference Report on the Base, Capital and Expansion Budget		FY 2021-22	FY	2022-23
Murdoch Developmental Center Fund Code: 1566	Requirements \$		\$	122,431,606
Fulld Code: 1566	Less: Receipts \$	116,084,748	\$	116,084,748
	Net Appropriation \$	6,346,858	\$	6,346,858
	FTE	1,667.000		1,667.000
204 No direct change	Requirements \$	-	\$	-
	Less: Receipts \$		\$	
	Net Appropriation \$	-	\$	-
	FTE	-		-
Murdoch Developmental Center Revised Budget	Requirements \$		\$	122,431,606
	Less: Receipts \$	116,084,748	\$	116,084,748
	Net Appropriation \$	6,346,858	\$	6,346,858
	FTE	1,667.000		1,667.000
J. Iverson Developmental Center	Requirements \$	72,479,649	\$	72,479,649
Fund Code: 1567	Less: Receipts \$		\$	67,152,995
	Net Appropriation \$	5,326,654	\$	5,326,654
	FTE	966.750		966.750
205 No direct change	Requirements \$	_	\$	_
	Less: Receipts \$	_	\$	_
	Net Appropriation \$		\$	
	FTE	-		-
J. Iverson Developmental Center Revised Budget	Requirements \$	72,479,649	\$	72,479,649
	Less: Receipts \$	67,152,995	\$	67,152,995
	Net Appropriation \$	5,326,654	\$	5,326,654
	FTE	966.750		966.750
Longleaf Neuro-Medical Treatment Center	Requirements \$	40,375,723	\$	40,375,723
Fund Code: 156A	Less: Receipts \$	36,579,780	\$	36,579,780
	Net Appropriation \$	3,795,943	\$	3,795,943
	FTE	520.800		520.800
206 No direct change	Requirements \$	-	\$	-
	Less: Receipts \$	-	\$	-
	Net Appropriation \$	-	\$	-
	FTE	-		-
Longleaf Neuro-Medical Treatment Center Revised	Requirements \$	40,375,723	\$	40,375,723
Budget	Less: Receipts \$		\$	36,579,780
	Net Appropriation \$	3,795,943	\$	3,795,943
	FTE	520.800		520.800
Black Mountain Neuro-Medical Treatment Center	Requirements \$	33,314,284	\$	33,314,284
Fund Code: 156B	Less: Receipts \$		\$	31,907,820
	Net Appropriation \$		\$	1,406,464
	FTE	468.000		468.000

Conference Report on the Base, Capital and Expansion Budget		FY 2021-22	<u>FY</u>	2022-23
207 No direct change	Requirements \$	-	\$	-
	Less: Receipts \$		\$	
	Net Appropriation \$	-	\$	-
	FTE	-		-
Black Mountain Neuro-Medical Treatment Center	Requirements \$	33,314,284	\$	33,314,284
Revised Budget	Less: Receipts \$	31,907,820	\$	31,907,820
	Net Appropriation \$	1,406,464	\$	1,406,464
	FTE	468.000		468.000
O'Berry Neuro-Medical Treatment Center	Requirements \$	57,312,108	\$	57,312,108
Fund Code: 156C	Less: Receipts \$	51,102,631	\$	51,102,631
	Net Appropriation \$	6,209,477	\$	6,209,477
	FTE	761.000		761.000
208 No direct change	Requirements \$	-	\$	-
	Less: Receipts \$		\$_	
	Net Appropriation \$	-	\$	=
	FTE	-		-
O'Berry Neuro-Medical Treatment Center Revised	Requirements \$	57,312,108	\$	57,312,108
Budget	Less: Receipts \$	51,102,631	\$	51,102,631
	Net Appropriation \$	6,209,477	\$	6,209,477
	FTE	761.000		761.000
Julian F. Keith ADATC	Requirements \$	18,695,443	\$	18,695,443
Julian F. Keith ADATC Fund Code: 156D	Less: Receipts \$	18,695,443	\$	18,695,443
	Net Appropriation \$	0	\$	0
	FTE	197.000		197.000
209 No direct change	Requirements \$	-	\$	-
	Less: Receipts \$		\$_	
	Net Appropriation \$	-	\$	-
	FTE	-		-
Julian F. Keith ADATC Revised Budget	Requirements \$	18,695,443	\$	18,695,443
	Less: Receipts \$	18,695,443	\$	18,695,443
	Net Appropriation \$	0	\$	0
	FTE	197.000		197.000
R. J. Blackley ADATC	Requirements \$	17,863,940	\$	17,863,940
Fund Code: 156E	Less: Receipts \$	17,863,940	\$	17,863,940
	Net Appropriation \$	0	\$	0
	FTE	157.000		157.000
210 No direct change	Requirements \$	_	\$	-
	Less: Receipts \$		\$_	
	Net Appropriation \$ FTE	-	\$	-

Conference Report on the Base, Capital and Expansion Budget			FY 2021-22	FY 2022-23		
R. J. Blackley ADATC Revised Budget	Requirements	\$	17,863,940	\$	17,863,940	
	Less: Receipts	\$	17,863,940	\$	17,863,940	
	Net Appropriation	\$	0	\$	0	
	FTE		157.000		157.000	
Walter B. Jones ADATC	Requirements	\$	16,199,742	\$	16,199,742	
Fund Code: 156F	Less: Receipts	\$	16,199,742	\$	16,199,742	
	Net Appropriation	\$	0	\$	0	
	FTE		158.500		158.500	
211 No direct change	Requirements	\$	-	\$	-	
	Less: Receipts	\$_	_	\$		
	Net Appropriation	\$	-	\$	-	
	FTE		-			
Walter B. Jones ADATC Revised Budget	Requirements	\$	16,199,742	\$	16,199,742	
	Less: Receipts	\$	16,199,742	\$	16,199,742	
	Net Appropriation	\$	0	\$	0	
	FTE		158.500		158.500	
Reserves and Transfers	Requirements	\$	10,000,000	\$	10,000,000	
Fund Code: 1910	Less: Receipts	\$	-	\$	-	
	Net Appropriation	\$	10,000,000	\$	10,000,000	
	FTE		-		-	
212 Electronic Health Records for State Facilities Fund Code: 1910	Requirements Less: Receipts	\$ \$	20,000,000 N	R \$	30,000,000NF	
Provides funding for technology upgrades and electronic health record system development at State-operated healthcare facilities to enhance services and patient safety.	Net Appropriation FTE	_	20,000,000	\$	30,000,000	
213 Group Homes Bridge Funding Fund Code: 1910	Requirements	\$	1,800,000 N		-	
Provides funding to group homes for temporary, short-term	Less: Receipts Net Appropriation	\$_ \$	1,800,000	\$ \$	-	
financial assistance in the form of monthly payments on behalf of residents meeting specified criteria.	FTE	Ψ	-	٣	-	
214 Group Homes Stabilization and Transition Fund Code: 1910	Requirements Less: Receipts	\$ \$	10,000,000R	\$ \$	10,000,000R	
Provides funding to incentivize the development of Medicaid services to support the needs of recipients living in community-based group homes, to establish new rate models and methodologies, to increase the payments to LME/MCOs to facilitate transition to a more appropriate and sustainable service funding model, and to continue the existing funding and rate structure to offset loss of bridge funding.	Net Appropriation FTE	_	10,000,000	\$	10,000,000	
215 Surry County Addiction Treatment Fund Code: 1910	Requirements	\$	500,000 N	R \$	-	
Provides funds for Partners Health Management to address the needs of individuals in Surry County struggling with addiction.	Less: Receipts Net Appropriation FTE	\$_ \$	500,000	\$		

Conference Report on the Base, Capital and Expansion Budget

216 Hope Alive

Fund Code: 1910

Provides a directed grant to Hope Alive Inc., a nonprofit in Robeson County, for substance use disorder treatment and recovery services.

217 Aces for Autism Fund Code: 1910

Provides a directed grant to Aces for Autism, a nonprofit in Pitt County, to serve individuals with autism spectrum disorder.

218 Hope Restorations Fund Code: 1910

Provides a directed grant to Hope Restorations, Inc., a nonprofit in Kinston, to provide paid employment, training, and other support to adults recovering from addictions.

219 The Anchor Holds NC Fund Code: 1910

Provides a directed grant to the Anchor Holds, Inc., a nonprofit in Nash County, to provide services to individuals with substance use disorder.

220 Wilkes Recovery Revolution Fund Code: 1910

Provides a directed grant to Wilkes Recovery Revolution, Inc., a nonprofit in Wilkes County. Funds will be used to address the needs of individuals struggling with addiction.

221 GiGi's Playhouse Fund Code: 1910

Provides a directed grant to Gigi's Playhouse, Inc., a nonprofit that provides services to individuals with Down syndrome and their families. The Raleigh location will receive \$400,000 and the Charlotte location will receive \$100,000.

222 Fellowship Hall, Inc. Fund Code: 1910

Provides a directed grant to Fellowship Hall, Inc., a nonprofit drug and alcohol recovery center in Greensboro, NC.

223 Safer Communities Ministry Fund Code: 1910

Provides a directed grant to Safer Communities Ministry, Inc., a nonprofit in Union County that provides rehabilitation services to inmates, ex-offenders, addicts, and their families.

224 Reality Ministries Fund Code: 1910

Provides a directed grant to Reality Ministries, Inc., a nonprofit in Durham, NC that serves individuals with developmental disabilities.

225 Ground 40 Ministries

Fund Code: 1910

Provides a directed grant to Ground 40 Ministries, a nonprofit in Union County that provides substance abuse treatment services.

226 Dew4Him Ministries

Fund Code: 1910

Provides a directed grant to Dew4Him Ministries, Inc., a nonprofit in Wake County that provides substance abuse treatment and services to women.

ь	Y	20)21	-22
_				

FY 2022-23

Requirements	\$ 5,000,000NR	\$ 5,000,000NR
Less: Receipts	\$ <u>-</u>	\$ <u> </u>
Net Appropriation	\$ 5,000,000	\$ 5,000,000
ETE	_	_

Requirements \$	100,000NR \$	100,000NR
Less: Receipts \$	<u>-</u> \$	<u>=</u>
Net Appropriation \$	100,000 \$	100,000
FTE	-	-

Requirements	\$	250,000 NF	₹ \$	-
Less: Receipts	\$_	<u>-</u>	\$	-
Net Appropriation	\$	250,000	\$	-
FTE		-		-

Requirements	\$ 50,000NR	\$ -
Less: Receipts	\$ <u>-</u>	\$
Net Appropriation	\$ 50,000	\$ -
FTE	-	-

Requirements	\$ 500,000	NR \$	
Less: Receipts	\$ -	\$	
Net Appropriation	\$ 500,000	\$	
FTE	-		

Requirements	\$ 500,000NR	\$	
Less: Receipts	\$ =	\$	
Net Appropriation	\$ 500,000	\$	
FTE	-		

100,000NR \$

Less. Receipts	Ψ	<u> </u>	Ψ_	_
Net Appropriation	\$	100,000	\$	-
FTE		-		-
Requirements	\$	150,000NR	\$	-
Less: Receipts	\$	-	\$	-
Net Appropriation	\$	150,000	\$	-
FTE		_		-

Requirements

Requirements	\$ 50,000NR	\$ 50,000	NR
Less: Receipts	\$ -	\$ -	•
Net Appropriation	\$ 50,000	\$ 50,000	,
FTE	-	-	

Requirements	\$ 44,362NR	\$ 68,075NR
Less: Receipts	\$ <u>-</u>	\$ <u>-</u>
Net Appropriation	\$ 44,362	\$ 68,075
FTE	-	-

Requirements	\$ 200,000NR	\$
Less: Receipts	\$ <u>-</u>	\$
Net Appropriation	\$ 200,000	\$
FTE	_	

Conference Report on the Base, Capital and Expansion Budget		FY 2021-22	FY 2022-23
227 Living Free Ministries Fund Code: 1910	Requirements	\$ 21,400 NR	-
Provides a directed grant to Living Free Ministries, Inc., a nonprofit in Alamance County that provides substance abuse treatment and recovery services.	Less: Receipts Net Appropriation FTE	\$ <u>-</u> \$ 21,400	\$
228 The Enrichment Center Fund Code: 1910	Requirements Less: Receipts	\$ 250,000 NR \$ -	: \$ - : \$ -
Provides a directed grant to The Enrichment Center- An Affiliated Chapter of the ARC, a nonprofit in Winston-Salem that provides services for adults with intellectual and developmental disabilities.	Net Appropriation FTE	· 	\$ -
229 MHBG - Adult/Child Mental Health Services Fund Code: 1910	Requirements	\$ 8,326,782R	\$ (1,404,961)R
Adjusts federal MHBG receipts for mental health services based on availability. Total MHBG funding for this purpose is \$26.9 million in FY 2021-22 and \$17.1 million in FY 2022-23.	Less: Receipts Net Appropriation FTE	\$ 8,326,782 R \$ -	\$ (1,404,961)R \$ -
230 MHBG - Adult/Child Mental Health Services Positions Fund Code: 1910	Requirements	\$ 350,150R \$ 350,150R	\$ 350,150R \$ 350.150R
Adjusts funding for adult and child mental health services through the federal MHBG to establish 3 new positions: 2 mental health recovery specialists and 1 crisis coordinator.	Less: Receipts Net Appropriation FTE	· 	\$ 350,150 R \$ -
231 SABG - Substance Abuse Prevention Fund Code: 1910	Requirements	\$ 7,484,283R	\$ 1,889,561R
Adjusts funding for substance abuse prevention services under the federal SABG based on availability. Total SABG funding for this purpose is \$16.6 million in FY 2021-22 and \$11.0 million in FY 2022-23.	Less: Receipts Net Appropriation FTE	\$ 7,484,283 R \$ -	\$1,889,561R \$
232 SABG - Substance Abuse Treatment for Children and Adults	Requirements	\$ 31,345,923R	
Fund Code: 1910	Less: Receipts Net Appropriation	\$ 31,345,923 R \$ -	\$ 8,967,037 R \$ -
Adjusts funding for treatment services and recovery supports through the federal SABG based on availability. Total SABG funding for this purpose is \$60.8 million in FY 2021-22 and \$38.5 million in FY 2022-23.	FTE	-	-
233 MHBG - American Rescue Plan Act Fund Code: 1910	Requirements	\$ 41,535,246NR	
Budgets supplemental MHBG funds provided by the American Rescue Plan Act.	Less: Receipts Net Appropriation FTE	\$ 41,535,246 NF \$ -	\$ <u>-</u> \$ -
234 SABG - American Rescue Plan Act Fund Code: 1910	Requirements	\$ 36,420,651 NR	
Budgets supplemental SABG funds provided by the American Rescue Plan Act.	Less: Receipts Net Appropriation FTE	\$ 36,420,651 NF \$ -	\$ <u>-</u> \$ -
Reserves and Transfers Revised Budget	Requirements	\$ 174,978,797	65,019,862
	Less: Receipts Net Appropriation		9,801,787 55,218,075
	FTE	3.000	3.000
Passawa Indivent Cont			
Reserve - Indirect Cost Fund Code: 1991	Requirements Less: Receipts		388,297 388,297
	Net Appropriation		

FTE

Conference Report on the Base, Capital and Expansion Budget		<u>F</u>	Y 2021-22	<u>F</u>	Y 2022-23
235 No direct change	Requirements	\$	-	\$	-
	Less: Receipts	\$		\$	<u>-</u>
	Net Appropriation	\$	-	\$	-
	FTE		-		-
Reserve - Indirect Cost Revised Budget	Requirements	\$	388,297	\$	388,297
	Less: Receipts	\$	388,297	\$	388,297
	Net Appropriation	\$	0	\$	0
	FTE		-		-
Divisionwide					
236 Base Budget Correction - DSOHF Receipts	Requirements	\$	_	\$	_
Eliminates an adjustment included in the base budget for	•	\$	34,572,175R	\$	34,572,175R
receipts across the Division of State Operated Healthcare	Net Appropriation	_	(34,572,175)	\$	(34,572,175)
Facilities (DSOHF). Base budget increases for this purpose are not allowed by the State Budget Act (G.S. 143C-1.1(d) (1c)).	FTE	•	-	•	-
237 DSOHF Receipt Adjustment	Requirements	\$	_	\$	_
Reduces budgeted receipts across various facilities to rectify		\$	(13,000,000)R	\$	(13,000,000)R
the chronic DSOHF budget shortfall.	Net Appropriation		13,000,000	\$	13,000,000
	FTE	•	-	·	-
238 Base Budget Correction - Communications	Requirements	\$	(723,447)R	\$	(723,449)R
Eliminates an increase included in the base budget for the	Less: Receipts	\$	-	\$	-
Division's communication accounts. Base budget increases for this purpose are not allowed by the State Budget Act (G.S. 143C-1.1(d)(1c)).	Net Appropriation FTE	\$	(723,447)	\$	(723,449)
239 Communication Accounts Adjustments	Requirements	\$	723,447R	\$	723,449R
Provides additional funding for the Division's communication	Less: Receipts	\$		\$	-
accounts based on actual cost billed in FY 2019-20.	Net Appropriation FTE	\$	723,447	\$	723,449
Total Legislative Changes					
	Requirements	\$	265,408,805		105,884,649
	Less: Receipts	\$	210,049,253	\$	34,657,337
	Net Appropriation	\$	55,359,552	\$	71,227,312
	FTE		3.000		3.000
	Recurring	\$	21,954,585	\$	32,090,548
	Nonrecurring	\$	33,404,967	\$	39,136,764
	Net Appropriation	\$	55,359,552	\$	71,227,312
	FTE		3.000		3.000
Revised Budget					
Revised Requirements		\$	1,866,645,398		1,707,121,244
Revised Receipts		\$	1,023,516,021		848,124,105
Revised Net Appropriation		\$	843,129,377	\$	858,997,139
Revised FTE			11,274.100		11,274.100

24460-DMH/DD/SAS - Special

			FY 2021-22	<u> </u>	Y 2022-23
Recommended Base Budget					
Requirements		\$	11,087,423		11,087,423
Receipts		\$ _	11,087,423	Б	11,087,423
Net Appropriation from (Increase to) Fund Balance		\$ _		▶	
FTE			1.000		1.000
Legislative Changes					
DHHS - DMH/DD/SAS - Special Fund Code: 2296					
240 Johnston Health Enterprises Fund Code: 2296	Requirements	\$	1,420,482NR		
	Less: Receipts	<u></u> *	1,420,482NR	_	
Provides funds to Johnston Health Enterprises, Inc., a nonprofit healthcare organization, to construct mental health treatment beds. This funding is provided from the Dorothea Dix Hospital Property Fund. Total funding for this project is \$3.1 million, with the remaining \$1,679,519 provided by the State Capital and Infrastructure Fund (SCIF).	Net Change FTE	\$	-	\$	
241 Good Hope Hospital	Requirements	\$	1,420,481NR	\$	-
Fund Code: 2296	Less: Receipts	\$	1,420,481 _{NR}	_	-
Provides funds to Good Hope Hospital in Harnett County to construct mental health treatment beds. This funding is provided from the Dorothea Dix Hospital Property Fund. Total funding for this project is \$2,550,000, with the remaining \$1,129,519 provided by the SCIF.	Net Change FTE	\$	-	\$	
242 Harnett Health System	Requirements	\$	1,420,481NR	\$	-
Fund Code: 2296	Less: Receipts	\$ <u></u>	1,420,481NR	_	-
Provides funds to Harnett Health System, Inc., a nonprofit healthcare organization, to construct mental health treatment beds at Betsy Johnson Hospital. This funding is provided from the Dorothea Dix Hospital Property Fund. Total funding for this project is \$8.0 million, with the remaining \$6,579,519 provided by the SCIF.	Net Change FTE	\$	-	\$	
Total Legislative Changes					
	Requirements	\$	4,261,444	\$	-
	Less: Receipts	\$	4,261,444	\$	
	Net Change	\$	-	\$	•
	FTE		-		-
Revised Budget					
Revised Requirements		\$	15,348,867		11,087,423
Revised Receipts		\$	15,348,867		11,087,423
Revised Net Appropriation from (Increase to) Fund Balance Revised FTE		\$	1.000	\$	1.000
Fund Balance Availability Statement					
Estimated Beginning Fund Balance			54,338,155		54,338,155
Less: Net Appropriation from (Increase to) Fund Balance		\$	-	\$	-
Estimated Year-End Fund Balance					

DMH/DD/SAS - Special C 86

Conference Report on the Base, Capital and Expansion Budget

2XXXX-Opioid Abatement Fund

		FY 2021-22	<u> </u>	FY 2022-23
Recommended Base Budget				
Requirements		\$ -	\$	-
Receipts		\$ _	\$ <u> </u>	<u>-</u>
Net Appropriation from (Increase to) Fund Balance		\$ 	\$	-
FTE		-		-
Legislative Changes				
Opioid Abatement Fund Fund Code: 2xxx				
243 Opioid Settlement Funds	Requirements	\$ 15,735,496NF	₹\$	812,250NF
Fund Code: 2xxx	Less: Receipts	\$ 15,735,496NF	₹\$_	812,250NF
Provides funds from the multi-state opioid settlement with McKinsey to the Department of Health and Human Services to be allocated within the allowable uses of the Opioid Abatement Fund.	Net Change FTE	\$ -	\$	-
Total Legislative Changes				
	Requirements	\$ 15,735,496	\$	812,250
	Less: Receipts	\$ 15,735,496	\$	812,250
	Net Change	\$ -	\$	-
	FTE	-		-
Revised Budget				
Revised Requirements		\$ 15,735,496		812,250
Revised Receipts		\$ 15,735,496		812,250
Revised Net Appropriation from (Increase to) Fund Balance		\$ -	\$	
Revised FTE		-		<u>-</u>
Fund Balance Availability Statement				
Estimated Beginning Fund Balance				-
Less: Net Appropriation from (Increase to) Fund Balance		\$ -	\$	<u>-</u>
Estimated Year-End Fund Balance		\$ 0	\$	0

Opioid Abatement Fund C 87

Public Health Budget Code 14430

Gene	ral Fund Budge	et
	FY 2021-22	FY 2022-23
Base Budget		
Requirements	\$971,712,464	\$971,814,383
Receipts	\$814,008,283	\$814,027,157
Net Appropriation	\$157,704,181	\$157,787,226
Legislative Changes		
Requirements	\$428,002,955	\$13,930,603
Receipts	\$417,223,100	\$324,856
Net Appropriation	\$10,779,855	\$13,605,747
Revised Budget		
Requirements	\$1,399,715,419	\$985,744,986
Receipts	\$1,231,231,383	\$814,352,013
Net Appropriation	\$168,484,036	\$171,392,973
Ger	eral Fund FTE	
Base Budget	1,960.960	1,960.960
Legislative Changes	8.000	8.000
Revised Budget	1,968.960	1,968.960

Summary of General Fund Appropriations Fiscal Year 2021-22 2021 Legislative Session

Public	: Health									
Budge	et Code 14430		Base Budget		<u>Le</u>	gislative Change	<u>s</u>		Revised Budget	
Fund				Net			Net			Net
Code	Fund Name	Requirements	Receipts	Appropriation	Requirements	Receipts	Appropriation	Requirements	Receipts	Appropriation
1110	Service Support	23,498,233	13,861,827	9,636,406	-	-	-	23,498,233	13,861,827	9,636,406
1151	Forensic Tests for Alcohol	5,221,224	5,221,223	1	-	-	-	5,221,224	5,221,223	1
1152	Asbestos & Lead - Hazard Management	2,234,642	1,958,060	276,582	-		-	2,234,642	1,958,060	276,582
1153	Environmental Health Regulation	9,339,641	5,722,871	3,616,770	-	-	-	9,339,641	5,722,871	3,616,770
1161	Public Health - Capacity Building	14,085,738	1,108,306	12,977,432	-	-	-	14,085,738	1,108,306	12,977,432
1171	State Center for Health Statistics	6,176,952	2,612,012	3,564,940	-	-	-	6,176,952	2,612,012	3,564,940
1172	Office of Chief Medical Examiner	15,279,484	3,902,086	11,377,398	503,404	-	503,404	15,782,888	3,902,086	11,880,802
1173	Vital Records	4,717,840	3,386,798	1,331,042	_	-	-	4,717,840	3,386,798	1,331,042
1174	Public Health - Lab	69,044,476	62,701,080	6,343,396	_	-	-	69,044,476	62,701,080	6,343,396
1175	Public Health - Surveillance	53,867,008	51,485,340	2,381,668	-	-	-	53,867,008	51,485,340	2,381,668
1261	Public Health - Promotion	6,188,649	5,309,505	879,144	-	-	-	6,188,649	5,309,505	879,144
1262	Office of Minority Health and Health Disp	3,187,266	-	3,187,266	-	-	-	3,187,266	-	3,187,266
1264	Public Health - Preparedness & Response	10,078,690	7,995,226	2,083,464	-	-	-	10,078,690	7,995,226	2,083,464
126C	Access Outreach - Chronic Disease	3,057,338	2,278,242	779,096	-	-	-	3,057,338	2,278,242	779,096
1271	Children & Adult Health Prevention	30,017,490	21,474,891	8,542,599	-	-	-	30,017,490	21,474,891	8,542,599
1272	Child & Adult Nutrition Services	126,879,160	126,878,622	538	-	-	-	126,879,160	126,878,622	538
1311	HIV/STD Prevention Activities	19,015,584	14,693,454	4,322,130	-	-	-	19,015,584	14,693,454	4,322,130
1312	Medical Evaluation & Risk Assessment	1,518,159	775,167	742,992	-	-	-	1,518,159	775,167	742,992
1313	Wisewoman	864,419	864,419	-	-	-	-	864,419	864,419	-
1320	Breast & Cervical Cancer Control	4,563,356	2,955,906	1,607,450	-	-	-	4,563,356	2,955,906	1,607,450
1331	Immunization	11,300,521	10,167,830	1,132,691	-	-	-	11,300,521	10,167,830	1,132,691
1332	Children's Health Services	27,931,207	9,494,236	18,436,971	72,996	72,996	-	28,004,203	9,567,232	18,436,971
1370	Refugee Health Assessment	431,999	431,999	-	-	-	-	431,999	431,999	-
13A1	Maternal and Infant Health	53,291,969	37,981,361	15,310,608	7,063,186	(340,251)	7,403,437	60,355,155	37,641,110	22,714,045
13A2	Women, Infants and Children (WIC)	294,663,450	294,262,359	401,091	-	-	-	294,663,450	294,262,359	401,091
13B0	Oral Health Preventive Services	5,429,931	2,183,402	3,246,529	_	-	-	5,429,931	2,183,402	3,246,529
1421	Sickle Cell Adult Treatment	1,391,809	346,287	1,045,522	_	-	-	1,391,809	346,287	1,045,522
1441	Early Intervention	74,811,541	50,278,918	24,532,623	-	-	-	74,811,541	50,278,918	24,532,623
1460	Communicable Disease (HIV/AIDS and TB)	85,903,354	68,633,521	17,269,833	1,200,000	-	1,200,000	87,103,354	68,633,521	18,469,833
14A0	Sickle Cell Support - Children	3,317,985	639,986	2,677,999	-	-	-	3,317,985	639,986	2,677,999

Summary of General Fund Appropriations Fiscal Year 2021-22 2021 Legislative Session

Public	c Health									
Budge	et Code 14430		Base Budget		<u>Le</u>	gislative Change	<u>s</u>		Revised Budget	
Fund				Net			Net			Net
Code	Fund Name	Requirements	Receipts	Appropriation	Requirements	Receipts	Appropriation	Requirements	Receipts	Appropriation
1910	Reserves and Transfers	-	-	-	228,776,722	228,533,559	243,163	228,776,722	228,533,559	243,163
1991	Federal Indirect Reserve	4,403,349	4,403,349	-	-	-	-	4,403,349	4,403,349	-
xxxx	State Fiscal Recovery Fund	-	-	-	188,956,796	188,956,796	-	188,956,796	188,956,796	-
Divisi	ionwide									
N/A	Base Budget Correction	-	-	-	(643,163)	-	(643,163)	(643,163)	-	(643,163)
Reser	rve for Salaries and Benefits									
N/A	Unfunded Liability Solvency Reserve	-	-	-	-	-	-	-	-	-
N/A	State Retirement Contributions	-	-	-	452,105	-	452,105	452,105	-	452,105
N/A	State Health Plan	-	-	-	412,835	-	412,835	412,835	-	412,835
N/A	Compensation Increase Reserve	-	-	-	1,208,074	-	1,208,074	1,208,074	-	1,208,074
Total		\$971,712,464	\$814,008,283	\$157,704,181	\$428,002,955	\$417,223,100	\$10,779,855	\$1,399,715,419	\$1,231,231,383	\$168,484,036

Summary of General Fund Appropriations Fiscal Year 2022-23 2021 Legislative Session

Public Health									
Budget Code 14430		Base Budget		<u>Le</u>	gislative Change	<u>s</u>	J	Revised Budget	
Fund			Net			Net			Net
Code Fund Name	Requirements	Receipts	Appropriation	Requirements	Receipts	Appropriation	Requirements	Receipts	Appropriation
1110 Service Support	23,554,855	13,880,701	9,674,154	-	-	-	23,554,855	13,880,701	9,674,154
1151 Forensic Tests for Alcohol	5,221,224	5,221,223	1	-	-	-	5,221,224	5,221,223	1
1152 Asbestos & Lead - Hazard Management	2,234,642	1,958,060	276,582	-	-	-	2,234,642	1,958,060	276,582
1153 Environmental Health Regulation	9,339,641	5,722,871	3,616,770	-	-	-	9,339,641	5,722,871	3,616,770
1161 Public Health - Capacity Building	14,085,738	1,108,306	12,977,432	-	-	-	14,085,738	1,108,306	12,977,432
1171 State Center for Health Statistics	6,176,952	2,612,012	3,564,940	-	-	-	6,176,952	2,612,012	3,564,940
1172 Office of Chief Medical Examiner	15,279,484	3,902,086	11,377,398	503,404	-	503,404	15,782,888	3,902,086	11,880,802
1173 Vital Records	4,717,840	3,386,798	1,331,042	-	-	-	4,717,840	3,386,798	1,331,042
1174 Public Health - Lab	69,044,476	62,701,080	6,343,396	-	-	-	69,044,476	62,701,080	6,343,396
1175 Public Health - Surveillance	53,867,008	51,485,340	2,381,668	-	-	-	53,867,008	51,485,340	2,381,668
1261 Public Health - Promotion	6,188,649	5,309,505	879,144	51,326	51,326	-	6,239,975	5,360,831	879,144
1262 Office of Minority Health and Health Disp	3,187,266	-	3,187,266	-	-	-	3,187,266	-	3,187,266
1264 Public Health - Preparedness & Response	10,078,690	7,995,226	2,083,464	-	-	-	10,078,690	7,995,226	2,083,464
126C Access Outreach - Chronic Disease	3,057,338	2,278,242	779,096	-	-	-	3,057,338	2,278,242	779,096
1271 Children & Adult Health Prevention	30,017,490	21,474,891	8,542,599	-	-	-	30,017,490	21,474,891	8,542,599
1272 Child & Adult Nutrition Services	126,879,160	126,878,622	538	-	-	-	126,879,160	126,878,622	538
1311 HIV/STD Prevention Activities	19,019,580	14,693,454	4,326,126	-	-	-	19,019,580	14,693,454	4,326,126
1312 Medical Evaluation & Risk Assessment	1,518,159	775,167	742,992	-	-	-	1,518,159	775,167	742,992
1313 Wisewoman	864,419	864,419	-	-	-	-	864,419	864,419	-
1320 Breast & Cervical Cancer Control	4,563,356	2,955,906	1,607,450	-	-	-	4,563,356	2,955,906	1,607,450
1331 Immunization	11,300,521	10,167,830	1,132,691	-	-	-	11,300,521	10,167,830	1,132,691
1332 Children's Health Services	27,931,207	9,494,236	18,436,971	88,541	88,541	-	28,019,748	9,582,777	18,436,971
1370 Refugee Health Assessment	431,999	431,999	-	-	-	-	431,999	431,999	-
13A1 Maternal and Infant Health	53,291,969	37,981,361	15,310,608	8,089,653	(340,251)	8,429,904	61,381,622	37,641,110	23,740,512
13A2 Women, Infants and Children (WIC)	294,663,450	294,262,359	401,091	-	-	-	294,663,450	294,262,359	401,091
13B0 Oral Health Preventive Services	5,429,931	2,183,402	3,246,529	-	-	-	5,429,931	2,183,402	3,246,529
1421 Sickle Cell Adult Treatment	1,391,809	346,287	1,045,522	-	-	-	1,391,809	346,287	1,045,522
1441 Early Intervention	74,852,842	50,278,918	24,573,924	-	-	-	74,852,842	50,278,918	24,573,924
1460 Communicable Disease (HIV/AIDS and TB)	85,903,354	68,633,521	17,269,833	1,200,000		1,200,000	87,103,354	68,633,521	18,469,833
14A0 Sickle Cell Support - Children	3,317,985	639,986	2,677,999	-	-	-	3,317,985	639,986	2,677,999

Summary of General Fund Appropriations Fiscal Year 2022-23 2021 Legislative Session

Public	C Health	T-			T					
Budge	et Code 14430		Base Budget		<u>Lec</u>	gislative Change	Net Appropriation Requirement 15,675 243,163 648		Revised Budget	
Fund				Net			Net			Net
Code	Fund Name	Requirements	Receipts	Appropriation	Requirements	Receipts	Appropriation	Requirements	Receipts	Appropriation
1910	Reserves and Transfers	-	-	-	648,838	405,675	243,163	648,838	405,675	243,163
1991	Federal Indirect Reserve	4,403,349	4,403,349	-	-	-	-	4,403,349	4,403,349	
XXXX	State Fiscal Recovery Fund	-	-	-	-	-	-	-	-	
Divisi	onwide									
N/A	Base Budget Correction	-	-	-	(643,163)	-	(643,163)	(643,163)	-	(643,163)
Reser	ve for Salaries and Benefits									
N/A	Unfunded Liability Solvency Reserve	-	-	-	119,565	119,565	-	119,565	119,565	
N/A	State Retirement Contributions	-	-	-	818,274	-	818,274	818,274	-	818,274
N/A	State Health Plan	-	-	-	638,017	-	638,017	638,017	-	638,017
N/A	Compensation Increase Reserve	-	-	-	2,416,148	-	2,416,148	2,416,148	-	2,416,148
Total		\$971,814,383	\$814,027,157	\$157,787,226	\$13,930,603	\$324,856	\$13,605,747	\$985,744,986	\$814,352,013	\$171,392,973

Summary of General Fund Total Requirements FTE Fiscal Year 2021-22 2021 Legislative Session

Public	Health				
Budget	Code 14430	<u>Base</u>	Legislative	Changes	Revised
Fund Code	Fund Name	Total Requirements	Net Appropriation	Receipts	Total Requirements
1110	Service Support	115.000	-	-	115.000
1151	Forensic Tests for Alcohol	33.000	-	-	33.000
1152	Asbestos & Lead - Hazard Management	22.000	-	-	22.000
1153	Environmental Health Regulation	60.000	-	-	60.000
1161	Public Health - Capacity Building	20.000	-	-	20.000
1171	State Center for Health Statistics	56.000	-	-	56.000
1172	Office of Chief Medical Examiner	70.500	7.000	-	77.500
1173	Vital Records	62.000	-	-	62.000
1174	Public Health - Lab	213.530	-	-	213.530
1175	Public Health - Surveillance	53.000	-	-	53.000
1261	Public Health - Promotion	5.000	-	-	5.000
1262	Office of Minority Health and Health Dispari	4.000	-	=	4.000
1264	Public Health - Preparedness & Response	37.000	-	-	37.000
126C	Access Outreach - Chronic Disease	11.000	-	-	11.000
1271	Children & Adult Health Prevention	57.550	-	-	57.550
1272	Child & Adult Nutrition Services	33.250	-	-	33.250
1311	HIV/STD Prevention Activities	120.750	_	-	120.750
1312	Medical Evaluation & Risk Assessment	13.000	-	-	13.000
1313	Wisewoman	4.000	_	-	4.000
1320	Breast & Cervical Cancer Control	9.900	_	-	9.900
1331	Immunization	45.000	_	_	45.000
1332	Children's Health Services	41.000	_	-	41.000
1370	Refugee Health Assessment	1.000	_	_	1.000
13A1	Maternal and Infant Health	45.000	_	_	45.000
13A2	Women, Infants and Children (WIC)	49.750	_	_	49.750
13B0	Oral Health Preventive Services	40.000	_	_	40.000
1421	Sickle Cell Adult Treatment	3.000	_	-	3.000
1441	Early Intervention	677.730		-	677.730
1460	Communicable Disease (HIV/AIDS and TB)	49.000	_	-	49.000
14A0	Sickle Cell Support - Children	9.000	_	-	9.000
1910	Reserves and Transfers	-	1.000	-	1.000
1991	Federal Indirect Reserve	_	_	-	11000
XXXX	State Fiscal Recovery Fund	-	-	-	
Total F	TE	1,960.960	8.000	-	1,968.960

Summary of General Fund Total Requirements FTE Fiscal Year 2022-23 2021 Legislative Session

Dundan e 4	Codo 11120	Page	Lanialati	Change	Devilered
Buaget	t Code 14430	<u>Base</u>	<u>Legislative</u>	Changes	Revised
Fund Code	Fund Name	Total Requirements	Net Appropriation	Receipts	Total Requirements
1110	Service Support	115.000	-	-	115.000
1151	Forensic Tests for Alcohol	33.000	-	-	33.000
1152	Asbestos & Lead - Hazard Management	22.000	-	-	22.000
1153	Environmental Health Regulation	60.000	-	-	60.000
1161	Public Health - Capacity Building	20.000	_	-	20.000
1171	State Center for Health Statistics	56.000	_	-	56.000
1172	Office of Chief Medical Examiner	70.500	7.000	-	77.500
1173	Vital Records	62.000	-	-	62.000
1174	Public Health - Lab	213.530	-	-	213.530
1175	Public Health - Surveillance	53.000	-	-	53.000
1261	Public Health - Promotion	5.000	-	-	5.000
1262	Office of Minority Health and Health Dispari	4.000	-	-	4.000
1264	Public Health - Preparedness & Response	37.000	-	-	37.000
126C	Access Outreach - Chronic Disease	11.000	-	-	11.000
1271	Children & Adult Health Prevention	57.550	-		57.550
1272	Child & Adult Nutrition Services	33.250	-	-	33.250
1311	HIV/STD Prevention Activities	120.750	-	-	120.750
1312	Medical Evaluation & Risk Assessment	13.000	-	-	13.000
1313	Wisewoman	4.000	-	-	4.000
1320	Breast & Cervical Cancer Control	9.900	-	-	9.900
1331	Immunization	45.000	-	-	45.000
1332	Children's Health Services	41.000	-	-	41.000
1370	Refugee Health Assessment	1.000	-	-	1.000
13A1	Maternal and Infant Health	45.000	-		45.000
13A2	Women, Infants and Children (WIC)	49.750	-		49.750
13B0	Oral Health Preventive Services	40.000	_	-	40.000
1421	Sickle Cell Adult Treatment	3.000	-		3.000
1441	Early Intervention	677.730	-	-	677.730
1460	Communicable Disease (HIV/AIDS and TB)	49.000	_	-	49.000
14A0	Sickle Cell Support - Children	9.000	_	-	9.000
1910	Reserves and Transfers		1.000	-	1.000
1991	Federal Indirect Reserve	-	_		
XXXX	State Fiscal Recovery Fund	-	-	-	-
Γotal F		1,960.960	8.000		. 1,968.960

Conference Report on the Base, Capital and Expansion Budget

14430-Public Health

Recommended Base Budget			FY 2021-22	FY	2022-23
Requirements		\$	971,712,464 \$		971,814,383
Less: Receipts		\$	814,008,283 \$		814,027,157
Net Appropriation		\$	157,704,181 \$		157,787,226
FTE			1,960.960		1,960.960
Legislative Changes					
Reserve for Salaries and Benefits					
244 Compensation Increase Reserve	Requirements	\$	1,208,074R	\$	2,416,148R
Provides funding for an across-the-board salary increase of	Less: Receipts	\$		\$	-
2.5% in FY 2021-22, and an additional across-the-board salary increase of 2.5% in FY 2022-23.	Net Appropriation	ո \$	1,208,074	\$	2,416,148
Increase of 2.5% III FY 2022-23.	FTE		-		-
245 State Retirement Contributions	Requirements	\$	212,975R	\$	470,788R
Increases the State's contribution for members of the	Requirements	Ψ	239,130NR	Ψ	347,486N
Teachers' and State Employees' Retirement System (TSERS)	Less: Receipts	\$	- :	\$	-
supported by the General Fund to fund the actuarially determined contribution and retiree medical premiums, and	Net Appropriation	ո \$ _	452,105	\$	818,274
provide one-time cost-of-living supplements to retirees of 2%	FTE		-		-
in FY 2021-22 and 3% in FY 2022-23.					
246 State Health Plan	Requirements	\$	412,835R	\$	638,017R
Provides additional funding to continue health benefit	Less: Receipts	\$	•	\$	-
coverage for enrolled active employees supported by the General Fund for the 2021-23 fiscal biennium.	Net Appropriation	ր \$	412,835	\$ <u> </u>	638,017
General Fund for the 2021-23 listal plennium.	FTE		-		-
247 Unfunded Liability Solvency Reserve	Requirements	\$		\$	119,565N
Allocates funds from the Unfunded Liability Solvency Reserve	Less: Receipts	\$		φ \$	119,565N
to pay additional contributions to the Teachers' and State	Net Appropriation	· -		\$ \$	- 115,505
Employees' Retirement System and Retiree Health Benefit Fund.	FTE		-	•	-
State Fiscal Recovery Fund	Requirements	\$	- \$		-
Fund Code: xxxx	Less: Receipts	\$	- \$		-
	Net Appropriation	า \$	- \$		-
	FTE		-		-
248 State Fiscal Recovery Fund - Premium Pay Bonuses	Requirements	\$	2,956,796NR	\$	_
Fund Code: xxxx	Less: Receipts	\$	2,956,796NR		_
Provides a \$1,000 bonus for full-time State employees and local education employees, regardless of funding source. Also provides an additional \$500 bonus to employees in at least one of the following employee groups: 1) Employees	Net Appropriation FTE	n \$	<u> </u>	\$	
with an annual salary of less than \$75,000, 2) Law enforcement officers, 3) Employees in the Department of Public Safety, Division of Adult Correction and Juvenile Justice, with job duties requiring frequent in-person contact, or 4) Employees of the Department of Health and Human Services in a position at a 24-hour residential or treatment facility.					

Conference Report on the Base, Capital and Expansion Budget		FY 2021-22	FY 2022-23
249 Local Health Department - Communicable Disease Programs Fund Code: xxxx	Less: Receipts	\$ 36,000,000 NI \$ 36,000,000 NI	₹\$
Provides funds for local health departments to expand communicable disease surveillance, detection, control, and prevention activities to address COVID-19 and other communicable disease-related challenges impacted by the COVID-19 pandemic.	Net Appropriation FTE	- -	\$ - -
250 Lead and Asbestos Remediation in School and Child Care Facilities Fund Code: xxxx	•	\$ 150,000,000 NI \$ 150,000,000 NI	
Provides funds from the State Fiscal Recovery Fund to support lead and asbestos remediation in public schools and child care facilities.	Net Appropriation FTE	-	\$ -
State Fiscal Recovery Fund Revised Budget	Requirements	\$ 188,956,796	\$ -
	Less: Receipts	\$ 188,956,796	<u>-</u>
	Net Appropriation	\$ 0	\$ -
	FTE	-	-
Service Support Fund Code: 1110	•	\$ 23,498,233 \$ 13,861,827	\$ 23,554,855 \$ 13,880,701
	Net Appropriation	\$ 9,636,406	\$ 9,674,154
	FTE	115.000	115.000
251 No direct change	•	\$ - \$ <u>-</u> \$ -	\$ - \$ - \$ -
Service Support Revised Budget	Requirements	\$ 23,498,233	\$ 23,554,855
	Less: Receipts	\$ 13,861,827	\$ 13,880,701
	Net Appropriation	\$ 9,636,406	\$ 9,674,154
	FTE	115.000	115.000
Disease/Injury Prevention and Control Fund Code: 1151, 1261, 1262, 126C, 1271, 1311, 1312, 13B0, 1421, 1460		\$ 160,930,804 \$ 120,915,692	\$ 160,934,800 \$ 120,915,692
1380, 1421, 1400	Net Appropriation	\$ 40,015,112	\$ 40,019,108
	FTE	336.300	336.300
252 PHHS - Physical Activity and Prevention Fund Code: 1261 Budgets additional federal Preventive Health and Health Services Block Grant (PHHS) receipts for Physical Activity and Prevention in FY 2022-23. The revised total block grant funding for Physical Activity and Prevention is \$3.0 million in FY 2021-22 and \$3.1 million in FY 2022-23.	•	\$ - \$ <u>-</u> \$ -	\$ 51,326R \$ 51,326R \$ -

Conference Report on the Base, Capital and Expansion Budget		FY 2021-22	FY	<u>′ 2022-23</u>
253 Communicable Disease Fund Code: 1460	Requirements \$	600,000F 600,000		600,000R 600,000NR
Provides funds to the Communicable Disease Branch of the North Carolina Division of Public Health for communicable disease prevention efforts including support for lab testing, connecting patients who test positive for a communicable disease to appropriate health care provider treatment options, and other efforts to prevent Hepatitis C, HIV, and other communicable diseases.	Less: Receipts \$ Net Appropriation \$ FTE	s	\$_ \$	1,200,000
Disease/Injury Prevention and Control Revised Budget	Requirements \$	162,130,804	\$	162,186,126
	Less: Receipts \$	120,915,692	\$	120,967,018
	Net Appropriation \$	41,215,112	\$	41,219,108
	FTE	336.300		336.300
Environmental Health	Requirements \$	11,574,283	\$	11,574,283
Fund Code: 1152, 1153	Less: Receipts \$	7,680,931	\$	7,680,931
	Net Appropriation \$	3,893,352	\$	3,893,352
	FTE	82.000		82.000
254 No direct change	Requirements \$		\$	-
	Less: Receipts \$	s	\$_	<u>-</u>
	Net Appropriation \$	-	\$	_
	FTE	-		-
Environmental Health Revised Budget	Requirements \$	11,574,283	\$	11,574,283
	Less: Receipts \$	7,680,931	\$	7,680,931
	Net Appropriation \$	3,893,352	\$	3,893,352
	FTE	82.000		82.000
Public Health - Capacity Building	Requirements \$	14,085,738	\$	14,085,738
Fund Code: 1161	Less: Receipts \$	1,108,306	\$	1,108,306
	Net Appropriation \$	12,977,432	\$	12,977,432
	FTE	20.000		20.000
255 No direct change	Requirements \$		\$	_
	Less: Receipts		\$	-
	Net Appropriation \$	-	\$	
	FTE	-		-
Public Health - Capacity Building Revised Budget	Requirements \$	14,085,738	\$	14,085,738
	Less: Receipts \$	1,108,306	\$	1,108,306
	Net Appropriation \$	12,977,432	\$	12,977,432
	FTE	20.000	_	20.000
State Center for Health Statistics	Requirements \$	6,176,952	\$	6,176,952
Fund Code: 1171	Less: Receipts \$		\$	2,612,012
	Net Appropriation \$	3,564,940	\$	3,564,940
	FTE	56.000		56.000

Conference Report on the Base, Capital and Expansion Budget		FY 2021-22	FY	2022-23
256 No direct change Fund Code: 1171	Requirements \$ Less: Receipts \$ Net Appropriation \$ FTE	·	\$ \$ \$	- - -
State Center for Health Statistics Revised Budget	Requirements \$ Less: Receipts \$	2,612,012	\$	6,176,952 2,612,012
	Net Appropriation \$		\$	3,564,940
Office of Chief Medical Examiner	FTE Requirements \$	56.000 15,279,484	\$	56.000 15,279,484
Fund Code: 1172	Less: Receipts \$		\$	3,902,086
	Net Appropriation \$	11,377,398	\$	11,377,398
	FTE	70.500		70.500
257 Medicolegal Death Investigators Fund Code: 1172	Requirements \$ Less: Receipts \$		₹ \$	503,404R -
Provides funds to replace expiring federal grant funds used to support 7 Medicolegal Death Investigators.	Net Appropriation \$	503,404	\$	503,404
	FTE	7.000		7.000
Office of Chief Medical Examiner Revised Budget	Requirements \$	15,782,888	\$	15,782,888
	Less: Receipts \$	3,902,086	\$	3,902,086
	Net Appropriation \$	11,880,802	\$	11,880,802
	FTE	77.500		77.500
Vital Records	Requirements \$	4,717,840	\$	4,717,840
Fund Code: 1173	Less: Receipts \$	3,386,798	\$	3,386,798
	Net Appropriation \$	1,331,042	\$	1,331,042
	FTE	62.000		62.000
258 No direct change Fund Code: 1173	Requirements \$ Less: Receipts \$	<u> </u>	\$ \$	<u>-</u>
	Net Appropriation \$ FTE	- -	\$	-
Vital Records Revised Budget	Requirements \$		\$	4,717,840
	Less: Receipts \$		\$	3,386,798
	Net Appropriation \$	1,331,042	\$	1,331,042
	FTE	62.000		62.000
State Laboratory for Public Health Fund Code: 1174	Requirements \$ Less: Receipts \$		\$ \$	69,044,476 62,701,080
	Net Appropriation \$	6,343,396	\$	6,343,396
	FTE	213.530		213.530
259 No direct change	Requirements \$ Less: Receipts \$ Net Appropriation \$ FTE	-	\$ \$ \$	- - - -

Conference Report on the Base, Capital and Expansion Budget		FY 2021-22	<u>FY</u>	2022-23
State Laboratory for Public Health Revised Budget	Requirements \$ Less: Receipts \$	69,044,476 62,701,080	\$ \$	69,044,476 62,701,080
	Net Appropriation \$	6,343,396	\$	6,343,396
	FTE	213.530		213.530
Public Health Surveillance Fund Code: 1175	Requirements \$ Less: Receipts \$	53,867,008 51,485,340	\$ \$	53,867,008 51,485,340
	Net Appropriation \$	2,381,668	\$	2,381,668
	FTE	53.000		53.000
Public Health Surveillance Revised Budget	Requirements \$ Less: Receipts \$ Net Appropriation \$	53,867,008 51,485,340 2,381,668	\$ \$	53,867,008 51,485,340 2,381,668
	FTE	53.000		53.000
Public Health Preparedness and Response Fund Code: 1264	Requirements \$ Less: Receipts \$ Net Appropriation \$	10,078,690 7,995,226 2,083,464	\$ \$	10,078,690 7,995,226
	FTE	37.000	Ψ	2,083,464
260 No direct change	Requirements \$ Less: Receipts \$ Net Appropriation \$ FTE	- - - -	\$ \$_ \$	- - - -
Public Health Preparedness and Response Revised Budget	Requirements \$ Less: Receipts \$ Net Appropriation \$	10,078,690 7,995,226 2,083,464	\$ \$	10,078,690 7,995,226 2,083,464
	FTE	37.000		37.000
Women's and Children's Health Fund Code: 1272, 1313, 1320, 1331, 1332, 13A1, 13A2, 1441, 14A0	Requirements \$ Less: Receipts \$	597,623,608 533,523,637	\$	597,664,909 533,523,637
	Net Appropriation \$	64,099,971	\$	64,141,272
261 MCHBG - Women's and Children's Health Services - Local Program Expenditures Fund Code: 13A1 Increases funding for local programs providing women's and children's health services due to an increase in federal Maternal Child Health Block Grant (MCHBG) receipts. Total MCHBG receipts for Women and Children's Health Services are \$14.8 million in each year of the biennium.	Requirements \$ Less: Receipts \$ Net Appropriation \$ FTE	914.630 59,749F 59,749 - -		914.630 59,749R 59,749R - -
262 TANF - Teen Pregnancy Prevention Initiatives Fund Code: 1332 Increases federal Temporary Assistance for Needy Families (TANF) block grant funding for teen pregnancy prevention initiatives. Total TANF block grant funding for teen pregnancy prevention initiatives is \$3.5 million in each year of the biennium.	Requirements \$ Less: Receipts \$ Net Appropriation \$ FTE	72,996F 72,996F - -		88,541R 88,541R - -

Conference Report on the Base, Capital and Expansion Budget			FY 2021-22	<u>FY</u>	2022-23
263 Cabarrus Women's Center Fund Code: 13A1	•	\$	200,000NR		-
Provides a directed grant to the Cabarrus Women's Center in Cabarrus County for services and to purchase ultrasound equipment.	Less: Receipts Net Appropriation FTE	\$_ \$	200,000	\$_ \$	- - -
264 Pregnancy Resource Center of Cleveland County, Inc. Fund Code: 13A1	Requirements Less: Receipts	\$ \$	50,000NR	\$	-
Provides a directed grant for the Pregnancy Resources Center of Cleveland County, Inc., in Shelby, NC.	Net Appropriation FTE	· —	50,000	\$	-
265 Carolina Pregnancy Care Fellowship Fund Code: 13A1	Requirements	\$	100,000R 1,203,437NR		100,000R 2,479,904NF
Provides funding to support grants for services and replaces federal MCHBG funds with a General Fund appropriation. The net appropriation for Carolina Pregnancy Care Fellowship (CPCF) across all changes in this report is \$2.5 million in FY 2021-22 and \$3.7 million in FY 2022-23.	Less: Receipts Net Appropriation FTE	\$_ \$	(400,000) R 1,703,437	\$_ \$	(400,000) R 2,979,904
266 CPCF Training and Equipment Fund Code: 13A1	•	\$ \$	750,000NR	\$	750,000NF
Provides funding to CPCF to be allocated for training and durable medical equipment. The net appropriation for CPCF across all changes in this report is \$2.5 million in FY 2021-22 and \$3.7 million in FY 2022-23.	Less: Receipts Net Appropriation FTE	· —	750,000	*_ \$	750,000
267 Continuum of Care Pilot Project Fund Code: 13A1	•	\$ \$	3,200,000NR	\$	3,200,000 NF
Provides funding to the Human Coalition for a statewide expansion of the Continuum of Care Pilot Project. The project provides care coordination and medical support to women experiencing crisis pregnancies.	Net Appropriation FTE	· -	3,200,000	\$	3,200,000
268 Nurse-Family Partnership Fund Code: 13A1	•	\$	1,500,000R	\$	1,500,000R
Provides funding to Nurse-Family Partnership to provide support for first-time parents. The revised total requirements across all changes in this report are \$5.0 million in both years of the biennium.	Less: Receipts Net Appropriation FTE	\$_ \$	1,500,000	\$_ \$	1,500,000
Women's and Children's Health Revised Budget	- 1	\$	604,759,790		605,843,103
	Less: Receipts Net Appropriation	\$ \$	533,256,382 5 71,503,408	\$ \$	533,271,927 72,571,176
	FTE		914.630		914.630
Refugee Health Assessment	Requirements	\$	431,999	\$	431,999
Fund Code: 1370	Less: Receipts	\$	· · · · · · · · · · · · · · · · · · ·	\$	431,999
	Net Appropriation	\$	0	\$	0
	FTE		1.000		1.000
269 No direct change	•	\$ \$_ \$	- - -	\$ \$_ \$	- - -

Conference Report on the Base, Capital and Expansion Budget			FY 2021-22	ļ	FY 202	<u>2-23</u>
Refugee Health Assessment Revised Budget	Requirements	\$	431,999	\$		431,999
	Less: Receipts	\$	431,999	\$		431,999
	Net Appropriation	\$	0	\$		0
	FTE		1.000			1.000
Reserves, Transfers, Revenue	Requirements	\$	4,403,349	\$		4,403,349
Fund Code: 1910, 1991	Less: Receipts	\$	4,403,349	\$		4,403,349
	Net Appropriation	\$	0	\$		0
	FTE		-			-
270 Nurse-Family Partnership - Receipt Adjustment Fund Code: 1910	Requirements	\$	-	\$		-
Replaces net General Fund appropriation with federal	Less: Receipts	\$ _	400,000R			400,000R
MCHBG receipts. This adjustment does not reduce requirements for Nurse-Family Partnership.	Net Appropriation FTE	\$	(400,000)	\$	5	(400,000) -
271 MCHBG - Legislative Increases	Requirements	\$	5,675R	\$	5	5,675R
Fund Code: 1910	Less: Receipts	\$	5,675R			5,675R
Provides federal MCHBG funds for legislative increases for	Net Appropriation	\$	-	\$		
receipt-supported positions.	FTE		-			-
272 Crisis Response Workforce	Requirements	\$	62,340,758N	R \$	5	-
Fund Code: 1910	Less: Receipts	\$	62,340,758N	R \$	5	-
Provides federal receipts from the COVID-19 Cooperative Agreement for Emergency Response/Public Health Crisis Response to establish, expand, train, and sustain a State and local public health workforce to support jurisdictional COVID-19 prevention, preparedness, response, and recovery initiatives. Includes funding for school-based health services personnel.	Net Appropriation FTE	\$	-	\$	5	-
273 Detection and Mitigation of COVID-19 in Confinement	Requirements	\$	20,230,000N	R \$	6	_
Facilities	Less: Receipts	\$	20,230,000 N			_
Fund Code: 1910	Net Appropriation	· -	-	\$		
Budgets federal receipts from the American Rescue Plan Act of 2021 to provide resources for confinement facilities to address COVID-19 in accordance with federal guidance for the Detection and Mitigation of COVID-19 in Confinement Facilities Project.	FTE		-			-
274 Detection and Mitigation of COVID-19 in Homeless	Requirements	\$	1,439,232N	R \$	6	-
Populations Fund Code: 1910	Less: Receipts	\$	1,439,232N			-
Budgets federal receipts made available through the	Net Appropriation	\$	-	\$	<u> </u>	-
American Rescue Plan Act of 2021 supplement to the ELC Cooperative Agreement. The funding will provide resources to support COVID-19 testing and mitigation in homeless service sites, encampments, and other congregate settings like group homes.	FTE		-			-
275 Nursing Home and Long-term Care Facility Strike Team	Requirements	\$	14,144,928N	R \$	6	_
and Infrastructure Project Fund Code: 1910	Less: Receipts	\$_	14,144,928N			
Budgets federal receipts made available through the	Net Appropriation	\$	-	\$	<u> </u>	-
American Rescue Plan Act of 2021 supplement to the ELC Cooperative Agreement. The funding will provide resources to support the Nursing Home and Long-term Care Facility Strike Team and Infrastructure Project.	FTE		-			-

Conference Report on the Base, Capital and Expansion Budget		ļ	FY 2021-22	FY	2022-23
276 Disease Intervention Workforce Fund Code: 1910	Requirements Less: Receipts	\$ \$	27,361,745NF 27,361,745NF		-
Budgets federal receipts to support Disease Intervention Specialists (DIS), DIS-related training and retention, and technological advances to address COVID-19 and other infectious diseases.	Net Appropriation FTE	· —	- - -	\$	<u>-</u> -
277 Statewide COVID-19 Vaccination Efforts Fund Code: 1910	Requirements	\$	102,468,748NF		-
Budgets federal receipts from the American Rescue Plan COVID-19 Vaccination Supplement to support statewide vaccination efforts. Includes the following two federally-directed initiatives: \$94.8 million for "Funding equity and prioritizing populations disproportionately affected by COVID-19" and \$7.7 million for "Funding Vaccine Confidence."	Less: Receipts Net Appropriation FTE	\$_ \$	102,468,748 _{NF} - - -	[₹] \$	- - -
278 Public Health Laboratory Preparedness Fund Code: 1910	Requirements Less: Receipts	\$ \$	142,473NF 142,473NF		-
Budgets additional receipts from the federal Epidemiology and Laboratory Capacity for Infectious Diseases Cooperative Agreement to support public health laboratory preparedness.	Net Appropriation	· —		` \$	<u>-</u> -
279 State Metabolic Formula Program Fund Code: 1910	Requirements Less: Receipts	\$ \$	643,163R	\$ \$	643,163R
Provides funding for the State Metabolic Formula Program, which provides lifesaving special formula for eligible persons with inborn errors of metabolism. Includes funding for 1 FTE to coordinate the program.	Net Appropriation FTE	· —	643,163 1.000	\$	643,163 1.000
Reserves, Transfers, Revenue Revised Budget	Requirements Less: Receipts	\$ \$, ,	\$ \$	5,052,187 4,809,024
	Net Appropriation	\$	243,163		243,163
	FTE		1.000		1.000
Divisionwide					
280 Base Budget Correction	Requirements	\$	(643,163)R	\$	(643,163)R
Eliminates an increase included in the base budget for internal	Less: Receipts	\$	<u>-</u>	\$	<u> </u>
service/utility adjustments. Base budget increases for this purpose are not allowed by the State Budget Act (G.S. 143C-1.1(d)(1c)).	Net Appropriation FTE	\$	(643,163)	\$	(643,163)
Total Legislative Changes					
	Requirements	\$	428,002,955		13,930,603
	Less: Receipts	\$	417,223,100		324,856
	Net Appropriation	\$	10,779,855	\$	13,605,747
	FTE		8.000		8.000
		¢	4,537,288	\$	6,228,357
	Recurring	\$			
	Nonrecurring	\$	6,242,567		7,377,390
	•	\$	10,779,855		13,605,747
Revised Budget	Nonrecurring	\$			
	Nonrecurring Net Appropriation	\$	10,779,855	\$	13,605,747
Revised Budget Revised Requirements Revised Receipts	Nonrecurring Net Appropriation	\$	10,779,855 8.000 1,399,715,419	\$	13,605,747 8.000 985,744,986
	Nonrecurring Net Appropriation	\$	10,779,855	\$ \$ \$	13,605,747

2JJJJ-Youth Electronic Nicotine Dependence Abatement Fund

			FY 2021-22	<u> </u>	Y 2022-23
Recommended Base Budget					
Requirements		\$	-	\$	-
Receipts		\$ <u> </u>		\$ <u> </u>	
Net Appropriation from (Increase to) Fund Balance		\$	_	\$	_
FTE			-		-
Legislative Changes					
Youth Electronic Nicotine Dependence Abatement Fund Fund Code: 2jjj					
281 Youth Electronic Nicotine Dependence Abatement Fund	Requirements	\$	13,000,000NF	₹\$	-
Fund Code: 2jjj	Less: Receipts	\$	13,000,000NF	₹\$	8,000,000NF
Provides funds from the North Carolina settlement with Juul Labs, Inc., to the Department of Health and Human Services,	Net Change	\$	-	\$	(8,000,000)
Division of Public Health, for tobacco and nicotine dependence prevention and cessation activities targeted at youth and young adults. Funding includes a \$2.0 million transfer to the Department of Justice to reimburse litigation costs incurred by the Office of the Attorney General in the case against Juul Labs, Inc.	FTE		-		-
Total Legislative Changes			40.000.000	<u> </u>	
Total Legislative Changes	Requirements	\$	13,000,000		-
Total Legislative Changes	Requirements Less: Receipts	\$	13,000,000 13,000,000		8,000,000
Total Legislative Changes	•		13,000,000		8,000,000 (8,000,000)
Total Legislative Changes	Less: Receipts	\$	13,000,000	\$	-
Revised Budget	Less: Receipts Net Change	\$	13,000,000	\$	-
Revised Budget Revised Requirements	Less: Receipts Net Change	\$	13,000,000	\$	(8,000,000)
Revised Budget Revised Requirements Revised Receipts	Less: Receipts Net Change	\$ \$ \$ \$	13,000,000 - - 13,000,000 13,000,000	\$ \$ \$ \$	(8,000,000) - - 8,000,000
Revised Budget Revised Requirements Revised Receipts Revised Net Appropriation from (Increase to) Fund Balance	Less: Receipts Net Change	\$ \$ \$	13,000,000 - - 13,000,000 13,000,000	\$ \$ \$	(8,000,000)
Revised Budget Revised Requirements Revised Receipts	Less: Receipts Net Change	\$ \$ \$ \$	13,000,000 - - 13,000,000 13,000,000	\$ \$ \$ \$	(8,000,000) - - 8,000,000
Revised Budget Revised Requirements Revised Receipts Revised Net Appropriation from (Increase to) Fund Balance Revised FTE Fund Balance Availability Statement	Less: Receipts Net Change	\$ \$ \$ \$	13,000,000 - - 13,000,000 13,000,000	\$ \$ \$ \$	(8,000,000) - - 8,000,000
Revised Budget Revised Requirements Revised Receipts Revised Net Appropriation from (Increase to) Fund Balance Revised FTE Fund Balance Availability Statement Estimated Beginning Fund Balance	Less: Receipts Net Change	\$ \$ \$ \$	13,000,000 - 13,000,000 13,000,000 -	\$ \$ \$ \$ \$	(8,000,000) - - 8,000,000 (8,000,000)
Revised Budget Revised Requirements Revised Receipts Revised Net Appropriation from (Increase to) Fund Balance Revised FTE Fund Balance Availability Statement	Less: Receipts Net Change	\$ \$ \$ \$	13,000,000 - 13,000,000 13,000,000 -	\$ \$ \$ \$ \$	(8,000,000) - - 8,000,000

Services for the Blind/Deaf/Hard of Hearing Budget Code 14450

Genera	al Fund Budge	et
	FY 2021-22	FY 2022-23
Base Budget		
Requirements	\$42,596,973	\$42,596,973
Receipts	\$33,827,639	\$33,827,639
Net Appropriation	\$8,769,334	\$8,769,334
Legislative Changes		
Requirements	\$884,889	\$525,788
Receipts	\$705,399	\$209,667
Net Appropriation	\$179,490	\$316,121
Revised Budget		
Requirements	\$43,481,862	\$43,122,761
Receipts	\$34,533,038	\$34,037,306
Net Appropriation	\$8,948,824	\$9,085,455
Gene	eral Fund FTE	
Base Budget	335.510	335.510
Legislative Changes	1.000	1.000
Revised Budget	336.510	336.510

Summary of General Fund Appropriations Fiscal Year 2021-22 2021 Legislative Session

Servic	es for the Blind/Deaf/Hard of Hearing									
Budge	et Code 14450		Base Budget		<u>Le</u>	gislative Change	<u>s</u>		Revised Budget	
Fund				Net			Net			Net
Code	Fund Name	Requirements	Receipts	Appropriation	Requirements	Receipts	Appropriation	Requirements	Receipts	Appropriation
1110	Service Support	2,701,596	2,056,871	644,725	127,010	127,010	-	2,828,606	2,183,881	644,725
1261	Acc. & Outreach Deaf Community-Local	3,599,601	3,599,601	-	-	-	-	3,599,601	3,599,601	-
1410	Deaf & Hard of Hearing - Client Services	10,404,131	10,404,131	-	-	=	-	10,404,131	10,404,131	-
1420	Medical Eye Care Services	2,946,638	295,158	2,651,480	-	=	-	2,946,638	295,158	2,651,480
1451	Independent Living Services - Chore/Adj.	6,306,757	4,906,095	1,400,662	-	=	-	6,306,757	4,906,095	1,400,662
1452	Independent Living Rehabilitation Service	1,711,693	1,041,656	670,037	-	=	-	1,711,693	1,041,656	670,037
1481	Vocational Rehabilitation - Employment	13,589,242	10,186,812	3,402,430	94,004	73,981	20,023	13,683,246	10,260,793	3,422,453
1482	Small Business Employment Services	983,628	983,628	-	-	=	-	983,628	983,628	-
1991	Federal Indirect Reserve	353,687	353,687	-	-	=	-	353,687	353,687	-
xxxx	State Fiscal Recovery Fund	-	-	-	504,408	504,408	-	504,408	504,408	-
Reser	ve for Salaries and Benefits									
N/A	Unfunded Liability Solvency Reserve	-	-	-	-	-	-	-	-	-
N/A	State Retirement Contributions	-	-	-	32,806	-	32,806	32,806	-	32,806
N/A	State Health Plan	-	-	-	36,579	-	36,579	36,579	-	36,579
N/A	Compensation Increase Reserve	-	-	-	90,082	-	90,082	90,082	-	90,082
Total		\$42,596,973	\$33,827,639	\$8,769,334	\$884,889	\$705,399	\$179,490	\$43,481,862	\$34,533,038	\$8,948,824

Services for the Blind/Deaf/Hard of Hearing C 105

Summary of General Fund Appropriations Fiscal Year 2022-23 2021 Legislative Session

Servi	ces for the Blind/Deaf/Hard of Hearing									
Budge	et Code 14450		Base Budget		Leg	islative Change	<u>s</u>	1	Revised Budget	
Fund				Net			Net			Net
Code	Fund Name	Requirements	Receipts	Appropriation	Requirements	Receipts	Appropriation	Requirements	Receipts	Appropriation
1110	Service Support	2,701,596	2,056,871	644,725	127,010	127,010	-	2,828,606	2,183,881	644,725
1261	Acc. & Outreach Deaf Community-Local	3,599,601	3,599,601	-	-	-	-	3,599,601	3,599,601	-
1410	Deaf & Hard of Hearing - Client Services	10,404,131	10,404,131	-	-	-	-	10,404,131	10,404,131	-
1420	Medical Eye Care Services	2,946,638	295,158	2,651,480	-	-	-	2,946,638	295,158	2,651,480
1451	Independent Living Services - Chore/Adj.	6,306,757	4,906,095	1,400,662	-	-	-	6,306,757	4,906,095	1,400,662
1452	Independent Living Rehabilitation Service	1,711,693	1,041,656	670,037	-	-	-	1,711,693	1,041,656	670,037
1481	Vocational Rehabilitation - Employment	13,589,242	10,186,812	3,402,430	94,004	73,981	20,023	13,683,246	10,260,793	3,422,453
1482	Small Business Employment Services	983,628	983,628	=	-	-	-	983,628	983,628	-
1991	Federal Indirect Reserve	353,687	353,687	=	-	-	-	353,687	353,687	-
XXXX	State Fiscal Recovery Fund	-		-	-	-	-	-		-
Reser	ve for Salaries and Benefits									
N/A	Unfunded Liability Solvency Reserve	-	-	-	8,676	8,676	-	8,676	8,676	-
N/A	State Retirement Contributions	-	=	-	59,375	-	59,375	59,375	=	59,375
N/A	State Health Plan	-	=	-	56,531	-	56,531	56,531	=	56,531
N/A	Compensation Increase Reserve	-	-	-	180,192	-	180,192	180,192	-	180,192
Total		\$42,596,973	\$33,827,639	\$8,769,334	\$525,788	\$209,667	\$316,121	\$43,122,761	\$34,037,306	\$9,085,455

Services for the Blind/Deaf/Hard of Hearing C 106

Summary of General Fund Total Requirements FTE Fiscal Year 2021-22 2021 Legislative Session

Budget	Code 14450	Base	Legislative	Changes	Revised
<u> </u>		<u> </u>	20910141170	<u> </u>	11011000
Fund Code	Fund Name	Total Requirements	Net Appropriation	Receipts	Total Requirements
1110	Service Support	22.000	-	-	22.000
1261	Acc. & Outreach Deaf Community-Local	41.000	-	-	41.000
1410	Deaf & Hard of Hearing - Client Services	30.000	-	-	30.000
1420	Medical Eye Care Services	7.000	-	-	7.000
1451	Independent Living Services - Chore/Adj. Ser	69.000	-	-	69.000
1452	Independent Living Rehabilitation Services	15.000	-	-	15.000
1481	Vocational Rehabilitation - Employment	140.510	0.213	0.787	141.510
1482	Small Business Employment Services	11.000	-	-	11.000
1991	Federal Indirect Reserve	-	-	-	
XXXX	State Fiscal Recovery Fund	-	-	-	
Total F	TE	335.510	0.213	0.787	336.510

Summary of General Fund Total Requirements FTE Fiscal Year 2022-23 2021 Legislative Session

Budget	Code 14450	Base	Legislative	Changes	Revised
<u> </u>		<u> </u>	20910141170	<u> </u>	11011000
Fund Code	Fund Name	Total Requirements	Net Appropriation	Receipts	Total Requirements
1110	Service Support	22.000	-	-	22.000
1261	Acc. & Outreach Deaf Community-Local	41.000	-	-	41.000
1410	Deaf & Hard of Hearing - Client Services	30.000	-	-	30.000
1420	Medical Eye Care Services	7.000	-	-	7.000
1451	Independent Living Services - Chore/Adj. Ser	69.000	-	-	69.000
1452	Independent Living Rehabilitation Services	15.000	-	-	15.000
1481	Vocational Rehabilitation - Employment	140.510	0.213	0.787	141.510
1482	Small Business Employment Services	11.000	-	-	11.000
1991	Federal Indirect Reserve	-	-	-	
XXXX	State Fiscal Recovery Fund	-	-	-	
Total F	TE	335.510	0.213	0.787	336.510

14450-Services for the Blind/Deaf/Hard of Hearing

	\$	42,596,973 \$		
		,,		42,596,973
	\$	33,827,639 \$		33,827,639
	\$	8,769,334 \$		8,769,334
		335.510		335.510
Requirements	\$	90.082R	\$	180,192R
	\$	-	\$	-
	_	90,082	;— \$	180,192
FTE		-		-
Requirements	\$	15 454R	\$	34,161R
requirements	•	17,352NR	•	25,214N
Less: Receipts	\$	-	\$	-
Net Appropriation	\$	32,806	\$	59,375
FTE		-		-
Requirements	\$	36 579R	\$	56,531 R
		-		-
•	;— 1 \$	36,579	_	56,531
FTE		, -		, =
Requirements	\$	_	\$	8,676N
		_		8,676N
	· —	-	_	
FTE		-	·	-
Paguiramenta	¢	•		
•				_
· ·	-	- \$		_
FTE				
_				
•				-
	_		_	
Net Appropriation FTE	1 \$	- -	\$	-
	Requirements Less: Receipts Net Appropriation FTE Requirements Less: Receipts Net Appropriation	Less: Receipts \$ Net Appropriation \$ FTE Requirements \$ Less: Receipts \$ Net Appropriation \$ FTE Requirements \$ Less: Receipts \$ Net Appropriation \$ FTE Requirements \$ Less: Receipts \$ Net Appropriation \$ FTE Requirements \$ Less: Receipts \$ Net Appropriation \$ FTE Requirements \$ Less: Receipts \$ Net Appropriation \$ FTE Requirements \$ Less: Receipts \$ Net Appropriation \$ FTE Requirements \$ Less: Receipts \$ Net Appropriation \$ FTE	Requirements	Requirements 90,082 R \$ Less: Receipts 90,082 \$ FTE - \$ Requirements 15,454 R \$ 17,352 NR - \$ Less: Receipts - \$ Net Appropriation 32,806 \$ FTE - \$ Requirements 36,579 R \$ Less: Receipts - \$ Net Appropriation - \$ FTE - \$ Requirements - \$ Less: Receipts - \$ Net Appropriation - \$ FTE - \$ Requirements - \$ Less: Receipts - \$ Net Appropriation - \$ FTE - \$ Requirements - \$ Less: Receipts 504,408 NR \$ Net Appropriation - \$

Conference Report on the Base, Capital and Expansion Budget			FY 2021-22	<u>F</u>	<u>/ 2022-23</u>
State Fiscal Recovery Fund Revised Budget	Requirements	\$	504,408	\$	-
	Less: Receipts	\$	504,408	\$	-
	Net Appropriatio	n \$	0	\$	-
	FTE		-		-
Service Support	Requirements	\$	2,701,596	\$	2,701,596
Fund Code: 1110	Less: Receipts	\$	2,056,871	\$	2,056,871
	Net Appropriatio	n \$	644,725	\$	644,725
	FTE		22.000		22.000
287 SSBG - Service Support	Requirements	\$	127,010F	₹ \$	127,010R
Fund Code: 1110	Less: Receipts	\$	127,010F	₹ \$	127,010F
Budgets federal Social Services Block Grant (SSBG) receipts for service support.	Net Appropriatio	n \$	-	\$	-
ior service support.	FTE		-		-
Service Support Revised Budget	Requirements	\$	2,828,606	\$	2,828,606
	Less: Receipts	\$	2,183,881	\$	2,183,881
	Net Appropriatio	n \$	644,725	\$	644,725
	FTE		22.000		22.000
Access and Outreach	Requirements	\$	3,599,601	\$	3,599,601
Fund Code: 1261	Less: Receipts	\$	3,599,601	\$	3,599,601
	Net Appropriatio	n \$	0	\$	0
	FTE		41.000		41.000
288 No direct change	Requirements	\$	-	\$	-
	Less: Receipts	\$	-	\$	_
	Net Appropriatio	n \$	-	\$	-
	FTE		-		-
Access and Outreach Revised Budget	Requirements	\$	3,599,601	\$	3,599,601
	Less: Receipts	\$	3,599,601	\$	3,599,601
	Net Appropriatio	n \$	0	\$	0
	FTE		41.000		41.000
Deaf and Hard of Hearing Services/Support	Requirements	\$	10,404,131	\$	10,404,131
Fund Code: 1410	Less: Receipts	\$	10,404,131	\$	10,404,131
	Net Appropriatio	n \$	0	\$	0
	FTE		30.000		30.000
289 No direct change	Requirements	\$	-	\$	-
	Less: Receipts	\$	-	\$	-
	Net Appropriatio	n \$	-	\$	
	FTE		-		-
Deaf and Hard of Hearing Services/Support Revised	Requirements	\$	10,404,131	\$	10,404,131
Budget	Less: Receipts	\$	10,404,131	\$	10,404,131
	Net Appropriatio	n \$	0	\$	0
	FTE		30.000		30.000

Conference Report on the Base, Capital and Expansion Budget		FY 2021-22	FY	2022-23
Medical Eye Care Services	Requirements \$	2,946,638	\$	2,946,638
Fund Code: 1420	Less: Receipts \$	295,158	\$	295,158
	Net Appropriation \$	2,651,480	\$	2,651,480
	FTE	7.000		7.000
290 No direct change	Requirements \$	-	\$	-
	Less: Receipts \$ Net Appropriation \$		\$_ \$	-
	FTE	-	•	-
Medical Eye Care Services Revised Budget	Requirements \$	2,946,638	\$	2,946,638
	Less: Receipts \$	295,158	\$	295,158
	Net Appropriation \$	2,651,480	\$	2,651,480
	FTE	7.000		7.000
Blind Services/Support	Requirements \$	8,018,450	\$	8,018,450
Fund Code: 1451, 1452	Less: Receipts \$	5,947,751	\$	5,947,751
	Net Appropriation \$	2,070,699	\$	2,070,699
	FTE	84.000		84.000
291 No direct change	Requirements \$	-	\$	-
	Less: Receipts \$	-	\$	-
	Net Appropriation \$ FTE	-	\$	-
Blind Services/Support Revised Budget	Requirements \$	8,018,450	\$	8,018,450
	Less: Receipts \$	5,947,751	\$	5,947,751
	Net Appropriation \$	2,070,699	\$	2,070,699
	FTE	84.000		84.000
Vocational/Employment Services	Requirements \$	14,572,870	\$	14,572,870
Fund Code: 1481, 1482	Less: Receipts \$	11,170,440	\$	11,170,440
	Net Appropriation \$	3,402,430	\$	3,402,430
	FTE	151.510		151.510
292 Work Incentives Planning and Assistance Counselor	Requirements \$	94,004 F	₹ \$	94,004R
Fund Code: 1481	Less: Receipts \$	73,981 F	₹ \$_	73,981 _R
Provides funding for a Work Incentives Planning and Assistance counselor to support clients in both the Division of Vocational Rehabilitation Services and the Division of Services for the Blind. This position will assist Social Security Disability Insurance and Supplemental Security Income beneficiaries to pursue greater economic independence and financial security.	Net Appropriation \$ FTE	20,023	\$	20,023 1.000
Vocational/Employment Services Revised Budget	Requirements \$	14,666,874	\$	14,666,874
	Less: Receipts \$	11,244,421	\$	11,244,421
	Net Appropriation \$	3,422,453	\$	3,422,453
	FTE	152.510		152.510

Conference Report on the Base, Capital and Expansion Budget		FY 2021-22	<u>FY</u>	2022-23
Federal Indirect Reserve	Requirements	353,687	\$	353,687
Fund Code: 1991	Less: Receipts	353,687	\$	353,687
	Net Appropriation \$	0	\$	0
	FTE	-		-
293 No direct change	Requirements		\$	-
	Less: Receipts	-	\$	-
	Net Appropriation \$	-	\$	-
	FTE	-		-
Federal Indirect Reserve Revised Budget	Requirements	353,687	\$	353,687
	Less: Receipts	353,687	\$	353,687
	Net Appropriation \$	0	\$	0
	FTE	-		-
Total Legislative Changes				
	Requirements	884,889	\$	525,788
	Less: Receipts	705,399	\$	209,667
	Net Appropriation \$	179,490	\$	316,121
	FTE	1.000		1.000
	Recurring	162,138	\$	290,907
	Nonrecurring \$	17,352	\$	25,214
	Net Appropriation \$	179,490	\$	316,121
	FTE	1.000		1.000
Revised Budget				
Revised Requirements	\$			43,122,761
Revised Receipts	\$			34,037,306
Revised Net Appropriation	\$	-,,-	\$	9,085,455
Revised FTE		336.510		336.510

Social Services Budget Code 14440

	EV 2024 22	EV 2022 22
	<u>FY 2021-22</u>	FY 2022-23
Base Budget		
Requirements	\$1,962,379,539	\$1,962,379,539
Receipts	\$1,767,412,891	\$1,767,412,891
Net Appropriation	\$194,966,648	\$194,966,648
Legislative Changes		
Requirements	\$199,106,340	\$36,148,460
Receipts	\$174,415,200	\$14,439,699
Net Appropriation	\$24,691,140	\$21,708,761
Revised Budget		
Requirements	\$2,161,485,879	\$1,998,527,999
Receipts	\$1,941,828,091	\$1,781,852,590
Net Appropriation	\$219,657,788	\$216,675,409
Ger	neral Fund FTE	
Base Budget	402.000	402.000
Legislative Changes	-	-

Summary of General Fund Appropriations Fiscal Year 2021-22 2021 Legislative Session

Social Services									
Budget Code 14440		Base Budget		Le	gislative Change	<u>s</u>		Revised Budget	
Fund			Net			Net			Net
Code Fund Name	Requirements	Receipts	Appropriation	Requirements	Receipts	Appropriation	Requirements	Receipts	Appropriation
1110 Service Support	15,775,076	10,120,923	5,654,153	35,000	8,750	26,250	15,810,076	10,129,673	5,680,403
1121 EBCI Administrative Fund	781,931	244,740	537,191	-	-	-	781,931	244,740	537,191
1160 Child Welfare Training	10,569,499	7,506,950	3,062,549	(1,751,455)	(1,751,455)	-	8,818,044	5,755,495	3,062,549
1261 Food and Nutrition Education	8,593,423	8,593,423	-	-	-	-	8,593,423	8,593,423	-
1331 Family Preservation and Support	39,928,016	31,415,830	8,512,186	10,100,000	-	10,100,000	50,028,016	31,415,830	18,612,186
1371 Child Support Enforcement	150,745,817	150,100,263	645,554	-	-	-	150,745,817	150,100,263	645,554
1372 Food and Nutrition Services	204,254,686	202,726,270	1,528,416	-	-	-	204,254,686	202,726,270	1,528,416
1373 LIEAP	73,826,214	73,821,214	5,000	96,907,765	96,907,765	-	170,733,979	170,728,979	5,000
1374 Refugee Medical Assistance	36,979	36,979	-	250,000	-	250,000	286,979	36,979	250,000
1376 Medicaid Eligibility	312,938,048	312,581,722	356,326	_	-	-	312,938,048	312,581,722	356,326
1381 Refugee Cash and Social Services	3,798,800	3,798,800	-	-	-	-	3,798,800	3,798,800	-
1382 Work First Family Assistance	63,845,196	63,196,871	648,325	18,782,875	18,782,875	-	82,628,071	81,979,746	648,325
1383 Subsidized Child Care Administration	29,326,517	29,326,517	-	246,998	246,998	-	29,573,515	29,573,515	-
1384 Employment Benefits	22,501,406	22,501,406	-	96,409	96,409	-	22,597,815	22,597,815	-
1430 Child Protective Services	229,734,727	208,728,144	21,006,583	2,170,873	2,170,873	-	231,905,600	210,899,017	21,006,583
1451 Adult Home & Community Based Services	36,358,143	34,540,710	1,817,433	_	-	-	36,358,143	34,540,710	1,817,433
1453 Adult At Risk Case Management	34,862,961	33,987,961	875,000	_	-	-	34,862,961	33,987,961	875,000
1481 Work First Employment Services	26,322,266	25,866,533	455,733	-	-	-	26,322,266	25,866,533	455,733
1482 Food Nutrition Employment/Training	5,189,302	5,189,302	-	-	-	<u>-</u>	5,189,302	5,189,302	-
1491 Emergency Energy Assistance	41,064,636	41,064,636	-	(7,317,657)	(7,317,657)	-	33,746,979	33,746,979	-
1510 Adult Protective Services & Guardianship	52,391,333	52,391,333	-	-	-	<u>-</u>	52,391,333	52,391,333	-
1531 Adoption Services	138,951,139	94,028,398	44,922,741	9,233,390	5,925,455	3,307,935	148,184,529	99,953,853	48,230,676
1532 Foster Care	289,062,066	241,492,615	47,569,451	9,634,727	(2,560,146)	12,194,873	298,696,793	238,932,469	59,764,324
1570 State and County Special Assistance	122,368,502	64,998,495	57,370,007	(10,939,200)	(5,469,600)	(5,469,600)	111,429,302	59,528,895	51,900,407
1701 Non-Reimbursed County DSS Admin.	48,133,026	48,133,026	-	-	-	-	48,133,026	48,133,026	-
1900 Reserves and Transfers		-	-	21,575,546	18,770,546	2,805,000	21,575,546	18,770,546	2,805,000
1991 Federal Indirect Reserve	789,379	789,379	-	_	-	-	789,379	789,379	-
1992 Prior Year - Earned Revenue	230,451	230,451	-	_	-	-	230,451	230,451	-
xxxx State Fiscal Recovery Fund	-	-	-	48,604,387	48,604,387	-	48,604,387	48,604,387	-

Summary of General Fund Appropriations Fiscal Year 2021-22 2021 Legislative Session

Socia	I Services										
Budge	et Code 14440		Base Budget	<u>Legislative Changes</u>				Revised Budget			
Fund Code		Requirements	Receipts	Net Appropriation	Requirements	Receipts	Net Appropriation	Requirements	Receipts	Net Appropriation	
Divisi	ionwide										
N/A	Regional Support Model and CPS Hotline	-	-	-	900,000	-	900,000	900,000	-	900,000	
Reser	rve for Salaries and Benefits										
N/A	Unfunded Liability Solvency Reserve	-	-	-	-	-	-	-	-	-	
N/A	State Retirement Contributions	-	-	-	122,931	-	122,931	122,931	-	122,931	
N/A	State Health Plan	-	-	-	125,267	-	125,267	125,267	-	125,267	
N/A	Compensation Increase Reserve	-	-	-	328,484	-	328,484	328,484	-	328,484	
Total		\$1,962,379,539	\$1,767,412,891	\$194,966,648	\$199,106,340	\$174,415,200	\$24,691,140	\$2,161,485,879	\$1,941,828,091	\$219,657,788	

Summary of General Fund Appropriations Fiscal Year 2022-23 2021 Legislative Session

Social	Services									
Budge	et Code 14440		Base Budget		<u>Le</u>	egislative Change	<u>s</u>		Revised Budget	
Fund				Net			Net			Net
Code	Fund Name	Requirements	Receipts	Appropriation	Requirements	Receipts	Appropriation	Requirements	Receipts	Appropriation
1110	Service Support	15,775,076	10,120,923	5,654,153	3,000	750	2,250	15,778,076	10,121,673	5,656,403
1121	EBCI Administrative Fund	781,931	244,740	537,191	-	-	-	781,931	244,740	537,191
1160	Child Welfare Training	10,569,499	7,506,950	3,062,549	(1,751,455)	(1,751,455)	-	8,818,044	5,755,495	3,062,549
1261	Food and Nutrition Education	8,593,423	8,593,423	-	-	-	-	8,593,423	8,593,423	-
1331	Family Preservation and Support	39,928,016	31,415,830	8,512,186	5,100,000	-	5,100,000	45,028,016	31,415,830	13,612,186
1371	Child Support Enforcement	150,745,817	150,100,263	645,554	-	-	-	150,745,817	150,100,263	645,554
1372	Food and Nutrition Services	204,254,686	202,726,270	1,528,416	-	-	-	204,254,686	202,726,270	1,528,416
1373	LIEAP	73,826,214	73,821,214	5,000	9,485,049	9,485,049	-	83,311,263	83,306,263	5,000
1374	Refugee Medical Assistance	36,979	36,979	=	250,000	=	250,000	286,979	36,979	250,000
1376	Medicaid Eligibility	312,938,048	312,581,722	356,326	-	=	-	312,938,048	312,581,722	356,326
1381	Refugee Cash and Social Services	3,798,800	3,798,800	=	-	=	-	3,798,800	3,798,800	-
1382	Work First Family Assistance	63,845,196	63,196,871	648,325	2,000,000	2,000,000	-	65,845,196	65,196,871	648,325
1383	Subsidized Child Care Administration	29,326,517	29,326,517	-	246,998	246,998	-	29,573,515	29,573,515	-
1384	Employment Benefits	22,501,406	22,501,406	-	(164,869)	(164,869)	-	22,336,537	22,336,537	-
1430	Child Protective Services	229,734,727	208,728,144	21,006,583	1,974,799	1,974,799	-	231,709,526	210,702,943	21,006,583
1451	Adult Home & Community Based Services	36,358,143	34,540,710	1,817,433	-	-	-	36,358,143	34,540,710	1,817,433
1453	Adult At Risk Case Management	34,862,961	33,987,961	875,000	-	-	-	34,862,961	33,987,961	875,000
1481	Work First Employment Services	26,322,266	25,866,533	455,733	-	-	-	26,322,266	25,866,533	455,733
1482	Food Nutrition Employment/Training	5,189,302	5,189,302	=	-	=	-	5,189,302	5,189,302	-
1491	Emergency Energy Assistance	41,064,636	41,064,636	=	(7,533,887)	(7,533,887)	-	33,530,749	33,530,749	-
1510	Adult Protective Services & Guardianship	52,391,333	52,391,333	-	-	-	-	52,391,333	52,391,333	-
1531	Adoption Services	138,951,139	94,028,398	44,922,741	14,081,971	10,531,344	3,550,627	153,033,110	104,559,742	48,473,368
1532	Foster Care	289,062,066	241,492,615	47,569,451	10,827,342	(6,048,285)	16,875,627	299,889,408	235,444,330	64,445,078
1570	State and County Special Assistance	122,368,502	64,998,495	57,370,007	(2,791,600)	4,001,200	(6,792,800)	119,576,902	68,999,695	50,577,207
1701	Non-Reimbursed County DSS Admin.	48,133,026	48,133,026	-	-	-	-	48,133,026	48,133,026	-
1900	Reserves and Transfers	-	-	-	2,415,544	1,665,544	750,000	2,415,544	1,665,544	750,000
1991	Federal Indirect Reserve	789,379	789,379	-	-	-	-	789,379	789,379	-
1992	Prior Year - Earned Revenue	230,451	230,451	-	-	-	-	230,451	230,451	-
XXXX	State Fiscal Recovery Fund	-	-	-	-	-	-	-	-	-

Summary of General Fund Appropriations Fiscal Year 2022-23 2021 Legislative Session

Socia	I Services										
Budge	et Code 14440		Base Budget		Legislative Changes			Revised Budget			
Fund Code		Requirements	Receipts	Net Appropriation	Requirements	Receipts	Net Appropriation	Requirements	Receipts	Net Appropriation	
Divisi	onwide										
N/A	Regional Support Model and CPS Hotline	-	-	-	900,000	-	900,000	900,000	-	900,000	
Reser	ve for Salaries and Benefits										
N/A	Unfunded Liability Solvency Reserve	-	-	-	32,511	32,511	-	32,511	32,511	-	
N/A	State Retirement Contributions	-	-	-	222,495	-	222,495	222,495	-	222,495	
N/A	State Health Plan	-	-	-	193,594	-	193,594	193,594	-	193,594	
N/A	Compensation Increase Reserve	-	-	-	656,968	-	656,968	656,968	-	656,968	
Total		\$1,962,379,539	\$1,767,412,891	\$194,966,648	\$36,148,460	\$14,439,699	\$21,708,761	\$1,998,527,999	\$1,781,852,590	\$216,675,409	

Summary of General Fund Total Requirements FTE Fiscal Year 2021-22 2021 Legislative Session

Social	Services				
Budget	Code 14440	Base	Legislative	Changes	Revised
Fund Code	Fund Name	Total Requirements	Net Appropriation	Receipts	Total Requirements
1110	Service Support	67.000	-		- 67.000
1121	EBCI Administrative Fund	-	-		-
1160	Child Welfare Training	24.000	-		- 24.000
1261	Food and Nutrition Education	-	_		-
1331	Family Preservation and Support	5.000	-		- 5.000
1371	Child Support Enforcement	126.000	-		- 126.000
1372	Food and Nutrition Services	60.000	-		- 60.000
1373	LIEAP	-	-		-
1374	Refugee Medical Assistance	_	-		-
1376	Medicaid Eligibility	_	-		-
1381	Refugee Cash and Social Services	5.000	_		- 5.000
1382	Work First Family Assistance	_	-		-
1383	Subsidized Child Care Administration	_	-		-
1384	Employment Benefits	10.000	-		- 10.000
1430	Child Protective Services	37.000	-		- 37.000
1451	Adult Home & Community Based Services	_	-		-
1453	Adult At Risk Case Management	-	-		-
1481	Work First Employment Services	11.000	-		- 11.000
1482	Food Nutrition Employment/Training	4.000	-		- 4.000
1491	Emergency Energy Assistance	_	-		-
1510	Adult Protective Services & Guardianship	-	-		-
1531	Adoption Services	14.000	-		- 14.000
1532	Foster Care	39.000	-		- 39.000
1570	State and County Special Assistance	_	-		-
1701	Non-Reimbursed County DSS Admin.	_	-		-
1900	Reserves and Transfers	_	-		-
1991	Federal Indirect Reserve	-	-		-
1992	Prior Year - Earned Revenue	-	-		-
XXXX	State Fiscal Recovery Fund	-	-		-
Total F	TE	402.000	_		- 402.000

Summary of General Fund Total Requirements FTE Fiscal Year 2022-23 2021 Legislative Session

Social	Services				
Budget	Code 14440	Base	Legislative	Changes	Revised
Fund Code	Fund Name	Total Requirements	Net Appropriation	Receipts	Total Requirements
1110	Service Support	67.000	-	-	67.000
1121	EBCI Administrative Fund	-	-	-	
1160	Child Welfare Training	24.000	-	-	24.000
1261	Food and Nutrition Education	-	-	-	
1331	Family Preservation and Support	5.000	-	-	5.000
1371	Child Support Enforcement	126.000	-	-	126.000
1372	Food and Nutrition Services	60.000	-	-	60.000
1373	LIEAP	-	-	-	
1374	Refugee Medical Assistance	-	-	-	
1376	Medicaid Eligibility	-	_	-	
1381	Refugee Cash and Social Services	5.000	_	-	5.000
1382	Work First Family Assistance	-	_	-	
1383	Subsidized Child Care Administration	-	-	-	
1384	Employment Benefits	10.000	-	-	10.000
1430	Child Protective Services	37.000	-	-	37.000
1451	Adult Home & Community Based Services	-	_	-	
1453	Adult At Risk Case Management	-	_	-	
1481	Work First Employment Services	11.000	_	-	11.000
1482	Food Nutrition Employment/Training	4.000	-	-	4.000
1491	Emergency Energy Assistance	-	-	-	
1510	Adult Protective Services & Guardianship	-	-	-	
1531	Adoption Services	14.000	_	-	14.000
1532	Foster Care	39.000	-	-	39.000
1570	State and County Special Assistance	-	-	-	
1701	Non-Reimbursed County DSS Admin.	-	-	-	
1900	Reserves and Transfers	-	-	-	
1991	Federal Indirect Reserve	-	-	-	
1992	Prior Year - Earned Revenue	-	-	-	
XXXX	State Fiscal Recovery Fund	-	-	-	
Total F	TE	402.000	-		402.000

Recommended Base Budget			FY 2021-22	F	Y 2022-23
Requirements		\$	1,962,379,539 \$	-	1,962,379,539
Less: Receipts		\$	1,767,412,891 \$		1,767,412,891
Net Appropriation		· -	194,966,648 \$		194,966,648
FTE		Ť -	402.000		402.000
Legislative Changes					_
Reserve for Salaries and Benefits					
294 Compensation Increase Reserve	Requirements	\$	328,484R	\$	656,968R
Provides funding for an across-the-board salary increase of	Less: Receipts	\$	520,404 N	\$	050,9001
2.5% in FY 2021-22, and an additional across-the-board salary	Net Appropriation	· -	328,484	\$	656,968
increase of 2.5% in FY 2022-23.	FTE		, -		, -
295 State Retirement Contributions	Requirements	\$	57,910R	¢	128,011R
Increases the State's contribution for members of the	Requirements	Ψ	65,021NR		94,484NF
Teachers' and State Employees' Retirement System (TSERS)	Less: Receipts	\$	· -	\$	-
supported by the General Fund to fund the actuarially determined contribution and retiree medical premiums, and to	Net Appropriation	\$	122,931	\$	222,495
provide one-time cost-of-living supplements to retirees of 29	FTE		-		-
in FY 2021-22 and 3% in FY 2022-23.					
296 State Health Plan	Requirements	\$	125,267R	\$	193,594R
Provides additional funding to continue health benefit	Less: Receipts	\$	-	\$	-
coverage for enrolled active employees supported by the General Fund for the 2021-23 fiscal biennium.	Net Appropriation	\$	125,267	\$	193,594
General Fund for the 2021-23 listal blennium.	FTE		-		-
297 Unfunded Liability Solvency Reserve	Requirements	\$	_	\$	32,511NF
Allocates funds from the Unfunded Liability Solvency Reserve	Less: Receipts	\$	_	\$	32,511NF
to pay additional contributions to the Teachers' and State	Net Appropriation	· -		\$	
Employees' Retirement System and Retiree Health Benefit Fund.	FTE		-		-
State Fiscal Recovery Fund	Doguiromento	\$	- \$		
Fund Code: xxxx	Requirements Less: Receipts	Ф \$	- \$ - \$		-
		<u> </u>	- \$		
	Net Appropriation) (P	- 4)	<u>-</u>
	FTE		-		-
298 State Fiscal Recovery Fund - Premium Pay Bonuses	Requirements	\$	604,387NR	\$	-
Fund Code: xxxx	Less: Receipts	\$	604,387NR		-
Provides a \$1,000 bonus for full-time State employees and local education employees, regardless of funding source.	Net Appropriation	\$	-	\$	-
Also provides an additional \$500 bonus to employees in at least one of the following employee groups: 1) Employees with an annual salary of less than \$75,000, 2) Law enforcement officers, 3) Employees in the Department of Public Safety, Division of Adult Correction and Juvenile Justice, with job duties requiring frequent in-person contact,	FTE		-		-
or 4) Employees of the Department of Health and Human Services in a position at a 24-hour residential or treatment facility.					

Conference Report on the Base, Capital and Expansion Budget			FY 2021-22	<u>FY</u>	<u>/ 2022-23</u>
299 Temporary Assistance for Facilities that Serve Special Assistance Recipients Fund Code: xxxx	Requirements Less: Receipts	\$	48,000,000NR 48,000,000NR	\$_	- -
Provides funding from the State Fiscal Recovery Fund to reduce the negative economic impact of the COVID-19 pandemic on facilities that serve Special Assistance (SA) recipients. Funds will provide a monthly payment of \$125 per SA recipient beginning July 2021.	Net Appropriation FTE		-	\$	-
State Fiscal Recovery Fund Revised Budget	Requirements	\$	48,604,387	\$	-
	Less: Receipts	\$	-,,	\$	<u> </u>
	Net Appropriation	\$	0 \$	\$	<u>-</u>
	FTE		-		-
Service Support	Requirements	\$	15,775,076	\$	15,775,076
Fund Code: 1110	Less: Receipts	\$	10,120,923	\$	10,120,923
	Net Appropriation	\$	5,654,153	\$	5,654,153
	FTE		67.000		67.000
300 FNS and TANF Expenditures Report	Requirements	\$	35,000 NR	\$	3,000NR
Fund Code: 1110	Less: Receipts	\$	8,750NR		750NR
Provides funding for a report to be completed twice a year on the transactions of Temporary Assistance for Needy Families (TANF) benefits and Food and Nutrition Services (FNS) benefits.	Net Appropriation \$				2,250
Service Support Revised Budget	Requirements	\$	15,810,076	\$	15,778,076
	Less: Receipts	\$	10,129,673	\$	10,121,673
	Net Appropriation	\$	5,680,403	\$	5,656,403
	FTE		67.000		67.000
Eastern Band of Cherokee Indians Admin. Fund	Requirements	\$	781,931 \$	\$	781,931
Fund Code: 1121	Less: Receipts	\$	244,740	\$	244,740
	Net Appropriation	\$	537,191	\$	537,191
	FTE		-		-
301 No direct change	Requirements	\$	-	\$	-
	Less: Receipts	\$	<u>-</u>	\$_	<u>-</u>
	Net Appropriation	\$	-	\$	-
	FTE		-		-
Eastern Band of Cherokee Indians Admin. Fund	Requirements	\$	781,931	\$	781,931
Revised Budget	Less: Receipts	\$	244,740	\$	244,740
	Net Appropriation	\$	537,191	\$	537,191
	FTE		-		-
Child Welfare Training	Requirements	\$	10,569,499	\$	10,569,499
Fund Code: 1160	Less: Receipts	\$		\$	7,506,950
	Net Appropriation	\$	3,062,549	\$	3,062,549
	FTE		24.000		24.000

Conference Report on the Base, Capital and Expansion Budget			FY 2021-22	<u>FY</u>	2022-23
302 TANF - Child Welfare Training Fund Code: 1160	Requirements	\$	(1,751,455)R	\$	(1,751,455)R
Reduces federal funding transferred from the TANF block grant to the Social Services Block Grant (SSBG) for child welfare training in the county departments of social services. Total funding transferred from the TANF block grant to the SSBG for this purpose is \$285,612 in each year of the biennium.	Less: Receipts Net Appropriation FTE	\$_ n \$	(1,751,455)R - -	\$_ \$	(1,751,455)R - -
Child Welfare Training Revised Budget	Requirements	\$	8,818,044	•	8,818,044
	Less: Receipts	\$	5,755,495	5	5,755,495
	Net Appropriation	\$	3,062,549 \$	•	3,062,549
	FTE		24.000		24.000
Food and Nutrition Services	Requirements	\$	218,037,411	5	218,037,411
Fund Code: 1261, 1372, 1482	Less: Receipts	\$	216,508,995	•	216,508,995
	Net Appropriation	\$	1,528,416	•	1,528,416
	FTE		64.000		64.000
303 No direct change	Requirements Less: Receipts	\$ \$	- -	\$ \$_	- -
	Net Appropriation FTE	\$	-	\$	-
Food and Nutrition Services Revised Budget	Requirements	\$	218,037,411	•	218,037,411
	Less: Receipts	\$	216,508,995	5	216,508,995
	Net Appropriation	\$	1,528,416 \$	•	1,528,416
	FTE		64.000		64.000
Family Preservation and Support	Requirements	\$	39,928,016	5	39,928,016
Fund Code: 1331	Less: Receipts	\$	31,415,830	•	31,415,830
	Net Appropriation	\$	8,512,186	•	8,512,186
	FTE		5.000		5.000
304 Child Advocacy Centers Fund Code: 1331	Requirements	\$	5,000,000R 5,000,000NR	\$	5,000,000R
Provides additional funding for Child Advocacy Centers. The total requirements for Child Advocacy Centers are \$12.1	Less: Receipts	\$		\$_	
million in FY 2021-22 and \$7.1 million in FY 2022-23.	Net Appropriation FTE	1 \$	10,000,000	\$	5,000,000
305 Dragonfly House Children's Advocacy Center, Inc. Fund Code: 1331	Requirements Less: Receipts	\$ \$	100,000NR	\$ \$	100,000NR
Provides a directed grant to Dragonfly House Children's Advocacy Center, Inc. in Davie County.	Net Appropriation		100,000	\$	100,000
Family Preservation and Support Revised Budget	Requirements	\$	50,028,016	5	45,028,016
	Less: Receipts	\$	31,415,830	5	31,415,830
	Net Appropriation	\$	18,612,186	•	13,612,186
	FTE		5.000		5.000

Conference Report on the Base, Capital and Expansion Budget		FY 2021-22	<u>FY</u>	2022-23
Child Support Enforcement Fund Code: 1371	Requirements \$ Less: Receipts \$		\$ \$	150,745,817 150,100,263
	Net Appropriation \$,,	\$	645,554
	FTE	126.000		126.000
306 No direct change	Requirements \$ Less: Receipts \$		\$ \$	-
	Net Appropriation \$		φ_ \$	
	FTE	-	•	-
Child Support Enforcement Revised Budget	Requirements \$	150,745,817	\$	150,745,817
	Less: Receipts \$	150,100,263	\$	150,100,263
	Net Appropriation \$	645,554	\$	645,554
	FTE	126.000		126.000
Low Income Energy Assistance Program	Requirements \$		\$	73,826,214
Fund Code: 1373	Less: Receipts \$	-,- ,	\$	73,821,214
	Net Appropriation \$	5,000	\$	5,000
	FTE	-		-
307 LIHEAP - Low Income Energy Assistance Program Fund Code: 1373	Requirements \$	9,418,973F	₹ \$	9,117,344R
	Less: Receipts \$	9,418,973 F	₹ \$_	9,117,344R
Increases federal Low Income Home Energy Assistance Program (LIHEAP) block grant funding for the Low Income Energy Assistance Program (LIEAP). Total LIHEAP block grant funding for LIEAP is \$49.7 million in FY 2021-22 and \$49.4 million in FY 2022-23.	Net Appropriation \$ FTE	-	\$	- -
308 LIHEAP - County Administration	Requirements \$	150,748F	₹ \$	106,369R
Fund Code: 1373 Increases federal LIHEAP block grant funding for the	Less: Receipts \$	150,748 F	₹ \$_	106,369R
administration of services at the county departments of social services based on funding availability. Total LIHEAP block grant funding for county administration is \$6.8 million in FY 2021-22 and \$6.7 million in FY 2022-23.	Net Appropriation \$ FTE	-	\$	-
309 LIHEAP - Weatherization Program	Requirements \$	198,706 F	₹ \$	141,331R
Fund Code: 1373	Less: Receipts \$			141,331R
Increases federal LIHEAP block grant funding for the Weatherization Program based on funding availability. Total LIHEAP block grant funding for this program is \$8.8 million in FY 2021-22 and \$8.7 million in FY 2022-23.	Net Appropriation \$ FTE	-	\$	-
310 LIHEAP - Weatherization Program Local Residential	Requirements \$	12,448F	₹ \$	8,991R
Energy Efficiency Service Providers Fund Code: 1373	Less: Receipts \$	12,448 F	₹ \$_	8,991R
Increases federal LIHEAP block grant funding for	Net Appropriation \$	-	\$	-
Weatherization Program local residential energy efficiency service providers based on funding availability. Total LIHEAP block grant funding for this purpose is \$527,190 in FY 2021-22 and \$523,733 in FY 2022-23.	FTE	-		-
311 LIHEAP - Weatherization Program Administration Fund Code: 1373	Requirements \$	·		8,991R
Increases federal LIHEAP block grant funding for	Less: Receipts \$		_	8,991 R
Weatherization Program administration based on funding availability. Total LIHEAP block grant funding for Weatherization Program administration is \$527,190 in FY 2021-22 and \$523,733 in FY 2022-23.	Net Appropriation \$ FTE	-	\$	-

Conference Report on the Base, Capital and Expansion Budget			FY 2021-22	<u>F</u>	Y 2022-23
312 LIHEAP - Heating and Air Repair and Replacement	Requirements	\$	128,956 F	₹ \$	90,729R
Program Fund Code: 1373	Less: Receipts	\$_	128,956 F	₹ \$	90,729R
Increases federal LIHEAP block grant funding for the Heating and Air Repair and Replacement Program (HARRP) based on funding availability. Total LIHEAP block grant funding for this program is \$5.8 million in each year of the biennium.	Net Appropriation FTE	\$	-	\$	-
313 LIHEAP - HARRP Local Residential Energy Efficiency	Requirements	\$	7,513F	₹ \$	5,647R
Service Providers Fund Code: 1373	•	* _	7,513F		5,647R
Increases federal LIHEAP block grant funding for HARRP local residential energy efficiency service providers based on funding availability. Total LIHEAP block grant funding for this purpose is \$284,682 in FY 2021-22 and \$282,816 in FY 2022-23.	Net Appropriation FTE	\$	-	\$	- -
314 LIHEAP - HARRP Administration Fund Code: 1373	Requirements	\$	7,513F	₹ \$	5,647R
Increases federal LIHEAP block grant funding for HARRP		\$_	7,513F	-	5,647R
administration based on funding availability. Total LIHEAP	Net Appropriation	\$	-	\$	-
block grant funding for HARRP administration is \$284,682 in FY 2021-22 and \$282,816 in FY 2022-23.	FTE		-		-
315 LIHEAP - American Rescue Plan Act	Requirements	\$	86,970,4601	NR \$	-
Fund Code: 1373	Less: Receipts	\$_	86,970,460	NR \$	<u>-</u>
Budgets supplemental LIHEAP block grant funding provided by the American Rescue Plan Act.	Net Appropriation FTE	\$	-	\$	-
Low Income Energy Assistance Program Revised	Requirements	\$	170,733,979	\$	83,311,263
Budget	Less: Receipts	\$	170,728,979	\$	83,306,263
	Net Appropriation	\$	5,000	\$	5,000
	FTE		-		-
Refugee Services	Requirements	\$	3,835,779	\$	3,835,779
Fund Code: 1374, 1381	Less: Receipts	\$	3,835,779	\$	3,835,779
	Net Appropriation	\$	0	\$	0
	FTE		5.000		5.000
316 North Carolina Refugee Assistance Program Fund Code: 1374		\$	250,0001	NR \$	250,000NR
Provides funding for the North Carolina Refugee Assistance		\$_		\$	
Program, a short-term transitional program that provides assistance and services for refugees and other eligible recipients.	Net Appropriation FTE	\$	250,000	\$	250,000
Refugee Services Revised Budget	Requirements	\$	4,085,779	\$	4,085,779
	Less: Receipts	\$	3,835,779	\$	3,835,779
	Net Appropriation	\$	250,000	\$	250,000
	FTE		5.000		5.000
Medicaid Eligibility	Requirements	\$	312,938,048	\$	312,938,048
Fund Code: 1376	Less: Receipts	\$	312,581,722	\$	312,581,722
	Net Appropriation	\$	356,326	\$	356,326
	FTE		-		-

Conference Report on the Base, Capital and Expansion Budget		FY 2021-22	<u>FY</u>	<u>′ 2022-23</u>
317 No direct change	Requirements \$ Less: Receipts \$		\$ \$_	- -
	Net Appropriation \$ FTE	-	\$	-
Medicaid Eligibility Revised Budget	Requirements \$ Less: Receipts \$		\$ \$	312,938,048 312,581,722
	Net Appropriation \$	356,326	\$	356,326
	FTE	-		-
Work First Fund Code: 1382, 1481	Requirements \$, ,	\$	90,167,462
ruiu Coue. 1302, 1401	Less: Receipts \$,,	\$ \$	89,063,404 1,104,058
	Net Appropriation \$		Ą	
	FTE	11.000		11.000
318 TANF - Modernization Project Fund Code: 1382 Provides federal TANF block grant funding to identify areas to	Requirements \$ Less: Receipts \$			2,000,000R 2,000,000R
improve service delivery and long-term outcomes of the Work First Family Assistance program.	Net Appropriation \$ FTE	-	\$	-
319 Pandemic Emergency Assistance Fund - American Rescue Plan Act Fund Code: 1382	Requirements \$ Less: Receipts \$, ,	IR \$_	<u>-</u>
Budgets supplemental funding provided by the American Rescue Plan Act to assist needy families impacted by the COVID-19 pandemic. Funding will provide supplemental benefits to families enrolled in the Work First Cash Assistance program with one or more children.	Net Appropriation \$ FTE	-	\$	- -
Work First Revised Budget	Requirements \$	108,950,337	\$	92,167,462
	Less: Receipts \$	107,846,279	\$	91,063,404
	Net Appropriation \$	1,104,058	\$	1,104,058
	FTE	11.000		11.000
Subsidized Child Care Administration Fund Code: 1383	Requirements \$ Less: Receipts \$, ,	\$ \$	29,326,517 29,326,517
	Net Appropriation \$	0	\$	0
	FTE	-		-
320 CCDF - Subsidized Child Care Administration Fund Code: 1383	Requirements \$ Less: Receipts \$	•		246,998R
Increases federal Child Care and Development Fund (CCDF) block grant funding for subsidized child care eligibility determination. Total CCDF block grant funding for this purpose is \$18.8 million in each year of the biennium.	Less: Receipts \$ Net Appropriation \$ FTE		\$_ \$	246,998R - -
Subsidized Child Care Administration Revised Budget	Requirements \$, ,	\$	29,573,515
	Less: Receipts \$		\$	29,573,515
	Net Appropriation \$	0	\$	0
	FTE	-		

Conference Report on the Base, Capital and Expansion Budget		FY 2021-22	<u>FY</u>	<u>′ 2022-23</u>
Employment Benefits Fund Code: 1384	Requirements \$ Less: Receipts \$	22,501,406 22,501,406	\$ \$	22,501,406 22,501,406
	Net Appropriation \$	0	\$	0
	FTE	10.000		10.000
321 CSBG - Community Action Agencies Fund Code: 1384 Increases federal Community Services Block Grant (CSBG)	Requirements \$ Less: Receipts \$	377,459F 377,459F	₹ \$_	377,459R 377,459R
funding for Community Action Agencies (CAAs) based on funding availability. Total CSBG funding for CAAs is \$20.9 million in each year of the biennium.	Net Appropriation \$ FTE	-	\$	-
322 CSBG - Limited Purpose Agencies Fund Code: 1384	Requirements \$	(304,497) F		(565,775)R
Decreases federal CSBG funding for Limited Purpose Agencies based on funding availability. Total CSBG funding for Limited Purpose Agencies is \$616,599 in FY 2021-22 and \$355,321 in FY 2022-23.	Less: Receipts \$ Net Appropriation \$ FTE	(304,497 <u>)</u> F - -	₹ \$_ \$	(565,775)R - -
323 CSBG - Office of Economic Opportunity Fund Code: 1384	Requirements \$	23,447 F		23,447R
Increases federal CSBG funding for the Office of Economic Opportunity (OEO) based on funding availability. Total CSBG funding for the OEO is \$1.0 million in each year of the biennium.	Less: Receipts \$ Net Appropriation \$ FTE	23,447 F - -	⁸	23,447R - -
Employment Benefits Revised Budget	Requirements \$	22,597,815	\$	22,336,537
	Less: Receipts \$	22,597,815	\$	22,336,537
	Net Appropriation \$	0	\$	0
	FTE	10.000		10.000
Child Protective Services Fund Code: 1430	Requirements \$ Less: Receipts \$	229,734,727 208,728,144	\$ \$	229,734,727 208,728,144
	Net Appropriation \$	21,006,583	\$	21,006,583
	FTE	37.000		37.000
324 TANF - Child Protective Services Positions Fund Code: 1430	Requirements \$ Less: Receipts \$	2,170,873F 2,170,873F		1,974,799R 1,974,799R
Increases federal TANF block grant funding for child welfare workers for the county departments of social services. Total TANF block grant funding for this purpose is \$11.6 million in FY 2021-22 and \$11.4 million in FY 2022-23.	Net Appropriation \$ FTE	-	\$	-
Child Protective Services Revised Budget	Requirements \$	231,905,600	\$	231,709,526
	Less: Receipts \$	210,899,017	\$	210,702,943
	Net Appropriation \$	21,006,583	\$	21,006,583
	FTE	37.000		37.000
Adult Community Based Services Fund Code: 1451	Requirements \$	36,358,143	\$	36,358,143
	Less: Receipts \$ Net Appropriation \$	34,540,710 1,817,433	\$ \$	34,540,710 1,817,433
		1,017,433	<u> </u>	1,017,400
	FTE	-		-

Conference Report on the Base, Capital and Expansion Budget		FY 2021-22	FY	2022-23
325 No direct change	Requirements \$	-	\$	-
	Less: Receipts \$		\$	-
	Net Appropriation \$	-	\$	-
	FTE	-		-
Adult Community Based Services Revised Budget	Requirements \$	36,358,143	\$	36,358,143
	Less: Receipts \$	34,540,710	\$	34,540,710
	Net Appropriation \$	1,817,433	\$	1,817,433
	FTE	-		-
Adult At Risk Case Management	Requirements \$	34,862,961	\$	34,862,961
Fund Code: 1453	Less: Receipts \$	33,987,961	\$	33,987,961
	Net Appropriation \$	875,000	\$	875,000
	FTE	-		-
326 No direct change	Requirements \$	-	\$	-
	Less: Receipts \$		\$	-
	Net Appropriation \$	-	\$	-
	FTE	-		-
Adult At Risk Case Management Revised Budget	Requirements \$	34,862,961	\$	34,862,961
	Less: Receipts \$		\$	33,987,961
	Net Appropriation \$	875,000	\$	875,000
	FTE	-		-
Emergency Energy Assistance	Requirements \$	41,064,636	\$	41,064,636
Fund Code: 1491	Less: Receipts \$		\$	41,064,636
	Net Appropriation \$	0	\$	0
	FTE	-		-
327 LIHEAP - Crisis Intervention Program	Requirements \$	(7,317,657)F	₹ \$	(7,533,887)R
Fund Code: 1491	Less: Receipts \$			(7,533,887)R
Reduces federal LIHEAP block grant funding for the Crisis	Net Appropriation \$		\$	-
Intervention Program (CIP). Total LIHEAP block grant funding for the CIP is \$33.0 million in FY 2021-22 and \$32.8 million in FY 2022-23.	FTE	-		-
Emergency Energy Assistance Revised Budget	Requirements \$	33,746,979	\$	33,530,749
	Less: Receipts \$	33,746,979	\$	33,530,749
	Net Appropriation \$	0	\$	0
	FTE	-		-
Adult Protection and Guardianship	Requirements \$	52,391,333	\$	52,391,333
Fund Code: 1510	Less: Receipts \$	52,391,333	\$	52,391,333
	Net Appropriation \$	0	\$	0
	FTE	-		-
328 No direct change	Requirements \$	-	\$	-
	Less: Receipts \$	-	\$	
	Net Appropriation \$ FTE	_ 	\$	- -
		-		-

Conference Report on the Base, Capital and Expansion Budget			FY 2021-22	<u>F)</u>	<u>/ 2022-23</u>
Adult Protection and Guardianship Revised Budget	Requirements	\$	52,391,333	\$	52,391,333
	Less: Receipts	\$	52,391,333	\$	52,391,333
	Net Appropriation	ի \$	0	\$	0
	FTE		-		-
Adoption	Requirements	\$	138,951,139	\$	138,951,139
Fund Code: 1531	Less: Receipts	\$	94,028,398	\$	94,028,398
	Net Appropriation	1 \$	44,922,741	\$	44,922,741
	FTE		14.000		14.000
329 Adoption Assistance Rate Increase Fund Code: 1531	Requirements	\$	7,062,517R	\$	12,107,172R
	Less: Receipts	\$	3,754,582R	\$_	8,556,545R
Provides funding to increase the rates paid for adoption assistance. The new rates are effective January 1, 2022. State	Net Appropriation	ֆ	3,307,935	\$	3,550,627
funds will cover the county share of the rate increase in FY 2021-22.	FTE		-		-
330 TANF - Special Children's Adoption Fund	Requirements	\$	2,170,873R	\$	1,974,799R
Fund Code: 1531	Less: Receipts	\$	2,170,873R		1,974,799R
Increases federal TANF block grant funding for the Special	Net Appropriation	٠,٠		\$_	
Children's Adoption Fund. Total TANF block grant funding for this fund is \$4.2 million in FY 2021-22 and \$4.0 million in FY 2022-23.	FTE	. •	-	Ť	-
Adoption Revised Budget	Requirements	\$	148,184,529	\$	153,033,110
	Less: Receipts	\$	99,953,853	\$	104,559,742
	Net Appropriation	1 \$	48,230,676	\$	48,473,368
	FTE		14.000		14.000
Foster Care	Requirements	\$	289,062,066	\$	289,062,066
Fund Code: 1532	Less: Receipts	\$	241,492,615	\$	241,492,615
	Net Appropriation	ի \$	47,569,451	\$	47,569,451
	FTE		39.000		39.000
331 Foster Care Rate Increase Fund Code: 1532	Requirements	\$	3,377,660R	\$	5,790,275R
	Less: Receipts	\$	1,402,787R	\$_	3,914,648R
Provides funding to increase the rates paid for foster care. The new rates are effective January 1, 2022. State funds will cover	Net Appropriation	1	1,974,873	\$	1,875,627
the county share of the rate increase in FY 2021-22.	FTE		-		-
332 Family First Prevention Services Act Fund Code: 1532	Requirements	\$	-	\$	-
	Less: Receipts	\$	(6,000,000) N	R \$_	(12,000,000) NF
Provides funding to cover a loss in federal receipts from the Family First Prevention Services Act, which limits Title IV-E funding for congregate care to 14 days starting October 1, 2021.	Net Appropriation FTE	1 \$	6,000,000	\$	12,000,000
333 Permanency Innovation Initiative Fund Code: 1532	Requirements	\$	2,000,000 N	R \$	2,000,000NF
Provides additional funding for the Permanency Innovation Initiative to improve permanency outcomes for children living in foster care settings. The total requirements for this initiative are \$4.8 million in each year of the biennium.	Less: Receipts Net Appropriation FTE	\$ 1 \$	2,000,000	\$_ \$	2,000,000

Conference Report on the Base, Capital and Expansion Budget			FY 2021-22	<u>FY</u>	2022-23
334 Youth Villages Fund Code: 1532	Requirements Less: Receipts	\$ \$	600,000 NR	\$ \$	-
Provides additional funding to the Foster Care Transitional Living Initiative Fund for Youth Villages to provide services to improve outcomes for youth ages 17-21 who transition from foster care through the implementation of outcome-based Transitional Living Services. The revised net appropriation for Youth Villages is \$2.9 million in FY 2021-22 and \$2.3 million in FY 2022-23.	Net Appropriation FTE		600,000	\$_ \$	
335 Child Welfare/Behavioral Health Pilot Fund Code: 1532	Requirements	\$	300,000 NR		-
Provides funding to implement a child welfare and behavioral health pilot project to provide easier access to comprehensive health and trauma-related services for children in foster care without disruption to a child's foster care placement.	Less: Receipts Net Appropriation FTE	\$ 1 \$	300,000	\$_ \$	
336 Baptist Children's Homes of North Carolina, Inc. Fund Code: 1532	Requirements Less: Receipts	\$ \$	1,000,000NR	\$ \$	1,000,000NR
Provides a directed grant to Baptist Children's Homes of North Carolina, Inc., a nonprofit in Davidson County that offers a variety of foster care, adoption, and other programs and services to meet the needs of children, families, and adults.	Net Appropriation	٠,	1,000,000	\$	1,000,000
337 SaySo, Inc. Fund Code: 1532	Requirements	\$	320,000 NR		-
Provides a directed grant to Strong Able Youth Speaking Out (SaySo), Inc., a statewide organization of youth ages 14-24 who are or have been in the out-of-home care system in North Carolina, including foster care, group homes, and mental health placements.	Less: Receipts Net Appropriation FTE	\$ n \$	320,000	\$_ \$	- - -
338 TANF - Foster Care Services Fund Code: 1532	Requirements	\$	2,037,067R	\$	2,037,067R
Increases federal funding transferred from the TANF block grant to the SSBG for foster care services. Total funding transferred from the TANF block grant to the SSBG for foster care services is \$3.4 million in each year of the biennium.	Less: Receipts Net Appropriation FTE	\$ n \$	2,037,067 - -	\$_ \$	<u>2,037,067</u> R - -
Foster Care Revised Budget	Requirements	\$	298,696,793	5	299,889,408
	Less: Receipts Net Appropriation	\$ n \$	238,932,469 \$ 59,764,324 \$		235,444,330 64,445,078
	FTE		39.000		39.000
State and County Special Assistance Fund Code: 1570	Requirements Less: Receipts	\$ \$	122,368,502 \$ 64,998,495 \$		122,368,502 64,998,495
	Net Appropriation	\$	57,370,007		57,370,007
	FTE		-		-
339 Special Assistance In-Home Program Changes Fund Code: 1570 Provides funding for the SA payment portion of the SA In-	Requirements Less: Receipts	\$ \$	-	\$ \$	10,794,000R 5,397,000R 5,397,000NR
Home program changes to create parity between the SA Adult Care Home program and the SA In-Home program. The 50% State share of SA payment costs will be transferred from the HCBS Fund in the Division of Health Benefits.	Net Appropriation FTE	1 \$	-	\$	-

Conference Report on the Base, Capital and Expansion Budget		FY 2021-22	<u>FY</u>	2022-23
340 Special Assistance Personal Needs Allowance Fund Code: 1570	Requirements \$	4,060,800 R	\$	5,414,400R
Provides funding to increase the personal needs allowance for SA recipients from \$46 to \$70 a month for items such as clothes, toiletries, and other essentials. This increase is effective January 1, 2022.	Less: Receipts \$ Net Appropriation \$ FTE	2,030,400 R 2,030,400	\$ <u>\$</u> \$	2,707,200R 2,707,200
341 Special Assistance Caseload Reduction Fund Code: 1570	Requirements \$ Less: Receipts \$, , , ,		(19,000,000)R (9,500,000)R
Reduces funding for SA due to reductions in the SA caseload.	Net Appropriation \$	(,,,	\$ _	(9,500,000)
State and County Special Assistance Revised Budget	Requirements \$ Less: Receipts \$		\$ \$	119,576,902 68,999,695
	Net Appropriation \$	51,900,407	\$	50,577,207
	FTE	-		-
Local/County Operations Fund Code: 1701	Requirements \$ Less: Receipts \$	48,133,026 48,133,026	\$ \$	48,133,026 48,133,026
	Net Appropriation \$	0	\$	0
	FTE	-		-
342 No direct change	Requirements \$ Less: Receipts \$ Net Appropriation \$	<u> </u>	\$ \$_ \$	- - -
	FTE	-		
Local/County Operations Revised Budget	Requirements \$ Less: Receipts \$		\$ \$	48,133,026 48,133,026
	Net Appropriation \$ FTE	- 0	\$	
Reserves and Transfers Fund Code: 1900	Requirements \$ Less: Receipts \$	-	\$	- -
	Net Appropriation \$	-	\$	-
	FTE	-		=
343 Convoy of Hope Fund Code: 1900 Provides a directed grant to Convoy of Hope to provide disaster response services in North Carolina.	Requirements \$ Less: Receipts \$ Net Appropriation \$	250,000 N - 250,000	IR \$ \$	- - -
	FTE	-		-
344 Macedonia Family Resource Center, Inc. Fund Code: 1900	Requirements \$ Less: Receipts \$	50,000 N	IR\$	-
Provides a directed grant to Macedonia Family Resource Center, Inc., a nonprofit in Guilford County that designs and implements emergency services and educational tools for people in need.	Net Appropriation \$	50,000	\$ \$	
345 Cabarrus Cooperative Christian Ministry, Inc. Fund Code: 1900	Requirements \$	40,000 N	IR \$	-
Provides a directed grant to Cabarrus Cooperative Christian Ministry, Inc., an organization in Cabarrus County that offers programs related to food relief, housing, financial assistance, and other services.	Less: Receipts \$ Net Appropriation \$ FTE	40,000	\$_ \$	- - -

Conference Report on the Base, Capital and Expansion Budget			FY 2021-22	FY 20	22-23
346 Burke United Christian Ministries Fund Code: 1900	Requirements	\$	25,000 NR	\$	-
Provides a directed grant to Burke United Christian Ministries to provide individuals and families in Burke County with food assistance, crisis assistance, and other services to meet needs arising from the COVID-19 pandemic.	Less: Receipts Net Appropriation FTE	\$_ n \$	25,000	\$	
347 Open Door Ministries of High Point, Inc. Fund Code: 1900	Requirements Less: Receipts	\$ \$	50,000NR	\$ \$	<u>-</u>
Provides a directed grant to Open Door Ministries of High Point, Inc., a nonprofit in Guilford County that provides supportive services and emergency assistance.	Net Appropriation	· -	50,000	\$	
348 Diakonos, Inc. Fund Code: 1900	Requirements	\$	250,000 NR		-
Provides a directed grant to Diakonos, Inc., a nonprofit that provides programs and services for homeless and low-income individuals in Iredell County.	Less: Receipts Net Appropriation FTE	\$_ n \$	250,000	\$ \$	
349 Welfare Reform Liaison Project, Inc. Fund Code: 1900	Requirements Less: Receipts	\$ \$	300,000 NR	\$ \$	-
Provides a directed grant to Welfare Reform Liaison Project, Inc., a nonprofit and CAA in Guilford County that provides assistance and services for low-income individuals and families.	Net Appropriation	٠	300,000	\$	
350 Blue Ridge Opportunity Commission, Inc. Fund Code: 1900	Requirements	\$ \$	100,000NR	\$ \$	-
Provides a directed grant to Blue Ridge Opportunity Commission, Inc., a nonprofit and CAA in Wilkes County that provides assistance and services for low-income families in Alleghany, Ashe, and Wilkes counties.	Less: Receipts Net Appropriation FTE	-	100,000	\$	
351 Mountain Projects, Inc. Fund Code: 1900	Requirements Less: Receipts	\$ \$	70,000NR	\$ \$	-
Provides a directed grant to Mountain Projects, Inc., a nonprofit and CAA with locations in Haywood and Jackson counties that provides assistance and services for low-income individuals and families.	Net Appropriation	· -	70,000	\$	<u>-</u> - -
352 Boys Club of Wake County, Inc. Fund Code: 1900	Requirements Less: Receipts	\$ \$	500,000NR	\$ \$	500,000NR
Provides a directed grant to the Boys Club of Wake County, Inc., also known as Boys and Girls Clubs, for workforce development grants for Boys and Girls Clubs across the State.	Net Appropriation	· -	500,000	\$	500,000
353 The Gate of Lenoir County, North Carolina Fund Code: 1900	Requirements Less: Receipts	\$ \$	250,000NR	\$ ¢	250,000NR
Provides a directed grant to The Gate of Lenoir County, North Carolina, a nonprofit that provides programming for youth related to job training, character development, and mentoring.	Net Appropriation	· -	250,000	\$	250,000
354 The Crossnore School & Children's Home Fund Code: 1900	Requirements	\$	200,000NR	\$	-
Provides a directed grant to The Crossnore School & Children's Home, a nonprofit with locations in Avery, Forsyth, and Henderson counties.	Less: Receipts Net Appropriation FTE	\$_ n \$	200,000	\$ \$	<u>-</u> - -
355 Cabarrus Victims' Assistance Network Fund Code: 1900	Requirements	\$	200,000 NR	\$	-
Provides a directed grant to Cabarrus Victims' Assistance Network, a nonprofit that provides safety, shelter, and support for battered women and their children in Cabarrus County.	Less: Receipts Net Appropriation FTE	\$_ n \$	200,000	\$	

Conference Report on the Base, Capital and Expansion Budget		FY 2021-22	<u>E</u>	Y 2022-23
356 Present Age Ministries, Inc. Fund Code: 1900			000NR \$	-
Provides a directed grant to Present Age Ministries, Inc., a nonprofit in Cabarrus County that provides prevention and awareness education programs to combat the sexual abuse, exploitation, and trafficking of teen girls.	Less: Receipts Net Appropriation FTE	\$\$ \$ 200,0	<u>-</u> \$_ 000 \$ -	<u>-</u>
357 Greater High Point Food Alliance Fund Code: 1900	•		000NR \$	-
Provides a directed grant to the Greater High Point Food Alliance, a nonprofit in Guilford County.	Less: Receipts Net Appropriation FTE	\$ \$	<u> </u>	
358 A Touch of the Father's Love, Inc. Fund Code: 1900	•	\$ 250,0 \$	000NR \$	-
Provides a directed grant to A Touch of the Father's Love, Inc., a nonprofit ministry and food pantry in Nash County.	Net Appropriation FTE	·		- -
359 The Pastor's Pantry (Targeting Senior Hunger) Fund Code: 1900		\$ 10,0 \$	000NR \$	-
Provides a directed grant to The Pastor's Pantry (Targeting Senior Hunger), a nonprofit in Davidson County that provides monthly groceries for low-income seniors ages 60 and older and supplies emergency food for low-income individuals and families.	Net Appropriation FTE	·	000 \$	-
360 West Davidson Food Pantry Fund Code: 1900		•	000NR \$	-
Provides a directed grant to the West Davidson Food Pantry in Davidson County.	Less: Receipts Net Appropriation FTE	\$\$ \$10,0	- 000 \$	
361 SSBG - County Departments of Social Services Fund Code: 1900	•	\$ 1,300,0 \$ 1,300.0		1,300,000R
Increases federal SSBG funding to the county departments of social services based on funding availability.	Less: Receipts Net Appropriation FTE	,,,,,	- \$	1,300,000R - -
362 SSBG - Administration Fund Code: 1900	•		544R \$	365,544R
Increases federal SSBG funding to support legislative increases for receipt-supported positions.	Less: Receipts Net Appropriation FTE		- \$	365,544R - -
363 Low Income Household Water Assistance Program - American Rescue Plan Act Fund Code: 1900	•	\$ 17,105,0 \$ 17,105,0	002NR \$	- -
Budgets supplemental Low Income Household Water Assistance Program funding provided by the American Rescue Plan Act.	Net Appropriation FTE	\$	- \$ -	-
Reserves and Transfers Revised Budget	•	\$ 21,575,5		2,415,544
		\$ 18,770,5 \$ 2,805.0		1,665,544
	Net Appropriation FTE	\$ 2,805,0	- -	750,000
Federal Indirect Reserve Fund Code: 1991	Requirements	\$ 789,3 \$ 789,3		789,379 789,379
			0 \$	
	Net Appropriation	\$	U 49	0

Conference Report on the Base, Capital and Expansion Budget			FY 2021-22	<u> </u>	FY 2022-23
364 No direct change	Requirements	\$	_	\$	<u>-</u>
	Less: Receipts	\$	-	\$	-
	Net Appropriation	\$	-	\$	-
	FTE		-		-
Federal Indirect Reserve Revised Budget	Requirements	\$	789,379	\$	789,379
	Less: Receipts	\$	789,379	\$	789,379
	Net Appropriation	\$	0	\$	0
	FTE		-		-
Prior Year Earned Revenue	Requirements	\$	230,451	\$	230,451
Fund Code: 1992	Less: Receipts	\$	230,451	\$	230,451
	Net Appropriation	\$	0	\$	0
	FTE		-		-
365 No direct change	Requirements	\$	-	\$	-
	Less: Receipts	\$		\$	<u> </u>
	Net Appropriation	\$	-	\$	-
	FTE		-		-
Prior Year Earned Revenue Revised Budget	Requirements	\$	230,451	\$	230,451
	Less: Receipts	\$	230,451	\$	230,451
	Net Appropriation	\$	0	\$	0
	FTE		-		-
Divisionwide					
366 Regional Support Model and CPS Hotline	Requirements	\$	900,000 R	\$	900,000R
Provides funding for up to 15 FTEs for the regional	Less: Receipts	\$	-	\$,
supervision of child welfare and social services directed by S.L. 2017-41 and a statewide Child Protective Services (CPS) hotline.	Net Appropriation FTE	\$	900,000	\$	900,000
Total Legislative Changes					
	Requirements	\$	199,106,340	\$	36,148,460
	Less: Receipts	\$	174,415,200	\$	14,439,699
	Net Appropriation	\$	24,691,140	\$	21,708,761
	FTE		-		-
	Recurring	\$	6,224,869	\$	10,909,027
	Nonrecurring	\$	18,466,271		10,799,734
	Net Appropriation	\$	24,691,140	\$	21,708,761
	FTE				-
Revised Budget		_	0.404.40= 0==		4 000 507 000
Revised Requirements		\$	2,161,485,879		1,998,527,999
Payiend Pagaints		æ	4 044 020 004		
Revised Receipts Revised Net Appropriation		\$ \$	1,941,828,091 219,657,788		1,781,852,590 216,675,409

Vocational Rehabilitation Services Budget Code 14480

General Fund Budget				
	FY 2021-22	FY 2022-23		
Base Budget				
Requirements	\$156,002,121	\$156,004,374		
Receipts	\$115,681,595	\$115,681,595		
Net Appropriation	\$40,320,526	\$40,322,779		
Legislative Changes				
Requirements	\$3,232,614	\$1,725,097		
Receipts	\$1,837,287	\$37,997		
Net Appropriation	\$1,395,327	\$1,687,100		
Revised Budget				
Requirements	\$159,234,735	\$157,729,471		
Receipts	\$117,518,882	\$115,719,592		
Net Appropriation	\$41,715,853	\$42,009,879		
Gen	eral Fund FTE			
Base Budget	989.250	989.250		
Legislative Changes	<u>-</u>	-		
Revised Budget	989.250	989.250		

Summary of General Fund Appropriations Fiscal Year 2021-22 2021 Legislative Session

Vocat	ional Rehabilitation Services										
Budge	et Code 14480	Base Budget			<u>Legislative Changes</u>			Revised Budget			
Fund				Net			Net			Net	
Code	Fund Name	Requirements	Receipts	Appropriation	Requirements	Receipts	Appropriation	Requirements	Receipts	Appropriation	
1110	Service Support	10,276,002	7,593,153	2,682,849	-	-	-	10,276,002	7,593,153	2,682,849	
1261	VR & IL Client Advocacy & Assistance	355,843	355,843	-	-	-	-	355,843	355,843	-	
1263	Outreach - Service Access Grant	301,642	301,642	-	-	-	-	301,642	301,642	-	
1452	Independent Living - Rehabilitation	20,192,548	6,613,123	13,579,425	300,000	=	300,000	20,492,548	6,613,123	13,879,425	
1470	Assistive Technology Equipment Loan	2,244,996	1,178,443	1,066,553	400,000	-	400,000	2,644,996	1,178,443	1,466,553	
1480	Vocational Rehabilitation	121,228,555	98,236,856	22,991,699	-	-	-	121,228,555	98,236,856	22,991,699	
1991	Indirect Reserve	1,402,535	1,402,535		-	-	-	1,402,535	1,402,535	-	
xxxx	State Fiscal Recovery Fund	-	-	-	1,837,287	1,837,287	-	1,837,287	1,837,287	-	
Reser	ve for Salaries and Benefits										
N/A	Unfunded Liability Solvency Reserve	-	-	-	-	-	-	-	-	-	
N/A	State Retirement Contributions	-	-	-	143,676	-	143,676	143,676	-	143,676	
N/A	State Health Plan	-	-	-	167,734	-	167,734	167,734	-	167,734	
N/A	Compensation Increase Reserve	-	-	-	383,917	-	383,917	383,917	-	383,917	
Total		\$156,002,121	\$115,681,595	\$40,320,526	\$3,232,614	\$1,837,287	\$1,395,327	\$159,234,735	\$117,518,882	\$41,715,853	

Vocational Rehabilitation Services C 135

Summary of General Fund Appropriations Fiscal Year 2022-23 2021 Legislative Session

Vocat	tional Rehabilitation Services										
Budge	et Code 14480		Base Budget		Legislative Changes			Revised Budget			
Fund				Net			Net			Net	
Code	Fund Name	Requirements	Receipts	Appropriation	Requirements	Receipts	Appropriation	Requirements	Receipts	Appropriation	
1110	Service Support	10,276,002	7,593,153	2,682,849	-	-	-	10,276,002	7,593,153	2,682,849	
1261	VR & IL Client Advocacy & Assistance	355,843	355,843	=	-	-	=	355,843	355,843	-	
1263	Outreach - Service Access Grant	301,642	301,642	-	-	-	-	301,642	301,642	=	
1452	Independent Living - Rehabilitation	20,194,539	6,613,123	13,581,416	-	-	-	20,194,539	6,613,123	13,581,416	
1470	Assistive Technology Equipment Loan	2,245,258	1,178,443	1,066,815	400,000	-	400,000	2,645,258	1,178,443	1,466,815	
1480	Vocational Rehabilitation	121,228,555	98,236,856	22,991,699	-	-	-	121,228,555	98,236,856	22,991,699	
1991	Indirect Reserve	1,402,535	1,402,535	-	-	-	-	1,402,535	1,402,535	=	
xxxx	State Fiscal Recovery Fund	-	-	-	_	-	-	-	-	-	
Reser	ve for Salaries and Benefits										
N/A	Unfunded Liability Solvency Reserve	-	=	=	37,997	37,997	=	37,997	37,997	=	
N/A	State Retirement Contributions	-	-	-	260,041	-	260,041	260,041	-	260,041	
N/A	State Health Plan	-	-	-	259,225	-	259,225	259,225	-	259,225	
N/A	Compensation Increase Reserve	-	-	-	767,834	-	767,834	767,834	-	767,834	
Total		\$156,004,374	\$115,681,595	\$40,322,779	\$1,725,097	\$37,997	\$1,687,100	\$157,729,471	\$115,719,592	\$42,009,879	

Vocational Rehabilitation Services C 136

Summary of General Fund Total Requirements FTE Fiscal Year 2021-22 2021 Legislative Session

Budget	Code 14480	<u>Base</u>	Legislative	Changes	Revised
Fund Code	Fund Name	Total Requirements	Net Appropriation	Receipts	Total Requirements
1110	Service Support	76.750	-	-	76.750
1261	VR & IL Client Advocacy & Assistance	4.000	-	-	4.000
1263	Outreach - Service Access Grant	3.000	-	-	3.000
1452	Independent Living - Rehabilitation	66.000	-	-	66.000
1470	Assistive Technology Equipment Loan	18.000	-	-	18.000
1480	Vocational Rehabilitation	821.500	-	-	821.500
1991	Indirect Reserve	-	-	-	
XXXX	State Fiscal Recovery Fund	-	-	-	
Total F	TE	989.250	-	-	989.250

Summary of General Fund Total Requirements FTE Fiscal Year 2022-23 2021 Legislative Session

Budget	Code 14480	Base	Legislative	Changes	Revised
Fund Code	Fund Name	Total Requirements	Net Appropriation	Receipts	Total Requirements
1110	Service Support	76.750	-	-	76.750
1261	VR & IL Client Advocacy & Assistance	4.000	-	-	4.000
1263	Outreach - Service Access Grant	3.000	-	-	3.000
1452	Independent Living - Rehabilitation	66.000	-	-	66.000
1470	Assistive Technology Equipment Loan	18.000	-	-	18.000
1480	Vocational Rehabilitation	821.500	-	-	821.500
1991	Indirect Reserve	-	-	-	
XXXX	State Fiscal Recovery Fund	-	-	-	
Total F	TE	989.250	-	-	989.250

Conference Report on the Base, Capital and Expansion Budget

14480-Vocational Rehabilitation Services

Recommended Base Budget			FY 2021-22	FY	2022-23
Requirements		\$	156,002,121 \$		156,004,374
Less: Receipts		\$	115,681,595 \$		115,681,595
Net Appropriation		\$	40,320,526 \$		40,322,779
FTE			989.250		989.250
Legislative Changes					
Reserve for Salaries and Benefits					
367 Compensation Increase Reserve	Requirements	\$	383,917R	\$	767,834R
Provides funding for an across-the-board salary increase of	Less: Receipts	\$	-	\$	-
2.5% effective July 1, 2021, and an additional across-the- board salary increase of 2.5% effective July 1, 2022.	Net Appropriation	\$	383,917	\$	767,834 -
368 State Retirement Contributions	Requirements	\$	67,682R	¢	149,613R
Increases the State's contribution for members of the	Requirements	Ψ	75,994NR	Ψ	110,428NF
Teachers' and State Employees' Retirement System (TSERS)	Less: Receipts	\$	-	\$	-
supported by the General Fund to fund the actuarially determined contribution and retiree medical premiums, and to provide one-time cost-of-living supplements to retirees of 2% in FY 2021-22 and 3% in FY 2022-23.	Net Appropriation FTE) \$ 	143,676 -	\$	260,041
369 State Health Plan	Requirements	\$	167,734R	\$	259,225R
Provides additional funding to continue health benefit	Less: Receipts	\$	-	\$	-
coverage for enrolled active employees supported by the General Fund for the 2021-23 fiscal biennium.	Net Appropriation	\$	167,734	\$	259,225 -
370 Unfunded Liability Solvency Reserve	Requirements	\$	_	\$	37,997NF
Allocates funds from the Unfunded Liability Solvency Reserve	Less: Receipts	\$	-	\$	37,997NF
to pay additional contributions to the Teachers' and State Employees' Retirement System and Retiree Health Benefit Fund.	Net Appropriation FTE) \$		\$	- -
State Fiscal Recovery Fund	Requirements	\$	- \$		
Fund Code: xxxx	Less: Receipts	\$	- \$		<u>-</u>
	Net Appropriation	1 \$	- \$		-
	FTE		-		-
371 State Fiscal Recovery Fund - Premium Pay Bonuses	Requirements	\$	1,487,287NR	\$	-
Fund Code: xxxx	Less: Receipts	\$	1,487,287NR		-
Provides a \$1,000 bonus for full-time State employees and local education employees, regardless of funding source. Also provides an additional \$500 bonus to employees in at least one of the following employee groups: 1) Employees with an annual salary of less than \$75,000, 2) Law enforcement officers, 3) Employees in the Department of Public Safety, Division of Adult Correction and Juvenile Justice, with job duties requiring frequent in-person contact, or 4) Employees of the Department of Health and Human Services in a position at a 24-hour residential or treatment facility.	Net Appropriation FTE	. 1 \$	<u>-</u>	\$	-

Conference Report on the Base, Capital and Expansion Budget		FY 2021-22	FY	2022-23
372 Cleveland Vocational Industries Inc.	Requirements \$	350,0001	NR \$	-
Fund Code: xxxx	Less: Receipts \$	350,000	NR \$_	
Allocates funding from the State Fiscal Recovery Fund to provide economic assistance to Cleveland Vocational	Net Appropriation \$	-	\$	-
Industries Inc., a nonprofit providing training and employment opportunities for adults with barriers to employment.	FTE	-		-
State Fiscal Recovery Fund Revised Budget	Requirements \$	5 1,837,287	\$	
State Floods Recovery Fana Revisea Baaget	Less: Receipts \$, ,	\$	-
	Net Appropriation \$,,-	\$	_
	FTE	-		-
Service Support	Requirements \$	10,276,002	\$	10,276,002
Fund Code: 1110	Less: Receipts \$	-, -,	\$	7,593,153
	Net Appropriation \$		\$	2,682,849
	FTE	76.750		76.750
373 No direct change	Requirements \$	_	\$	_
Fund Code: 1110	Less: Receipts \$		\$	_
	Net Appropriation \$		* <u> </u>	
	FTE	-	·	-
Service Support Revised Budget	Requirements \$	10,276,002	\$	10,276,002
	Less: Receipts \$		\$	7,593,153
	Net Appropriation \$		\$	2,682,849
	FTE	76.750		76.750
Access and Outreach	Requirements \$	657,485	\$	657,485
Fund Code: 1261, 1263	Less: Receipts \$	657,485	\$	657,485
	Net Appropriation \$	0	\$	0
	FTE	7.000		7.000
374 No direct change	Requirements \$	-	\$	-
	Less: Receipts \$	-	\$	-
	Net Appropriation \$	-	\$	-
	FTE	-		-
Access and Outreach Revised Budget	Requirements \$	657,485	\$	657,485
	Less: Receipts \$	657,485	\$	657,485
	Net Appropriation \$	0	\$	0
	FTE	7.000		7.000
Independent Living Services	Requirements \$	22,437,544	\$	22,439,797
Fund Code: 1452, 1470	Less: Receipts \$	7,791,566	\$	7,791,566
	Net Appropriation \$	14,645,978	\$	14,648,231

Conference Report on the Base, Capital and Expansion Budget			FY 2021-22	<u>F</u>	Y 2022-23
375 National Multiple Sclerosis Society - Home Modification Program Fund Code: 1452	Requirements Less: Receipts	\$	300,000N	\$	- -
Provides a directed grant to the National Multiple Sclerosis (MS) Society to provide home modification services and home modification assistance grants to help NC residents with MS to remain in their homes.	Net Appropriation FTE	\$	300,000	\$	-
376 The North Carolina Assistive Technology Program Fund Code: 1470	Requirements Less: Receipts	\$ \$	400,000N	R \$	400,000NR
Provides funds to purchase equipment in order to maintain a statewide inventory of up-to-date assistive technology equipment to be used for assessments, training, and short-term equipment loans.	Net Appropriation FTE		400,000	\$	400,000
Independent Living Services Revised Budget	Requirements	\$	23,137,544	\$	22,839,797
	Less: Receipts	\$	7,791,566	\$	7,791,566
	Net Appropriation	\$	15,345,978	\$	15,048,231
	FTE		84.000		84.000
Vocational Rehabilitation - Employment Services	Requirements	\$	121,228,555	\$	121,228,555
Fund Code: 1480	Less: Receipts	\$	98,236,856	\$	98,236,856
	Net Appropriation	\$	22,991,699	\$	22,991,699
	FTE		821.500		821.500
377 No direct change	Requirements Less: Receipts Net Appropriation	\$ \$ \$	- - -	\$ \$ \$	- - -
	FTE		-		-
Vocational Rehabilitation - Employment Services	Requirements	\$	121,228,555	\$	121,228,555
Revised Budget	Less: Receipts	\$	98,236,856	\$	98,236,856
	Net Appropriation	\$	22,991,699	\$	22,991,699
	FTE		821.500		821.500
Indirect Reserve	Requirements	\$	1,402,535	\$	1,402,535
Fund Code: 1991	Less: Receipts	\$	1,402,535	\$	1,402,535
	Net Appropriation	\$	0	\$	0
	FTE		-		-
378 No direct change	Requirements	\$	_	\$	_
	Less: Receipts	\$	-	\$	-
	Net Appropriation	-	-	\$	-
	FTE		-		-
Indirect Reserve Revised Budget	Requirements	\$	1,402,535	\$	1,402,535
	Less: Receipts	\$	1,402,535	\$	1,402,535
	Net Appropriation	\$	0	\$	0
	FTE		-		-

Total Legislative Changes			
	Requirements \$	3,232,614	\$ 1,725,097
	Less: Receipts \$	1,837,287	\$ 37,997
	Net Appropriation \$	1,395,327	\$ 1,687,100
	FTE	-	-
	Recurring \$	619,333	\$ 1,176,672
	Nonrecurring \$	775,994	\$ 510,428
	Net Appropriation \$	1,395,327	\$ 1,687,100
	FTE	-	-
Revised Budget			
Revised Requirements	\$	159,234,735	\$ 157,729,471
Revised Receipts	\$	117,518,882	\$ 115,719,592
Revised Net Appropriation	\$	41,715,853	\$ 42,009,879
Revised FTE		989.250	989.250

Agriculture, Natural, and Economic Resources Section D

Agriculture and Consumer Services Budget Code 13700

Gener	al Fund Budge	et
	FY 2021-22	FY 2022-23
Base Budget		
Requirements	\$196,448,314	\$196,466,278
Receipts	\$62,702,495	\$62,702,696
Net Appropriation	\$133,745,819	\$133,763,582
Legislative Changes		
Requirements	\$175,950,422	\$29,353,831
Receipts	\$139,880,368	\$217,421
Net Appropriation	\$36,070,054	\$29,136,410
Revised Budget		
Requirements	\$372,398,736	\$225,820,109
Receipts	\$202,582,863	\$62,920,117
Net Appropriation	\$169,815,873	\$162,899,992
Gen	eral Fund FTE	
Base Budget	1,811.521	1,811.521
Legislative Changes	10.000	10.000
Revised Budget	1,821.521	1,821.521
Notised Budget	1,021.021	1,021.

Summary of General Fund Appropriations Fiscal Year 2021-22 2021 Legislative Session

Agriculture and Consumer Services									
Budget Code 13700		Base Budget		<u>Le</u>	gislative Change	<u>s</u>		Revised Budget	
Fund			Net			Net			Net
Code Fund Name	Requirements	Receipts	Appropriation	Requirements	Receipts	Appropriation	Requirements	Receipts	Appropriation
1011 General Administration	2,420,085	262,182	2,157,903	-	-	-	2,420,085	262,182	2,157,903
1012 Administrative Services	2,599,268	1,020,064	1,579,204	-		_	2,599,268	1,020,064	1,579,204
1013 Public Affairs	559,644	-	559,644	-	-	-	559,644		559,644
1014 Human Resources	2,214,576	341,729	1,872,847	-	-	-	2,214,576	341,729	1,872,847
1017 Emergency Programs Division	1,801,021	72,909	1,728,112	143,460	-	143,460	1,944,481	72,909	1,871,572
1018 Internal Audit	432,839	107,662	325,177	-	-	-	432,839	107,662	325,177
1019 IT Services	2,500,234	317,678	2,182,556	1,065,000	-	1,065,000	3,565,234	317,678	3,247,556
1020 Markets	13,073,675	3,555,232	9,518,443	-	-	_	13,073,675	3,555,232	9,518,443
1027 Property and Construction	856,572	254,726	601,846	-	-	_	856,572	254,726	601,846
1035 Small Farms	329,153	37,500	291,653	-	-	-	329,153	37,500	291,653
1040 Agronomic Services	5,282,202	1,320,590	3,961,612	154,000	-	154,000	5,436,202	1,320,590	4,115,612
1050 Federal - State Agricultural Statistics	1,223,952	185,051	1,038,901	=	=	-	1,223,952	185,051	1,038,901
1070 Commercial Feed and Pet Food	1,978,575	1,566,476	412,099	-	=	-	1,978,575	1,566,476	412,099
1090 Pesticide Control and Analysis	4,296,209	4,168,975	127,234	250,000	-	250,000	4,546,209	4,168,975	377,234
1100 Food, Drug, and Cosmetic Analysis	13,458,843	3,861,523	9,597,320	-	-	-	13,458,843	3,861,523	9,597,320
1120 Structural Pest	1,413,768	811,876	601,892	-	-	-	1,413,768	811,876	601,892
1130 Veterinary Services	14,809,299	3,056,046	11,753,253	300,000	-	300,000	15,109,299	3,056,046	12,053,253
1140 Meat and Poultry Inspection	9,080,689	4,571,433	4,509,256	-	-	-	9,080,689	4,571,433	4,509,256
1150 Weights and Measures Inspection	1,357,975	367,000	990,975	=	=	-	1,357,975	367,000	990,975
1160 Gasoline and Oil Inspection	5,999,526	5,999,526	-	=	=	-	5,999,526	5,999,526	-
1175 Seed and Fertilizer	1,789,194	963,665	825,529	-	=	-	1,789,194	963,665	825,529
1180 Plant Protection	5,889,114	2,094,396	3,794,718	200,000	-	200,000	6,089,114	2,094,396	3,994,718
1190 Research Stations - Operations	15,860,971	2,722,770	13,138,201	-	-	-	15,860,971	2,722,770	13,138,201
1210 Distribution of USDA Donations	6,617,435	4,045,760	2,571,675	119,000	119,000	-	6,736,435	4,164,760	2,571,675
1510 NC Forest Service (NCFS)	51,092,912	11,716,419	39,376,493	11,996,800	750,000	11,246,800	63,089,712	12,466,419	50,623,293
1530 NCFS - Dare Bomb Range	1,647,755	1,647,755	-	-	-	-	1,647,755	1,647,755	-
1535 NCFS - Young Offenders Program	1,286,913	-	1,286,913	-	-	-	1,286,913	-	1,286,913
1610 NCFS - Federal Grants	5,141,611	5,141,611	-	-	-	-	5,141,611	5,141,611	-
1611 Soil and Water Conservation	13,555,868	1,059,350	12,496,518	350,000	-	350,000	13,905,868	1,059,350	12,846,518
1990 Reserves and Transfers	6,445,845	-	6,445,845	25,513,057	7,000,000	18,513,057	31,958,902	7,000,000	24,958,902

Agriculture and Consumer Services

Summary of General Fund Appropriations Fiscal Year 2021-22 2021 Legislative Session

Agric	ulture and Consumer Services											
Budge	et Code 13700		Base Budget		Legislative Changes				Revised Budget			
Fund				Net			Net			Net		
Code	Fund Name	Requirements	Receipts	Appropriation	Requirements	Receipts	Appropriation	Requirements	Receipts	Appropriation		
1991	Indirect Cost - Reserve	1,432,591	1,432,591	_	-	-	-	1,432,591	1,432,591	-		
XXXX	State Fiscal Recovery Fund	-	-	-	132,011,368	132,011,368	-	132,011,368	132,011,368	-		
Reser	ve for Salaries and Benefits											
N/A	Compensation Increase Reserve	-	-	-	2,197,991	-	2,197,991	2,197,991	-	2,197,991		
N/A	Unfunded Liability Solvency Reserve	-	-	-	-	-	-	-	-	-		
N/A	State Retirement Contributions	-	-	-	822,125	-	822,125	822,125	-	822,125		
N/A	State Health Plan	-	-	-	921,267	-	921,267	921,267	-	921,267		
Depar	tmentwide											
N/A	Operating Increases	-	-	-	414,322	-	414,322	414,322	-	414,322		
N/A	Information Technology Rates	-	-	-	143,545	-	143,545	143,545	-	143,545		
N/A	Base Budget Correction	-	-	-	(651,513)	-	(651,513)	(651,513)	-	(651,513)		
Total		\$196,448,314	\$62,702,495	\$133,745,819	\$175,950,422	\$139,880,368	\$36,070,054	\$372,398,736	\$202,582,863	\$169,815,873		

Agriculture and Consumer Services

Summary of General Fund Appropriations Fiscal Year 2022-23 2021 Legislative Session

Agriculture and Consumer Services									
Budget Code 13700		Base Budget		<u>Le</u>	gislative Change	<u>es</u>	E	Revised Budget	
Fund			Net			Net			Net
Code Fund Name	Requirements	Receipts	Appropriation	Requirements	Receipts	Appropriation	Requirements	Receipts	Appropriation
1011 General Administration	2,420,085	262,182	2,157,903	-		-	2,420,085	262,182	2,157,903
1012 Administrative Services	2,599,268	1,020,064	1,579,204	-		-	2,599,268	1,020,064	1,579,204
1013 Public Affairs	559,644	-	559,644	-		-	559,644	-	559,644
1014 Human Resources	2,214,576	341,729	1,872,847	-		-	2,214,576	341,729	1,872,847
1017 Emergency Programs Division	1,801,021	72,909	1,728,112	143,460		143,460	1,944,481	72,909	1,871,572
1018 Internal Audit	432,839	107,662	325,177	-		-	432,839	107,662	325,177
1019 IT Services	2,500,234	317,678	2,182,556	1,065,000		1,065,000	3,565,234	317,678	3,247,556
1020 Markets	13,073,675	3,555,232	9,518,443	-		-	13,073,675	3,555,232	9,518,443
1027 Property and Construction	856,572	254,726	601,846	-		-	856,572	254,726	601,846
1035 Small Farms	329,153	37,500	291,653	-		-	329,153	37,500	291,653
1040 Agronomic Services	5,282,202	1,320,590	3,961,612	154,000		154,000	5,436,202	1,320,590	4,115,612
1050 Federal - State Agricultural Statistics	1,223,952	185,051	1,038,901	-		-	1,223,952	185,051	1,038,901
1070 Commercial Feed and Pet Food	1,978,575	1,566,476	412,099	-		-	1,978,575	1,566,476	412,099
1090 Pesticide Control and Analysis	4,296,209	4,168,975	127,234	-		-	4,296,209	4,168,975	127,234
1100 Food, Drug, and Cosmetic Analysis	13,458,843	3,861,523	9,597,320	-		-	13,458,843	3,861,523	9,597,320
1120 Structural Pest	1,413,768	811,876	601,892	-		-	1,413,768	811,876	601,892
1130 Veterinary Services	14,809,299	3,056,046	11,753,253	300,000		300,000	15,109,299	3,056,046	12,053,253
1140 Meat and Poultry Inspection	9,080,689	4,571,433	4,509,256	-		-	9,080,689	4,571,433	4,509,256
1150 Weights and Measures Inspection	1,357,975	367,000	990,975	-	,	-	1,357,975	367,000	990,975
1160 Gasoline and Oil Inspection	5,999,526	5,999,526	-	-		-	5,999,526	5,999,526	-
1175 Seed and Fertilizer	1,789,194	963,665	825,529	-	,	-	1,789,194	963,665	825,529
1180 Plant Protection	5,889,114	2,094,396	3,794,718	200,000		200,000	6,089,114	2,094,396	3,994,718
1190 Research Stations - Operations	15,860,971	2,722,770	13,138,201	-		-	15,860,971	2,722,770	13,138,201
1210 Distribution of USDA Donations	6,621,063	4,045,760	2,575,303	-		-	6,621,063	4,045,760	2,575,303
1510 NC Forest Service (NCFS)	51,107,248	11,716,620	39,390,628	1,896,800		1,896,800	53,004,048	11,716,620	41,287,428
1530 NCFS - Dare Bomb Range	1,647,755	1,647,755	-	-		-	1,647,755	1,647,755	-
1535 NCFS - Young Offenders Program	1,286,913	-	1,286,913	-		-	1,286,913	-	1,286,913
1610 NCFS - Federal Grants	5,141,611	5,141,611	-	-		-	5,141,611	5,141,611	-
1611 Soil and Water Conservation	13,555,868	1,059,350	12,496,518	350,000		350,000	13,905,868	1,059,350	12,846,518
1990 Reserves and Transfers	6,445,845	-	6,445,845	17,813,057		17,813,057	24,258,902	-	24,258,902

Agriculture and Consumer Services

Summary of General Fund Appropriations Fiscal Year 2022-23 2021 Legislative Session

Agric	ulture and Consumer Services									
Budge	et Code 13700		Base Budget		Lec	gislative Change	<u>s</u>	В	Revised Budget	
Fund				Net			Net	Net		Net
Code	Fund Name	Requirements	Receipts	Appropriation	Requirements	Receipts	Appropriation	Requirements	Receipts	Appropriation
1991	Indirect Cost - Reserve	1,432,591	1,432,591	-	-	-	-	1,432,591	1,432,591	-
xxxx	State Fiscal Recovery Fund	-	-	-	-	-	-	-	_	_
Reser	ve for Salaries and Benefits									
N/A	Compensation Increase Reserve	-	-	-	4,395,982	-	4,395,982	4,395,982	-	4,395,982
N/A	Unfunded Liability Solvency Reserve	-	-	-	217,421	217,421	-	217,421	217,421	-
N/A	State Retirement Contributions	-	-	-	1,487,980	-	1,487,980	1,487,980	-	1,487,980
N/A	State Health Plan	-	-	-	1,423,777	-	1,423,777	1,423,777	-	1,423,777
Depar	rtmentwide									
N/A	Operating Increases	-	-	-	414,322	-	414,322	414,322	-	414,322
N/A	Information Technology Rates	-	-	-	143,545	-	143,545	143,545	-	143,545
N/A	Base Budget Correction	-	-	-	(651,513)	-	(651,513)	(651,513)	-	(651,513)
Total		\$196,466,278	\$62,702,696	\$133,763,582	\$29,353,831	\$217,421	\$29,136,410	\$225,820,109	\$62,920,117	\$162,899,992

Agriculture and Consumer Services

Summary of General Fund Total Requirements FTE Fiscal Year 2021-22 2021 Legislative Session

Agricul	ture and Consumer Services				
Budget	Code 13700	<u>Base</u>	<u>Legislative</u>	Changes	Revised
Fund Code	Fund Name	Total Requirements	Net Appropriation	Receipts	Total Requirements
1011	General Administration	19.800	-	-	19.800
1012	Administrative Services	29.000	-	-	29.000
1013	Public Affairs	6.000	-	-	6.000
1014	Human Resources	14.000	-	-	14.000
1017	Emergency Programs Division	14.000	2.000	-	16.000
1018	Internal Audit	4.000	-	-	4.000
1019	IT Services	21.000	-	-	21.000
1020	Markets	97.000	-	-	97.000
1027	Property and Construction	8.000	-	-	8.000
1035	Small Farms	3.000	-	-	3.000
1040	Agronomic Services	57.000	2.000	-	59.000
1050	Federal - State Agricultural Statistics	13.000	-	-	13.000
1070	Commercial Feed and Pet Food	22.000	-	-	22.000
1090	Pesticide Control and Analysis	50.800	-	-	50.800
1100	Food, Drug, and Cosmetic Analysis	129.000	-	-	129.000
1120	Structural Pest	18.700	-	-	18.700
1130	Veterinary Services	140.002	-	-	140.002
1140	Meat and Poultry Inspection	118.000	-	-	118.000
1150	Weights and Measures Inspection	17.000	-	-	17.000
1160	Gasoline and Oil Inspection	74.000	-	-	74.000
1175	Seed and Fertilizer	24.000	-	-	24.000
1180	Plant Protection	61.000	2.000	-	63.000
1190	Research Stations - Operations	163.000	_	-	163.000
1210	Distribution of USDA Donations	43.000	-	-	43.000
1510	NC Forest Service (NCFS)	562.269	2.000	-	564.269
1530	NCFS - Dare Bomb Range	15.000	-	-	15.000
1535	NCFS - Young Offenders Program	17.000	-	-	17.000
1610	NCFS - Federal Grants	25.750	-	-	25.750
1611	Soil and Water Conservation	45.200	2.000	-	47.200
1990	Reserves and Transfers	-	-	-	
1991	Indirect Cost - Reserve	-	-	-	
XXXX	State Fiscal Recovery Fund	-	-	-	
Total F	TE	1,811.521	10.000		1,821.521

Summary of General Fund Total Requirements FTE Fiscal Year 2022-23 2021 Legislative Session

Agricul	ture and Consumer Services				
Budget	Code 13700	<u>Base</u>	<u>Legislative</u>	Changes	Revised
Fund Code	Fund Name	Total Requirements	Net Appropriation	Receipts	Total Requirements
1011	General Administration	19.800	-	-	19.800
1012	Administrative Services	29.000	-	-	29.000
1013	Public Affairs	6.000	-	-	6.000
1014	Human Resources	14.000	-	-	14.000
1017	Emergency Programs Division	14.000	2.000	-	16.000
1018	Internal Audit	4.000	-	-	4.000
1019	IT Services	21.000	-	-	21.000
1020	Markets	97.000	-	-	97.000
1027	Property and Construction	8.000	-	-	8.000
1035	Small Farms	3.000	-	-	3.000
1040	Agronomic Services	57.000	2.000	-	59.000
1050	Federal - State Agricultural Statistics	13.000	-	-	13.000
1070	Commercial Feed and Pet Food	22.000	-	-	22.000
1090	Pesticide Control and Analysis	50.800	-	-	50.800
1100	Food, Drug, and Cosmetic Analysis	129.000	-	-	129.000
1120	Structural Pest	18.700	-	-	18.700
1130	Veterinary Services	140.002	-	-	140.002
1140	Meat and Poultry Inspection	118.000	-	-	118.000
1150	Weights and Measures Inspection	17.000	-	-	17.000
1160	Gasoline and Oil Inspection	74.000	-	-	74.000
1175	Seed and Fertilizer	24.000	_	-	24.000
1180	Plant Protection	61.000	2.000	-	63.000
1190	Research Stations - Operations	163.000	_	-	163.000
1210	Distribution of USDA Donations	43.000	-	-	43.000
1510	NC Forest Service (NCFS)	562.269	2.000	-	564.269
1530	NCFS - Dare Bomb Range	15.000	-	-	15.000
1535	NCFS - Young Offenders Program	17.000	-	-	17.000
1610	NCFS - Federal Grants	25.750	-	-	25.750
1611	Soil and Water Conservation	45.200	2.000	-	47.200
1990	Reserves and Transfers	-	-	-	
1991	Indirect Cost - Reserve	-	-	-	
XXXX	State Fiscal Recovery Fund	-	-	-	
Total F	TE	1,811.521	10.000		1,821.521

13700-Agriculture and Consumer Services

Re	commended Base Budget			FY 2021-22	F`	Y 2022-23
Re	quirements	:	\$	196,448,314 \$		196,466,278
Le	ss: Receipts	:	\$	62,702,495 \$		62,702,696
Ne	t Appropriation	:	\$	133,745,819 \$		133,763,582
FT	E		_	1,811.521		1,811.521
Le	gislative Changes					
Re	serve for Salaries and Benefits					
1	Compensation Increase Reserve	Requirements	\$	2,197,991 R	\$	4,395,982R
	Provides funding for an across-the-board salary increase of	Less: Receipts	\$	-	\$	-
	2.5% effective July 1, 2021, and an additional across-the-board salary increase of 2.5% effective July 1, 2022.	Net Appropriation FTE	\$	2,197,991	\$	4,395,982
2	State Retirement Contributions	Requirements	\$	387,282R	\$	856,098R
	Increases the State's contribution for members of the	- 1	•	434,843NR		631,882NF
	Teachers' and State Employees' Retirement System (TSERS) supported by the General Fund to fund the actuarially	Less: Receipts	\$_	<u>-</u>	\$ _	<u>-</u>
	determined contribution and retiree medical premiums, and to provide one-time cost-of-living supplements to retirees of 2% in FY 2021-22 and 3% in FY 2022-23. State Health Plan Net Appropriation FTE Requirements	Net Appropriation FTE	\$	822,125 -	\$	1,487,980 -
3	State Health Plan	Requirements	\$	921,267R	\$	1,423,777R
	Provides additional funding to continue health benefit coverage for enrolled active employees supported by the	Less: Receipts	\$	-	\$	-
	coverage for enrolled active employees supported by the General Fund for the 2021-23 fiscal biennium.	Net Appropriation FTE	\$	921,267 -	\$	1,423,777
4	Unfunded Liability Solvency Reserve	Requirements	\$	_	\$	217,421 NF
	Allocates funds from the Unfunded Liability Solvency Reserve	Less: Receipts	\$	-	\$	217,421Ni
	to pay additional contributions to the Teachers' and State Employees' Retirement System and Retiree Health Benefit Fund.	Net Appropriation FTE	\$	- -	\$	- -
	ate Fiscal Recovery Fund	Requirements	\$	- \$		-
Fu	nd Code: xxxx	Less: Receipts	\$	- \$		<u> </u>
		Net Appropriation	\$	- \$		<u>-</u>
		FTE		-		-
5	State Fiscal Recovery Fund - Premium Pay Bonuses	Requirements	\$	3,211,368NR	\$	-
	Fund Code: xxxx	Less: Receipts	\$_	3,211,368NR	\$_	<u>-</u>
	Provides a \$1,000 bonus for full-time State employees and local education employees, regardless of funding source. Also provides an additional \$500 bonus to employees in at least one of the following employee groups: 1) Employees with an annual salary of less than \$75,000, 2) Law enforcement officers, 3) Employees in the Department of Public Safety, Division of Adult Correction and Juvenile Justice, with job duties requiring frequent in-person contact, or 4) Employees of the Department of Health and Human Services in a position at a 24-hour residential or treatment facility.	Net Appropriation FTE	\$	-	\$	-

Со	nference Report on the Base, Capital and Expansion Budget		FY 2021-22	FY 2022-23
6	Food Distribution	Requirements	\$ 10,000,000 NF	₹ \$
	Fund Code: xxxx		\$ 10,000,000 NF	₹ \$
	Provides funds to the Food Distribution Division. These funds may be used for a warehouse lease or purchase for cold storage, and equipment, such as trucks and refrigerated trailers to haul and distribute commodities to eligible recipient agencies across the State.	Net Appropriation FTE	\$ -	\$
7	State Fair Receipt Replacement	Requirements	\$ 12,770,000 NF	₹ \$
	Fund Code: xxxx	Less: Receipts	\$12,770,000 NF	₹\$
	Provides funds for the State Fair to replace receipt losses resulting from closures during the COVID-19 pandemic.	Net Appropriation FTE	\$ -	\$
В	Western North Carolina Agricultural Center Receipt	Requirements	\$ 2,030,000 NF	? \$
	Replacement	Less: Receipts	\$ 2,030,000NF	
	Fund Code: xxxx	Net Appropriation		\$
	Provides funds for the Western NC Agricultural Center to replace receipt losses resulting from closures during the COVID-19 pandemic.	FTE	<u>-</u>	
9	Food Banks Fund Code: xxxx	Requirements	\$ 40,000,000 NF	
	Provides funds to be distributed equally to the six food banks		\$ 40,000,000 NF	
	in the State to meet the increased demand caused by the COVID-19 pandemic.	Net Appropriation FTE	\$ - -	\$
10	Golden L.E.A.F.	Requirements	\$ 10,000,000 NF	? \$
	Fund Code: xxxx	Less: Receipts	\$ 10,000,000NF	
	Provides funds to Golden L.E.A.F. (Long Term Economic	Net Appropriation	-	` \$
	Advancement Foundation) for grant funds to assist nonprofit organizations in becoming partner agencies with food banks and serving food security needs in their communities.	FTE	-	
11	Reinvestment Partners	Requirements	\$ 5,000,000 NF	₹ \$
	Fund Code: xxxx	Less: Receipts	\$5,000,000 NF	₹\$
	Provides funds to Reinvestment Partners for its Produce Prescription Program.	Net Appropriation FTE	\$ - -	\$
12	Meat and Seafood Processing Grants	Requirements	\$ 17,000,000 NF	₹\$
	Fund Code: xxxx	Less: Receipts	\$ 17,000,000 NF	
	Provides funds to the Increasing Meat and Seafood Production and Capacity (IMSPAC) grant program for financial assistance to meat and seafood producers impacted by the	Net Appropriation FTE	\$ <u>-</u>	\$
	COVID-19 pandemic.			
13	Swine and Dairy Assistance Program Fund Code: xxxx	Requirements	\$ 30,000,000 NF	
	Provides funds for grants to swine and dairy producers	Less: Receipts	\$ 30,000,000 NF	-
	impacted by the COVID-19 pandemic.	Net Appropriation FTE	\$ - -	\$
4	Carolina Farm Stewardship Association Fund Code: xxxx	Requirements	\$ 2,000,000 NF	
	Provides funds to the Carolina Farm Stewardship Association	Less: Receipts	\$ 2,000,000 NF	
	to purchase locally grown food for the Farms Serving Hospitality and Restaurant Employees (FarmsSHARE) program, an initiative which provides food at no cost to families in need.	Net Appropriation FTE	-	\$
Sta	te Fiscal Recovery Fund Revised Budget	Requirements	\$ 132,011,368	\$
		Less: Receipts	\$ 132,011,368	\$
		Net Appropriation	\$ 0	\$
		FTE	-	

-	nference Report on the Base, Capital and Expansion Budget		FY 2021-22	<u>FY</u>	2022-23
De	partmentwide				
15	Base Budget Correction	Requirements	(651,513)R	\$	(651,513) F
	Eliminates increases included in the base budget for	Less: Receipts	s	\$	
	information technology, utilities, postage, and gasoline. Base budget increases for these purposes are not allowed by the State Budget Act (G.S. 143C-1-1(d)(1c)).	Net Appropriation \$ FTE	(651,513)	\$	(651,513) -
16	Operating Increases	Requirements	414,322R	\$	414,322F
	Provides additional funds for information technology, utilities,	Less: Receipts	s	\$	_
	postage, and gasoline expenditures throughout the Department.	Net Appropriation \$	414,322	\$	414,322
17	Information Technology Rates	Requirements	143,545R	\$	143,545F
	Adjusts funding based on the FY 2021-22 approved	Less: Receipts		\$	-
	Department of Information Technology rates. This amount reflects the net impact change in subscription rates and the change in service delivery rates.	Net Appropriation \$ FTE	143,545	\$	143,545
	ministration nd Code: 1011, 1012, 1013, 1014, 1018, 1019, 1027, 1050	Requirements	, ,	\$	12,807,170
. u.	10 0000. 1011, 1012, 1010, 1014, 1010, 1010, 1021, 1000		2,489,092	\$	2,489,092
		Net Appropriation \$	10,318,078	\$	10,318,078
		FTE	114.800		114.800
18	Information Technology (IT) Maintenance Contracts Fund Code: 1019	Requirements Less: Receipts		\$ \$	1,065,000 F
	Provides funds for IT maintenance and license contracts across the Department.	Net Appropriation \$	1,065,000	\$	1,065,000
Adı	ministration Revised Budget	Requirements	13,872,170	\$	13,872,170
		Less: Receipts	2,489,092	\$	2,489,092
		Net Appropriation \$	11,383,078	\$	11,383,078
		FTE	114.800		114.800
Agı	ricultural Services	Requirements \$	62,397,612	\$	62,401,240
Fui	nd Code: 1020, 1035, 1040, 1175, 1180, 1190, 1210, 1611	Less: Receipts	15,799,263	\$	15,799,263
		Net Appropriation \$	46,598,349	\$	46,601,977
		FTE	493.200		493.200
19	Nematode Lab Personnel Fund Code: 1040	Requirements Stees: Receipts		\$ \$	154,000 F
	Provides funds to the Agronomic Division for 2.0 positions and operating costs for the Nematode Assay Lab.	Net Appropriation \$	154,000	\$	154,000
	operating costs for the Normaloue Assay Lab.	FTE	2.000		2.000
20	Phytosanitary Personnel Fund Code: 1180	Requirements States: Receipts		\$ \$	200,000 F
	Provides funds to the Plant Industry Division for 2.0 positions and operating costs to support the Phytosanitary Inspection and Regulatory Compliance Program.	Net Appropriation \$	200,000	\$	200,000 2.000
21	Commodity Supplemental Food Program Fund Code: 1210	Requirements States: Receipts			-
	Adjusts the budget for the Food Distribution Division to reflect	Less: Receipts Net Appropriation \$		₹	

Conference Report on the Base, Capital and Expansion Budge	t		FY 2021-22	<u>FY</u>	2022-23
22 Soil and Water Engineers Fund Code: 1611	Requirements Less: Receipts	\$ \$	350,000 R	\$ \$	350,000R
Provides funds to the Soil and Water Conservation Division for 2.0 engineer positions and operating costs. The revised total FTE for this program is 49.200 in each year of the biennium from all funding sources.	Net Appropriation FTE	\$	350,000 2.000	\$	350,000 2.000
Agricultural Services Revised Budget	Requirements	\$	63,220,612	\$	63,105,240
	Less: Receipts	\$	15,918,263	\$	15,799,263
	Net Appropriation	\$	47,302,349	\$	47,305,977
	FTE		499.200		499.200
Consumer Protection	Requirements	\$	54,195,905	\$	54,195,905
Fund Code: 1017, 1070, 1090, 1100, 1120, 1130, 1140, 1150, 1160	Less: Receipts	\$	24,475,764	\$	24,475,764
	Net Appropriation	\$	29,720,141	\$	29,720,141
	FTE		583.502		583.502
23 Pesticide Disposal Assistance Program Fund Code: 1090	Requirements Less: Receipts	\$ \$	250,000 NR	₹ \$	-
Provides funds to the Structural Pest Control and Pesticides Division for the Pesticide Disposal Assistance Program	Net Appropriation		250,000	\$	-
(PDAP). PDAP provides cost-free assistance to farmers and homeowners in the safe collection and lawful disposal of banned, outdated, or unwanted pesticides.	FTE		-		-
24 Animal Shelter Support Fund Fund Code: 1130	Requirements Less: Receipts	\$ \$	(100,000)R	\$ \$	(100,000)R
Eliminates the recurring appropriation for the Animal Shelter Support Fund, which has spent \$4,024 since its inception in FY 2015-16. This program will have a cash balance of \$250,000 for FY 2021-22.	Net Appropriation FTE	· -	(100,000)	\$	(100,000)
25 Veterinary Lab Supplies Fund Code: 1130	Requirements Less: Receipts	\$ \$	400,000 NR	\$	400,000NF
Provides funds to the Veterinary Division for additional laboratory supplies. The revised net appropriation for laboratory supplies is \$1.6 million in each year of the biennium.	Net Appropriation	· -	400,000	\$	400,000
26 Emergency Programs Personnel Fund Code: 1017	Requirements Less: Receipts	\$ \$	143,460R	\$ \$	143,460R -
Provides funds to the Emergency Programs Division for a Hazard Mitigation Specialist and a Safety Training Coordinator, as well as the operating costs associated with the positions.	Net Appropriation FTE	_	143,460 2.000	\$	143,460 2.000
Consumer Protection Revised Budget	Requirements	\$	54,889,365	\$	54,639,365
	Less: Receipts	\$	24,475,764	\$	24,475,764
	Net Appropriation	\$	30,413,601	\$	30,163,601
	FTE		585.502		585.502
Forest Service Fund Code: 1510, 1530, 1535, 1610	Requirements Less: Receipts	\$ \$		\$ \$	59,183,527 18,505,986
	Net Appropriation			\$	40,677,541
	FTE		620.019		620.019

Co	nference Report on the Base, Capital and Expansion Budget			FY 2021-22	<u>FY</u>	2022-23
27	Emergency Communications Equipment Fund Code: 1510	Requirements Less: Receipts	\$ \$	487,828R	\$ \$	487,828R
	Provides funds to the North Carolina Forest Service (NCFS) to purchase radios, replace high band station repeaters, cable, and other components. The revised net appropriation for voice communication equipment is \$522,120 in each year of the biennium.	Net Appropriation FTE	-	487,828	\$	487,828
28	Hemlock Restoration Fund Code: 1510	Requirements Less: Receipts	\$ \$	300,000R	\$ \$	300,000R
	Provides funds for hemlock restoration initiatives within the Forest Health Branch.	Net Appropriation FTE		300,000	\$	300,000
29	Mountain Island Educational State Forest Personnel Fund Code: 1510	Requirements Less: Receipts	\$ \$	108,972R	\$ \$	108,972R
	Provides funds for 2.0 ranger positions and operating costs for the Mountain Island Educational State Forest.	Net Appropriation FTE	-	108,972 2.000	\$	108,972 2.000
30	Mountain Island Educational State Forest Equipment Fund Code: 1510	Requirements Less: Receipts	\$ \$	350,000 NF	\$	-
	Provides funds for staff vehicles and equipment, such as tractors, riding mowers, and leaf blowers, for site and road maintenance at Mountain Island Educational State Forest.	Net Appropriation	٠.	350,000	\$	
31	DuPont State Recreational Forest Fund Code: 1510	Requirements	\$ \$	750,000 NF 750,000 NF		-
	Provides funds to the DuPont State Recreational Forest for the creation and implementation of a master recreational facility plan. This item is supported by a transfer from the State Capital Infrastructure Fund (SCIF).	Less: Receipts Net Appropriation FTE	· -	750,000,NR - -	\$ \$	
32	Emergency Response Equipment Fund Code: 1510	Requirements	\$	5,000,000 NF		-
	Provides funds to replace outdated equipment, including bulldozers, truck tractors, lowboy trailers, and fire dozers used in wildfire suppression.	Less: Receipts Net Appropriation FTE	\$ \$	5,000,000	\$_ \$	- - -
33	NCFS Aircraft Fund Code: 1510	Requirements Less: Receipts	\$	4,000,000 NF	\$	-
	Provides funds to purchase an airplane tanker and a helicopter to aid in the suppression of wildfires.	Net Appropriation FTE		4,000,000	\$	- -
34	Prescribed Burning Grants Fund Code: 1510	Requirements Less: Receipts	\$ \$	1,000,000 NF	\$	1,000,000NF
	Provides funds for matching grants to forest owners for prescribed burning.	Net Appropriation FTE	-	1,000,000	\$	1,000,000
For	rest Service Revised Budget	Requirements Less: Receipts	\$ \$		\$ \$	61,080,327 18,505,986
		Net Appropriation	\$	51,910,206	\$	42,574,341
		FTE		622.019		622.019
	serves	Requirements	\$	7,878,436	\$	7,878,436
Fui	nd Code: 1990, 1991, 1992	Less: Receipts	\$		\$	1,432,591
		Net Appropriation	Þ	6,445,845	\$	6,445,845

Conference Report on the Base, Capital and Expansion Budget FY 2021-22 FY 2022-23 35 Farmland Preservation Consolidation \$ \$ Requirements (1,700,000)R(1,700,000)RFund Code: 1990 \$ Less: Receipts Eliminates the transfer of the Agricultural Development and Net Appropriation \$ (1.700.000)(1.700.000)Farmland Preservation Trust Fund (ADFPTF) appropriation to FTE budget code 23700-2108. 36 Farmland Preservation Consolidation Requirements \$ 1,700,000R \$ 1,700,000R Fund Code: 1990 Less: Receipts \$ Transfers ADFPTF funds to budget code 63701-6208. Net Appropriation \$ 1,700,000 1,700,000 FTE 37 Farmland Preservation Requirements 667.212R 667.212R Fund Code: 1990 8,000,000NR 8,000,000NR Provides additional funds to ADFPTF (63701-6208) for \$ Less: Receipts conservation easements. The revised net appropriation for Net Appropriation \$ 8.667.212 8.667.212 ADFPTF is \$13.0 million in each year of the biennium. FTE 38 Agricultural Sciences Center Operating Reserves Requirements \$ 2,404,902R \$ 2,404,902R Fund Code: 1990 Less: Receipts \$ Provides funds to support the operating costs of the Steve 2,404,902 2,404,902 Net Appropriation \$ Troxler Agricultural Sciences Center. FTE 39 Tobacco Trust Fund Requirements \$ 950,943R \$ 950,943R Fund Code: 1990 2,500,000 NR 2,500,000NR Provides additional funds for the Tobacco Trust Fund (TTF). Less: Receipts The revised net appropriation for TTF is \$5.5 million in each Net Appropriation \$ 3,450,943 3,450,943 year of the biennium. FTE 40 Go Global NC Requirements \$ 440,000R \$ 440,000R Fund Code: 1990 \$ Less: Receipts Provides funds to the Marketing Division for positions and Net Appropriation \$ 440,000 440,000 rebranding of the international marketing sector as Go Global FTE 41 North Carolina SweetPotato Commission \$ 2,500,000NR \$ Requirements 2,500,000NR Fund Code: 1990 Less: Receipts \$ Provides funds to the North Carolina SweetPotato Net Appropriation \$ 2,500,000 2,500,000 Commission for a contract with NC State University to study FTF nematode mitigation. 42 North Carolina Association of Agricultural Fairs 350,000 R \$ 350,000R Requirements \$ Fund Code: 1990 \$ Less: Receipts Provides a recurring grant to the North Carolina Association of Net Appropriation \$ 350,000 350,000 Agricultural Fairs. FTE 43 Cleveland County Fair \$ 200,000NR \$ Requirements Fund Code: 1990 Less: Receipts \$ Provides a directed grant to the Cleveland County Fair. Net Appropriation \$ 200,000 FTE 44 Duplin County Events Center \$ 500,000NR \$ Requirements Fund Code: 1990 Less: Receipts Provides a directed grant to the Duplin County Events Center Net Appropriation \$ 500,000 for a new parking lot. FTE 45 Avery County Soil and Water Conservation District \$ 4,000,000NR \$ Requirements Fund Code: 1990 Less: Receipts \$ 4,000,000NR \$

Net Appropriation \$

FTE

Budgets receipts from the State Emergency Response and

Water Conservation District to address storm damage.

Disaster Relief Fund (SERDRF) for the Avery County Soil and

\$

Conference Report on the Base, Capital and Expansion Budget		FY 2021-22	FY 20	22-23
46 Swain County Soil and Water Conservation District Fund Code: 1990 Budgets receipts from the SERDRF for the Swain County Soil and Water Conservation District for the Raven Fork stream and watershed improvement project.	Requirements \$ Less: Receipts \$ Net Appropriation \$ FTE	3,000,000		- - - -
Reserves Revised Budget	Requirements \$	33,391,493	\$	25,691,493
	Less: Receipts \$	8,432,591	\$	1,432,591
	Net Appropriation \$	24,958,902	\$	24,258,902
	FTE	-		
Total Legislative Changes	Requirements \$ Less: Receipts \$ Net Appropriation \$	139,880,368	\$	29,353,831 217,421 29,136,410
	FTE	10.000		10.000
	Recurring \$	10,935,211	\$	14,104,528
	Nonrecurring \$	25,134,843	\$	15,031,882
	Net Appropriation \$	36,070,054	\$	29,136,410
	FTE	10.000		10.000
Revised Budget Revised Requirements Revised Receipts	\$	202,582,863	\$	25,820,109 62,920,117
Revised Net Appropriation Revised FTE	\$	169,815,873 1.821.521	\$ 1	62,899,992 1.821.521
Neviseu Fie		1,041.541		1,041.041

23700-Agriculture and Consumer Services - Livestock Acquisition

				FY 2021-22	E	Y 2022-23
Re	commended Base Budget quirements ceipts		\$ \$_	10,102,211 9,844,133		10,102,211 9,844,133
Net	Appropriation from (Increase to) Fund Balance		\$	258,078	\$	258,078
FTI	!		_	41.730		41.730
Le	gislative Changes					
_	ricultural Development and Farmland Preservation and Code: 2108					
47	Farmland Preservation Consolidation Fund Code: 2108	Requirements Less: Receipts	\$ \$	(1,700,000)R (1,700,000)R		(1,700,000) F (1,700,000) F
	Eliminates the transfer of the Agricultural Development and Farmland Preservation Trust Fund (ADFPTF) appropriation from budget code 13700-1990.	Net Change FTE	\$	- -	\$	-
48	Farmland Preservation Consolidation Fund Code: 2108	Requirements Less: Receipts	\$ \$	15,742,568N -	R \$ \$	-
	Transfers the ADFPTF cash balance and positions to budget code 63701.	Net Change FTE	\$	15,742,568 (3.000)	\$	(3.000)
	mal Shelter Support Fund nd Code: 2195					
49	Animal Shelter Support Fund Fund Code: 2195	Requirements Less: Receipts	\$ \$	- (100,000)R	\$ \$	- (100,000)F
	Eliminates the transfer of funds for the Animal Shelter Support Fund, which has spent \$4,024 since its inception in FY 2015-16. This program will have a cash balance of \$250,000 for FY 2021-22.	Net Change FTE	\$	100,000	\$	100,000
50	Animal Shelter Support Fund Fund Code: 2195	Requirements Less: Receipts	\$ \$	250,000N	R \$	-
	Authorizes the Animal Shelter Support Fund to spend its cash balance in FY 2021-22.	Net Change FTE	\$	250,000	\$	-
Tot	al Legislative Changes					
		Requirements Less: Receipts	\$ \$			(1,700,000) (1,800,000)
		Net Change	\$	16,092,568	\$	100,000
_		FTE		(3.000)		(3.000)
	<u>/ised Budget</u> /ised Requirements		\$	24,394,779	\$	8,402,211
	vised Receipts		\$	8,044,133		8,044,133
Re	vised Net Appropriation from (Increase to) Fund Balance		\$	16,350,646	\$	358,078
Re	vised FTE			38.730		38.730
Fui	nd Balance Availability Statement					
	imated Beginning Fund Balance			23,049,928		6,699,282
	ss: Net Appropriation from (Increase to) Fund Balance		\$	16,350,646		358,078
Est	imated Year-End Fund Balance		\$	6,699,282	\$	6,341,204

23702-Agriculture and Consumer Services - Disaster Recovery

			FY 2021-22		FY 2022-23
Recommended Base Budget					
Requirements		\$	870,291	\$	870,291
Receipts		\$	114,234	\$_	114,234
Net Appropriation from (Increase to) Fund Balance		\$ 756,05	756,057	\$_	756,057
FTE			3.000		3.000
Legislative Changes					
51 Crop Loss Assistance Grants	Requirements	\$	50,000,000NR	₹\$	-
Budgets receipts from the State Emergency Response and	Less: Receipts	\$	50,000,000NR	₹ \$	-
Disaster Relief Fund for crop loss assistance grants to farmers	Net Change	\$		\$	-
impacted by Tropical Storm Fred.	FTE		-		-
Total Legislative Changes					
	Requirements	\$	50,000,000	\$	-
	Less: Receipts	\$	50,000,000	\$	
	Net Change	\$	-	\$	
	FTE		-		
Revised Budget					
Revised Requirements		\$	50,870,291		870,291
Revised Receipts		\$	50,114,234	_	114,234
Revised Net Appropriation from (Increase to) Fund Balance		\$	756,057	\$	756,057
Revised FTE			3.000		3.000
Fund Balance Availability Statement					
Estimated Beginning Fund Balance			52,138,927		51,382,870
Less: Net Appropriation from (Increase to) Fund Balance		\$	756,057	\$	756,057
Estimated Year-End Fund Balance		\$	51,382,870	\$	50,626,813

23703-Agriculture and Consumer Services - Tobacco Trust Fund

			FY 2021-22		FY 2022-23
Recommended Base Budget					
Requirements		\$	2,013,057		2,013,057
Receipts		\$ <u> </u>	2,049,057	\$ _	2,049,057
Net Appropriation from (Increase to) Fund Balance		\$_	(36,000)	\$ _	(36,000)
FTE			3.000		3.000
Legislative Changes					
Tobacco Trust Fund Fund Code: 2801, 2802					
52 Tobacco Trust Fund	Requirements	\$	950,943R 2,500,000NI		950,943R 2,500,000NF
Budgets the transfer of funds for the Tobacco Trust Fund (TTF).	Less: Receipts	\$	950,943R 2,500,000NI	\$	950,943R 2,500,000NF
	Net Change FTE	\$	-	\$	-
53 Technical Adjustment	Requirements	\$	36,000R	\$	36,000R
Adjusts the base budget for TTF to allow the expenditure of all	Less: Receipts	\$	-	\$	-
anticipated receipts.	Net Change	\$	36,000	\$	36,000
	FTE		-		
Total Legislative Changes		•	0.400.040	•	0.400.040
	Requirements	\$	3,486,943	•	3,486,943
	Less: Receipts	\$	3,450,943		3,450,943
	Net Change	\$	36,000	\$	36,000
	FTE		-		
Revised Budget					
Revised Requirements		\$	5,500,000		5,500,000
Revised Receipts		<u>\$</u> \$	5,500,000		5,500,000
Revised Net Appropriation from (Increase to) Fund Balance Revised FTE		-	3.000	Þ	3.000
					_
Fund Balance Availability Statement Estimated Beginning Fund Balance			5,643,653		5,643,653
Less: Net Appropriation from (Increase to) Fund Balance		\$, ,	\$	-
		-		Ŧ	

23704-Agriculture and Consumer Services - Soil and Water Conservation

			FY 2021-22		FY 2022-23
Recommended Base Budget					
Requirements		\$	9,988,191 \$;	9,988,191
Receipts		\$ _	8,050,819 \$	· _	8,050,819
Net Appropriation from (Increase to) Fund Balance		\$_	1,937,372 \$	· _	1,937,372
FTE			2.000		2.000
Legislative Changes					
54 Streamflow Rehabilitation Assistance Program	Requirements	\$	38,000,000NR	\$	-
Budgets receipts from the State Emergency Response and	Less: Receipts	\$	38,000,000NR		-
Disaster Relief Fund (SERDRF) for the Streamflow	Net Change	\$	-	\$	
Rehabilitation Assistance Program.	FTE		-		-
Ag Cost Share Programs Fund Code: 2710					
55 Community Conservation Assistance Program (CCAP)	Requirements	\$	1,500,000NR	\$	-
Budgets receipts from the SERDRF for CCAP to support the	Less: Receipts	\$	1,500,000NR		-
installation of stormwater best management practices by	Net Change	\$		\$	-
nonagricultural landowners and land users.	FTE		-		-
Total Legislative Changes					
	Requirements	\$	39,500,000	\$	-
	Less: Receipts	\$	39,500,000	\$	-
	Net Change	\$	- :	\$	
	FTE		-		-
Revised Budget					
Revised Requirements		\$	49,488,191		9,988,191
Revised Receipts		\$	47,550,819	_	8,050,819
Revised Net Appropriation from (Increase to) Fund Balance		\$	1,937,372	\$	1,937,372
Revised FTE			2.000		2.000
Fund Balance Availability Statement					
Estimated Beginning Fund Balance			11,366,692		9,429,320
Less: Net Appropriation from (Increase to) Fund Balance		\$	1,937,372		1,937,372
Estimated Year-End Fund Balance		\$	9,429,320	\$	7,491,948

63701-Agriculture and Consumer Services - Land Preservation and Trust Investment

				FY 2021-22	<u>F</u>	Y 2022-23
Red	commended Base Budget					
	quirements		\$	2,632,788		2,632,788
Red	eipts		\$	2,632,788	[₿]	2,632,788
Net	Appropriation from (Increase to) Fund Balance		\$ _		\$ <u></u>	<u>-</u>
FTE	<u> </u>			-		-
Le	gislative Changes					
	mland Preservation nd Code: 6208					
56	Farmland Preservation Consolidation	Requirements	\$	1,700,000R	\$	1,700,000R
	Fund Code: 6208	Less: Receipts	\$	1,700,000R	\$	1,700,000R
	Budgets the transfer of funds to the Agricultural Development	Net Change	\$	-	\$	-
	and Farmland Preservation Trust Fund (ADFPTF) from budget code 13700-1990.	FTE		-		-
57	Farmland Preservation Consolidation	Requirements	\$	15,742,568NR	\$	_
	Fund Code: 6208	Less: Receipts	\$	15,742,568NR	\$	-
	Budgets the transfer of the ADFPTF cash balance and	Net Change	\$	-	\$	
	positions from budget code 23700-2108.	FTE		3.000		3.000
58	Farmland Preservation Fund Code: 6208	Requirements	\$	667,212R 8,000,000NR		667,212R 8,000,000N
	Budgets the transfer of additional funds for ADFPTF from budget code 13700-1990. The revised net appropriation for	Less: Receipts	\$	667,212R 8,000,000NR		667,212R 8,000,000N
	ADFPTF is \$13.0 million in each year of the biennium.	Net Change FTE	\$	-	\$	-
Γot	al Legislative Changes					
	-	Requirements	\$	26,109,780	\$	10,367,212
		Less: Receipts	\$	26,109,780	\$	10,367,212
		Net Change	\$	-	\$	-
		FTE		3.000		3.000
Rev	rised Budget					
	rised Requirements		\$	28,742,568		13,000,000
	rised Receipts		<u>\$</u> \$	28,742,568	_	13,000,000
	rised Net Appropriation from (Increase to) Fund Balance		p		Þ	2 000
Ke	rised FTE			3.000		3.000
Fur	d Balance Availability Statement					_
	imated Beginning Fund Balance			6,027,830		6,027,830
	s: Net Appropriation from (Increase to) Fund Balance		\$		\$	
Est	imated Year-End Fund Balance		\$	6,027,830	\$	6,027,830

Commerce Budget Code 14600

Gener	al Fund Budge	et
	FY 2021-22	FY 2022-23
Base Budget		
Requirements	\$68,689,734	\$68,689,734
Receipts	\$56,947,040	\$56,947,040
Net Appropriation	\$11,742,694	\$11,742,694
Legislative Changes		
Requirements	\$69,520,751	\$972,531
Receipts	\$68,960,668	\$22,505
Net Appropriation	\$560,083	\$950,026
Revised Budget		
Requirements	\$138,210,485	\$69,662,265
Receipts	\$125,907,708	\$56,969,545
Net Appropriation	\$12,302,777	\$12,692,720
Gen	eral Fund FTE	
Base Budget	172.051	172.051
Legislative Changes	(1.000)	(1.000)
Revised Budget	171.051	171.051

Summary of General Fund Appropriations Fiscal Year 2021-22 2021 Legislative Session

Comm	nerce									
Budge	et Code 14600		Base Budget		Le	gislative Change	<u>s</u>		Revised Budget	
Fund				Net			Net			Net
Code	Fund Name	Requirements	Receipts	Appropriation	Requirements	Receipts	Appropriation	Requirements	Receipts	Appropriation
1111	Administrative Services	5,825,537	2,733,778	3,091,759	150,000	-	150,000	5,975,537	2,733,778	3,241,759
1113	Science Technology and Innovation	364,501	-	364,501	-	-	-	364,501	-	364,501
1120	Management Information System Division	1,022,569	-	1,022,569	-	-	-	1,022,569	-	1,022,569
1125	Boxing Commission	69,129	-	69,129	(69,129)	-	(69,129)	-	-	-
1130	Labor and Economic Analysis	4,082,662	3,282,842	799,820	50,000	=	50,000	4,132,662	3,282,842	849,820
1534	Rural Economic Development Division	676,227	-	676,227	-	-	-	676,227	-	676,227
1552	Welcome Centers	2,852,475	101,021	2,751,454	(48,036)	-	(48,036)	2,804,439	101,021	2,703,418
1581	Industrial Finance Center	658,832	-	658,832	(70,878)	-	(70,878)	587,954	-	587,954
1620	Community Assistance	1,707,414	26,000	1,681,414	=	-	-	1,707,414	26,000	1,681,414
1631	Community Dev. Block Grants (CDBG)	49,583,522	48,956,533	626,989		-		49,583,522	48,956,533	626,989
1632	Neighborhood Stabilization Program	1,739,670	1,739,670	-		-		1,739,670	1,739,670	
1635	CDBG - Disaster	107,196	107,196	-		-		107,196	107,196	-
xxxx	State Fiscal Recovery Fund	-	-	-	68,960,668	68,960,668	-	68,960,668	68,960,668	<u>-</u>
Reser	ve for Salaries and Benefits									
N/A	Compensation Increase Reserve	-	-	-	227,394	-	227,394	227,394	-	227,394
N/A	Unfunded Liability Solvency Reserve	-	-	-	-	-	-	-	-	-
N/A	State Retirement Contributions	-	-	-	85,099	-	85,099	85,099	-	85,099
N/A	State Health Plan	-	-	-	79,979	-	79,979	79,979	-	79,979
Depar	tmentwide									
N/A	Salary Reserve	-	-	-	(11,371)	-	(11,371)	(11,371)	-	(11,371)
N/A	Information Technology Rates	-	-	-	167,025	-	167,025	167,025	-	167,025
Total		\$68,689,734	\$56,947,040	\$11,742,694	\$69,520,751	\$68,960,668	\$560,083	\$138,210,485	\$125,907,708	\$12,302,777

Summary of General Fund Appropriations Fiscal Year 2022-23 2021 Legislative Session

Comm	nerce									
Budge	et Code 14600		Base Budget		<u>Le</u>	gislative Change	<u>s</u>	E	Revised Budget	
Fund				Net			Net			Net
Code	Fund Name	Requirements	Receipts	Appropriation	Requirements	Receipts	Appropriation	Requirements	Receipts	Appropriation
1111	Administrative Services	5,825,537	2,733,778	3,091,759	150,000	-	150,000	5,975,537	2,733,778	3,241,759
1113	Science Technology and Innovation	364,501	-	364,501	-	-	-	364,501	-	364,501
1120	Management Information System Division	1,022,569	-	1,022,569	-	-	-	1,022,569	-	1,022,569
1125	Boxing Commission	69,129	-	69,129	(69,129)	-	(69,129)	-	-	-
1130	Labor and Economic Analysis	4,082,662	3,282,842	799,820	100,000	-	100,000	4,182,662	3,282,842	899,820
1534	Rural Economic Development Division	676,227	-	676,227	-	-	-	676,227	-	676,227
1552	Welcome Centers	2,852,475	101,021	2,751,454	(48,036)	-	(48,036)	2,804,439	101,021	2,703,418
1581	Industrial Finance Center	658,832	-	658,832	(70,878)	-	(70,878)	587,954	-	587,954
1620	Community Assistance	1,707,414	26,000	1,681,414	-	-	-	1,707,414	26,000	1,681,414
1631	Community Dev. Block Grants (CDBG)	49,583,522	48,956,533	626,989	-	=	-	49,583,522	48,956,533	626,989
1632	Neighborhood Stabilization Program	1,739,670	1,739,670	-	-	=	-	1,739,670	1,739,670	=
1635	CDBG - Disaster	107,196	107,196	-	-	=	-	107,196	107,196	=
xxxx	State Fiscal Recovery Fund	-	-	-	_	-	-	-	-	-
Reser	ve for Salaries and Benefits									
N/A	Compensation Increase Reserve	-	-	-	454,788	-	454,788	454,788	-	454,788
N/A	Unfunded Liability Solvency Reserve	-	-	-	22,505	22,505	-	22,505	22,505	-
N/A	State Retirement Contributions	-	-	-	154,023	-	154,023	154,023	-	154,023
N/A	State Health Plan	-	-	-	123,604	-	123,604	123,604	-	123,604
Depar	tmentwide									
N/A	Salary Reserve	-		-	(11,371)		(11,371)	(11,371)	-	(11,371)
N/A	Information Technology Rates	-	-	-	167,025	-	167,025	167,025	-	167,025
Total		\$68,689,734	\$56,947,040	\$11,742,694	\$972,531	\$22,505	\$950,026	\$69,662,265	\$56,969,545	\$12,692,720

Summary of General Fund Total Requirements FTE Fiscal Year 2021-22 2021 Legislative Session

Comme	erce				
Budget	Code 14600	Base	Legislative	Changes	Revised
Fund Code	Fund Name	Total Requirements	Net Appropriation	Receipts	Total Requirements
1111	Administrative Services	44.655	1.000	-	45.655
1113	Science Technology and Innovation	2.800	-	-	2.800
1120	Management Information System Division	6.360	-	-	6.360
1125	Boxing Commission	1.000	(1.000)	-	
1130	Labor and Economic Analysis	38.300	1.000	-	39.300
1534	Rural Economic Development Division	4.730	-	-	4.730
1552	Welcome Centers	43.250	(1.000)	-	42.250
1581	Industrial Finance Center	5.796	(1.000)	-	4.796
1620	Community Assistance	14.100	-	-	14.100
1631	Community Dev. Block Grants (CDBG)	10.060	-	-	10.060
1632	Neighborhood Stabilization Program	1.000	-	-	1.000
1635	CDBG - Disaster	-	-	-	
XXXX	State Fiscal Recovery Fund	-	-	-	
Total F	ΤΕ	172.051	(1.000)	-	171.051

Summary of General Fund Total Requirements FTE Fiscal Year 2022-23 2021 Legislative Session

Comme	erce					
Budget Code 14600		Base	Legislative	Changes	Revised	
Fund Code	Fund Name	Total Requirements	Net Appropriation	Receipts	Total Requirements	
1111	Administrative Services	44.655	1.000	-	45.655	
1113	Science Technology and Innovation	2.800	-	-	2.800	
1120	Management Information System Division	6.360	-	-	6.360	
1125	Boxing Commission	1.000	(1.000)	-		
1130	Labor and Economic Analysis	38.300	1.000	-	39.300	
1534	Rural Economic Development Division	4.730	-	-	4.730	
1552	Welcome Centers	43.250	(1.000)	-	42.250	
1581	Industrial Finance Center	5.796	(1.000)	-	4.796	
1620	Community Assistance	14.100	-	-	14.100	
1631	Community Dev. Block Grants (CDBG)	10.060	-	-	10.060	
1632	Neighborhood Stabilization Program	1.000	-	-	1.000	
1635	CDBG - Disaster	-	-	-		
XXXX	State Fiscal Recovery Fund	-	-	-		
Total F	TE	172.051	(1.000)	-	171.051	

Conference Report on the Base, Capital and Expansion Budget

14600-Commerce

Re	commended Base Budget			FY 2021-22	<u>FY</u>	2022-23
Re	quirements		\$	68,689,734 \$		68,689,734
Les	ss: Receipts		\$_	56,947,040 \$		56,947,040
Net	t Appropriation		\$	11,742,694 \$		11,742,694
FTI				172.051		172.051
Le	gislative Changes					
Re	serve for Salaries and Benefits					
59	Compensation Increase Reserve	Requirements	\$	227,394R	\$	454,788R
	Provides funding for an across-the-board salary increase of	Less: Receipts	\$	•	\$	-
	2.5% effective July 1, 2021, and an additional across-the-board salary increase of 2.5% effective July 1, 2022.	Net Appropriation	1 \$	227,394	\$	454,788
	board Salary increase of 2.5% effective July 1, 2022.	FTE		-		-
60	State Retirement Contributions	Requirements	\$	40,088R	\$	88,616R
	Increases the State's contribution for members of the	requirements	•	45,011 NR	•	65,407N
	Teachers' and State Employees' Retirement System (TSERS)	Less: Receipts	\$	- :	\$	-
	supported by the General Fund to fund the actuarially determined contribution and retiree medical premiums, and to	Net Appropriation	1 \$	85,099	\$	154,023
	provide one-time cost-of-living supplements to retirees of 2%	FTE		-		-
	in FY 2021-22 and 3% in FY 2022-23.					
61	State Health Plan	Requirements	\$	79,979R	\$	123,604R
	Provides additional funding to continue health benefit	Less: Receipts	\$	•	\$	-
	coverage for enrolled active employees supported by the General Fund for the 2021-23 fiscal biennium.	Net Appropriation	1 \$	79,979	\$	123,604
	General Fund for the 2021-23 listal blennlum.	FTE		-		-
62	Unfunded Liability Solvency Reserve	Requirements	\$		\$	22,505N
	Allocates funds from the Unfunded Liability Solvency Reserve	Less: Receipts	\$		\$	22,505N
	to pay additional contributions to the Teachers' and State	Net Appropriation	· -		\$ —	
	Employees' Retirement System and Retiree Health Benefit Fund.	FTE		-		-
	ite Fiscal Recovery Fund	Requirements	\$	- \$		-
Fui	nd Code: xxxx	Less: Receipts	\$	- \$		-
		Net Appropriation	1 \$	- \$		-
		FTE		-		-
63	State Fiscal Recovery Fund - Premium Pay Bonuses	Requirements	\$	2,960,668NR	\$	_
	Fund Code: xxxx	Less: Receipts	\$	2,960,668NR		-
	Provides a \$1,000 bonus for full-time State employees and	Net Appropriation	, \$		\$	-
	local education employees, regardless of funding source. Also provides an additional \$500 bonus to employees in at	FTE		-		-
	least one of the following employee groups: 1) Employees					
	with an annual salary of less than \$75,000, 2) Law enforcement officers, 3) Employees in the Department of					
	Public Safety, Division of Adult Correction and Juvenile					
	Justice, with job duties requiring frequent in-person contact,					
	or 4) Employees of the Department of Health and Human Services in a position at a 24-hour residential or treatment					

Со	nference Report on the Base, Capital and Expansion Budget			FY 2021-22		FY 2022	<u>-23</u>
64	Rural Downtown Transformation Grants	Requirements	\$	50,000,000N	I R	\$	_
	Fund Code: xxxx	Less: Receipts	\$	50,000,000 N	ΙR	\$	<u>-</u>
	Provides funds to the Rural Economic Development Division (REDD) for grants to local governments. Of the funds provided	Net Appropriation	\$	-		\$	-
	in this item, \$25 million will be used for neighborhood	FTE		-			-
	revitalization grants and \$25 million will be used for grants for community development.						
C.E.							
00	DWS Work-Based Learning Opportunities Fund Code: xxxx	Requirements	\$	10,000,000N			-
	Provides funds to the Division of Workforce Solutions (DWS)	Less: Receipts	\$	10,000,000N		\$ \$	-
	to establish a three-year, work-based learning program	Net Appropriation FTE	Ф	-		Ф	-
	targeting businesses with fewer than 25 employees.	112					
66	DWS Re-entry Program Fund Code: xxxx	Requirements	\$	2,000,000 N	ΙR	\$	-
	Provides funds to DWS to enhance the Department of Public	Less: Receipts	\$	2,000,000 N	I R	\$	_
	Safety's re-entry program which supports individuals involved	Net Appropriation	\$	-		\$	-
	in the justice system by connecting them to employment opportunities prior to transitioning back into the community.	FTE		-			-
67	DWS Substance Abuse Program	Requirements	\$	2,000,000N	I R	\$	_
	Fund Code: xxxx	Less: Receipts	\$	2,000,000N			-
	Provides funds to DWS for a program that helps individuals battling substance abuse enter and stay in the workforce.	Net Appropriation	\$	-		\$	
	batting substance abase offer and stay in the worklords.	FTE		-			-
68	DWS Technology and Online Services	Requirements	\$	2,000,000N	JR	\$	_
	Fund Code: xxxx	Less: Receipts	\$	2,000,000N			-
	Provides funds to DWS to procure technology and enhance online services available to help unemployed and	Net Appropriation	\$	-		\$	-
	underemployed people learn about and connect to indemand jobs.	FTE		-			-
Sta	te Fiscal Recovery Fund Revised Budget	Requirements	\$	68,960,668	\$		
		Less: Receipts	\$	68,960,668	\$		<u> </u>
		Net Appropriation	\$	0	\$		
		FTE		-			-
De	partmentwide						
69	Information Technology Rates	Requirements	\$	167,025R	₹	\$	167,025R
	Adjusts funding based on the FY 2021-22 approved	Less: Receipts	\$			\$_	
	Department of Information Technology rates. This amount reflects the net impact change in subscription rates and the	Net Appropriation	\$	167,025		\$	167,025
	change in service delivery rates.	FTE		-			-
70	Salary Reserve	Requirements	\$	(11,371)R	,	\$	(11,371)R
	Budgets agency-wide positions at actual salary levels,	Less: Receipts	\$	(11,371)K	•	\$	(11,3/1)K
	reducing the salary reserve.	Net Appropriation		(11,371)		\$	(11,371)
		FTE		· · · · · · -			-
Ad	ministrative Services	Requirements	\$	7,506,938	\$	7	,506,938
	nd Code: 1111, 1120, 1581	Less: Receipts	\$	2,733,778	\$,733,778
		Net Appropriation	\$	4,773,160	\$	4	,773,160
		FTE		56.811			56.811

Conferen	ce Report on the Base, Capital and Expansion Budget			FY 2021-22	<u>F</u>	Y 2022-23
	nt Position Code: 1581	Requirements	\$	(70,878) R		(70,878)R
	nates a position that has been vacant for more than 18 hs. The position is as follows:	Less: Receipts Net Appropriation	\$_ \$	(70,878)	\$ \$	(70,878)
	0952 Administrative Specialist II	FTE		(1.000)		(1.000)
	fied Sites Program Director	Daguiramanta	¢	450,000		450 000 D
	Code: 1111	Requirements Less: Receipts	\$ \$	150,000 R	\$ \$	150,000R
	des funds for the salary, benefits, and operating costs for	Net Appropriation	· -	150,000	\$	150,000
a Cer	tified Sites Program Director.	FTE		1.000		1.000
Administ	rative Services Revised Budget	Requirements	\$	7,586,060	\$	7,586,060
		Less: Receipts	\$	2,733,778	\$	2,733,778
		Net Appropriation	\$	4,852,282	\$	4,852,282
		FTE		56.811		56.811
	Economic Analysis	Requirements	\$	4,082,662	\$	4,082,662
Fund Co	de: 1130	Less: Receipts	\$	3,282,842	\$	3,282,842
		Net Appropriation	\$	799,820	\$	799,820
		FTE		38.300		38.300
	tic Support Staff	Requirements	\$	50,000 R	\$	100,000R
	Fund Code: 1130 Provides funds for 1.0 position to enhance employer data collection and analysis needed to help inform economic and	Less: Receipts	\$_	<u>-</u>	\$	<u>-</u>
		Net Appropriation	\$	50,000	\$	100,000
	force policies, programs, and decision making.	FTE		1.000		1.000
Labor &	Economic Analysis Revised Budget	Requirements	\$	4,132,662	\$	4,182,662
		Less: Receipts	\$	3,282,842	\$	3,282,842
		Net Appropriation	\$	849,820	\$	899,820
		FTE		39.300		39.300
Welcome		Requirements	\$	2,852,475	\$	2,852,475
Fund Co	de: 1551, 1552	Less: Receipts	\$	101,021	\$	101,021
		Net Appropriation	\$	2,751,454	\$	2,751,454
		FTE		43.250		43.250
	nt Position	Requirements	\$	(48,036) R	\$	(48,036)R
	Code: 1552	Less: Receipts	\$	<u>-</u>	\$	<u>-</u>
	nates a position that has been vacant for more than 18 hs. The position is as follows:	Net Appropriation	\$	(48,036)	\$	(48,036)
6008	0888 Administrative Associate I	FTE		(1.000)		(1.000)
Welcome	Centers Revised Budget	Requirements	\$	2,804,439	\$	2,804,439
		Less: Receipts	\$	101,021	\$	101,021
		Net Appropriation	\$	2,703,418	\$	2,703,418
		FTE		42.250		42.250

Conference Report on the Base, Capital and Expansion Budget			FY 2021-22	<u> </u>	FY 2022-23
Boxing Commission Fund Code: 1125	Requirements	\$	69,129	\$	69,129
Fulla Code: 1125	Less: Receipts	\$	-	\$	<u>-</u>
	Net Appropriation	ո \$	69,129	\$	69,129
	FTE		1.000		1.000
75 Boxing Commission Transfer Fund Code: 1125	Requirements	\$	(69,129)R	\$	6 (69,129)R
	Less: Receipts	\$	-	\$	<u>-</u>
Adjusts the base budget to reflect the transfer of the Boxing Commission to the Department of Public Safety.	Net Appropriation	\$	(69,129)	\$	(69,129)
commission to the Department of Fabric Galety.	FTE		(1.000)		(1.000)
Boxing Commission Revised Budget	Requirements	\$	-	\$	-
	Less: Receipts	\$	-	\$	
	Net Appropriation)	-	\$	-
	FTE		-		-
Total Legislative Changes					
	Requirements	\$	69,520,751	\$	972,531
	Less: Receipts	\$	68,960,668	\$	22,505
	Net Appropriation	1 \$	560,083	\$	950,026
	FTE		(1.000)		(1.000)
	Recurring	\$	515,072	\$	884,619
	Nonrecurring	\$	45,011	\$	65,407
	Net Appropriation	ո \$	560,083	\$	950,026
	FTE		(1.000)		(1.000)
Revised Budget					
Revised Requirements		\$	138,210,485	\$	69,662,265
Revised Receipts		\$	125,907,708	\$	56,969,545
Revised Net Appropriation		•	40 202 777	•	40 600 700
		\$	12,302,777	Ф	12,692,720

Commerce - State Aid Budget Code 14601

- Crici	al Fund Budge	
	FY 2021-22	FY 2022-23
Base Budget		
Requirements	\$16,155,810	\$16,155,810
Receipts	-	-
Net Appropriation	\$16,155,810	\$16,155,810
Legislative Changes		
Requirements	\$152,803,927	\$4,050,000
Receipts	\$134,671,927	-
Net Appropriation	\$18,132,000	\$4,050,000
Revised Budget		
Requirements	\$168,959,737	\$20,205,810
Receipts	\$134,671,927	-
Net Appropriation	\$34,287,810	\$20,205,810
Gene	eral Fund FTE	
Base Budget	-	-
Legislative Changes	-	-

Commerce - State Aid D 29

Revised Budget

Summary of General Fund Appropriations Fiscal Year 2021-22 2021 Legislative Session

Comn	ommerce - State Aid										
Budge	et Code 14601		Base Budget			gislative Change	<u>s</u>	Revised Budget			
Fund				Net			Net			Net	
Code	Fund Name	Requirements	Receipts	Appropriation	Requirements	Receipts	Appropriation	Requirements	Receipts	Appropriation	
1121	Biotechnology Center	13,600,338	-	13,600,338	3,500,000	=	3,500,000	17,100,338	-	17,100,338	
1122	High Point Furniture Market	1,755,472	-	1,755,472	550,000	-	550,000	2,305,472	-	2,305,472	
1123	Research Triangle Institute International	800,000	-	800,000	700,000	-	700,000	1,500,000	-	1,500,000	
1913	State Aid to Non-State Entities	-	-	-	133,843,927	120,461,927	13,382,000	133,843,927	120,461,927	13,382,000	
XXXX	State Fiscal Recovery Fund	-	-	-	14,210,000	14,210,000	-	14,210,000	14,210,000	-	
Total		\$16,155,810	-	\$16,155,810	\$152,803,927	\$134,671,927	\$18,132,000	\$168,959,737	\$134,671,927	\$34,287,810	

Summary of General Fund Appropriations Fiscal Year 2022-23 2021 Legislative Session

Comin	nerce - State Aid	1								
Budge	et Code 14601		Base Budget		<u>Le</u>	<u>gislative Change</u>	<u>es</u>	<u> </u>	Revised Budget	<u>t</u>
Fund				Net			Net			Net
Code	Fund Name	Requirements	Receipts	Appropriation	Requirements	Receipts	Appropriation	Requirements	Receipts	Appropriation
1121	Biotechnology Center	13,600,338	-	13,600,338	2,000,000		2,000,000	15,600,338		15,600,338
1122	High Point Furniture Market	1,755,472	-	1,755,472	550,000		- 550,000	2,305,472	,	2,305,472
1123	Research Triangle Institute International	800,000	-	800,000	700,000		700,000	1,500,000	,	1,500,000
1913	State Aid to Non-State Entities	-	-	-	800,000		- 800,000	800,000		800,000
XXXX	State Fiscal Recovery Fund	-	-	-	-			-		-
Total		\$16,155,810	-	\$16,155,810	\$4,050,000		- \$4,050,000	\$20,205,810		\$20,205,810

Summary of General Fund Total Requirements FTE Fiscal Year 2021-22 2021 Legislative Session

Comme	erce - State Aid				
Budget Code 14601		Base	Legislative	e Changes	Revised
Fund Code	Fund Name	Total Requirements	Net Appropriation	Receipts	Total Requirements
1121	Biotechnology Center	-	-	-	-
1122	High Point Furniture Market	-	-	-	-
1123	Research Triangle Institute International	-	-	-	-
1913	State Aid to Non-State Entities	-	-	-	-
XXXX	State Fiscal Recovery Fund	-	-	-	-
Total F	re	-	-	-	-

Summary of General Fund Total Requirements FTE Fiscal Year 2022-23 2021 Legislative Session

Budget Code 14601		Base	Legislative	Changes	Revised	
Fund Code	Fund Name	Total Requirements	Net Appropriation	Receipts	Total Requirements	
1121	Biotechnology Center	-	-	-		
1122	High Point Furniture Market	-	-	-		
1123	Research Triangle Institute International	-	-	-		
1913	State Aid to Non-State Entities	-	-	-		
XXXX	State Fiscal Recovery Fund	-	-	-		
Total F	TE	-	_			

Conference Report on the Base, Capital and Expansion Budget

14601-Commerce - State Aid

Re	commended Base Budget		<u> </u>	Y 2021-22	FY 2	2022-23
Requirements		\$	•	16,155,810 \$		16,155,810
Le	ss: Receipts	\$		- \$		-
Ne	t Appropriation	\$	<u> </u>	16,155,810 \$		16,155,810
FT	E			-		-
Le	gislative Changes					
	ate Fiscal Recovery Fund	Requirements	\$	- \$;	-
Fu	nd Code: xxxx	Less: Receipts	\$	- \$;	-
		Net Appropriation	\$	- \$;	-
		FTE		-		-
76	Capacity-Building for CDFIs	Requirements	\$	5,000,000NR	\$	
	Fund Code: xxxx		\$	5,000,000NR		
	Provides funds to the North Carolina Rural Center, Inc. for capacity-building grants for community development financial	Net Appropriation	\$	-	\$	
	institutions (CDFIs) which provide financial services to low-	FTE		-		
	income individuals.					
77	Carolina Small Business Development Fund	Requirements	\$	7,000,000NR	\$	
	Fund Code: xxxx	•	\$	7,000,000NR		
	Provides funds to the Carolina Small Business Development Fund for small business loans and financial training to start- ups and existing businesses, and lending services to community-based organizations.	Net Appropriation	\$	-	\$	
		FTE		-		
78	High Point Furniture Market Authority	Requirements	\$	1,510,000NR	\$	
	Fund Code: xxxx		\$	1,510,000NR		
	Provides economic assistance to the High Point Furniture Market Authority, a nonprofit organization impacted by the	Net Appropriation	\$	-	\$	
	COVID-19 pandemic.	FTE		-		
79	Prospera	Requirements	\$	250,000NR	\$	
	Fund Code: xxxx	•	\$	250,000NR		
	Provides funds for Prospera, an economic development nonprofit organization.	Net Appropriation	\$	-	\$	
		FTE		-		
80	River City Community Development Corporation (CDC)	Requirements	\$	250,000NR	\$	
	Fund Code: xxxx	•	\$	250,000 NR		
	Provides economic assistance to River City CDC, a nonprofit organization impacted by the COVID-19 pandemic.	Net Appropriation	\$	-	\$	
	organization impacted by the GOVID 10 pandemic.	FTE		-		
81	Tourism Education Foundation of North Carolina	Requirements	\$	200,000NR	\$	
	Fund Code: xxxx		\$	200,000 NR		
	Provides funds to the Tourism Education Foundation of North Carolina for a regional program to recruit and train new	Net Appropriation	\$	-	\$	
	employees for the hotel industry.	FTE		-		
Sta	ate Fiscal Recovery Fund Revised Budget	Requirements	\$	14,210,000 \$;	
		•	\$	14,210,000 \$;	
		Net Appropriation	\$	0 \$		-
		FTE				

Co	nference Report on the Base, Capital and Expansion Budget			FY 2021-22	<u>F</u>	Y 2022-23
	te Aid nd Code: 1121, 1122, 1123	Requirements Less: Receipts	\$ \$	-,,-	\$ \$	16,155,810
		Net Appropriation	\$	16,155,810	\$	16,155,810
		FTE		-		-
82	NC Biotechnology Center Fund Code: 1121	Requirements	\$	500,000 R 2,500,000 NF		500,000R 1,000,000NR
	Provides funds for grants and loans, job training, and job creation for the NC Biotechnology Center.	Less: Receipts Net Appropriation FTE	\$_ n \$	3,000,000	\$ \$	1,500,000
83	Fund Code: 1121	Requirements Less: Receipts	\$ \$	500,000R	\$ \$	500,000R
	Provides funds to the NC Biotechnology Center for early stage loans to North Carolina businesses engaged in agricultural technology.	Net Appropriation FTE	1 \$	500,000	\$	500,000
84	High Point Furniture Market Fund Code: 1122	Requirements	\$	500,000 R 50,000 NF	\$ ₹	500,000R 50,000NR
	Provides additional funds to the High Point Furniture Market. The revised net General Fund appropriation for the High Point	Less: Receipts	\$	<u>-</u>	\$	<u>-</u>
	Furniture Market is \$2.3 million in each year of the biennium.	Net Appropriation FTE	า \$	550,000 -	\$	550,000 -
85	Research Triangle Institute (RTI) Fund Code: 1123	Requirements Less: Receipts	\$ \$	700,000 NF	₹ \$	700,000NR
	Provides matching funds for competitive federal energy technology development grants. The revised net appropriation for RTI is \$1.5 million in each year of the biennium.	Net Appropriation	٠.	700,000	\$	700,000
Sta	te Aid Revised Budget	Requirements Less: Receipts	\$ \$, ,	\$ \$	19,405,810
		Net Appropriation	1 \$	20,905,810	\$	19,405,810
		FTE		-		
	ected Grants nd Code: 1913	Requirements	\$	-	\$	-
· u	10 COLO. 10 10	Less: Receipts Net Appropriation	\$	<u> </u>	\$ \$	
		FTE	. +		_	
86	State Small Business Credit Initiative	Requirements	\$	120,461,927NF	R \$	_
	Fund Code: 1913	Less: Receipts	\$	120,461,927NF		<u>-</u>
	Provides funds to the North Carolina Rural Center, Inc. for the State Small Business Credit Initiative pursuant to the American Rescue Plan Act.	Net Appropriation FTE	1 \$	-	\$	- -
37	Shellfish Growers Loan Program Fund Code: 1913	Requirements Less: Receipts	\$ \$	500,000 NF	₹ \$	500,000NR
•		Loss. Neceipis		500,000	٠.	500,000
	Provides funds to the North Carolina Rural Center, Inc. for a five-year small business loan program for shellfish growers.	Net Appropriation	า \$	-	\$	-
	•		\$ \$ \$	- 150,000 NF		-

Со	nference Report on the Base, Capital and Expansion Budget		FY 2021-22	FY 2022-23
89	City of Belmont Fund Code: 1913	Requirements \$ Less: Receipts \$	•	\$ -
	Provides a directed grant to the City of Belmont for TechWorks of Gaston County to be used for scholarships and youth programming.	Less: Receipts \$ Net Appropriation \$ FTE		\$ -
90	City of Bessemer City Fund Code: 1913	Requirements \$ Less: Receipts \$	500,000 NR	\$ -
	Provides a directed grant to the City of Bessemer City for a Business Accelerator Program.	Net Appropriation \$	500,000	\$ -
91	Carteret County Fund Code: 1913	Requirements \$ Less: Receipts \$	•	\$ - \$
	Provides a directed grant to Carteret County.	Net Appropriation \$		\$ -
92	Center for Economic Empowerment and Development Fund Code: 1913	Requirements \$ Less: Receipts \$	750,000NR	\$ - \$ -
	Provides a directed grant to the Center for Economic Empowerment and Development for Latino business development.	Net Appropriation \$	750,000	\$ -
93	Cleveland County ALWS Baseball, Inc. Fund Code: 1913	Requirements \$ Less: Receipts \$		\$ - \$ -
	Provides a directed grant to Cleveland County ALWS Baseball, Inc. for the American Legion World Series.	Net Appropriation \$	2,200,000	\$ -
94	Town of Conway Fund Code: 1913	Requirements \$ Less: Receipts \$	·	\$ - \$ -
	Provides a directed grant to the Town of Conway for downtown revitalization.	Net Appropriation \$		\$ -
95	Crossroads of America Economic Development Alliance Fund Code: 1913	Requirements \$ Less: Receipts \$	•	\$ -
	Provides a directed grant to the I-95/I-40 Crossroads of America Economic Development Alliance, Inc.	Net Appropriation \$		\$ -
96	City of Elizabeth City Fund Code: 1913	Requirements \$	150,000 NR	\$ -
	Provides a directed grant to the City of Elizabeth City for its Main Street program.	Less: Receipts \$ Net Appropriation \$ FTE	150,000	\$ -
97	Town of Enfield Fund Code: 1913	Requirements \$ Less: Receipts \$,	\$ -
	Provides a directed grant to the Town of Enfield.	Less: Receipts \$ Net Appropriation \$ FTE		\$ -
98	Town of Fairview Fund Code: 1913	Requirements \$ Less: Receipts \$	*	\$ - \$
	Provides a directed grant to the Town of Fairview in Union County for the Town Hall, general improvements to facilities, new equipment, and economic development.	Net Appropriation \$		\$ -
99	Franklin County Fund Code: 1913	Requirements \$ Less: Receipts \$	*	\$ -
	Provides a directed grant for economic development activities in northeast Franklin County.	Net Appropriation \$		\$ -

Conference Report on the Base, Capital and Expansion Budget		FY 2021-22	FY 2022-23
100 City of Gastonia Fund Code: 1913	Requirements \$ Less: Receipts \$, ,	\$ \$
Provides a directed grant to the City of Gastonia for the stadium district.	Net Appropriation \$		\$
101 Resource Connection Gateway Fund Code: 1913	Requirements \$ Less: Receipts \$	·	\$ \$
Provides a directed grant to Resource Connection Gateway, Inc.	Less: Receipts \$ Net Appropriation \$ FTE		\$
102 Town of Gibsonville Fund Code: 1913	Requirements \$ Less: Receipts \$	•	\$ •
Provides a directed grant to the Town of Gibsonville.	Net Appropriation \$		\$
103 Halifax County Business Horizons, Inc Fund Code: 1913	Requirements \$ Less: Receipts \$,	\$
Provides a directed grant to Halifax County Business Horizons, Inc.	Net Appropriation \$		\$
104 Hayden-Harman Foundation Fund Code: 1913	Requirements \$ Less: Receipts \$, ,	\$ \$
Provides a directed grant to the Hayden-Harman Foundation.	Net Appropriation \$		\$
105 Business High Point, Inc. Fund Code: 1913	Requirements \$ Less: Receipts \$,	\$
Provides a directed grant to Business High Point, Inc.	Net Appropriation \$		\$
106 City of High Point Fund Code: 1913	Requirements \$ Less: Receipts \$		\$
Provides a directed grant to the City of High Point for the High Point Equity Project.	Less: Receipts \$ Net Appropriation \$ FTE		\$
107 Town of Indian Trail Fund Code: 1913	Requirements \$	·	
Provides a directed grant to the Town of Indian Trail for Town Hall improvements, new equipment, and economic development.	Less: Receipts \$ Net Appropriation \$ FTE		\$
108 Town of Jackson Fund Code: 1913	Requirements \$	·	\$
Provides a directed grant to the Town of Jackson for downtown revitalization.	Less: Receipts \$ Net Appropriation \$ FTE		\$
109 Town of Kernersville Fund Code: 1913	Requirements \$ Less: Receipts \$	·	\$
Provides a directed grant to the Town of Kernersville for economic development.	Less: Receipts \$ Net Appropriation \$ FTE		\$
110 Town of Littleton Fund Code: 1913	Requirements \$ Less: Receipts \$,	\$ \$
Provides a directed grant to the Town of Littleton.	Net Appropriation \$		\$

Conference Report on the Base, Capital and Expansion Budget		FY 2021-22	FY 2022-23
111 Town of Murfreesboro Fund Code: 1913	Requirements	,	
Provides a directed grant to the Town of Murfreesboro for its Main Street program.	Less: Receipts Net Appropriation FTE		\$
112 City of Newton Fund Code: 1913	Requirements States: Receipts	•	\$ - \$ -
Provides a directed grant to the City of Newton.	Net Appropriation \$		\$ -
113 Pamlico County Fund Code: 1913	Requirements Substituting Less: Receipts	,	\$ <u>-</u> \$ -
Provides a directed grant to Pamlico County for economic and community development and public safety.	Net Appropriation \$		\$ - -
114 Town of Pleasant Garden Fund Code: 1913	Requirements \$\foatset{4}\$ Less: Receipts \$\foatset{4}\$	·	\$ - \$ -
Provides a directed grant to the Town of Pleasant Garden.	Net Appropriation \$	50,000	\$ -
115 Prospera Fund Code: 1913	Requirements Less: Receipts		\$ 300,000NR \$ -
Provides a directed grant to Prospera, an economic development nonprofit organization.	Net Appropriation \$	- -	\$ 300,000
116 City of Roanoke Rapids Fund Code: 1913	Requirements \$\ \text{Less: Receipts \$\ \text{S}}	•	\$ - \$ -
Provides a directed grant to the City of Roanoke Rapids for downtown revitalization.	Net Appropriation \$	250,000	\$ -
117 Town of Scotland Neck Fund Code: 1913	Requirements Less: Receipts	•	\$ - \$ -
Provides a directed grant to the Town of Scotland Neck for downtown revitalization.	Net Appropriation \$		\$ -
118 Town of Sedalia Fund Code: 1913	Requirements States: Receipts	·	\$ - \$ -
Provides a directed grant to the Town of Sedalia.	Net Appropriation \$		\$ - -
119 Southwest Renewal Foundation Fund Code: 1913	Requirements States: Receipts	·	\$ - \$ -
Provides a directed grant to the Southwest Renewal Foundation for economic development projects.	Net Appropriation \$		\$ - -
120 Town of Stallings Fund Code: 1913	Requirements States: Receipts	•	\$ - \$ -
Provides a directed grant to the Town of Stallings for improvements including wayfinding signage and economic development.	Net Appropriation \$		\$ - -
121 Town of Summerfield Fund Code: 1913	Requirements \$\frac{4}{5}\$ Less: Receipts \$\frac{4}{5}\$	•	
Provides a directed grant to the Town of Summerfield.	Less: Receipts Net Appropriation \$ FTE		\$ <u>-</u> \$

Conference Report on the Base, Capital and Expansion Budget		FY 2021-22	<u>F`</u>	Y 2022-23
122 Town of Walkertown Fund Code: 1913	Requirements \$ Less: Receipts \$,	R \$	- -
Provides a directed grant to the Town of Walkertown for economic development.	Net Appropriation \$	250,000	\$	-
123 Town of Weldon Fund Code: 1913 Provides a directed grant to the Town of Weldon for downtown revitalization.	Requirements \$ Less: Receipts \$ Net Appropriation \$ FTE	· <u>-</u>	R \$ \$_ \$	- - - -
124 Town of Whitsett Fund Code: 1913 Provides a directed grant to the Town of Whitsett.	Requirements \$ Less: Receipts \$ Net Appropriation \$ FTE	· <u>-</u>	R \$ 	- - - -
Directed Grants Revised Budget	Requirements \$ Less: Receipts \$	120,461,927	\$ \$	800,000
	Net Appropriation \$ FTE	13,382,000	\$	800,000
Total Legislative Changes	Requirements \$ Less: Receipts \$			4,050,000
	Net Appropriation \$	18,132,000	\$	4,050,000
	Recurring \$ Nonrecurring \$	16,632,000	\$	1,500,000 2,550,000
	Net Appropriation \$ ====================================	18,132,000	\$	4,050,000
Revised Budget Revised Requirements Revised Receipts Revised Net Appropriation Revised FTE	\$ \$ \$	134,671,927	\$	20,205,810 - 20,205,810

Commerce - Economic Development Budget Code 14602

	General	Fund	Budo	aet
--	---------	------	------	-----

	FY 2021-22	FY 2022-23
Base Budget		
Requirements	\$150,295,700	\$150,295,700
Receipts	\$120,000	\$120,000
Net Appropriation	\$150,175,700	\$150,175,700
Legislative Changes		
Requirements	\$141,794,680	\$12,722,536
Receipts	\$121,900,000	-
Net Appropriation	\$19,894,680	\$12,722,536
Revised Budget		
Requirements	\$292,090,380	\$163,018,236
Receipts	\$122,020,000	\$120,000
Net Appropriation	\$170,070,380	\$162,898,236

General Fund FTE

Base Budget	-	-
Legislative Changes	-	-
Revised Budget	-	_

Summary of General Fund Appropriations Fiscal Year 2021-22 2021 Legislative Session

Comn	nerce - Economic Development									
Budge	et Code 14602		Base Budget		<u>Le</u>	gislative Change	<u>s</u>	J	Revised Budget	
Fund				Net			Net			
Code	Fund Name	Requirements	Receipts	Appropriation	Requirements	Receipts	Appropriation	Requirements	Receipts	Appropriation
1114	Economic Development Partnership	18,955,966	120,000	18,835,966	1,174,960	-	1,174,960	20,130,926	120,000	20,010,926
1914	Commerce Economic Development	131,339,734	-	131,339,734	33,119,720	14,400,000	18,719,720	164,459,454	14,400,000	150,059,454
xxxx	State Fiscal Recovery Fund	-		-	107,500,000	107,500,000	_	107,500,000	107,500,000	-
Total		\$150,295,700	\$120,000	\$150,175,700	\$141,794,680	\$121,900,000	\$19,894,680	\$292,090,380	\$122,020,000	\$170,070,380

Commerce - Economic Development D 41

Summary of General Fund Appropriations Fiscal Year 2022-23 2021 Legislative Session

Comn	nerce - Economic Development									
Budge	et Code 14602		Base Budget		<u>Le</u>	gislative Change	<u>es</u>		Revised Budget	
Fund				Net	let Net				Net	
Code	Fund Name	Requirements	Receipts	Appropriation	Requirements	Receipts	Appropriation	Requirements	Receipts	Appropriation
1114	Economic Development Partnership	18,955,966	120,000	18,835,966	1,124,960	-	1,124,960	20,080,926	120,000	19,960,926
1914	Commerce Economic Development	131,339,734	=	131,339,734	11,597,576	-	11,597,576	142,937,310	-	142,937,310
xxxx	State Fiscal Recovery Fund	-	-	-	-	-	-	-	-	-
Total		\$150,295,700	\$120,000	\$150,175,700	\$12,722,536		- \$12,722,536	\$163,018,236	\$120,000	\$162,898,236

Commerce - Economic Development D 42

Summary of General Fund Total Requirements FTE Fiscal Year 2021-22 2021 Legislative Session

Comme	erce - Economic Development				
Budget	Code 14602	Base	Legislative	<u>Changes</u>	Revised
Fund Code	Fund Name	Total Requirements	Net Appropriation	Receipts	Total Requirements
1114	Economic Development Partnership	-	-	-	-
1914	Commerce Economic Development	-	-	-	-
XXXX	State Fiscal Recovery Fund	-	-	-	-
Total F	TE	-	-	-	-

Summary of General Fund Total Requirements FTE Fiscal Year 2022-23 2021 Legislative Session

Comme	erce - Economic Development				
Budget	Code 14602	<u>Base</u>	Legislative	<u>Changes</u>	Revised
Fund Code	Fund Name	Total Requirements	Net Appropriation	Receipts	Total Requirements
1114	Economic Development Partnership	-	-	-	
1914	Commerce Economic Development	-	-	-	
XXXX	State Fiscal Recovery Fund	-	-	-	
Total F	TE		-	-	

14602-Commerce - Economic Development

Recommended Base Budget		FY 2021-22	<u>F</u>	Y 2022-23
Requirements	\$	150,295,700	\$	150,295,700
Less: Receipts	\$	120,000	\$	120,000
Net Appropriation	\$	150,175,700	\$ <u> </u>	150,175,700
FTE		-		-
Legislative Changes				
State Fiscal Recovery Fund	Requirements \$	-	\$	-
Fund Code: xxxx	Less: Receipts \$	-	\$	
	Net Appropriation \$	-	\$	-
	FTE	-		-
125 Travel and Tourism Marketing	Requirements \$	30,000,000 N	₹\$	-
Fund Code: xxxx	Less: Receipts \$			-
Provides funds to the Department of Commerce for its contract with the Economic Development Partnership of NC	Net Appropriation \$		\$	-
(EDPNC) for travel and tourism marketing.	FTE	-		-
126 Business Marketing	Requirements \$	30,000,000 N	₹ \$	-
Fund Code: xxxx	Less: Receipts \$	30,000,000 N	₹\$_	
Provides funds to the Department of Commerce for its contract with EDPNC for business marketing.	Net Appropriation \$	-	\$	-
	FTE	-		-
127 Rural Tourism Recovery	Requirements \$	1,500,000 N	₹\$	_
Fund Code: xxxx	Less: Receipts \$, ,		-
Provides funds to the Department of Commerce for its contract with EDPNC for rural tourism recovery.	Net Appropriation \$		\$	-
contract with EDI No for fural tourism recovery.	FTE	-		-
128 Motorsports	Requirements \$	46,000,000 N	₹ \$	-
Fund Code: xxxx	Less: Receipts \$	46,000,000 N	₹\$_	-
Provides funds for infrastructure needs at various speedways across the State, as well as grants for local governments to	Net Appropriation \$		\$	-
increase opportunities for events at motorsport venues.	FTE	-		-
State Fiscal Recovery Fund Revised Budget	Requirements \$	107,500,000	\$	-
	Less: Receipts \$	107,500,000	\$	_
	Net Appropriation \$	0	\$	-
	FTE	-		-
Economic Development Partnership NC	Requirements \$	18,955,966	\$	18,955,966
Fund Code: 1114	Less: Receipts \$		\$	120,000
	Net Appropriation \$	18,835,966	\$	18,835,966
	FTE	-		-
129 Economic Development Partnership of NC Fund Code: 1114	Requirements \$ Less: Receipts \$		\$ \$	1,000,000 F
Provides funds to the Department of Commerce for its contract with the EDPNC.	Net Appropriation \$		\$	1,000,000

Conference Report on the Base, Capital and Expansion Budget		FY 2021-22	<u>FY</u>	2022-23
130 Business Link (BLNC) Fund Code: 1114	Requirements \$ Less: Receipts \$	124,960 R	\$ \$	124,960R
Provides funds to the Department of Commerce for its contract with EDPNC for 2.0 new business counselors on the BLNC team.	Net Appropriation \$	124,960	\$	124,960
131 Eastern NC Marketing Fund Code: 1114	Requirements \$ Less: Receipts \$	50,000 N	IR \$	-
Provides funds to the Department of Commerce for its contract with EDPNC for the marketing and branding of Eastern North Carolina.	Net Appropriation \$	50,000	\$	-
Economic Development Partnership NC Revised Budget	Requirements \$ Less: Receipts \$		\$ \$	20,080,926 120,000
	Net Appropriation \$	20,010,926	\$	19,960,926
	FTE	-		-
Economic Development Grants Fund Code: 1914	Requirements \$ Less: Receipts \$		\$ \$	131,339,734
	Net Appropriation \$	131,339,734	\$	131,339,734
	FTE	-		=
132 State Rural Grants Fund Code: 1914	Requirements \$ Less: Receipts \$	3,469,720N	IR \$	4,597,576NR -
Provides funds for Rural Building Reuse, Infrastructure, and Demolition grant programs through the Rural Infrastructure Authority. The revised net appropriation for this program is \$15.6 million in FY 2021-22 and \$16.7 million in FY 2022-23.	Net Appropriation \$ FTE	3,469,720	\$	4,597,576
133 One North Carolina Small Business Program Fund Code: 1914	Requirements \$	2,000,000 R 3,000,000 N		2,000,000R
Provides funds for matching and incentive grant programs to help NC small businesses obtain and leverage competitive funding from the federal Small Business Innovative Research (SBIR) and Small Business Technology Transfer (STTR) programs. The revised net appropriation for this program is \$5 million in FY 2021-22 and \$2 million in FY 2022-23.	Less: Receipts \$ Net Appropriation \$ FTE		\$_ \$	2,000,000
134 E-Sports Industry Grant Fund Fund Code: 1914	Requirements \$ Less: Receipts \$	5,000,000R	\$ \$	5,000,000R
Provides funds for grants to encourage e-sports events to be held in the State.	Net Appropriation \$	5,000,000	\$	5,000,000
135 Job Development Investment Grant (JDIG) Fund Code: 1914	Requirements \$ Less: Receipts \$	(15,000,000)N	IR \$	(15,000,000)NR
Reduces the recurring appropriation for the JDIG Special Fund by a nonrecurring amount. The revised net General Fund appropriation for JDIG is \$56.7 million in each year of the biennium.	Net Appropriation \$	(15,000,000)	\$	(15,000,000)
136 Department of Transportation Fund Code: 1914	Requirements \$ Less: Receipts \$		IR \$	15,000,000NR
Transfers funds to the Department of Transportation (DOT) for an interchange project in Buncombe County related to economic development.	Net Appropriation \$		\$	15,000,000
137 AeroX Fund Code: 1914	Requirements \$ Less: Receipts \$	5,000,000 N	IR \$	-
Transfers funds to DOT for the Division of Aviation for a directed grant to AeroX for the development of an urban advanced air mobility system.	Net Appropriation \$	5,000,000	\$	- -

Conference Report on the Base, Capital and Expansion Budget		FY 2021-22	<u>FY</u>	<u>/ 2022-23</u>
138 Site Infrastructure Development Fund Fund Code: 1914		\$ 14,400,000 N \$ 14,400,000 N		-
Budgets the transfer of funds from the Job Development Investment Grant (JDIG) cash balance to the Site Infrastructure Development Fund for the grant agreement with the United States Golf Association.	Net Appropriation		\$	-
139 Town of Weldon Fund Code: 1914	- 1	\$ 250,000 N	√R \$	-
Provides a directed grant to the Town of Weldon for the Big Rock economic development project.	Less: Receipts Net Appropriation FTE	·	\$_ \$	<u>-</u> - -
Economic Development Grants Revised Budget		\$ 164,459,454 \$ 14,400,000	\$ \$	142,937,310
	Net Appropriation	\$ 150,059,454	\$	142,937,310
	FTE	-		
Total Legislative Changes				
Total Legislative Changes	- 1	\$ 141,794,680 \$ 121,900,000		12,722,536
Total Legislative Changes	•	\$ 121,900,000	\$	12,722,536 - 12,722,536
Total Legislative Changes	Less: Receipts	\$ 121,900,000	\$	<u>-</u>
Total Legislative Changes	Less: Receipts Net Appropriation FTE Recurring	\$ 121,900,000	\$	<u>-</u>
Total Legislative Changes	Less: Receipts Net Appropriation FTE Recurring	\$ 121,900,000 \$ 19,894,680 \$ 8,124,960 \$ 11,769,720	\$ \$ \$ \$	12,722,536
Total Legislative Changes	Less: Receipts Net Appropriation FTE Recurring Nonrecurring	\$ 121,900,000 \$ 19,894,680 \$ 8,124,960 \$ 11,769,720	\$ \$ \$ \$	12,722,536 - 8,124,960 4,597,576
Revised Budget	Less: Receipts Net Appropriation FTE Recurring Nonrecurring Net Appropriation FTE	\$ 121,900,000 \$ 19,894,680 \$ 8,124,960 \$ 11,769,720 \$ 19,894,680	\$ \$ \$ \$	12,722,536 - 8,124,960 4,597,576 12,722,536
Revised Budget Revised Requirements	Less: Receipts Net Appropriation FTE Recurring Nonrecurring Net Appropriation FTE	\$ 121,900,000 \$ 19,894,680 \$ 8,124,960 \$ 11,769,720 \$ 19,894,680 	\$ \$ \$ \$ \$	12,722,536 8,124,960 4,597,576 12,722,536
Revised Budget	Less: Receipts Net Appropriation FTE Recurring Nonrecurring Net Appropriation FTE	\$ 121,900,000 \$ 19,894,680 \$ 8,124,960 \$ 11,769,720 \$ 19,894,680	\$ \$ \$ \$ \$	12,722,536 - 8,124,960 4,597,576 12,722,536

24609-Commerce - Special - General Fund

			FY 2021-22		FY 2022-23
Recommended Base Budget					
Requirements		\$	149,069,571	\$	149,069,571
Receipts		\$_	149,069,571	\$_	149,069,571
Net Appropriation from (Increase to) Fund Balance		\$_		\$	
FTE			3.250		3.250
Legislative Changes					
Economic Development Special Funds Fund Code: 2539, 2560, 2562, 2565, 2568, 2586, 2587, 2590					
140 Job Development Investment Grant (JDIG)	Requirements	\$	-	\$	-
Fund Code: 2565	Less: Receipts	\$	(15,000,000)N	R \$	(15,000,000)N
Budgets the reduction in receipts for the JDIG Special	Net Change	\$	15,000,000	\$	15,000,000
Revenue Fund.	FTE		-		-
141 JDIG Transfer to Site Infrastructure Development Fund	Requirements	\$	14,400,000N	R \$	-
Fund Code: 2565	Less: Receipts	\$	-	\$	_
Transfers funds from the cash balance in the JDIG Special	Net Change	\$	14,400,000	\$	_
Revenue Fund to the Site Infrastructure Development Fund (14602-1914).	FTE		-		-
Total Legislative Changes					
	Requirements	\$	14,400,000	\$	-
	Less: Receipts	\$	(15,000,000)	\$	(15,000,000)
	Net Change	\$	29,400,000	\$	15,000,000
	FTE		-		-
Revised Budget					
Revised Requirements		\$	163,469,571		149,069,571
Revised Receipts		\$	134,069,571	_	134,069,571
Revised Net Appropriation from (Increase to) Fund Balance		\$	29,400,000	\$	15,000,000
Revised FTE			3.250		3.250
Fund Balance Availability Statement					
Estimated Beginning Fund Balance		_	186,956,044		157,556,044
Less: Net Appropriation from (Increase to) Fund Balance		\$	29,400,000	_	15,000,000
Estimated Year-End Fund Balance		\$	157,556,044	\$	142,556,044

Environmental Quality Budget Code 14300

Gene	ral Fund Budge	
	FY 2021-22	FY 2022-23
Base Budget		
Requirements	\$255,006,113	\$255,007,643
Receipts	\$167,811,600	\$167,819,309
Net Appropriation	\$87,194,513	\$87,188,334
Legislative Changes		
Requirements	\$1,719,196,499	\$15,194,167
Receipts	\$1,699,498,714	\$322,036
Net Appropriation	\$19,697,785	\$14,872,131
Revised Budget		
Requirements	\$1,974,202,612	\$270,201,810
Receipts	\$1,867,310,314	\$168,141,345
Net Appropriation	\$106,892,298	\$102,060,465
Ger	eral Fund FTE	
Base Budget	1,097.871	1,097.871
Legislative Changes	24.000	24.000
Revised Budget	1,121.871	1,121.871

Summary of General Fund Appropriations Fiscal Year 2021-22 2021 Legislative Session

Environmental Quality									
Budget Code 14300		Base Budget		<u>Le</u>	gislative Change	<u>s</u>		Revised Budget	
Fund			Net			Net			Net
Code Fund Name	Requirements	Receipts	Appropriation	Requirements	Receipts	Appropriation	Requirements	Receipts	Appropriation
1130 Regional Field Offices Support Services	3,564,435	1,194,567	2,369,868	-	-	-	3,564,435	1,194,567	2,369,868
1140 Administrative Services	12,335,518	3,322,424	9,013,094	6,340,938	-	6,340,938	18,676,456	3,322,424	15,354,032
1315 Marine Fisheries (DMF) - Administration	3,338,294	613,392	2,724,902	-	-	-	3,338,294	613,392	2,724,902
1320 DMF - Research and Management	13,133,800	4,286,822	8,846,978	2,550,000	-	2,550,000	15,683,800	4,286,822	11,396,978
1325 DMF - Law Enforcement	8,224,771	3,746,942	4,477,829	794,231	(129,414)	923,645	9,019,002	3,617,528	5,401,474
1460 Water Infrastructure (DWI)	107,042,069	83,277,237	23,764,832	1,400,000	1,400,000	-	108,442,069	84,677,237	23,764,832
1490 Water Supply Protection	5,780,276	5,683,526	96,750	296,731	-	296,731	6,077,007	5,683,526	393,481
1495 Shellfish Sanitation	2,372,747	302,910	2,069,837	29,045	-	29,045	2,401,792	302,910	2,098,882
1610 Natural Resource Planning and Const.	1,118,805	854,664	264,141	-	-	-	1,118,805	854,664	264,141
1615 Environ. Assist. and Cust. Serv. (DEACS)	2,612,660	80,700	2,531,960	1,100,000	-	1,100,000	3,712,660	80,700	3,631,960
1620 DWR - Water Planning	6,031,116	2,276,157	3,754,959	-	-	-	6,031,116	2,276,157	3,754,959
1625 Coastal Management	9,372,127	7,927,285	1,444,842	1,730,091	1,550,000	180,091	11,102,218	9,477,285	1,624,933
1635 DWR - Lab Services/Water Sciences	2,959,102	748,774	2,210,328	_	-	-	2,959,102	748,774	2,210,328
1660 DWR - Groundwater Protection	1,416,736	1,416,736	-	_	-	-	1,416,736	1,416,736	-
1665 Underground Storage Tanks (UST)	5,050,013	5,050,013	-	-	-	-	5,050,013	5,050,013	-
1671 UST - Compliance, Inspection, and Permit.	5,886,361	4,649,943	1,236,418	435,858	250,997	184,861	6,322,219	4,900,940	1,421,279
1690 DWR - Control	18,555,386	10,662,127	7,893,259	687,275	-	687,275	19,242,661	10,662,127	8,580,534
1695 DWR - Permit Fee	4,501,145	4,501,145	-	-	-	-	4,501,145	4,501,145	-
1705 DWR - Albemarle/Pamlico Sounds	1,344,991	1,344,991	-	_	-	-	1,344,991	1,344,991	-
1710 DWR - EPA Grant	545,868	545,868	-	_	-	-	545,868	545,868	-
1720 DWR - Non-Point Source	5,329,725	5,329,725	-	_	-	-	5,329,725	5,329,725	-
1725 Wetlands - Program Development	504,310	504,310	-	_	-	-	504,310	504,310	-
1730 DEMLR - Administration	267,046	-	267,046	-	-	-	267,046	-	267,046
1735 DEMLR - Geological Survey	1,674,047	327,643	1,346,404	369,721	-	369,721	2,043,768	327,643	1,716,125
1740 DEMLR - Land Quality	5,538,727	1,622,241	3,916,486	4,453,821	4,000,000	453,821	9,992,548	5,622,241	4,370,307
1749 Energy Office	897,957	-	897,957	(400,000)	-	(400,000)	497,957	_	497,957
1760 Waste Management	13,080,418	9,589,152	3,491,266	1,938,651	-	1,938,651	15,019,069	9,589,152	5,429,917
1770 Air Quality Control	4,641,294	4,641,294	-	-	-	-	4,641,294	4,641,294	-
1910 Reserves and Transfers	4,575,357		4,575,357	1,510,000	-	1,510,000	6,085,357	-	6,085,357
1940 Federal - Special - Indirect	3,311,012	3,311,012	-	-	-	-	3,311,012	3,311,012	-

Summary of General Fund Appropriations Fiscal Year 2021-22 2021 Legislative Session

Enviro	onmental Quality									
Budge	et Code 14300		Base Budget		<u>Le</u>	gislative Change	<u>s</u>		Revised Budget	
Fund				Net			Net			Net
Code	Fund Name	Requirements	Receipts	Appropriation	Requirements	Receipts	Appropriation	Requirements	Receipts	Appropriation
XXXX	State Fiscal Recovery Fund	-	-	-	1,692,427,131	1,692,427,131	-	1,692,427,131	1,692,427,131	-
Reser	ve for Salaries and Benefits									
N/A	Compensation Increase Reserve	-	-	-	1,017,838	-	1,017,838	1,017,838	-	1,017,838
N/A	Unfunded Liability Solvency Reserve	-	-	-	-	-	-	-	-	-
N/A	State Retirement Contributions	-	-	-	379,836	-	379,836	379,836	-	379,836
N/A	State Health Plan	-	-	-	364,243	-	364,243	364,243	-	364,243
Depar	rtmentwide									
N/A	Reserve for Permitting	-	-	-	2,500,000	-	2,500,000	2,500,000	-	2,500,000
N/A	Operating Increases	-	-	-	881,994	-	881,994	881,994	-	881,994
N/A	Motor Fleet	-	-	-	145,635	-	145,635	145,635	-	145,635
N/A	Information Technology Rates	-	-	-	(116,509)	-	(116,509)	(116,509)	-	(116,509)
N/A	Base Budget Correction	-	-	-	(1,640,031)	-	(1,640,031)	(1,640,031)	-	(1,640,031)
Total		\$255,006,113	\$167,811,600	\$87,194,513	\$1,719,196,499	\$1,699,498,714	\$19,697,785	\$1,974,202,612	\$1,867,310,314	\$106,892,298

Summary of General Fund Appropriations Fiscal Year 2022-23 2021 Legislative Session

Enviro	onmental Quality									
Budge	et Code 14300		Base Budget		Le	gislative Change	<u>s</u>		Revised Budget	
Fund				Net			Net			Net
Code	Fund Name	Requirements	Receipts	Appropriation	Requirements	Receipts	Appropriation	Requirements	Receipts	Appropriation
1130	Regional Field Offices Support Services	3,564,435	1,194,567	2,369,868	-	-	-	3,564,435	1,194,567	2,369,868
1140	Administrative Services	12,335,518	3,322,424	9,013,094	5,652,932	-	5,652,932	17,988,450	3,322,424	14,666,026
1315	Marine Fisheries (DMF) - Administration	3,338,697	613,392	2,725,305	-	-	-	3,338,697	613,392	2,725,305
1320	DMF - Research and Management	13,138,379	4,287,941	8,850,438	900,000	-	900,000	14,038,379	4,287,941	9,750,438
1325	DMF - Law Enforcement	8,186,985	3,747,848	4,439,137	502,431	(129,414)	631,845	8,689,416	3,618,434	5,070,982
1460	Water Infrastructure (DWI)	107,042,069	83,277,237	23,764,832	-	-	-	107,042,069	83,277,237	23,764,832
1490	Water Supply Protection	5,780,276	5,683,526	96,750	296,731	-	296,731	6,077,007	5,683,526	393,481
1495	Shellfish Sanitation	2,374,157	303,352	2,070,805	29,045	-	29,045	2,403,202	303,352	2,099,850
1610	Natural Resource Planning and Const.	1,118,805	854,664	264,141	-	-	-	1,118,805	854,664	264,141
1615	Environ. Assist. and Cust. Serv. (DEACS)	2,612,660	80,700	2,531,960	1,100,000	-	1,100,000	3,712,660	80,700	3,631,960
1620	DWR - Water Planning	6,031,116	2,276,157	3,754,959	-	-	-	6,031,116	2,276,157	3,754,959
1625	Coastal Management	9,373,845	7,929,003	1,444,842	280,091	100,000	180,091	9,653,936	8,029,003	1,624,933
1635	DWR - Lab Services/Water Sciences	2,959,102	748,774	2,210,328	-	-	-	2,959,102	748,774	2,210,328
1660	DWR - Groundwater Protection	1,416,736	1,416,736	-	-	-	-	1,416,736	1,416,736	-
1665	Underground Storage Tanks (UST)	5,052,145	5,052,145	-	-	-	-	5,052,145	5,052,145	-
1671	UST - Compliance, Inspection, and Permit.	5,891,336	4,649,943	1,241,393	435,858	250,997	184,861	6,327,194	4,900,940	1,426,254
1690	DWR - Control	18,568,534	10,662,127	7,906,407	687,275	-	687,275	19,255,809	10,662,127	8,593,682
1695	DWR - Permit Fee	4,501,145	4,501,145	-	-	-	-	4,501,145	4,501,145	-
1705	DWR - Albemarle/Pamlico Sounds	1,345,608	1,345,608	-	-	-	-	1,345,608	1,345,608	-
1710	DWR - EPA Grant	545,868	545,868	-	-	-	-	545,868	545,868	-
1720	DWR - Non-Point Source	5,329,725	5,329,725	-	-	-	-	5,329,725	5,329,725	-
1725	Wetlands - Program Development	504,310	504,310	-	-	-	-	504,310	504,310	-
1730	DEMLR - Administration	267,046	-	267,046	-	-	-	267,046	-	267,046
1735	DEMLR - Geological Survey	1,674,260	327,643	1,346,617	369,721	-	369,721	2,043,981	327,643	1,716,338
1740	DEMLR - Land Quality	5,546,700	1,622,241	3,924,459	453,821	-	453,821	6,000,521	1,622,241	4,378,280
1749	Energy Office	897,957	-	897,957	(400,000)	-	(400,000)	497,957	-	497,957
1760	Waste Management	13,082,566	9,589,927	3,492,639	1,718,651	-	1,718,651	14,801,217	9,589,927	5,211,290
1770	Air Quality Control	4,641,294	4,641,294	-	-	-	-	4,641,294	4,641,294	-
1910	Reserves and Transfers	4,575,357	-	4,575,357	(1,990,000)	-	(1,990,000)	2,585,357	-	2,585,357
1940	Federal - Special - Indirect	3,311,012	3,311,012	-		-	-	3,311,012	3,311,012	-

Summary of General Fund Appropriations Fiscal Year 2022-23 2021 Legislative Session

Envir	onmental Quality									
Budg	et Code 14300		Base Budget		<u>Le</u>	gislative Change:	<u>s</u>		Revised Budget	
Fund Code		Requirements	Receipts	Net Appropriation	Requirements	Receipts	Net Appropriation	Requirements	Receipts	Net Appropriation
	State Fiscal Recovery Fund	-	-	-	-	-	-	-	-	-
Reser	rve for Salaries and Benefits									
N/A	Compensation Increase Reserve	-	-	-	2,035,676	-	2,035,676	2,035,676	-	2,035,676
N/A	Unfunded Liability Solvency Reserve	-	-	-	100,453	100,453	-	100,453	100,453	-
N/A	State Retirement Contributions	-	-	-	687,472	-	687,472	687,472	-	687,472
N/A	State Health Plan	-	-	-	562,921	-	562,921	562,921	-	562,921
Depai	rtmentwide									
N/A	Reserve for Permitting	-	-	-	2,500,000	-	2,500,000	2,500,000	-	2,500,000
N/A	Operating Increases	-	-	-	881,994	-	881,994	881,994	-	881,994
N/A	Motor Fleet	-	-	-	145,635	-	145,635	145,635	-	145,635
N/A	Information Technology Rates	-	-	-	(116,509)	-	(116,509)	(116,509)	-	(116,509)
N/A	Base Budget Correction	-	-	-	(1,640,031)	-	(1,640,031)	(1,640,031)	-	(1,640,031)
Total		\$255,007,643	\$167,819,309	\$87,188,334	\$15,194,167	\$322,036	\$14,872,131	\$270,201,810	\$168,141,345	\$102,060,465

Summary of General Fund Total Requirements FTE Fiscal Year 2021-22 2021 Legislative Session

Enviror	nmental Quality				
Budget	Code 14300	Base	Legislative	Changes	Revised
Fund Code	Fund Name	Total Requirements	Net Appropriation	Receipts	Total Requirements
1130	Regional Field Offices Support Services	31.000	-	-	31.000
1140	Administrative Services	76.218	-	-	76.218
1315	Marine Fisheries (DMF) - Administration	26.390	-	-	26.390
1320	DMF - Research and Management	115.911	2.000	-	117.911
1325	DMF - Law Enforcement	78.284	3.000	(3.000)	78.284
1460	Water Infrastructure (DWI)	7.000	-	-	7.000
1490	Water Supply Protection	49.500	2.000	-	51.500
1495	Shellfish Sanitation	25.000	-	-	25.000
1610	Natural Resource Planning and Const.	8.000	-	-	8.000
1615	Environ. Assist. and Cust. Serv. (DEACS)	25.700	-	-	25.700
1620	DWR - Water Planning	31.686	-	-	31.686
1625	Coastal Management	50.075	2.000	1.000	53.075
1635	DWR - Lab Services/Water Sciences	31.500	-	-	31.500
1660	DWR - Groundwater Protection	13.930	-	=	13.930
1665	Underground Storage Tanks (UST)	29.550	-	-	29.550
1671	UST - Compliance, Inspection, and Permit.	60.100	2.000	-	62.100
1690	DWR - Control	157.013	5.000	-	162.013
1695	DWR - Permit Fee	49.218	-	-	49.218
1705	DWR - Albemarle/Pamlico Sounds	13.000	-	-	13.000
1710	DWR - EPA Grant	1.000	-	-	1.000
1720	DWR - Non-Point Source	18.500	-	-	18.500
1725	Wetlands - Program Development	0.625	-	-	0.625
1730	DEMLR - Administration	2.241	-	=	2.241
1735	DEMLR - Geological Survey	13.050	4.000	-	17.050
1740	DEMLR - Land Quality	46.512	4.000	=	50.512
1749	Energy Office	4.408	-	=	4.408
1760	Waste Management	107.770	2.000	-	109.770
1770	Air Quality Control	24.690	-	-	24.690
1910	Reserves and Transfers	-	_	-	,
1940	Federal - Special - Indirect	-	_	-	,
xxxx	State Fiscal Recovery Fund	-	-	-	
Total F	TE	1,097.871	26.000	(2.000)	1,121.871

Summary of General Fund Total Requirements FTE Fiscal Year 2022-23 2021 Legislative Session

Enviror	nmental Quality				
Budget	Code 14300	Base	Legislative	Changes	Revised
Fund Code	Fund Name	Total Requirements	Net Appropriation	Receipts	Total Requirements
1130	Regional Field Offices Support Services	31.000	-	-	31.000
1140	Administrative Services	76.218	-	-	76.218
1315	Marine Fisheries (DMF) - Administration	26.390	-	-	26.390
1320	DMF - Research and Management	115.911	2.000	-	117.911
1325	DMF - Law Enforcement	78.284	3.000	(3.000)	78.284
1460	Water Infrastructure (DWI)	7.000	-	-	7.000
1490	Water Supply Protection	49.500	2.000	-	51.500
1495	Shellfish Sanitation	25.000	-	-	25.000
1610	Natural Resource Planning and Const.	8.000	-	-	8.000
1615	Environ. Assist. and Cust. Serv. (DEACS)	25.700	-	-	25.700
1620	DWR - Water Planning	31.686	-	-	31.686
1625	Coastal Management	50.075	2.000	1.000	53.075
1635	DWR - Lab Services/Water Sciences	31.500	-	-	31.500
1660	DWR - Groundwater Protection	13.930	-	=	13.930
1665	Underground Storage Tanks (UST)	29.550	-	-	29.550
1671	UST - Compliance, Inspection, and Permit.	60.100	2.000	-	62.100
1690	DWR - Control	157.013	5.000	-	162.013
1695	DWR - Permit Fee	49.218	-	-	49.218
1705	DWR - Albemarle/Pamlico Sounds	13.000	-	-	13.000
1710	DWR - EPA Grant	1.000	-	-	1.000
1720	DWR - Non-Point Source	18.500	-	-	18.500
1725	Wetlands - Program Development	0.625	-	-	0.625
1730	DEMLR - Administration	2.241	-	=	2.241
1735	DEMLR - Geological Survey	13.050	4.000	-	17.050
1740	DEMLR - Land Quality	46.512	4.000	=	50.512
1749	Energy Office	4.408	-	=	4.408
1760	Waste Management	107.770	2.000	-	109.770
1770	Air Quality Control	24.690	-	-	24.690
1910	Reserves and Transfers	-	_	-	,
1940	Federal - Special - Indirect	-	_	-	,
xxxx	State Fiscal Recovery Fund	-	-	-	
Total F	TE	1,097.871	26.000	(2.000)	1,121.871

14300-Environmental Quality

Recommended Base Budget			FY 2021-22	FY	2022-23
Requirements		\$	255,006,113 \$		255,007,643
Less: Receipts		\$	167,811,600 \$		167,819,309
Net Appropriation		\$	87,194,513 \$		87,188,334
FTE			1,097.871		1,097.871
Legislative Changes					
Reserve for Salaries and Benefits					_
142 Compensation Increase Reserve	Requirements	\$	1,017,838R	\$	2,035,676R
Provides funding for an across-the-board salary increase of	Less: Receipts	\$	· · ·	\$	-
2.5% effective July 1, 2021, and an additional across-the-board salary increase of 2.5% effective July 1, 2022.	Net Appropriation) \$	1,017,838	\$	2,035,676
143 State Retirement Contributions		¢	470 004 D	•	205 5225
Increases the State's contribution for members of the	Requirements	\$	178,931 R 200,905 NR	Þ	395,532R 291,940NI
Teachers' and State Employees' Retirement System (TSERS)	Less: Receipts	\$		\$	-
Teachers' and State Employees' Retirement System (TSERS) supported by the General Fund to fund the actuarially determined contribution and retiree medical premiums, and to provide one-time cost-of-living supplements to retirees of 2% in FY 2021-22 and 3% in FY 2022-23.	Net Appropriation FTE) \$	379,836 -	\$	687,472
144 State Health Plan	Requirements	\$	364,243R	\$	562,921R
Provides additional funding to continue health benefit	Less: Receipts	\$	· ·	\$	-
coverage for enrolled active employees supported by the General Fund for the 2021-23 fiscal biennium.	Net Appropriation	\$	364,243	\$	562,921
145 Unfunded Liability Solvency Reserve	Requirements	\$	_	\$	100,453NI
Allocates funds from the Unfunded Liability Solvency Reserve	Less: Receipts	\$		\$	100,453NI
to pay additional contributions to the Teachers' and State Employees' Retirement System and Retiree Health Benefit Fund.	Net Appropriation FTE	,	-	\$	- -
State Fiscal Recovery Fund Fund Code: xxxx	Requirements	\$	- \$		
Tana Godol AAAA	Less: Receipts	\$	- \$		
	Net Appropriation	1 \$	- \$		-
	FTE		-		-
146 State Fiscal Recovery Fund - Premium Pay Bonuses Fund Code: xxxx	Requirements	\$	2,427,131 NR	\$	-
Provides a \$1,000 bonus for full-time State employees and	Less: Receipts	\$_	2,427,131 NR	\$	_
local education employees, regardless of funding source. Also provides an additional \$500 bonus to employees in at least one of the following employee groups: 1) Employees with an annual salary of less than \$75,000, 2) Law enforcement officers, 3) Employees in the Department of Public Safety, Division of Adult Correction and Juvenile Justice, with job duties requiring frequent in-person contact, or 4) Employees of the Department of Health and Human Services in a position at a 24-hour residential or treatment facility.	Net Appropriation FTE	1 \$	-	\$	-

Conference Report on the Base, Capital and Expansion Budget		FY 2021-22	FY 2022-23
147 Viable Utility Reserve	Requirements \$	456,400,000NR	\$ -
Fund Code: xxxx	Less: Receipts \$	456,400,000NR	
Provides funds for the Viable Utility Reserve. These funds will be used to provide grants to water and sewer utilities that have been designated as distressed by the State Water Infrastructure Authority and the Local Government Commission.	Net Appropriation \$ FTE	- -	\$ -
148 State Drinking Water/Wastewater Reserve Infrastructure	Requirements \$	1,049,975,000NR	¢
Grants	Less: Receipts \$	1,049,975,000NR	
Fund Code: xxxx	Net Appropriation \$	-	\$
Provides funds for the State Drinking Water/Wastewater Reserve. These funds will be used to provide infrastructure grants to water and sewer utilities throughout the State. Of these funds, \$317.5 million will be used to provide grants to utilities that are at-risk of becoming distressed according to criteria adopted by the State Water Infrastructure Authority.	FTE	-	-
149 State Drinking Water/Wastewater Reserve Asset	Requirements \$	80,000,000NR	\$ -
Inventory and Technical Assistance Grants Fund Code: xxxx	Less: Receipts \$	80,000,000NR	
Provides funds to the State Drinking Water/Wastewater	Net Appropriation \$	-	\$
Reserve for grants to water and sewer utilities. These funds may be used for asset inventories, merger feasibility studies, rate studies, and training.	FTE	-	-
150 Local Assistance for Stormwater Infrastructure	Requirements \$	103,625,000NR	\$ -
Investment (LASII) Fund Code: xxxx	Less: Receipts \$	103,625,000 NR	\$
Provides funds for a new program to provide grants to local governments for stormwater infrastructure. LASII funds may	Net Appropriation \$ FTE	-	\$ -
be used for projects that address stormwater quality or quantity.			
State Fiscal Recovery Fund Revised Budget	Requirements \$ Less: Receipts \$		
	Net Appropriation \$	0 \$	-
	FTE	-	-
Departmentwide			
151 Base Budget Correction	Requirements \$	(1,640,031)R	\$ (1,640,031)R
Eliminates increases included in the base budget for	Less: Receipts \$	· -	\$ -
information technology, utilities, postage, and motor fleet. Base budget increases for these purposes are not allowed by the State Budget Act (G.S. 143C-1-1(d)(1c)).	Net Appropriation \$ FTE	(1,640,031)	\$ (1,640,031) -
152 Motor Fleet	Poquiromente ¢	145 625 D	\$ 145,635R
Provides additional funds for motor fleet expenditures	Requirements \$ Less: Receipts \$	145,635R -	\$ 145,635R \$ -
throughout the Department.	Net Appropriation \$ FTE	145,635 -	\$ 145,635
153 Operating Increases	Requirements \$	881,994R	\$ 881,994R
Provides additional funds for information technology,	Less: Receipts \$	-	\$ -
telephone services, utilities, and postage throughout the Department.	Net Appropriation \$	881,994 -	\$ 881,994
Department.	FTE		
154 Information Technology Rates		(116 509) R	\$ (116 509\R
·	Requirements \$ Less: Receipts \$	(116,509)R	\$ (116,509)R \$ -

Conference Report on the Base, Capital and Expansion Budget			FY 2021-22	<u>FY</u>	2022-23
155 Reserve for Permitting Provides funds to support various permitting programs	Requirements	\$	2,500,000R	\$	2,500,000R
throughout the Department. Funds may be used to create new positions that are directly related to permit processing.	Less: Receipts Net Appropriation FTE	\$_ \$	2,500,000	\$ \$	2,500,000
Administrative Services	Requirements	\$, , ,	\$	16,765,335
Fund Code: 1140, 1610, 1940	Less: Receipts	\$		\$	7,488,100
	Net Appropriation	\$	9,277,235	\$	9,277,235
	FTE		84.218		84.218
156 Permit Transformation Manager Fund Code: 1140	Requirements Less: Receipts	\$ \$	142,932R	\$ \$	142,932R
Provides position and operating funds to support a manager at DIT for the permit transformation project.	Net Appropriation		142,932	\$	142,932
157 Permit Transformation Fund Code: 1140	Requirements Less: Receipts	\$ \$	5,510,000NR	₹ \$	5,510,000NF
Provides funds for the permit transformation project.	Net Appropriation FTE	· -	5,510,000	\$	5,510,000
158 Voice Over Internet Protocol (VoIP) Transition Equipment Fund Code: 1140	Requirements Less: Receipts	\$ \$	688,006NR	₹ \$	-
Provides funds for the equipment required to update the Department's VoIP service.	Net Appropriation	· -	688,006	\$	<u>-</u> - -
Administrative Services Revised Budget	Requirements Less: Receipts	\$ \$		\$ \$	22,418,267 7,488,100
	Net Appropriation	\$	15,618,173	\$	14,930,167
	FTE		84.218		84.218
Division of Environmental Assistance and Customer Service (DEACS)	Requirements Less: Receipts	\$ \$		\$ \$	6,177,095 1,275,267
Fund Code: 1130, 1615	Net Appropriation	\$		\$	4,901,828
	FTE		56.700		56.700
159 Waste Reduction Outreach Program Fund Code: 1615	Requirements Less: Receipts	\$ \$	1,100,000R	\$ \$	1,100,000R
Moves the recurring transfer for the Waste Reduction Outreach Program (64303-6760) from Reserves (1910) to DEACS (1615).	Net Appropriation FTE	· -	1,100,000	\$	1,100,000
Division of Environmental Assistance and Customer	Requirements	\$	7,277,095	\$	7,277,095
Service (DEACS) Revised Budget	Less: Receipts	\$	1,275,267	\$	1,275,267
	Net Appropriation	\$	6,001,828	\$	6,001,828
	FTE		56.700		56.700
Division of Marine Fisheries	Requirements	\$		\$	27,038,218
Fund Code: 1315-1320-1325-1495	Loon: Poppinto	\$	8,950,066	\$	8,952,533
Fund Code: 1315, 1320, 1325, 1495	Less: Receipts Net Appropriation	-		\$	18,085,685

Conference Report on the Base, Capital and Expansion Budget			FY 2021-22	FY	2022-23
160 Marine Patrol Positions Fund Code: 1325	Requirements	\$	-	\$	-
Shifts Marine Patrol positions to General Fund support. These	Less: Receipts	\$_	(190,038)R	\$ _	(190,038)R
positions are currently funded using commercial fishing license receipts, which have decreased over the past five years and are no longer sufficient to support these positions.	Net Appropriation FTE	, ֆ	190,038 -	\$	190,038 -
161 Marine Patrol Equipment Fund Code: 1325	Requirements Less: Receipts	\$ \$	291,800NR	\$	-
Provides funds to purchase new boat packages and trailers.	Net Appropriation FTE	٠.	291,800	\$_	<u>-</u> - -
162 Marine Patrol Salary Increases Fund Code: 1325	Requirements	\$	502,431R	\$	502,431R
Provides funds to bring Marine Patrol officers salaries in line with other law enforcement positions in the State.	Less: Receipts Net Appropriation FTE	\$ \$	60,624R 441,807	\$_ \$	60,624R 441,807
163 West Bay Replacement Fund Code: 1320	Requirements	\$	1,500,000NR		-
Provides funds to replace the West Bay cultch planting vessel.	Less: Receipts Net Appropriation FTE	\$ \$	1,500,000	\$ \$	-
164 Jean Preston Oyster Sanctuary Network Fund Code: 1320	Requirements	\$	750,000NR	\$	750,000NR
Provides additional funds for the Jean Preston Oyster Sanctuary Network. The revised net appropriation for oyster sanctuaries is \$1.35 million in each year of the biennium.	Less: Receipts Net Appropriation FTE	\$_ \$	750,000 -	\$_ \$	750,000 -
165 Shellfish Leasing Fund Code: 1320	Requirements	\$	150,000R 150,000NR	\$	150,000R
Provides position and operating costs to create 2.0 FTE to expand the Shellfish Lease program. The revised net appropriation for shellfish leasing is \$478,123 in FY 2021-22 and \$328,123 in FY 2022-23.	Less: Receipts Net Appropriation FTE	\$_ \$	300,000	\$ \$	150,000 2.000
166 Northern Shellfish Lab Fund Code: 1495	Requirements	\$	29,045R	\$	29,045R
Provides additional funds for lease costs for the Northern Shellfish Lab. The revised net appropriation for the Northern Shellfish Lab lease is \$53,045 in each year of the biennium.	Less: Receipts Net Appropriation FTE	\$ \$	29,045 -	\$_ \$	29,045 -
Division of Marine Fisheries Revised Budget	Requirements	\$	30,442,888		28,469,694
	Less: Receipts Net Appropriation	\$	8,820,652 \$ 21,622,236 \$		8,823,119 19,646,575
	FTE		247.585		247.585
Division of Coastal Management	Requirements	\$	9,372,127	5	9,373,845
Fund Code: 1625	Less: Receipts	\$	7,927,285	\$	7,929,003
	Net Appropriation	\$	1,444,842	\$	1,444,842
	FTE		50.075		50.075
167 Beach and Inlet Management Fund Code: 1625	Requirements	\$ \$	100,000R	\$ ¢	100,000R
Budgets receipts from the Shallow Draft Navigation Channel Dredging and Aquatic Weed special fund (24300-2182) for a position and operating costs for the administrative support of activities related to beach and inlet management.	Less: Receipts Net Appropriation FTE		100,000 R - 1.000	\$_ \$	100,000R - 1.000

Conference Report on the Base, Capital and Expansion Budget		FY 2021-22	<u>FY</u>	<u>′ 2022-23</u>
168 Resilience Coordinator Fund Code: 1625	•	\$ 98,518R \$ -	\$ \$	98,518R
Provides funds for a Community Planner II position to provide technical assistance with vulnerability assessments, mitigation planning, grants and contract administration, and public outreach and engagement.	Net Appropriation FTE	`	\$	98,518 1.000
169 Southern Sites Manager Fund Code: 1625	'	\$ 81,573R \$ -	\$ \$	81,573R -
Provides position and operating costs for a Southern Sites Manager to oversee the four southern coastal reserve sites - Bald Head Woods, Bird Island, Masonboro Island, and Zeke's Island.	Net Appropriation FTE	\$ 81,573 1.000	\$	81,573 1.000
170 Resilient Coastal Communities Fund Code: 1625	•	\$ 1,150,000N \$ 1,150,000N		-
Budgets receipts from the State Emergency Response and Disaster Relief Fund (SERDRF) for local coastal planning and management grants.	Net Appropriation		\$	
171 Coastal Resiliency Planners Fund Code: 1625	'	\$ 300,000 N \$ 300,000 N		-
Budgets receipts from the SERDRF for 2.0 time-limited coastal resiliency planner positions.	Net Appropriation		\$ \$	
Division of Coastal Management Revised Budget	•	\$ 11,102,218 \$ 9,477,285	\$ \$	9,653,936 8,029,003
	Net Appropriation	-, ,	\$	1,624,933
	FTE	53.075		53.075
Division of Water Infrastructure Fund Code: 1460	Less: Receipts	\$ 107,042,069 \$ 83,277,237	\$ \$	107,042,069 83,277,237
	Net Appropriation		\$	23,764,832
172 Federal Disaster Funds Match Fund Code: 1460 Budgets receipts from the SERDRF to match additional	•	7.000 \$ 1,400,000 N \$ 1,400,000 N \$ -		7.000
federal funds allocated from the Additional Supplemental Appropriations for Disaster Relief Act (ASADRA) for the Drinking Water State Revolving Fund. The Environmental Protection Agency is reallocating \$7 million to the State.	FTE	-		-
Division of Water Infrastructure Revised Budget	•	\$ 108,442,069	\$	107,042,069
	Less: Receipts Net Appropriation	\$ 84,677,237 \$ 23,764,832	\$ \$	83,277,237 23,764,832
	FTE	7.000		7.000
Division of Water Resources	Requirements	\$ 46,968,655	\$	46,982,420
Fund Code: 1490 1620 1635 1660 1690 1695 1705		\$ 33,013,359	\$	33,013,976
Fund Code: 1490, 1620, 1635, 1660, 1690, 1695, 1705, 1710, 1720, 1725	Less: Receipts Net Appropriation	· · · ·	\$	13,968,444

Conference Report on the Base, Capital and Expansion Budget		FY 2021-22	<u>FY 2</u>	022-23
173 Emerging Compounds Unit Fund Code: 1690	Requirements \$ Less: Receipts \$	487,275R	\$ \$	487,275R
Provides funds for 5.0 positions and operating costs to establish an Emerging Compounds Unit within the Division of Water Resources.	Net Appropriation \$	487,275 5.000	\$	487,275 5.000
174 Animal Feeding Operations Technical Assistance Fund Code: 1490	Requirements \$ Less: Receipts \$	196,731R	\$ \$	196,731R
Provides funds for 2.0 positions and operating costs to provide technical assistance to farmers holding animal feeding operation permits.	Net Appropriation \$	196,731 2.000	\$	196,731 2.000
175 Waste Detection Elimination (WaDE) Fund Code: 1690	Requirements \$	200,000NR		200,000NR
Provides funds for the Waste Detection Elimination Program to identify and remediate groundwater contamination caused by straight pipes and failing septic systems.	Less: Receipts \$_ Net Appropriation \$ FTE	200,000	\$ \$	200,000
176 Western NC Recreational Water Quality Fund Code: 1490	Requirements \$ Less: Receipts \$	100,000R	\$ \$	100,000R
Provides funds to start a recreational water quality program in the western part of the State.	Net Appropriation \$ FTE	100,000	\$	100,000
Division of Water Resources Revised Budget	Requirements \$ Less: Receipts \$	47,952,661 \$ 33,013,359 \$		47,966,426 33,013,976
	Net Appropriation \$	14,939,302 \$	3	14,952,450
	FTE	372.972		372.972
Division of Waste Management Fund Code: 1665, 1671, 1760	Requirements \$	24,016,792		24,026,047
			5	
	Requirements \$ Less: Receipts \$	24,016,792 \$ 19,289,108 \$	5	24,026,047 19,292,015
	Requirements \$ Less: Receipts \$ Net Appropriation \$ FTE Requirements \$	24,016,792 \$ 19,289,108 \$ 4,727,684 \$ 197.420 250,997 R	\$	24,026,047 19,292,015 4,734,032 197.420 250,997R
Fund Code: 1665, 1671, 1760 177 Leaking Underground Storage Tank Transfer	Requirements \$ Less: Receipts \$ Net Appropriation \$ FTE	24,016,792 \$ 19,289,108 \$ 4,727,684 \$ 197.420		24,026,047 19,292,015 4,734,032 197.420
Fund Code: 1665, 1671, 1760 177 Leaking Underground Storage Tank Transfer Fund Code: 1671 Increases the amount transferred from the Leaking Underground Storage Tank Fund (64305-6370) to support administrative costs for the program. The revised transfer is	Requirements \$ Less: Receipts \$ Net Appropriation \$ FTE Requirements \$ Less: Receipts \$ Net Appropriation \$ FTE Requirements \$ Requirements \$ Requirements \$ FTE	24,016,792 \$ 19,289,108 \$ 4,727,684 \$ 197.420 250,997 R	\$ \$ \$ \$ \$	24,026,047 19,292,015 4,734,032 197.420 250,997R
Fund Code: 1665, 1671, 1760 177 Leaking Underground Storage Tank Transfer Fund Code: 1671 Increases the amount transferred from the Leaking Underground Storage Tank Fund (64305-6370) to support administrative costs for the program. The revised transfer is \$4.9 million in both years of the biennium. 178 Leaking Underground Storage Tank Staff	Requirements \$ Less: Receipts \$ Net Appropriation \$ FTE Requirements \$ Less: Receipts \$ Net Appropriation \$ FTE	24,016,792 \$ 19,289,108 \$ 4,727,684 \$ 197.420 250,997 R 250,997 R	\$ \$ \$ \$	24,026,047 19,292,015 4,734,032 197.420 250,997 R 250,997 R
Fund Code: 1665, 1671, 1760 177 Leaking Underground Storage Tank Transfer Fund Code: 1671 Increases the amount transferred from the Leaking Underground Storage Tank Fund (64305-6370) to support administrative costs for the program. The revised transfer is \$4.9 million in both years of the biennium. 178 Leaking Underground Storage Tank Staff Fund Code: 1671 Provides position and operating costs for 2.0 hydrogeologist positions to expand the staff available to respond to and oversee cleanup of leaking underground storage tanks. The revised total FTE for this program is 91.650 in each year of the	Requirements \$ Less: Receipts \$ Net Appropriation \$ FTE Requirements \$ Less: Receipts \$ Net Appropriation \$ FTE Requirements \$ Less: Receipts \$ Net Appropriation \$ Net Appropriation \$	24,016,792 \$ 19,289,108 \$ 4,727,684 \$ 197.420 250,997 R 250,997 R 184,861 R - 184,861	\$ \$ \$ \$ \$ \$ \$ \$ \$ \$ \$	24,026,047 19,292,015 4,734,032 197.420 250,997 R 250,997 R - - - 184,861 R

Conference Report on the Base, Capital and Expansion Budget		FY 2021-22	FY 2022-23
180 Bernard Allen Drinking Water Fund Fund Code: 1760	Requirements \$	400,000 R 300,000 NR	\$ 400,000 R 300,000 NR
Moves the recurring transfer for the Bernard Allen Drinking	Less: Receipts \$	-	\$ -
Water Fund (24318-2054) from Reserves (1910) to the Division of Waste Management (1760), and provides a nonrecurring increase in both years. The revised net General Fund appropriation for the Bernard Allen Drinking Water Fund in each year of the biennium is \$700,000.	Net Appropriation \$ FTE	700,000	\$ 700,000
181 Inactive Hazardous Sites Cleanup Fund Code: 1760	Requirements \$ Less: Receipts \$	400,000R	\$ 400,000R \$ -
Moves the recurring transfer for the Inactive Hazardous Sites Cleanup Fund (64305-6372) from Reserves (1910) to the Division of Waste Management (1760).	Less: Receipts \$ Net Appropriation \$ FTE	400,000	\$ 400,000
182 Scrap Tire Fund Fund Code: 1760	Requirements \$ Less: Receipts \$	420,000 R	\$ 420,000R
Moves the recurring transfer for the Scrap Tire Fund (64305-6770) from Reserves (1910) to the Division of Waste Management (1760).	Net Appropriation \$	420,000	\$ 420,000
183 Texfi Site Cleanup Fund Code: 1760	Requirements \$	220,000 NR	
Provides a directed grant to the Fayetteville Public Works Commission to address contamination at the Texfi Industries site.	Less: Receipts \$ Net Appropriation \$ FTE	220,000	\$
Division of Waste Management Revised Budget	Requirements \$	26,391,301 \$	26,180,556
	Less: Receipts \$	19,540,105 \$	
	Net Appropriation \$	6,851,196 \$	6,637,544
	FTE	201.420	201.420
Division of Energy, Mineral, and Land Resources (DEMLR) Fund Code: 1730, 1735, 1740	Requirements \$ Less: Receipts \$	7,479,820 \$ 1,949,884 \$,,
	Net Appropriation \$	5,529,936 \$	
	FTE	61.803	61.803
184 Dam Safety Emergency Action Planning Staff Fund Code: 1740	Requirements \$ Less: Receipts \$	453,821 R	\$ 453,821R \$ -
Provides positions and operating costs for 4.0 positions to manage and conduct the annual reviews of the emergency action plans and associated dam safety inspections and to provide technical assistance for intermediate and high hazard dams as required by Part 5 of S.L. 2014-122, the Coal Ash Management Act of 2014.	Net Appropriation \$ FTE	453,821 4.000	\$ 453,821 4.000
185 Dam Safety Emergency Fund Fund Code: 1740	Requirements \$	4,000,000NR	\$ -
Budgets receipts from the SERDRF for the Dam Safety	Less: Receipts \$	4,000,000 NR	
Emergency Fund. These funds will be used to pay the costs associated with emergency repair or removal of dams.	Net Appropriation \$ FTE	-	\$ - -
186 Landslide Mapping Fund Code: 1735	Requirements \$ Less: Receipts \$	369,721 R	\$ 369,721R \$ -
Provides position and operating funds for 4.0 FTE to continue	Net Appropriation \$	369,721	\$ 369,721
the landslide mapping in NC's western counties.	FTE	4.000	4.000

Conference Report on the Base, Capital and Expansion Budget		FY 2021-22	FY	<u>2022-23</u>
Division of Energy, Mineral, and Land Resources (DEMLR) Revised Budget	Requirements Less: Receipts	,,-	\$ \$	8,311,548 1,949,884
	Net Appropriation \$	6,353,478	\$	6,361,664
	FTE	69.803		69.803
Energy Office Fund Code: 1749	Requirements Substituting Less: Receipts		\$ \$	897,957
	Net Appropriation \$	897,957	\$	897,957
	FTE	4.408		4.408
187 University Energy Centers Fund Code: 1749	Requirements Less: Receipts	, ,	\$ \$	(400,000) F
Eliminates a transfer to the universities for energy centers.	Net Appropriation \$	(400,000)	\$	(400,000)
Energy Office Revised Budget	Requirements States: Receipts	•	\$ \$	497,957
	Net Appropriation \$	497,957	\$	497,957
	FTE	4.408		4.408
Reserves and Transfers Fund Code: 1910	Requirements \$\text{Less: Receipts}\$		\$ \$	4,575,357
	Net Appropriation \$	4,575,357	\$	4,575,357
	FTE	-		-
188 Bernard Allen Drinking Water Fund Fund Code: 1910	Requirements Less: Receipts	, ,	\$ \$	(400,000) F
Moves the recurring transfer for the Bernard Allen Drinking Water Fund (24318-2054) from Reserves (1910) to the Division of Waste Management (1760).	Net Appropriation \$	(400,000)	\$	(400,000)
189 Inactive Hazardous Sites Cleanup Fund Code: 1910	Requirements Less: Receipts	,	\$ \$	(400,000) F
Moves the recurring transfer for the Inactive Hazardous Sites Cleanup Fund (64305-6372) from Reserves (1910) to the Division of Waste Management (1760).	Net Appropriation \$		\$	(400,000)
190 Scrap Tire Fund Fund Code: 1910	Requirements Less: Receipts	, ,	\$ \$	(420,000) F
Moves the recurring transfer for the Scrap Tire Fund (64305-6770) from Reserves (1910) to the Division of Waste Management (1760).	Net Appropriation \$	(420,000)	\$	(420,000)
191 Waste Reduction Outreach Program Fund Code: 1910	Requirements Less: Receipts	(, , , ,	\$ \$	(1,100,000) F
Moves the recurring transfer for the Waste Reduction Outreach Program (64303-6760) from Reserves (1910) to DEACS (1615).	Net Appropriation \$		\$	(1,100,000)
192 Newport River Shellfish Waters Fund Code: 1910	Requirements Less: Receipts	•	IR\$	-
Provides a directed grant to the NC Coastal Federation to protect Newport River shellfish waters.	Net Appropriation		\$	-

Conference Report on the Base, Capital and Expansion Budget			FY 2021-22	<u>F</u>	<u>/ 2022-23</u>
193 Coastal Debris Cleanup Fund Code: 1910	Requirements Less: Receipts	\$ \$	500,000 NI	₹ \$	-
Provides a directed grant to the NC Coastal Federation for coastal debris cleanup activities.	Net Appropriation FTE		500,000	\$	- - -
194 FerryMon Fund Code: 1910	Requirements Less: Receipts	\$ \$	170,000 Ni	₹\$	170,000NR
Transfers funds to the UNC Policy Collaboratory at the University of North Carolina at Chapel Hill (UNC-CH) for the continuation of a ferry-based water quality monitoring program.	Net Appropriation	٠.	170,000	\$	170,000
195 ModMon Fund Code: 1910	Requirements	\$ \$	160,000 Ni	₹\$	160,000NR
Transfers funds to the UNC Policy Collaboratory at UNC-CH for the continuation of a water quality modeling and monitoring program in the Neuse River and Neuse River estuary.	Less: Receipts Net Appropriation FTE		160,000	\$_ \$	160,000
196 Interbanks Transportation Development Fund Code: 1910	Requirements	\$	500,000 Ni		-
Provides a directed grant to the Town of Edenton for interbanks transportation development.	Less: Receipts Net Appropriation FTE	\$	500,000	\$_ \$	<u>-</u> - -
197 EQIP Fund Code: 1910	Requirements Less: Receipts	\$ \$	2,000,000NI	₹\$	<u>-</u>
Provides funds for Environmental Quality Incentives Program (EQIP) grants.	Net Appropriation	٠.	2,000,000	\$	
Reserves and Transfers Revised Budget	Requirements Less: Receipts	\$ \$	6,085,357	\$ \$	2,585,357
	Net Appropriation	\$	6,085,357	\$	2,585,357
	FTE		-		-
Total Legislative Changes	Requirements	\$	1,719,196,499	\$	15,194,167
	Less: Receipts	\$	1,699,498,714		322,036
	Net Appropriation	\$	19,697,785	\$	14,872,131
	FTE		24.000		24.000
	Recurring	\$	6,057,074		7,490,191
	Nonrecurring Net Appropriation	\$	13,640,711	\$ \$	7,381,940 14,872,131
		Ψ		<u> </u>	
Revised Budget	FTE		24.000		24.000
Revised Requirements		\$	1,974,202,612	\$	270,201,810
Revised Receipts		\$	1,867,310,314		168,141,345
Revised Net Appropriation		\$	106,892,298	\$	102,060,465
Revised FTE			1,121.871		1,121.871

24300-Environmental Quality - Special

			FY 2021-22	<u> </u>	Y 2022-23
Recommended Base Budget					
Requirements		\$	80,826,173 \$		80,826,173
Receipts		\$_	73,669,395	· —	73,669,395
Net Appropriation from (Increase to) Fund Balance		\$_	7,156,778	·	7,156,778
FTE			191.519		191.519
Legislative Changes					
Shallow Draft Navigation Channel Dredging and Aquatic Weed Fund Fund Code: 2182					
198 Administrative Support Fund Code: 2182	Requirements Less: Receipts	\$ \$	100,000R	\$ \$	100,000 F
Provides funds for administrative support of the Shallow Draft Navigation Channel Dredging and Aquatic Weed Fund.	Net Change FTE	\$	100,000 1.000	\$	100,000 1.000
199 Coastal Management Position Fund Code: 2182	Requirements Less: Receipts	\$ \$	-	\$ \$	-
Moves a position provided for administrative support of beach and inlet management projects from the Division of Water Resources to the Division of Coastal Management.	Net Change FTE	\$	(1.000)	\$	(1.000)
200 Dredge Material Disposal Assessments Fund Code: 2182	Requirements Less: Receipts	\$ \$	100,000R	\$ \$	100,000 F
Provides funds for assessments and data collection regarding dredge material disposal sites located in the State.	Net Change FTE	\$	100,000	\$	100,000
201 Carteret County Dredging Fund Code: 2182	Requirements Less: Receipts	\$ \$	1,000,000NR	\$ \$	-
Provides funds for a dredging project at Highway 24 Boat Ramp Park in Carteret County. These funds do not require a local match.	Net Change FTE	\$	1,000,000	\$	-
202 Lake Junaluska Dredging Funds Fund Code: 2182	Requirements Less: Receipts	\$ \$	1,500,000NR	\$ \$	-
Provides funds to Haywood County for the dredging of Lake Junaluska. These funds do not require a local match.	Net Change FTE	\$	1,500,000	\$	- -
203 Union County Dredging Project Fund Code: 2182	Requirements Less: Receipts	\$ \$	400,000 NR	\$ \$	-
Provides funds to Union County for the dredging of Walden Pond Lake. These funds do not require a local match.	Net Change FTE	\$	400,000	\$	-
Volkswagen Settlement Fund Fund Code: 2350					
204 Volkswagen Settlement Funds Fund Code: 2350	Requirements Less: Receipts	\$ \$	68,000,000NR 68,000,000NR		-
Budgets the remaining funds from North Carolina's share of the Volkswagen Settlement. The funds must be used to achieve beneficial nitrogen oxides (NOx) emissions reductions. States must develop plans for their settlement funds and submit them for approval. North Carolina's plan for the remaining funds is described in the Phase 2 Mitigation Plan.	Net Change FTE	\$	- · · · · · -	\$	-

Sedimentation Fees Fund Code: 2735

Conference Report on the Base, Capital and Expansion Budge	et	<u> </u>	Y 2021-22	<u>FY</u>	2022-23
205 Erosion and Sedimentation Control Fee Fund Code: 2735	Requirements Less: Receipts	\$ \$	1,225,959R 1,225,959R		1,225,959R 1,225,959R
Budgets increased receipts from erosion and sedimentation control fees. The fee is increased from \$65 per acre to \$100 per acre.	Net Change FTE	\$	12.000	\$	12.000
Total Legislative Changes					
	Requirements	\$	72,325,959	\$	1,425,959
	Less: Receipts	\$	69,225,959	\$	1,225,959
	Net Change	\$	3,100,000	\$	200,000
	FTE		12.000		12.000
Revised Budget					
Revised Requirements		\$	153,152,132	\$	82,252,132
Revised Receipts		\$	142,895,354	\$	74,895,354
Revised Net Appropriation from (Increase to) Fund Balance		\$	10,256,778	\$	7,356,778
Revised FTE			203.519		203.519
Fund Balance Availability Statement					
Estimated Beginning Fund Balance			57,969,998		47,713,220
Less: Net Appropriation from (Increase to) Fund Balance		\$	10,256,778	\$	7,356,778
Estimated Year-End Fund Balance		\$	47,713,220	\$	40,356,442

24304-Environmental Quality - Wetlands Trust Fund

			FY 2021-22	<u> </u>	Y 2022-23
Recommended Base Budget					
Requirements		\$	56,374,994 \$		56,374,994
Receipts		\$ _	44,661,238 \$		44,661,238
Net Appropriation from (Increase to) Fund Balance		\$ _	11,713,756 \$		11,713,756
FTE			29.751		29.751
Legislative Changes					
206 Flood Resiliency Blueprint	Requirements	\$	20,000,000NR	\$	-
Budgets receipts from the State Emergency Response and	Less: Receipts	\$	20,000,000 NR	\$	-
Disaster Relief Fund (SERDRF) to the Division of Mitigation	Net Change	\$	-	\$	
Services to develop a statewide Flood Resiliency Blueprint. Up to 3% of the funds allocated for this purpose may be used for administration of the program.	FTE		-		-
207 Stoney Creek Pilot Project	Requirements	\$	3,500,000NR	\$	_
Budgets receipts from the SERDRF for a pilot project to	Less: Receipts	\$	3,500,000NR	\$	-
address chronic flooding in the Stoney Creek watershed. Up to 3% of the funds allocated for this purpose may be used for administration of the program.	Net Change FTE	\$	-	\$	-
Total Legislative Changes					
	Requirements	\$	23,500,000	\$	-
	Less: Receipts	\$	23,500,000	\$	-
	Net Change	\$	- :	\$	•
	FTE		-		-
Revised Budget					
Revised Requirements		\$	79,874,994		56,374,994
Revised Receipts		\$	68,161,238		44,661,238
Revised Net Appropriation from (Increase to) Fund Balance Revised FTE		\$	11,713,756 S 29.751	\$	11,713,756 29,751
Reviseu FIE			29.751		29.751
Fund Balance Availability Statement					
Estimated Beginning Fund Balance			78,057,814		66,344,058
Less: Net Appropriation from (Increase to) Fund Balance		\$	11,713,756		11,713,756
Estimated Year-End Fund Balance		\$	66,344,058	\$	54,630,302

24317-Environmental Quality - Special Revenue

			FY 2021-22	<u> </u>	Y 2022-23
Recommended Base Budget					
Requirements		\$	5,291,082		5,291,082
Receipts		\$_	4,109,886	\$	4,109,886
Net Appropriation from (Increase to) Fund Balance		\$_	1,181,196	\$	1,181,196
FTE			-		-
Legislative Changes					
DMF - Advance License Sales Fund Code: 2359, 2397					
208 Marine Patrol Positions	Requirements	\$	(190,038)R	\$	(190,038)
Fund Code: 2359	Less: Receipts	\$	· -	\$	-
Reduces the amount transferred to the General Fund to support Marine Patrol positions.	Net Change FTE	\$	(190,038)	\$	(190,038)
Coastal Storm Damage Mitigation Fund Fund Code: 2997					
209 Coastal Storm Damage Mitigation	Requirements	\$	40,000,000N	R \$	-
Fund Code: 2997	Less: Receipts	\$	40,000,000N	R \$	-
Budgets receipts from the State Emergency Response and Disaster Relief Fund (SERDRF) for grants to local governments for coastal storm damage mitigation projects in accordance with G.S. 143-215.73M. Up to \$20 million shall be allocated to the Town of Oak Island as matching funds for shoreline stabilization to recover from Hurricane Isaias. Additionally, up to \$2 million shall be allocated to the NC Coastal Federation to provide grants for living shorelines, oyster reefs, and marsh restoration.	Net Change FTE	\$	- -	\$	-
Total Legislative Changes					
	Requirements	\$	39,809,962		(190,038)
	Less: Receipts	\$	40,000,000		(400.000)
	Net Change	\$	(190,038)	\$	(190,038)
	FTE		-		-
Revised Budget		¢	45 101 044	¢	E 101 044
Revised Requirements Revised Receipts		\$ \$	45,101,044 44,109,886		5,101,044 4,109,886
Revised Net Appropriation from (Increase to) Fund Balance		\$	991,158		991,158
Revised FTE		<u>*</u>	-	•	-
Fund Balance Availability Statement					
Estimated Beginning Fund Balance			5,839,903		4,848,745
Less: Net Appropriation from (Increase to) Fund Balance		\$	991,158	\$	991,158
Estimated Year-End Fund Balance		\$	4,848,745	¢	3,857,587

24318-Environmental Quality - Special General Fund - Interest Bearing

			FY 2021-22		FY 2022-23
Recommended Base Budget					
Requirements		\$	7,197,657	\$	7,197,657
Receipts		\$_	7,127,753	\$	7,127,753
Net Appropriation from (Increase to) Fund Balance		\$	69,904	\$	69,904
FTE			2.230		2.230
Legislative Changes					_
Bernard Allen Drinking Water Fund Fund Code: 2054					
210 Bernard Allen Drinking Water Fund	Requirements	\$	300,000N	R \$	300,000NF
Fund Code: 2054	Less: Receipts	\$	300,000 N	R \$	300,000 NF
Provides additional funds for the Bernard Allen Drinking Water	Net Change	\$	-	\$	-
Fund. The revised requirements for this program are \$700,000 in each year of the biennium.	FTE		-		<u>-</u>
Total Legislative Changes					
	Requirements	\$	300,000		300,000
	Less: Receipts	\$	300,000	\$	300,000
	Net Change	\$	-	\$	
	FTE		-		-
Revised Budget					
Revised Requirements		\$	7,497,657		7,497,657
Revised Receipts		\$	7,427,753	-	7,427,753
Revised Net Appropriation from (Increase to) Fund Balance		\$	69,904	\$	69,904
Revised FTE			2.230		2.230
Fund Balance Availability Statement					_
Estimated Beginning Fund Balance			3,923,166		3,853,262
Less: Net Appropriation from (Increase to) Fund Balance		\$	69,904	\$	69,904
Estimated Year-End Fund Balance		\$	3,853,262	\$	3,783,358

24323-Environmental Quality - Marine Resources Fund

\$ \$ \$ ents \$ eipts \$	17,742,329 13,542,990 4,199,339 24.000	\$	17,742,329 13,542,990 4,199,339 24.000
\$ ents \$	4,199,339	\$ <u></u>	4,199,339
ents \$		Ψ <u></u>	
ointo ¢	8,344 R	\$	8,344F
eipts \$	· <u>-</u>	\$	-
ge \$	8,344	\$	8,344
	-		-
nents	\$ 8,344	\$	8,344
ceipts	\$.	. \$	
ge	\$ 8,344	\$	8,344
		•	-
\$			17,750,673
<u>\$</u>			13,542,990
<u> </u>	, , , , , , , , , , , , , , , , , , , ,		4,207,683
	0.257.450		E 040 700
			5,049,769 4,207,683
œ.			842,086
	<u>-</u>	9,257,452 \$ 4,207,683	9,257,452 \$ 4,207,683 \$

64305-Environmental Quality - Waste Management Cleanup

		FY 2021-22	<u> </u>	FY 2022-23
Recommended Base Budget				
Requirements		\$ 43,329,649	\$	43,329,649
Receipts		\$ 40,809,657	\$	40,809,657
Net Appropriation from (Increase to) Fund Balance		\$ 2,519,992	\$_	2,519,992
FTE		30.750		30.750
Legislative Changes				
Leaking Underground Storage Tank Cleanup Fund Code: 6370				
212 Leaking Underground Storage Tank (UST) Transfer	Requirements	\$ 250,997R	\$	250,997 F
Fund Code: 6370	Less: Receipts	\$ -	\$	-
Increases the amount transferred to the General Fund to support the administration of the UST program. The revised total amount transferred for this purpose is \$4.9 million in each year of the biennium.	Net Change FTE	\$ 250,997	\$	250,997
Total Legislative Changes				
	Requirements	\$ 250,997	\$	250,997
	Less: Receipts	\$ -	\$	
	Net Change	\$ 250,997	\$	250,997
	FTE	-		-
Revised Budget				
Revised Requirements		\$ 43,580,646	\$	43,580,646
Revised Receipts		\$ 40,809,657	_	40,809,657
Revised Net Appropriation from (Increase to) Fund Balance		\$ 2,770,989		2,770,989
Revised FTE		30.750		30.750
Fund Balance Availability Statement				
Estimated Beginning Fund Balance		74,246,477		71,475,488
Less: Net Appropriation from (Increase to) Fund Balance		\$ 2,770,989	_	2,770,989
Estimated Year-End Fund Balance		\$ 71,475,488	\$	68,704,499

64307-Environmental Quality - Conservation Grant Endowment

			FY 2021-22		FY 2022-23
Recommended Base Budget					
Requirements		\$	64,032		64,032
Receipts		\$ _	667,136	\$_	667,136
Net Appropriation from (Increase to) Fund Balance		\$_	(603,104)	\$_	(603,104)
FTE			-		-
Legislative Changes					
213 Great Coharie Stewardship	Requirements	\$	3,000NI	R \$	12,000R
Budgets anticipated receipts from the sale of timber on the					20,000NF
Great Coharie property in Sampson County for stewardship	Less: Receipts	\$	<u>-</u>	\$	
and maintenance activities at the site.	Net Change	\$	3,000	\$	(68,000)
	FTE		-		
Total Legislative Changes					
	Requirements	\$	3,000	\$	32,000
	Less: Receipts	\$	-	\$	100,000
	Net Change	\$	3,000	\$	(68,000)
	FTE		-		-
Revised Budget					
Revised Requirements		\$	67,032		96,032
Revised Receipts		\$	667,136	-	767,136
Revised Net Appropriation from (Increase to) Fund Balance Revised FTE		\$	(600,104)	Þ	(671,104 <u>)</u> -
Fund Balance Availability Statement					
Estimated Beginning Fund Balance			4,996,502		5,596,606
Less: Net Appropriation from (Increase to) Fund Balance		\$	(600,104)	\$	(671,104)
Estimated Year-End Fund Balance		\$	5,596,606	\$	6,267,710

64320-Environmental Quality - Drinking Water SRF

		FY 2021-22	ļ	FY 2022-23
Recommended Base Budget				
Requirements		\$ 47,763,651	5	47,763,651
Receipts		\$ 36,066,691	_	36,066,691
Net Appropriation from (Increase to) Fund Balance		\$ 11,696,960	<u> </u>	11,696,960
FTE		63.000		63.000
Legislative Changes				
214 Federal Disaster Funds	Requirements	\$ 8,363,000NR	\$	-
Budgets federal receipts from the Additional Supplemental	Less: Receipts	\$ 8,363,000NR	\$	-
Appropriations for Disaster Relief Act, in addition to a \$1.4	Net Change	\$ -	\$	
million State matching grant from the State Emergency Response and Disaster Relief Fund (SERDRF).	FTE	-		-
Total Legislative Changes				
	Requirements	\$ 8,363,000	\$	-
	Less: Receipts	\$ 8,363,000	\$	-
	Net Change	\$ -	\$	-
	FTE	-		-
Revised Budget				
Revised Requirements		\$ 56,126,651	\$	47,763,651
Revised Receipts		\$ 44,429,691	\$	36,066,691
Revised Net Appropriation from (Increase to) Fund Balance		\$ 11,696,960	\$	11,696,960
Revised FTE		63.000		63.000
Fund Balance Availability Statement				
Estimated Beginning Fund Balance		180,487,001		168,790,041
Less: Net Appropriation from (Increase to) Fund Balance		\$ 11,696,960	\$	11,696,960
Estimated Year-End Fund Balance		\$ 168,790,041	\$	157,093,081

Labor Budget Code 13800

General Fund Budget							
	FY 2021-22	FY 2022-23					
Base Budget							
Requirements	\$39,658,872	\$39,664,649					
Receipts	\$20,180,125	\$20,180,125					
Net Appropriation	\$19,478,747	\$19,484,524					
Legislative Changes							
Requirements	\$6,760,041	\$1,873,596					
Receipts	\$4,791,372	(\$734,650)					
Net Appropriation	\$1,968,669	\$2,608,246					
Revised Budget							
Requirements	\$46,418,913	\$41,538,245					
Receipts	\$24,971,497	\$19,445,475					
Net Appropriation	\$21,447,416	\$22,092,770					
Gene	eral Fund FTE						
Base Budget	378.000	378.000					
Legislative Changes	(1.000)	(1.000)					
Revised Budget	377.000	377.000					

Labor D 74

Summary of General Fund Appropriations Fiscal Year 2021-22 2021 Legislative Session

Labor										
Budget Code 13800		Base Budget		Legislative Changes			Revised Budget			
Fund				Net			Net			Net
Code	Fund Name	Requirements	Receipts	Appropriation	Requirements	Receipts	Appropriation	Requirements	Receipts	Appropriation
1120	Administrative Services Division	4,691,270	3,022,769	1,668,501	5,000,000	4,223,068	776,932	9,691,270	7,245,837	2,445,433
1210	Research and Information Technology	825,379	150,000	675,379	-	-	-	825,379	150,000	675,379
1310	Boiler Inspection Bureau	2,477,167	2,477,167	-	-	-	-	2,477,167	2,477,167	-
1320	Elevator Inspection Bureau	5,189,762	5,189,762	-	-	-	-	5,189,762	5,189,762	-
1330	Mine and Quarry Bureau	588,649	178,980	409,669	-	-	-	588,649	178,980	409,669
1340	Wage and Hour Bureau	2,386,674	-	2,386,674	-	-	-	2,386,674	-	2,386,674
1345	Employment Discrimination Bureau	627,871	-	627,871	-	-	-	627,871	-	627,871
1350	Occupational Safety and Health (OSH)	7,825,776	3,912,888	3,912,888	87,044	-	87,044	7,912,820	3,912,888	3,999,932
1351	OSH Review Commission	286,855	-	286,855	60,018	-	60,018	346,873	-	346,873
1352	OSH - State Funds	8,940,341	439,709	8,500,632	291,561	-	291,561	9,231,902	439,709	8,792,193
1353	OSH - Federal Funds	1,045,742	1,045,742	-	-	-	-	1,045,742	1,045,742	-
1358	OSH Consultative Services	2,139,814	1,276,533	863,281	-	-	-	2,139,814	1,276,533	863,281
1360	Planning Statistics and Info Management	288,912	141,915	146,997	-	-	-	288,912	141,915	146,997
1991	Indirect Cost - Reserve	2,344,660	2,344,660	-	-	-	-	2,344,660	2,344,660	-
xxxx	State Fiscal Recovery Fund	-	-	-	568,304	568,304	-	568,304	568,304	-
Reser	ve for Salaries and Benefits									
N/A	Unfunded Liability Solvency Reserve	-	-	-	-	-	-	-	-	-
N/A	State Retirement Contributions	-	-	-	160,533	-	160,533	160,533	-	160,533
N/A	State Health Plan	-	-	-	147,450	-	147,450	147,450	-	147,450
N/A	Compensation Increase Reserve	-	-	-	428,960	-	428,960	428,960	-	428,960
Depar	tmentwide									
N/A	Operating Increases	_	-	-	87,560	-	87,560	87,560	-	87,560
	Motor Fleet	-	-	-	50,506	-	50,506	50,506	-	50,506
N/A	Information Technology Rates	_	-	-	16,171	-	16,171	16,171	-	16,171
	Base Budget Correction	-	-	-	(138,066)	-	(138,066)	(138,066)	-	(138,066)
Total		\$39,658,872	\$20,180,125	\$19,478,747	\$6,760,041	\$4,791,372	\$1,968,669	\$46,418,913	\$24,971,497	\$21,447,416

Labor D 75

Summary of General Fund Appropriations Fiscal Year 2022-23 2021 Legislative Session

Labor											
Budge	et Code 13800		Base Budget		<u>Le</u>	gislative Change	<u>s</u>	Revised Budget			
Fund				Net			Net			Net	
Code	Fund Name	Requirements	Receipts	Appropriation	Requirements	Receipts	Appropriation	Requirements	Receipts	Appropriation	
1120	Administrative Services Division	4,691,270	3,022,769	1,668,501	-	(777,105)	777,105	4,691,270	2,245,664	2,445,606	
1210	Research and Information Technology	825,379	150,000	675,379	-	-	-	825,379	150,000	675,379	
1310	Boiler Inspection Bureau	2,477,167	2,477,167	-	-	-	-	2,477,167	2,477,167	-	
1320	Elevator Inspection Bureau	5,189,762	5,189,762	-	-	-	-	5,189,762	5,189,762	-	
1330	Mine and Quarry Bureau	588,649	178,980	409,669	-	-	-	588,649	178,980	409,669	
1340	Wage and Hour Bureau	2,386,674	-	2,386,674	-	-	-	2,386,674	-	2,386,674	
1345	Employment Discrimination Bureau	627,871	-	627,871	-	-	-	627,871	-	627,871	
1350	Occupational Safety and Health (OSH)	7,825,776	3,912,888	3,912,888	87,044	-	87,044	7,912,820	3,912,888	3,999,932	
1351	OSH Review Commission	286,855	-	286,855	60,018	-	60,018	346,873	-	346,873	
1352	OSH - State Funds	8,946,118	439,709	8,506,409	291,561	-	291,561	9,237,679	439,709	8,797,970	
1353	OSH - Federal Funds	1,045,742	1,045,742	-	-	-	-	1,045,742	1,045,742	-	
1358	OSH Consultative Services	2,139,814	1,276,533	863,281	-	-	-	2,139,814	1,276,533	863,281	
1360	Planning Statistics and Info Management	288,912	141,915	146,997	-	-	-	288,912	141,915	146,997	
1991	Indirect Cost - Reserve	2,344,660	2,344,660	-	-	-	-	2,344,660	2,344,660	-	
XXXX	State Fiscal Recovery Fund	-	-	-	-	-	-	-	1	-	
Reser	ve for Salaries and Benefits										
N/A	Unfunded Liability Solvency Reserve	-	-	-	42,455	42,455	-	42,455	42,455	-	
N/A	State Retirement Contributions	-	=	-	290,550	-	290,550	290,550	-	290,550	
N/A	State Health Plan	-	=	-	227,877	-	227,877	227,877	-	227,877	
N/A	Compensation Increase Reserve	-	=	-	857,920	-	857,920	857,920	-	857,920	
Depar	tmentwide										
N/A	Operating Increases	-	=	-	87,560	-	87,560	87,560	-	87,560	
N/A	Motor Fleet	-	-	-	50,506	-	50,506	50,506	-	50,506	
N/A	Information Technology Rates	-		-	16,171	-	16,171	16,171	-	16,171	
N/A	Base Budget Correction	-		-	(138,066)	-	(138,066)	(138,066)	-	(138,066)	
Total		\$39,664,649	\$20,180,125	\$19,484,524	\$1,873,596	(\$734,650)	\$2,608,246	\$41,538,245	\$19,445,475	\$22,092,770	

Summary of General Fund Total Requirements FTE Fiscal Year 2021-22 2021 Legislative Session

Labor					
Budget	Code 13800	Base	Legislative	Changes	Revised
Fund Code	Fund Name	Total Requirements	Net Appropriation	Receipts	Total Requirements
1120	Administrative Services Division	36.040	7.750	(7.750)	36.040
1210	Research and Information Technology	6.000	-	-	6.000
1310	Boiler Inspection Bureau	22.000	-	-	22.000
1320	Elevator Inspection Bureau	52.000	-	-	52.000
1330	Mine and Quarry Bureau	5.000	-	-	5.000
1340	Wage and Hour Bureau	31.000	-	-	31.000
1345	Employment Discrimination Bureau	8.000	-	-	8.000
1350	Occupational Safety and Health (OSH)	84.900	0.500	(1.500)	83.900
1351	OSH Review Commission	3.000	-	-	3.000
1352	OSH - State Funds	95.990	-	-	95.990
1353	OSH - Federal Funds	10.000	-	-	10.000
1358	OSH Consultative Services	20.070	-	-	20.070
1360	Planning Statistics and Info Management	4.000	-	-	4.000
1991	Indirect Cost - Reserve	-	-	-	
XXXX	State Fiscal Recovery Fund	-	-	-	
Total F	TE	378.000	8.250	(9.250)	377.000

Summary of General Fund Total Requirements FTE Fiscal Year 2022-23 2021 Legislative Session

Labor					
Budget	Code 13800	Base	Legislative	Changes	Revised
Fund Code	Fund Name	Total Requirements	Net Appropriation	Receipts	Total Requirements
1120	Administrative Services Division	36.040	7.750	(7.750)	36.040
1210	Research and Information Technology	6.000	-	-	6.000
1310	Boiler Inspection Bureau	22.000	-	-	22.000
1320	Elevator Inspection Bureau	52.000	-	-	52.000
1330	Mine and Quarry Bureau	5.000	-	-	5.000
1340	Wage and Hour Bureau	31.000	-	-	31.000
1345	Employment Discrimination Bureau	8.000	-	-	8.000
1350	Occupational Safety and Health (OSH)	84.900	0.500	(1.500)	83.900
1351	OSH Review Commission	3.000	-	-	3.000
1352	OSH - State Funds	95.990	-	-	95.990
1353	OSH - Federal Funds	10.000	-	-	10.000
1358	OSH Consultative Services	20.070	-	-	20.070
1360	Planning Statistics and Info Management	4.000	-	-	4.000
1991	Indirect Cost - Reserve	-	-	-	
XXXX	State Fiscal Recovery Fund	-	-	-	
Total F	TE	378.000	8.250	(9.250)	377.000

Conference Report on the Base, Capital and Expansion Budget

13800-Labor

Recommended Base Budget			FY 2021-22	<u>F</u>	7 2022-23
Requirements		\$	39,658,872 \$		39,664,649
Less: Receipts		\$	20,180,125 \$		20,180,125
Net Appropriation		\$	19,478,747 \$		19,484,524
FTE			378.000		378.000
Legislative Changes					
Reserve for Salaries and Benefits					
215 Compensation Increase Reserve	Requirements	\$	428,960R	\$	857,920R
Provides funding for an across-the-board salary increase of	Less: Receipts	\$	-	\$	-
	Net Appropriation	\$	428,960	\$	857,920
board salary increase of 2.5% effective July 1, 2022.	FTE		-		-
216 State Retirement Contributions	Requirements	\$	75,623R	\$	167,166R
Increases the State's contribution for members of the	rtoquilomonto	*	84,910NR		123,384NF
	Less: Receipts	\$_	<u>-</u>	\$_	<u>-</u>
equirements ess: Receipts et Appropriation TE egislative Changes eserve for Salaries and Benefits 15 Compensation Increase Reserve Provides funding for an across-the-board salary increase of 2.5% effective July 1, 2021, and an additional across-the-board salary increase of 2.5% effective July 1, 2022. 16 State Retirement Contributions Increases the State's contribution for members of the Teachers' and State Employees' Retirement System (TSERS supported by the General Fund to fund the actuarially determined contribution and retiree medical premiums, and provide one-time cost-of-living supplements to retirees of 29 in FY 2021-22 and 3% in FY 2022-23. 17 State Health Plan Provides additional funding to continue health benefit coverage for enrolled active employees supported by the General Fund for the 2021-23 fiscal biennium. 18 Unfunded Liability Solvency Reserve Allocates funds from the Unfunded Liability Solvency Reserve to pay additional contributions to the Teachers' and State Employees' Retirement System and Retiree Health Benefit Fund. tate Fiscal Recovery Fund und Code: xxxx	Net Appropriation	\$	160,533	\$	290,550
provide one-time cost-of-living supplements to retirees of 2%	FTE		-		-
in FY 2021-22 and 3% in FY 2022-23.					
217 State Health Plan	Requirements	\$	147,450R	\$	227,877R
	Less: Receipts	\$_	<u>-</u>	\$	<u>-</u>
	Net Appropriation	\$	147,450	\$	227,877
	FTE		-		-
218 Unfunded Liability Solvency Reserve	Requirements	\$	_	\$	42,455NF
Allocates funds from the Unfunded Liability Solvency Reserve	Less: Receipts	\$	-	\$	42,455NF
	Net Appropriation	\$	_	\$	-
	FTE		-		-
State Fiscal Recovery Fund	Requirements	\$	- \$		-
runa Code: xxxx	Less: Receipts	\$	- \$	5	
	Net Appropriation	\$	- \$	•	-
	FTE		-		-
219 State Fiscal Recovery Fund - Premium Pay Bonuses	Requirements	\$	568,304NR	\$	-
	Less: Receipts	\$	568,304NR		_
	Net Appropriation	\$	_	\$	-
	FTE		-		-
Public Safety, Division of Adult Correction and Juvenile					
facility.					

Conference Report on the Base, Capital and Expansion Budge	t <u>I</u>	FY 2021-22 FY	2022-23
State Fiscal Recovery Fund Revised Budget	Requirements \$	568,304 \$	-
	Less: Receipts \$	568,304 \$	-
	Net Appropriation \$	0 \$	-
	FTE	-	-
Departmentwide			
220 Base Budget Correction	Requirements \$	(138,066)R \$	(138,066)R
Eliminates increases included in the base budget for information technology, gasoline, and motor fleet. Base budget increases for these purposes are not allowed by the	Less: Receipts \$Net Appropriation \$FTE		(138,066)
State Budget Act (G.S. 143C-1-1(d)(1c)).	FIL	-	-
221 Operating Increases	Requirements \$	87,560R \$	87,560R
Provides additional funds for information technology and gasoline expenditures throughout the Department.	Less: Receipts \$		
gasonine experiancies unoughout the Boparanont.	Net Appropriation \$ FTE	87,560 \$ -	87,560 -
222 Information Technology Rates	Requirements \$	16,171R \$	16,171R
Adjusts funding based on the FY 2021-22 approved Department of Information Technology rates. This amount	Less: Receipts \$		-
reflects the net impact change in subscription rates and the change in service delivery rates.	Net Appropriation \$ FTE	16,171 \$ -	16,171 -
223 Motor Fleet	Requirements \$	50,506R \$	50,506R
Provides additional funds for motor fleet expenditures	Less: Receipts \$	- \$	<u> </u>
throughout the Department.	Net Appropriation \$ FTE	50,506 \$	50,506
Administration Fund Code: 1120	Requirements \$ Less: Receipts \$	4,691,270 \$ 3,022,769 \$	4,691,270 3,022,769
	Net Appropriation \$	1,668,501 \$	1,668,501
	FTE	36.040	36.040
224 Be Pro Be Proud	Requirements \$	5,000,000NR \$	-
Fund Code: 1120	Less: Receipts \$	5,000,000NR \$	-
Provides funds for the purchase of mobile Workforce Workshop units to offer simulated virtual reality experiences with skilled professions. This item is supported by a transfer from the State Capital Infrastructure Fund (SCIF).	Net Appropriation \$ FTE	- \$ -	-
225 Indirect Cost Receipt Replacement Fund Code: 1120	Requirements \$	- \$	-
Provides funds to offset indirect cost receipts currently being	Less: Receipts \$	(776,932)R \$	(777,105)R
used to support personnel costs.	Net Appropriation \$ FTE	776,932 \$ -	777,105 -
		9,691,270 \$	4,691,270
Administration Revised Budget	Requirements \$	9,091,270 Ψ	1,001,210
Administration Revised Budget	Requirements \$ Less: Receipts \$	7,245,837 \$	2,245,664
Administration Revised Budget			

Conference Report on the Base, Capital and Expansion Budget		FY 2021-22	FY	2022-23
Standards and Inspections Fund Code: 1210, 1310, 1320, 1330, 1331, 1340, 1345	Requirements \$ Less: Receipts \$	12,095,502 7,995,909	\$ \$	12,095,502 7,995,909
	Net Appropriation \$	4,099,593	\$	4,099,593
	FTE	124.000		124.000
226 No direct change	Requirements \$ Less: Receipts \$	-	\$ \$	-
	Net Appropriation \$ FTE	-	\$	- -
Standards and Inspections Revised Budget	Requirements \$	12,095,502	\$	12,095,502
	Less: Receipts \$	7,995,909	\$	7,995,909
	Net Appropriation \$	4,099,593	\$	4,099,593
	FTE	124.000		124.000
Occupational Safety and Health (OSH)	Requirements \$	20,527,440	\$	20,533,217
Fund Code: 1350, 1351, 1352, 1353, 1358, 1360	Less: Receipts \$	6,816,787	\$	6,816,787
	Net Appropriation \$	13,710,653	\$	13,716,430
	FTE	217.960		217.960
227 Agricultural Safety and Health (ASH) Compliance Officers Fund Code: 1350	Requirements \$ Less: Receipts \$	192,298 F	₹ \$	192,298R -
Provides funds for 2.0 ASH Compliance Officer positions and operating costs.	Net Appropriation \$ FTE	192,298 2.000	\$	192,298 2.000
228 Vacant Positions Fund Code: 1350	Requirements \$ Less: Receipts \$	(105,254) F	₹ \$	(105,254)R
Eliminates the funding for 3.0 positions that have been vacant for more than 18 months. The positions are as follows:	Net Appropriation \$ FTE	(105,254)	\$	(105,254) (3.000)
60013106 OSH Safety Compliance Officer I 60013090 OSH Safety Compliance Officer I 60013136 OSH Safety Compliance Officer I				
229 OSH Review Commission	Requirements \$	60,018F	₹ \$	60,018R
Fund Code: 1351 Provides additional funds for operating expenses to facilitate	Less: Receipts \$_	-	\$	<u>-</u>
the disposition of court cases, and for staff development and training.	Net Appropriation \$ FTE	60,018	\$	60,018
230 OSH Legal Services Fund Code: 1352	Requirements \$	291,561 F	₹ \$	291,561R
Provides funds for the contract with the NC Attorney General's	Less: Receipts \$_	- 004 504	\$	- 004 504
Office to support the salaries and benefits of the Labor Section attorneys.	Net Appropriation \$ FTE	291,561	\$	291,561 -
Occupational Safety and Health (OSH) Revised Budget	Requirements \$	20,966,063	\$	20,971,840
	Less: Receipts \$	6,816,787	\$	6,816,787
	Net Appropriation \$	14,149,276	\$	14,155,053
	FTE	216.960		216.960
Reserves	Requirements \$	2,344,660	\$	2,344,660
Fund Code: 1991	Less: Receipts \$	2,344,660	\$	2,344,660
	Net Appropriation \$	0	\$	0
	FTE	-		

Conference Report on the Base, Capital and Expansion Budget		FY 2021-22	FY 2022-23		
231 No direct change	Requirements	\$	_	\$	-
	Less: Receipts	\$	_	\$	-
	Net Appropriation	\$		\$	-
	FTE		-		-
Reserves Revised Budget	Requirements	\$	2,344,660	\$	2,344,660
	Less: Receipts	\$	2,344,660	\$	2,344,660
	Net Appropriation	\$	0	\$	0
	FTE		-		-
Total Legislative Changes					
	Requirements	\$	6,760,041	\$	1,873,596
	Less: Receipts	\$	4,791,372	\$	(734,650)
	Net Appropriation	\$	1,968,669	\$	2,608,246
	FTE		(1.000)		(1.000)
	Recurring	\$	1,883,759	\$	2,484,862
	Nonrecurring	\$	84,910	\$	123,384
	Net Appropriation	\$	1,968,669	\$	2,608,246
	FTE		(1.000)		(1.000)
Revised Budget					
Revised Requirements		\$	46,418,913	\$	41,538,245
Revised Receipts		\$	24,971,497	\$	19,445,475
Revised Net Appropriation		\$	21,447,416	\$	22,092,770
Revised FTE			377.000		377.000

Natural and Cultural Resources Budget Code 14800

Gener	al Fund Budge	et
	FY 2021-22	FY 2022-23
Base Budget		
Requirements	\$231,632,149	\$231,632,149
Receipts	\$42,719,903	\$42,719,903
Net Appropriation	\$188,912,246	\$188,912,246
Legislative Changes		
Requirements	\$163,301,904	\$46,445,449
Receipts	\$125,132,989	\$3,999,146
Net Appropriation	\$38,168,915	\$42,446,303
Revised Budget		
Requirements	\$394,934,053	\$278,077,598
Receipts	\$167,852,892	\$46,719,049
Net Appropriation	\$227,081,161	\$231,358,549
Gen	eral Fund FTE	
Base Budget	1,860.821	1,860.821
Legislative Changes	43.000	56.000
Revised Budget	1,903.821	1,916.821

Summary of General Fund Appropriations Fiscal Year 2021-22 2021 Legislative Session

Natural and Cultural Resources										
Budget Code 14800		Base Budget		<u>Le</u>	gislative Change	<u>s</u>		Revised Budget		
Fund			Net			Net			Net	
Code Fund Name	Requirements	Receipts	Appropriation	Requirements	Receipts	Appropriation	Requirements	Receipts	Appropriation	
1110 Office of the Secretary	5,683,334	149,073	5,534,261	-		-	5,683,334	149,073	5,534,261	
1115 NC Land and Water Fund (NCLWF)	14,333,013	_	14,333,013	11,000,000	-	11,000,000	25,333,013	_	25,333,013	
1116 Natural Heritage Program (NHP) - Admin.	863,978	-	863,978	-	-	-	863,978	-	863,978	
1120 Administrative Services	8,949,541	335,222	8,614,319	(64,023)	-	(64,023)	8,885,518	335,222	8,550,296	
1207 African American Heritage Commission	281,556	-	281,556	135,000	-	135,000	416,556	-	416,556	
120X American Indian Heritage Commission	-	-	-	250,000	-	250,000	250,000	-	250,000	
1210 Archives and History - Administration	637,376	71,437	565,939	-	-	-	637,376	71,437	565,939	
1220 Historical Publications	487,212	-	487,212	-	-	-	487,212	-	487,212	
1230 Archives and Records	3,337,792	69,500	3,268,292	112,431	-	112,431	3,450,223	69,500	3,380,723	
1241 State Historic Sites	8,780,150	9,228	8,770,922	2,407,156	-	2,407,156	11,187,306	9,228	11,178,078	
1242 Tryon Palace - Historic Sites and Gardens	3,353,298	366,758	2,986,540	-	-	-	3,353,298	366,758	2,986,540	
1243 State Capitol	383,981	200	383,781	-	-	-	383,981	200	383,781	
1245 Maritime Museum	2,052,085	=	2,052,085	-	-	-	2,052,085	=	2,052,085	
1250 Historic Preservation	1,665,689	228,727	1,436,962	-	-	-	1,665,689	228,727	1,436,962	
1255 Historic Preservation - Federal	1,061,992	1,061,992	-	-	-	-	1,061,992	1,061,992	-	
1260 Office of State Archaeology	1,539,741	131,557	1,408,184	-	-	-	1,539,741	131,557	1,408,184	
1265 American Battlefield Protection NPS Grant	56,959	56,959	-	-	-	-	56,959	56,959	-	
1290 Western Office	239,706	12,129	227,577	-	-	-	239,706	12,129	227,577	
12XX Roanoke Island Festival Park	-	-	=	614,930	-	614,930	614,930	-	614,930	
1320 Museum of Art	10,474,975	477,934	9,997,041	490,000	250,000	240,000	10,964,975	727,934	10,237,041	
1330 NC Arts Council	8,148,989	11,554	8,137,435	820,000	-	820,000	8,968,989	11,554	8,957,435	
1340 NC Symphony	2,196,241	61,403	2,134,838	3,000,000	-	3,000,000	5,196,241	61,403	5,134,838	
1355 NC Arts Council - Federal Funds	1,128,069	1,128,069	-	-	-	-	1,128,069	1,128,069	-	
1410 State Library Services	5,178,270	16,233	5,162,037	-	-	-	5,178,270	16,233	5,162,037	
1480 Statewide Library Programs and Grants	15,864,109	210,720	15,653,389	600,000	-	600,000	16,464,109	210,720	16,253,389	
1485 IMLS National Leadership Grants	83,431	83,431	-	-	-	-	83,431	83,431	-	
1495 State Library - Federal	4,845,556	4,845,556	-	-	-	-	4,845,556	4,845,556	-	
1500 Museum of History	7,190,489	1,400	7,189,089	717,825	-	717,825	7,908,314	1,400	7,906,914	
1610 Natural Heritage Program (NHP)	227,988	227,988	-	-	-	-	227,988	227,988	-	
1680 Parks and Recreation (DPR)	65,240,821	11,910,040	53,330,781	41,067,809	29,250,000	11,817,809	106,308,630	41,160,040	65,148,590	

Summary of General Fund Appropriations Fiscal Year 2021-22 2021 Legislative Session

Natura	al and Cultural Resources										
Budge	et Code 14800	Base Budget			<u>Le</u>	gislative Change	<u>s</u>	Revised Budget			
Fund				Net			Net			Net	
Code	Fund Name	Requirements	Receipts	Appropriation	Requirements	Receipts	Appropriation	Requirements	Receipts	Appropriation	
1760	Museum of Natural Science	16,104,364	578,125	15,526,239	647,000	-	647,000	16,751,364	578,125	16,173,239	
1805	Zoological Park	21,931,753	9,671,941	12,259,812	223,314	-	223,314	22,155,067	9,671,941	12,483,126	
1855	Aquariums Fund	19,031,622	10,778,431	8,253,191	-	-	-	19,031,622	10,778,431	8,253,191	
1991	Indirect Reserve	224,296	224,296	-	-	-	-	224,296	224,296	-	
1992	Continuation Reserve	53,773	-	53,773	1,096,227	-	1,096,227	1,150,000	-	1,150,000	
XXXX	State Fiscal Recovery Fund	-	-	-	95,632,989	95,632,989	-	95,632,989	95,632,989	-	
Reser	ve for Salaries and Benefits										
N/A	Compensation Increase Reserve	-	-	-	2,529,630	-	2,529,630	2,529,630	-	2,529,630	
N/A	Unfunded Liability Solvency Reserve	-	-	-	-	-	-	-	-	_	
N/A	State Retirement Contributions	-	-	-	942,085	-	942,085	942,085	-	942,085	
N/A	State Health Plan	-	-	-	1,156,776	-	1,156,776	1,156,776	-	1,156,776	
Depar	tmentwide										
N/A	Operating Expenses	-	-	-	1,188,523	-	1,188,523	1,188,523	-	1,188,523	
N/A	Motor Fleet	-	-	-	537,166	-	537,166	537,166	-	537,166	
N/A	Information Technology Rates	-	-	-	133,339	-	133,339	133,339	-	133,339	
N/A	Base Budget Correction	-	-	-	(1,936,273)	-	(1,936,273)	(1,936,273)	-	(1,936,273)	
Total		\$231,632,149	\$42,719,903	\$188,912,246	\$163,301,904	\$125,132,989	\$38,168,915	\$394,934,053	\$167,852,892	\$227,081,161	

Summary of General Fund Appropriations Fiscal Year 2022-23 2021 Legislative Session

Natural and Cultural Resources									
Budget Code 14800		Base Budget		<u>Le</u>	gislative Change	<u>s</u>	<u> </u>	Revised Budget	
Fund			Net			Net			Net
Code Fund Name	Requirements	Receipts	Appropriation	Requirements	Receipts	Appropriation	Requirements	Receipts	Appropriation
1110 Office of the Secretary	5,683,334	149,073	5,534,261	-	-	-	5,683,334	149,073	5,534,261
1115 NC Land and Water Fund (NCLWF)	14,333,013		14,333,013	14,000,000		14,000,000	28,333,013		28,333,013
1116 Natural Heritage Program (NHP) - Admin.	863,978	-	863,978	-	-	-	863,978	_	863,978
1120 Administrative Services	8,949,541	335,222	8,614,319	(64,023)	-	(64,023)	8,885,518	335,222	8,550,296
1207 African American Heritage Commission	281,556	-	281,556	135,000	-	135,000	416,556	-	416,556
120X American Indian Heritage Commission	-	-	-	250,000	-	250,000	250,000	-	250,000
1210 Archives and History - Administration	637,376	71,437	565,939	-	-	-	637,376	71,437	565,939
1220 Historical Publications	487,212	-	487,212	-	-	-	487,212	-	487,212
1230 Archives and Records	3,337,792	69,500	3,268,292	102,431	=	102,431	3,440,223	69,500	3,370,723
1241 State Historic Sites	8,780,150	9,228	8,770,922	1,082,156	=	1,082,156	9,862,306	9,228	9,853,078
1242 Tryon Palace - Historic Sites and Gardens	3,353,298	366,758	2,986,540	-	-	-	3,353,298	366,758	2,986,540
1243 State Capitol	383,981	200	383,781	-	-	-	383,981	200	383,781
1245 Maritime Museum	2,052,085	-	2,052,085	-	-	-	2,052,085	-	2,052,085
1250 Historic Preservation	1,665,689	228,727	1,436,962	-	-	-	1,665,689	228,727	1,436,962
1255 Historic Preservation - Federal	1,061,992	1,061,992	-	-	-	-	1,061,992	1,061,992	-
1260 Office of State Archaeology	1,539,741	131,557	1,408,184	-	-	-	1,539,741	131,557	1,408,184
1265 American Battlefield Protection NPS Grant	56,959	56,959	-	-	=	-	56,959	56,959	-
1290 Western Office	239,706	12,129	227,577	-	-	-	239,706	12,129	227,577
12XX Roanoke Island Festival Park	-	-	-	614,930	-	614,930	614,930	-	614,930
1320 Museum of Art	10,474,975	477,934	9,997,041	250,000	250,000	-	10,724,975	727,934	9,997,041
1330 NC Arts Council	8,148,989	11,554	8,137,435	1,000,000	-	1,000,000	9,148,989	11,554	9,137,435
1340 NC Symphony	2,196,241	61,403	2,134,838	3,000,000	-	3,000,000	5,196,241	61,403	5,134,838
1355 NC Arts Council - Federal Funds	1,128,069	1,128,069	-	-	-	-	1,128,069	1,128,069	-
1410 State Library Services	5,178,270	16,233	5,162,037	-	-	-	5,178,270	16,233	5,162,037
1480 Statewide Library Programs and Grants	15,864,109	210,720	15,653,389	1,300,000	-	1,300,000	17,164,109	210,720	16,953,389
1485 IMLS National Leadership Grants	83,431	83,431	-	-	-	-	83,431	83,431	-
1495 State Library - Federal	4,845,556	4,845,556	-	-	-	-	4,845,556	4,845,556	-
1500 Museum of History	7,190,489	1,400	7,189,089	251,649	-	251,649	7,442,138	1,400	7,440,738
1610 Natural Heritage Program (NHP)	227,988	227,988	-	-	-	-	227,988	227,988	-
1680 Parks and Recreation (DPR)	65,240,821	11,910,040	53,330,781	11,802,762	-	11,802,762	77,043,583	11,910,040	65,133,543

Summary of General Fund Appropriations Fiscal Year 2022-23 2021 Legislative Session

Natur	al and Cultural Resources											
Budge	et Code 14800		Base Budget			Legislative Changes			Revised Budget			
Fund				Net			Net			Net		
Code	Fund Name	Requirements	Receipts	Appropriation	Requirements	Receipts	Appropriation	Requirements	Receipts	Appropriation		
1760	Museum of Natural Science	16,104,364	578,125	15,526,239	327,000	-	327,000	16,431,364	578,125	15,853,239		
1805	Zoological Park	21,931,753	9,671,941	12,259,812	223,314	-	223,314	22,155,067	9,671,941	12,483,126		
1855	Aquariums Fund	19,031,622	10,778,431	8,253,191	_	-	-	19,031,622	10,778,431	8,253,191		
1991	Indirect Reserve	224,296	224,296	-	_	=	-	224,296	224,296	-		
1992	Continuation Reserve	53,773	=	53,773	(53,773)	-	(53,773)	-	=	-		
xxxx	State Fiscal Recovery Fund	-	-	-	3,500,000	3,500,000	-	3,500,000	3,500,000	-		
Reser	rve for Salaries and Benefits											
N/A	Compensation Increase Reserve	-	-	-	5,059,260	-	5,059,260	5,059,260	_	5,059,260		
N/A	Unfunded Liability Solvency Reserve	-	-	-	249,146	249,146	-	249,146	249,146	-		
N/A	State Retirement Contributions	-	-	-	1,705,097	-	1,705,097	1,705,097	-	1,705,097		
N/A	State Health Plan	-	-	-	1,787,745	-	1,787,745	1,787,745	-	1,787,745		
Depar	rtmentwide											
N/A	Operating Expenses	-	-	-	1,188,523	-	1,188,523	1,188,523	-	1,188,523		
N/A	Motor Fleet	-	=	-	537,166	-	537,166	537,166	=	537,166		
N/A	Information Technology Rates	-	-	-	133,339	-	133,339	133,339	=	133,339		
N/A	Base Budget Correction	-	-	-	(1,936,273)	-	(1,936,273)	(1,936,273)	-	(1,936,273)		
Total		\$231,632,149	\$42,719,903	\$188,912,246	\$46,445,449	\$3,999,146	\$42,446,303	\$278,077,598	\$46,719,049	\$231,358,549		

Summary of General Fund Total Requirements FTE Fiscal Year 2021-22 2021 Legislative Session

Budget	Code 14800	Base Legislat	Base Legislative Change		Revised
Fund Code	Fund Name	Total Requirements	Net Appropriation	Receipts	Total Requirements
1110	Office of the Secretary	53.000	-		53.000
1115	NC Land and Water Fund (NCLWF)	10.000	-		10.000
1116	Natural Heritage Program (NHP) - Admin.	9.000	-		9.000
1120	Administrative Services	19.870	(1.000)	•	18.870
1207	African American Heritage Commission	3.000	1.000	•	4.000
120X	American Indian Heritage Commission	-	2.000		2.000
1210	Archives and History - Administration	6.000	-		6.000
1220	Historical Publications	5.909	-		5.909
1230	Archives and Records	46.760	1.000		47.760
1241	State Historic Sites	129.800	3.000		132.800
1242	Tryon Palace - Historic Sites and Gardens	43.000	-		43.000
1243	State Capitol	6.000	-		6.000
1245	Maritime Museum	28.000	-		28.000
1250	Historic Preservation	19.907	-		19.907
1255	Historic Preservation - Federal	10.033	-		10.033
1260	Office of State Archaeology	20.925	-		20.925
1265	American Battlefield Protection NPS Grant	0.835	-		0.835
1290	Western Office	2.000	-		2.000
12XX	Roanoke Island Festival Park	-	8.000		8.000
1320	Museum of Art	144.001	-		144.001
1330	NC Arts Council	20.105	-		20.105
1340	NC Symphony	8.000	-		8.000
1355	NC Arts Council - Federal Funds	2.795	-		2.795
1410	State Library Services	62.130	-		62.130
1480	Statewide Library Programs and Grants	_	-		
1485	IMLS National Leadership Grants	1.000	-		1.000
1495	State Library - Federal	7.000	-		7.000
1500	Museum of History	97.000	3.000		100.000
1610	Natural Heritage Program (NHP)	3.000	-		3.000
1680	Parks and Recreation (DPR)	508.500	21.000		529.500
1760	Museum of Natural Science	150.000	3.000		153.000
	Zoological Park	262.501	2.000		264.501
1855	Aquariums Fund	180.750	_		180.750
1991	Indirect Reserve	-	_		
1992	Continuation Reserve	-	_		-
xxxx	State Fiscal Recovery Fund	-	_		-
Total F	TE	1,860.821	43.000		1,903.821

Summary of General Fund Total Requirements FTE Fiscal Year 2022-23 2021 Legislative Session

Budget	Code 14800	<u>Base</u>	Legislative	<u>Changes</u>	Revised
Fund Code	Fund Name	Total Requirements	Net Appropriation	Receipts	Total Requirements
1110	Office of the Secretary	53.000	-		53.000
1115	NC Land and Water Fund (NCLWF)	10.000	-		10.000
1116	Natural Heritage Program (NHP) - Admin.	9.000	-		9.000
1120	Administrative Services	19.870	(1.000)	•	18.870
1207	African American Heritage Commission	3.000	1.000	•	4.000
120X	American Indian Heritage Commission	-	2.000		2.000
1210	Archives and History - Administration	6.000	-		6.000
1220	Historical Publications	5.909	-		5.909
1230	Archives and Records	46.760	1.000		47.760
1241	State Historic Sites	129.800	3.000		132.800
1242	Tryon Palace - Historic Sites and Gardens	43.000	-		43.000
1243	State Capitol	6.000	-		6.000
1245	Maritime Museum	28.000	-		28.000
1250	Historic Preservation	19.907	-		19.907
1255	Historic Preservation - Federal	10.033	-		10.033
1260	Office of State Archaeology	20.925	-		20.925
1265	American Battlefield Protection NPS Grant	0.835	-		0.835
1290	Western Office	2.000	-		2.000
12XX	Roanoke Island Festival Park	-	8.000		8.000
1320	Museum of Art	144.001	-		144.001
1330	NC Arts Council	20.105	-		20.105
1340	NC Symphony	8.000	-		8.000
1355	NC Arts Council - Federal Funds	2.795	-		2.795
1410	State Library Services	62.130	-		62.130
1480	Statewide Library Programs and Grants	_	-		
1485	IMLS National Leadership Grants	1.000	-		1.000
1495	State Library - Federal	7.000	-		7.000
1500	Museum of History	97.000	3.000		100.000
1610	Natural Heritage Program (NHP)	3.000	-		3.000
1680	Parks and Recreation (DPR)	508.500	34.000		542.500
1760	Museum of Natural Science	150.000	3.000		153.000
	Zoological Park	262.501	2.000		264.501
1855	Aquariums Fund	180.750	_		180.750
1991	Indirect Reserve	-	_		
1992	Continuation Reserve	-	_		
xxxx	State Fiscal Recovery Fund	-	_		
Total F	TE	1,860.821	56.000		1,916.821

Conference Report on the Base, Capital and Expansion Budget

14800-Natural and Cultural Resources

Recommended Base Budget			FY 2021-22	FY	2022-23	
Requirements		\$	231,632,149 \$		231,632,149	
Less: Receipts		\$	42,719,903 \$		42,719,903	
Net Appropriation		\$	188,912,246 \$		188,912,246	
FTE			1,860.821		1,860.821	
Legislative Changes					,	
Reserve for Salaries and Benefits						
232 Compensation Increase Reserve	Requirements	\$	2,529,630R	\$	5,059,260R	
Provides funding for an across-the-board salary increase of	Less: Receipts	\$	* *	\$	-	
2.5% effective July 1, 2021, and an additional across-the-board salary increase of 2.5% effective July 1, 2022.	Net Appropriation	1 \$	2,529,630	\$	5,059,260	
	FTE		-		-	
233 State Retirement Contributions	Requirements	\$	443,792R	\$	981,015R	
Increases the State's contribution for members of the	requirements	*	498,293NR	•	724,082N	
Teachers' and State Employees' Retirement System (TSERS)	Less: Receipts	\$	- ;	\$	-	
supported by the General Fund to fund the actuarially determined contribution and retiree medical premiums, and to	Net Appropriation	1 \$ _	942,085	\$	1,705,097	
provide one-time cost-of-living supplements to retirees of 2%	FTE		-		-	
in FY 2021-22 and 3% in FY 2022-23.						
234 State Health Plan	Requirements	\$	1,156,776R	\$	1,787,745R	
Provides additional funding to continue health benefit	Less: Receipts	\$		\$	-	
coverage for enrolled active employees supported by the	Net Appropriation	 ո\$	1,156,776	\$ 	1,787,745	
General Fund for the 2021-23 fiscal biennium.	FTE		-		-	
235 Unfunded Liability Solvency Reserve	Requirements	\$	•	\$	249,146N	
Allocates funds from the Unfunded Liability Solvency Reserve	Less: Receipts	\$		\$	249,146N 249,146N	
to pay additional contributions to the Teachers' and State	Net Appropriation	· -		\$ \$	245,1401	
Employees' Retirement System and Retiree Health Benefit Fund.	FTE		-	•	-	
State Fiscal Recovery Fund	Requirements	\$	- \$		-	
Fund Code: xxxx	Less: Receipts	\$	- \$		<u>-</u>	
	Net Appropriation	ո \$	- \$		-	
	FTE		-		-	
236 State Fiscal Recovery Fund - Premium Pay Bonuses	Requirements	\$	2,932,989NR \$	\$	_	
Fund Code: xxxx	Less: Receipts	\$	2,932,989NR \$		-	
Provides a \$1,000 bonus for full-time State employees and local education employees, regardless of funding source. Also provides an additional \$500 bonus to employees in at least one of the following employee groups: 1) Employees	Net Appropriation	, \$		\$		
	FTE		-		-	
with an annual salary of less than \$75,000, 2) Law						
enforcement officers, 3) Employees in the Department of Public Safety, Division of Adult Correction and Juvenile						
Justice, with job duties requiring frequent in-person contact,						
or 4) Employees of the Department of Health and Human						
or 4) Employees of the Department of Health and Human Services in a position at a 24-hour residential or treatment facility.						

Conference Report on the Base, Capital and Expansion Budget		FY 2021-22	FY 2022-23
237 State Parks Water and Sewer Projects Fund Code: xxxx	Requirements \$ Less: Receipts \$, ,	
Provides funds for water and sewer projects at the State Parks. The Division may use up to 3.0% of the funds for the administration of the projects.	Less: Receipts \$ Net Appropriation \$ FTE		\$ -
238 Aquariums Receipt Replacement Fund Code: xxxx	Requirements \$		
Provides funds for the aquariums to replace receipt losses resulting from closures during the COVID-19 pandemic.	Less: Receipts \$ Net Appropriation \$ FTE		\$
239 Roanoke Island Festival Park (RIFP) Receipt Replacement Fund Code: xxxx	Requirements \$	•	
Provides funds for RIFP to replace receipt losses resulting from closures during the COVID-19 pandemic.	Less: Receipts \$ Net Appropriation \$ FTE		\$
240 Transportation Museum Receipt Replacement Fund Code: xxxx	Requirements \$ Less: Receipts \$	*	
Provides funds for the Transportation Museum to replace receipt losses resulting from closures during the COVID-19 pandemic.	Net Appropriation \$		\$ -
241 Tryon Palace Receipt Replacement Fund Code: xxxx	Requirements \$ Less: Receipts \$	•	
Provides funds for Tryon Palace to replace receipt losses resulting from closures during the COVID-19 pandemic.	Net Appropriation \$		\$ -
242 USS North Carolina Battleship Commission Fund Code: xxxx	Requirements \$ Less: Receipts \$, ,	
Provides funds for the USS North Carolina Battleship Commission to replace receipt losses resulting from closures during the COVID-19 pandemic.	Net Appropriation \$		\$ -
243 Zoo Receipt Replacement Fund Code: xxxx	Requirements \$		
Provides funds for the Zoo to replace receipt losses resulting from closures during the COVID-19 pandemic.	Less: Receipts \$ Net Appropriation \$ FTE		\$
244 Moonshine and Motorsports Trails Fund Code: xxxx	Requirements \$		
Provides funds to create cultural trails related to moonshine and motorsports.	Less: Receipts \$ Net Appropriation \$ FTE		\$
245 NC Arts Council General Grants Fund Code: xxxx	Requirements \$ Less: Receipts \$, ,	
Provides funds to the NC Arts Council to provide grants to nonprofit arts organizations to address financial hardships, support programming, and ensure events and facilities are safe for the public.	Net Appropriation \$		\$ -
246 Grassroots Arts Grants Fund Code: xxxx	Requirements \$, ,	
Provides funds for the Arts Council to provide grants for economic assistance to local arts nonprofit organizations impacted by the COVID-19 pandemic.	Less: Receipts \$ Net Appropriation \$ FTE		\$
247 State Aid to Public Libraries Fund Code: xxxx	Requirements \$, ,	
Provides funds to the State Library to provide economic assistance grants to local libraries impacted by the COVID-19 pandemic.	Less: Receipts \$ Net Appropriation \$ FTE		\$

Conference Report on the Base, Capital and Expansion Budget			FY 2021-22	FY 2	022-23
248 Science Museum Grants Fund Code: xxxx	Requirements	\$	3,500,000NR		3,500,000NR
Provides funds for grants to local museums or science centers	Less: Receipts Net Appropriation	\$	3,500,000 NR	\$	3,500,000NR
impacted by the COVID-19 pandemic.	FTE	Ψ	-	Ψ	- -
249 NC Symphony Society	Requirements	\$	5,000,000NR	\$	_
Fund Code: xxxx	Less: Receipts	\$	5,000,000NR		-
Provides economic assistance to the NC Symphony Society, Inc., a nonprofit organization impacted by the COVID-19 pandemic.	Net Appropriation S	\$	-	\$	- -
250 NC Museum of History Foundation Fund Code: xxxx	Requirements	\$	3,000,000NR		-
Provides economic assistance to the NC Museum of History Foundation, a nonprofit organization impacted by the COVID-19 pandemic.	Less: Receipts Net Appropriation	\$ \$	3,000,000 NR	<u>*</u> —	<u>-</u>
	FTE		-	•	-
251 Carolina Ballet	Requirements	\$	4,000,000NR	\$	-
Fund Code: xxxx	Less: Receipts	\$	4,000,000 NR	\$	<u>-</u>
Provides economic assistance to the Carolina Ballet, Inc., a nonprofit organization impacted by the COVID-19 pandemic.	Net Appropriation FTE	\$	-	\$	-
252 Flat Rock Playhouse	Requirements	\$	100,000NR	\$	-
Fund Code: xxxx	Less: Receipts	\$	100,000NR	\$	<u>-</u>
Provides economic assistance to Flat Rock Playhouse, a nonprofit organization impacted by the COVID-19 pandemic.	Net Appropriation	\$	-	\$	-
	FTE		-		-
253 Laurel Ridge Camp, Conference, and Retreat Center Fund Code: xxxx	Requirements	\$	100,000NR	\$	-
Provides economic assistance to the Southern Province of the	Less: Receipts	\$	100,000 NR		-
Moravian Church, a nonprofit impacted by the COVID-19 pandemic, for the Laurel Ridge Camp, Conference, and Retreat Center.	Net Appropriation FTE	1 \$	-	\$	-
254 Natural Science Center of Greensboro	Requirements	\$	500,000NR	\$	-
Fund Code: xxxx	Less: Receipts	\$	500,000 NR		<u>-</u>
Provides economic assistance to the Natural Science Center of Greensboro, a nonprofit organization impacted by the COVID-19 pandemic.	Net Appropriation FTE	\$	- -	\$	- -
255 Paul J. Ciener Botanical Gardens	Requirements	\$	100,000NR	\$	-
Fund Code: xxxx Provides economic assistance to the Paul J. Ciener Botanical	Less: Receipts	\$	100,000NR		<u>-</u>
Gardens, a nonprofit organization impacted by the COVID-19 pandemic.	Net Appropriation FTE	\$	-	\$	-
256 The Lost Colony Fund Code: xxxx	Requirements	\$	500,000NR		-
Provides economic assistance to the Roanoke Island Historical Association, a nonprofit organization impacted by the COVID-19 pandemic, for the Lost Colony production.	Less: Receipts	\$ •	500,000 NR		-
	Net Appropriation FTE	1 🎝	-	\$	-
State Fiscal Recovery Fund Revised Budget	Requirements	\$	95,632,989 \$;	3,500,000
	Less: Receipts	\$	95,632,989 \$;	3,500,000
	Net Appropriation	\$	0 \$;	0
	FTE		-		

Departmentwide

Conference Report on the Base, Capital and Expansion Budget		FY 2021-22	FY	2022-23
257 Base Budget Correction	Requirements \$	(1,936,273) R	\$	(1,936,273)R
Eliminates an increase included in the base budget for information technology, postage, and motor fleet. Base	Less: Receipts \$ Net Appropriation \$		\$ \$	(1,936,273)
budget increases for these purposes are not allowed by the State Budget Act (G.S. 143C-1-1(d)(1c)).	FTE	-		-
258 Operating Expenses Provides additional funds for information technology,	Requirements Less: Receipts		\$ \$	1,188,523R -
telephone services, and postage throughout the Department.	Net Appropriation \$ FTE	1,188,523	\$	1,188,523
259 Motor Fleet	Requirements \$	537,166 R	\$	537,166R
Provides additional funds for motor fleet expenses throughout	Less: Receipts \$	•	. Ψ \$	-
the Department.	Net Appropriation \$	537,166	\$	537,166
260 Information Technology Rates	Doguiromento ¢	133,339 R	\$	133,339R
Adjusts funding based on the FY 2021-22 approved	Requirements \$ Less: Receipts \$	•	. Ψ \$	133,339K
Department of Information Technology rates. This amount reflects the net impact change in subscription rates and the	Net Appropriation \$	133,339	\$	133,339
change in service delivery rates.	FTE	-		-
Administration	Requirements \$	14,632,875	\$	14,632,875
Fund Code: 1110, 1120	Less: Receipts \$	484,295	\$	484,295
	Net Appropriation \$	14,148,580	\$	14,148,580
	FTE	72.870		72.870
261 Vacant Position	Requirements \$	(64,023) R	\$	(64,023)R
Fund Code: 1120	Less: Receipts \$		\$_	<u> </u>
Eliminates a position that has been vacant for more than 18 months. The position is as follows:	Net Appropriation \$		\$	(64,023)
60036042 Procurement Specialist I	FTE	(1.000)		(1.000)
Administration Revised Budget	Requirements \$	14,568,852	\$	14,568,852
· ·	Less: Receipts \$		\$	484,295
	Net Appropriation \$	14,084,557	\$	14,084,557
	FTE	71.870		71.870
African American Heritage Commission	Requirements \$	281,556	\$	281,556
Fund Code: 1207	Less: Receipts \$	-	\$	
	Net Appropriation \$	281,556	\$	281,556
	FTE	3.000		3.000
262 African American Heritage Commission Fund Code: 1207	Requirements \$ Less: Receipts \$	•	\$	135,000R
Provides funds for an Education and Interpretation Specialist. Funds are also provided for operating costs for Commission	Net Appropriation \$		\$	135,000 1.000
projects.		1.000		1.000
African American Heritage Commission Revised	Requirements \$	416,556	\$	416,556
Budget	Less: Receipts \$		\$	<u>-</u>
	Net Appropriation \$	416,556	\$	416,556
	FTE	4.000		4.000

Conference Report on the Base, Capital and Expansion Budget		FY 2021-22	<u>FY</u>	2022-23
American Indian Heritage Commission	Requirements		\$	-
Fund Code: 120X	•	-	\$	-
	Net Appropriation \$	-	\$	-
	FTE	-		-
263 American Indian Heritage Commission Fund Code: 120X	Requirements	250,000 F	₹ \$	250,000R
Provides funds for 2.0 positions to support the American	Less: Receipts	·	\$	_
Indian Heritage Commission.	Net Appropriation \$	250,000	\$	250,000
S .	FTE	2.000		2.000
American Indian Heritage Commission Revised Budget	Requirements	250,000	\$	250,000
	Less: Receipts	-	\$	<u>-</u>
	Net Appropriation \$	250,000	\$	250,000
	FTE	2.000		2.000
History	Requirements	30,786,470	\$	30,786,470
Fund Code: 1210, 1220, 1230, 1241, 1242, 1243, 1245, 1250, 1255, 1260, 1265, 1290, 12XX, 1500	Less: Receipts	2,009,887	\$	2,009,887
1230, 1233, 1260, 1263, 1290, 1288, 1300	Net Appropriation	28,776,583	\$	28,776,583
	FTE	416.169		416.169
264 Historic Sites Maintenance	Requirements	1,030,000 F	₹ \$	1,030,000R
Fund Code: 1241	Less: Receipts	<u> </u>	\$	_
Provides funding to create 2.0 new maintenance positions (Regional Supervisor and Vehicle/Equipment Repair Tech II).	Net Appropriation \$	1,030,000	\$	1,030,000
(Regional Supervisor and Vehicle/Equipment Repair Tech II). Additional funds are provided for supplies, equipment, and maintenance contracts, including pest control services, painting, and HVAC maintenance. The revised net appropriation for historic sites maintenance is \$1.3 million in each year of the biennium.	FTE	2.000		2.000
265 Historic Sites Disaster Equipment	Requirements	75,0001	NR \$	-
Fund Code: 1241	Less: Receipts	s	\$_	
Provides funds for generators and other disaster cleanup equipment to be shared among the State's 26 historic sites.	Net Appropriation S	75,000	\$	-
266 Historic Halifax	Requirements	5 71,573F	₹ \$	71,573R
Fund Code: 1241	•		\$	-
Provides funds for a site manager at the Historic Halifax State Historic Site.	Net Appropriation S	71,573	\$	71,573
HISTORIO ORG.	FTE	1.000		1.000
267 Roanoke Island Festival Park Transfer	Requirements	(19,417) F	₹ \$	(19,417)R
Fund Code: 1241	Less: Receipts	<u>-</u>	\$	
Eliminates a transfer to Roanoke Island Festival Park (54804).	Net Appropriation S	(19,417)	\$	(19,417)

Conference Report on the Base, Capital and Expansion Budget			FY 2021-22	<u>F`</u>	Y 2022-23
268 Roanoke Island Festival Park Fund Code: 12XX	Requirements Less: Receipts	\$ \$	614,930R	\$ \$	614,930R
Provides funds to transfer receipt supported positions at Roanoke Island Festival Park to General Fund support. These	Net Appropriation \$		614,930 8.000	\$	614,930 8.000
60083697 1.00 FTE Info. and Comm. Specialist II 60083689 1.00 FTE Executive Director 60083690 1.00 FTE Dir. of Guest Services and Operations 60083719 1.00 FTE General Utility Worker 60083722 1.00 FTE Historic Site Specialist 60083694 1.00 FTE Manager of Education and Interpretation 60083696 1.00 FTE Program Supervisor II 60083720 1.00 FTE Housekeeper					
269 Eastern Office Disaster Recovery Specialist Fund Code: 1230	Requirements Less: Receipts	\$ \$	102,431R -	\$ \$	102,431R -
Provides funds for an Archivist II position and associated operating costs for the Eastern Archives Office.	Net Appropriation FTE	\$	102,431 1.000	\$	102,431 1.000
270 Museum of History Positions Fund Code: 1500	Requirements Less: Receipts	\$ \$	125,825R	\$ \$	251,649R
Provides funds for 3.0 positions at the Museum of History: a public information officer, a textile conservator, and an artifacts handler.	Net Appropriation S	· -	125,825 3.000	\$	251,649 3.000
271 135th USCT Research Team Fund Code: 1230	Requirements	\$ \$	10,000NR	\$	-
Provides a directed grant to the 135th US Colored Troop (USCT) Research Team.	Less: Receipts Net Appropriation FTE	· -	10,000	»_ \$	
272 Alamance County Historical Museum Fund Code: 1500	Requirements	\$	25,000NR		-
Provides a directed grant to the Alamance County Historical Museum.	Less: Receipts Net Appropriation FTE	\$_ \$	25,000	\$_ \$	- - -
273 Brevard Station Museum Fund Code: 1500	•	\$ \$	10,000NR	\$	-
Provides a directed grant to Brevard Station Museum.	Less: Receipts Net Appropriation FTE	· –	10,000	\$	
274 Freedmen's Bureau Schoolhouse Fund Code: 1241	Requirements Less: Receipts	\$ \$	250,000NR	\$	-
Provides a directed grant to Johnston County for the Johnston County Heritage Center to renovate and restore the historic Freedmen's Bureau schoolhouse in Smithfield.	Net Appropriation FTE	: -	250,000	\$	
275 Freedom Monument Fund Code: 1241	Requirements Less: Receipts	\$ \$	650,000NR	\$	-
Provides a directed grant to the North Carolina Freedom Monument Project, Inc., to build a public sculpture park on land located between the Legislative Building and the Governor's Mansion in downtown Raleigh to commemorate historic and ongoing struggles for freedom in North Carolina and especially the enduring roles of African-Americans in the struggle for freedom in this State.	Net Appropriation FTE	: -	650,000	₹	

Conference Report on the Base, Capital and Expansion Budget		FY 2021-22	FY 2022-23
276 Hertford County Fund Code: 1500	Requirements \$ Less: Receipts \$	•	\$ -
Provides a directed grant to Hertford County.	Net Appropriation \$		\$ - -
277 High Point Preservation Society Fund Code: 1241	Requirements \$	•	\$ -
Provides a directed grant to High Point Preservation Society, Inc., to restore the John Coltrane House.	Less: Receipts \$ Net Appropriation \$ FTE		\$ -
278 International Civil Rights Center and Museum Fund Code: 1500	Requirements \$ Less: Receipts \$,	\$ - \$ -
Provides a directed grant to the International Civil Rights Center and Museum.	Net Appropriation \$		\$ -
279 NC Railway Museum Fund Code: 1500	Requirements \$ Less: Receipts \$	•	\$ - \$ -
Provides a directed grant to the NC Railway Museum, Inc.	Net Appropriation \$	50,000	\$ -
280 Old Salem Museum and Gardens Fund Code: 1241	Requirements \$ Less: Receipts \$,	\$ - \$ -
Provides a directed grant to Old Salem, Inc., for the Old Salem Museum and Gardens.	Net Appropriation \$		\$ -
281 Orange County Historical Museum Fund Code: 1500	Requirements \$ Less: Receipts \$	*	\$ - \$ -
Provides a directed grant to the Orange County Historical Museum to support the Museum's production of a documentary film memorializing the only Black high school in the Town of Hillsborough from 1936 through 1968.	Net Appropriation \$		\$ -
282 Pamlico County History Museum Fund Code: 1500	Requirements \$ Less: Receipts \$	•	\$ - \$ -
Provides funding for a directed grant to the Pamlico County History Museum.	Net Appropriation \$		\$ -
283 Textile Heritage Museum Fund Code: 1500	Requirements \$ Less: Receipts \$	•	\$ -
Provides a directed grant to the Textile Heritage Museum in Alamance County.	Less: Receipts \$ Net Appropriation \$ FTE		\$ - -
History Revised Budget	Requirements \$ Less: Receipts \$		
	Net Appropriation \$,,	
	FTE	431.169	431.169
Art Fund Code: 1320, 1330, 1340, 1355	Requirements \$ Less: Receipts \$		
	Net Appropriation \$		
	FTE	174.901	174.901
284 Museum of Art Equipment Fund Code: 1320	Requirements \$ Less: Receipts \$	•	\$ - \$ -
Provides additional funding for equipment.	Net Appropriation \$		\$ -

Conference Report on the Base, Capital and Expansion Budget			FY 2021-22	<u>F)</u>	<u>/ 2022-23</u>
285 NCMAKids Fund Code: 1320	Requirements	\$	250,000NR	\$	250,000NR
Budgets a transfer from the Department of Public Instruction	Less: Receipts	\$_	250,000 NR		250,000 NR
for a new online resource for children that will provide digital	Net Appropriation FTE	1 \$	-	\$	-
learning experiences and activities.	FIE		-		-
286 Southeastern Center for Contemporary Art (SECCA) Fund Code: 1320	Requirements	\$	140,000NR	\$	-
Provides additional operating funds for SECCA.	Less: Receipts	\$_	_	\$_	_
riovides additional operating failed for SESSA.	Net Appropriation	\$	140,000	\$	-
227.112.2	FTE		-		-
287 NC Symphony Fund Code: 1340	Requirements	\$	1,000,000R	\$	1,000,000R
Provides additional funds for the NC Symphony.	Less: Receipts	\$_	<u>-</u>	\$_	<u>-</u>
,,,,,,,,,,,,,,,,,,,,,,,,,,,,,,,,,,,,,,,	Net Appropriation FTE	1 \$	1,000,000	\$	1,000,000
	FIL		-		-
288 Symphony Challenge Grant Fund Code: 1340	Requirements	\$	2,000,000R	\$	2,000,000R
Provides funds for the Symphony Challenge Grant. This item	Less: Receipts	\$_		\$_	
was previously funded in Budget and Management - Special	Net Appropriation FTE	1 Þ	2,000,000	\$	2,000,000
Appropriations (13085-1022).	112				
289 Grassroots Arts Grants Fund Code: 1330	Requirements	\$	-	\$	1,000,000NR
Provides additional funds for grants to local Arts Councils.	Less: Receipts	\$_	<u>-</u>	\$_	<u>-</u>
The revised net appropriation for arts grants is \$2.8 million in	Net Appropriation	\$	-	\$	1,000,000
FY 2021-22 and \$3.8 million in FY 2022-23.	FTE		-		-
290 African American Cultural Art and History Center	Requirements	\$	25,000 NR	\$	-
Fund Code: 1330	Less: Receipts	\$_	<u>-</u>	\$_	<u>-</u>
Provides a directed grant to the African American Cultural Art and History Center in Alamance County.	Net Appropriation	\$	25,000	\$	-
	FTE		-		-
291 African American Pictorial Wall Fund Code: 1330	Requirements	\$	150,000 NR	\$	-
Provides a directed grant to the Umoja Group, Inc., to support	Less: Receipts	\$_	_	\$_	-
the African American pictorial wall to allow digitalization of the	Net Appropriation	\$	150,000	\$	-
wall's images and content, as well as preservation of the wall.	FTE		-		-
292 Alamance County Children's Museum	Requirements	\$	25,000 NR	\$	-
Fund Code: 1330	Less: Receipts	\$_	<u>-</u>	\$_	<u>-</u>
Provides a directed grant to the Alamance County Children's Museum.	Net Appropriation	\$	25,000	\$	-
	FTE		-		-
293 Davidson Community Players	Requirements	\$	100,000NR	\$	-
Fund Code: 1330 Provides a directed grant to the Davidson Community Players.	Less: Receipts	\$_	_	\$_	<u>-</u>
Flovides a directed grant to the Davidson Community Flayers.	Net Appropriation	\$	100,000	\$	-
	FTE		-		-
294 High Point Arts Council Fund Code: 1330	Requirements	\$	150,000 NR	\$	-
Provides a directed grant to the High Point Arts Council.	Less: Receipts	\$_	_	\$_	_
	Net Appropriation	\$	150,000	\$	-
	FTE		-		-
295 National Black Theater Festival Fund Code: 1330	Requirements	\$	25,000 NR	\$	-
Provides a directed grant to the NC Black Repertory	Less: Receipts	\$_	<u>-</u>	\$_	<u>-</u>
Company, Inc., to support activities related to the National	Net Appropriation	\$	25,000	\$	-
Black Theater Festival.	FTE		-		-

Conference Report on the Base, Capital and Expansion Budget		Ī	FY 2021-22	FY	2022-23
296 Piedmont Opera Fund Code: 1330	•	\$	25,000 NF		-
Provides a directed grant to the Piedmont Opera, Inc.	Less: Receipts Net Appropriation \$	\$_ \$	25,000	\$_ \$	<u>-</u>
	FTE	Ψ	-	Ψ	-
297 Reynolda House Fund Code: 1330	•	\$	20,000 NF		-
Provides a directed grant to Reynolda House, Inc., for the	Less: Receipts Net Appropriation	\$ \$	20,000	\$_ \$	-
Reynolda House Museum of American Art.	FTE	•	-	۳	- -
298 Union County Arts Council	Requirements	\$	100,000 NF	₹\$	_
Fund Code: 1330	•	\$	<u>-</u>	\$_	<u>-</u>
Provides a directed grant to the Union County Arts Council.	Net Appropriation S	\$	100,000	\$	-
	FTE		-		-
299 Will and Deni McIntyre Foundation	Requirements	\$	200,000 NF	₹\$	-
Fund Code: 1330	Less: Receipts	\$	<u>-</u>	\$_	<u>-</u>
Provides a directed grant to the Will and Deni McIntyre Foundation for a film project.	Net Appropriation \$	\$	200,000	\$	-
, ,	FTE		-		-
Art Revised Budget	Requirements	\$	26,258,274	\$	26,198,274
	Less: Receipts	\$	1,928,960	\$	1,928,960
	Net Appropriation	\$	24,329,314	\$	24,269,314
	FTE		174.901		174.901
State Library	Requirements	\$	25,971,366	\$	25,971,366
Fund Code: 1410, 1480, 1485, 1495	Less: Receipts	\$	5,155,940	\$	5,155,940
	Net Appropriation \$	\$	20,815,426	\$	20,815,426
	FTE		70.130		70.130
300 Kids Digital Library	Requirements	\$	300,000R	\$	300,000R
Fund Code: 1480 Provides funds for the Kids Digital Library.	Less: Receipts	\$ <u></u>		\$_	
Provides funds for the Rids Digital Library.	Net Appropriation \$	\$	300,000	\$	300,000
	FTE		-		-
301 State Aid to Public Libraries	Requirements	\$	-	\$	1,000,000NF
Fund Code: 1480 Provides additional funds for grants to local libraries in the	Less: Receipts	\$ <u>_</u>	<u>-</u>	\$_	-
second year of the biennium. The total State funds available for grants to local libraries is \$14.2 million in FY 2021-22 and \$15.2 million in FY 2022-23.	Net Appropriation S	\$	-	\$	1,000,000 -
302 Union County Libraries Fund Code: 1480	'	\$ \$	300,000 NF	₹ \$ \$	-
Provides a directed grant to Union County for expansion of the library system.	Net Appropriation S	_	300,000	\$	- -
State Library Revised Budget	Requirements	\$	26,571,366	\$	27,271,366
	·	\$		\$	5,155,940
	Net Appropriation \$	\$	21,415,426	\$	22,115,426

Conference Report on the Base, Capital and Expansion Budget		FY 2021-22	FY	2022-23
Attractions Fund Code: 1760, 1805, 1855	Requirements \$ Less: Receipts \$	- , ,	\$ \$	57,067,739 21,028,497
	Net Appropriation \$	36,039,242	\$	36,039,242
	FTE	593.251		593.251
303 Dueling Dinosaur Exhibit Fund Code: 1760	Requirements \$ Less: Receipts \$	197,000R	\$ \$	327,000R
Provides positions and operating funds for the new Dueling Dinosaur Laboratory Exhibit.	Net Appropriation \$	197,000 3.000	\$	327,000 3.000
304 MNS Equipment Fund Code: 1760	Requirements \$ Less: Receipts \$	•	R \$	-
Provides funding for replacement vehicles and equipment for various Museum exhibits and labs.	Net Appropriation \$		\$	-
305 Core Sound Waterfowl Museum Fund Code: 1760	Requirements \$ Less: Receipts \$	•	R \$	- -
Provides a directed grant to the Core Sound Waterfowl Museum.	Net Appropriation \$		\$	- -
306 Monroe Science Center Fund Code: 1760	Requirements \$ Less: Receipts \$	100,000 N	R \$	-
Provides a directed grant to the Town of Monroe for the Monroe Science Center project.	Net Appropriation \$	100,000	\$	
307 Vacant Position Fund Code: 1805	Requirements \$ Less: Receipts \$	(81,852)R	\$ \$	(81,852)R
Eliminates a position that has been vacant for more than 18 months. The position is as follows:	Net Appropriation \$	(81,852) (1.000)	\$	(81,852) (1.000)
60033305 User Support Analyst position				
308 NC Zoological Park Positions Fund Code: 1805	Requirements \$ Less: Receipts \$	•	\$ \$	305,166R
Provides position and operating funds for a Veterinarian, an Engineering Technician II, and a Museum Curator II. The revised net appropriation for the Zoo is \$12.5 million in each year of the biennium.	Net Appropriation \$ FTE	305,166 3.000	\$	305,166 3.000
Attractions Revised Budget	Requirements \$	57,938,053	\$	57,618,053
	Less: Receipts \$	21,028,497	\$	21,028,497
	Net Appropriation \$	36,909,556	\$	36,589,556
	FTE	598.251		598.251
Parks and Recreation Fund Code: 1680	Requirements \$ Less: Receipts \$		\$ \$	65,240,821 11,910,040
	Net Appropriation \$		\$	53,330,781
	FTE	508.500		508.500

Conference Report on the Base, Capital and Expansion Budget		į	FY 2021-22	FY 2022-23		
309 Parks Operating Reserves Fund Code: 1680	Requirements	\$	2,146,181 R 876,610 NR	\$	3,507,744R	
Provides funds for the positions and operational needs of parks that have been expanded or improved, including Carvers Creek, Eno River, Falls Lake, Hammocks Beach, Hanging Rock, Jockey's Ridge, Lake Norman, Morrow Mountain, Mount Mitchell, Pettigrew, Pisgah View, Salmon Creek, and Stone Mountain State Parks; Bob's Creek and Yellow Mountain State Natural Areas; and the Wilderness Gateway Trail. Staffing needs include additional park rangers, maintenance staff, and administrative support.	Less: Receipts Net Appropriation FTE	\$ \$	3,022,791 20.000	\$ \$	3,507,744 33.000	
310 Youth Conservation Corps Fund Code: 1680	Requirements	\$	200,000 R	\$	200,000R	
Provides funding for a year-round residential youth conservation corps crew.	Less: Receipts Net Appropriation FTE	\$ \$	200,000	\$ \$	200,000	
311 Parks and Recreation Trust Fund (PARTF) Grants Fund Code: 1680	Requirements Less: Receipts	\$ \$	8,000,000NR	\$ \$	8,000,000NR	
Provides additional funds for PARTF. These funds will be transferred to the PARTF special fund (24820-2235). The total available for grants from PARTF is \$24.2 million in each year of the biennium.	Net Appropriation	· —	8,000,000	\$	8,000,000	
312 Trail Coordinator Fund Code: 1680	Requirements Less: Receipts	\$ \$	95,018R	\$ \$	95,018R	
Provides position and operating costs for an additional Community Planner II for the NC Trails Program.	Net Appropriation		95,018 1.000	\$	95,018 1.000	
313 Trails Grants Fund Code: 1680	Requirements Less: Receipts	\$ \$	29,250,000NR 29,250,000NR		- -	
Provides funds for grants for State trails, including funds for planning, land acquisition, and construction. This item is supported by a transfer from the State Capital Infrastructure Fund (SCIF).	Net Appropriation		- - -	\$	<u>-</u> -	
314 Ecusta Trail Fund Code: 1680	Requirements	\$	500,000NR		-	
Provides a directed grant to the Friends of the Ecusta Trail for trail construction.	Less: Receipts Net Appropriation FTE	\$ \$	500,000	\$ \$	- - -	
Parks and Recreation Revised Budget	Requirements	\$	106,308,630		77,043,583	
	Less: Receipts Net Appropriation	\$ 1 \$	41,160,040 \$ 65,148,590 \$		11,910,040 65,133,543	
	FTE		529.500		542.500	
Land and Water Stewardship	Requirements	\$	15,424,979		15,424,979	
Fund Code: 1115, 1116, 1610	Less: Receipts	\$	227,988		227,988	
	Net Appropriation	\$	15,196,991	<u> </u>	15,196,991	
	FTE		22.000		22.000	
315 NC Land and Water Fund (NCLWF) Grants Fund Code: 1115	Requirements Less: Receipts	\$ \$	11,000,000NR	\$ \$	14,000,000NR -	
Provides additional funds for NCLWF grants. These funds will be transferred to the NCLWF special fund (24818-2002). The total amount available for NCLWF is \$24.2 million in FY 2021-22 and \$27.2 million in FY 2022-23.	Net Appropriation FTE	\$	11,000,000	\$	14,000,000	

Conference Report on the Base, Capital and Expansion Budget			FY 2021-22	E	Y 2022-23
Land and Water Stewardship Revised Budget	•	\$ \$	26,424,979 227,988	\$ \$	29,424,979 227,988
	Net Appropriation	\$	26,196,991	\$	29,196,991
	FTE		22.000		22.000
Reserves	Requirements	\$	278,069	\$	278,069
Fund Code: 1991, 1992	Less: Receipts	\$	224,296	\$	224,296
	Net Appropriation	\$	53,773	\$	53,773
	FTE		-		-
316 Roanoke Island Festival Park Transfer Fund Code: 1992	•	\$ \$	(53,773)R	\$ \$	(53,773)R
Eliminates a transfer to Roanoke Island Festival Park (54804).	Net Appropriation FTE	· -	(53,773)	\$	(53,773)
317 Carolina Balloon Festival Fund Code: 1992	•	\$ \$	50,000N	IR \$	-
Provides a directed grant to the National Balloon Rally Charities, Inc. for the Carolina Balloon Festival.	Net Appropriation FTE	· _	50,000	\$	-
318 John Coltrane International Jazz and Blues Festival Fund Code: 1992	•	\$ \$	1,000,000N	IR \$	-
Provides a directed grant to the Friends of John Coltrane, Inc., for the John Coltrane International Jazz and Blues Festival.	Net Appropriation FTE	· -	1,000,000	\$	-
319 NC Folk Festival	Requirements	\$	100,000 N	IR \$	-
Fund Code: 1992	•	\$_	<u> </u>	\$	
Provides a directed grant to the NC Folk Festival.	Net Appropriation FTE	\$	100,000	\$	-
Reserves Revised Budget	Requirements	\$	1,374,296	\$	224,296
	Less: Receipts	\$	224,296	\$	224,296
	Net Appropriation	\$	1,150,000	\$	0
	FTE		-		-
Total Legislative Changes					
		\$ \$	163,301,904 125,132,989		46,445,449 3,999,146
	Net Appropriation		38,168,915		42,446,303
	FTE		43.000		56.000
		\$	12,407,012	\$	17,722,221
	•	\$	25,761,903		24,724,082
	Net Appropriation	\$	38,168,915	\$	42,446,303
	FTE		43.000		56.000
Revised Budget		¢	204 024 052	¢	270 077 500
Revised Requirements Revised Receipts		\$ \$	394,934,053 167,852,892		278,077,598 46,719,049
Revised Net Appropriation		\$	227,081,161		231,358,549
Revised FTE			1,903.821		1,916.821

Natural and Cultural Resources - Roanoke Island Commission Budget Code 14802

General Fund Budget

	FY 2021-22	FY 2022-23
Base Budget		
Requirements	\$590,328	\$590,328
Receipts	-	-
Net Appropriation	\$590,328	\$590,328
Legislative Changes		
Requirements	(\$590,328)	(\$590,328)
Receipts	-	-
Net Appropriation	(\$590,328)	(\$590,328)
Revised Budget		
Requirements	-	-
Receipts	<u>-</u> _	-
Net Appropriation	\$0	\$0

General Fund FTE

Base Budget	-	-
Legislative Changes	-	-
Revised Budget	-	_

Summary of General Fund Appropriations Fiscal Year 2021-22 2021 Legislative Session

Natura	al and Cultural Resources - Roanoke Islan	d Commission								
Budget Code 14802 Base Budget			<u>Le</u>	gislative Change	<u>s</u>	<u>R</u>	Revised Budget			
Fund				Net			Net			Net
Code	Fund Name	Requirements	Receipts	Appropriation	Requirements	Receipts	Appropriation	Requirements	Receipts	Appropriation
1584	Roanoke Island Festival Park	590,328	-	590,328	(590,328)	=	(590,328)	-	-	-
Total		\$590,328	-	\$590,328	(\$590,328)	-	(\$590,328)	-	-	-

Summary of General Fund Appropriations Fiscal Year 2022-23 2021 Legislative Session

Natura	al and Cultural Resources - Roanoke Islan	d Commission								
Budget Code 14802 Base Budget			lget <u>Legislative Changes</u>			Revised Budget				
Fund				Net			Net			Net
Code	Fund Name	Requirements	Receipts	Appropriation	Requirements	Receipts	Appropriation	Requirements	Receipts	Appropriation
1584	Roanoke Island Festival Park	590,328	-	590,328	(590,328)	-	(590,328)	-	-	-
Total		\$590,328	-	\$590,328	(\$590,328)	-	(\$590,328)	-	-	-

Summary of General Fund Total Requirements FTE Fiscal Year 2021-22 2021 Legislative Session

ı tatul al	and Cultural Resources - Roanoke Islan	iu 001111111331011			
Budget	Code 14802	Base	Legislative	<u>Changes</u>	Revised
Fund Code	Fund Name	Total Requirements	Net Appropriation	Receipts	Total Requirements
1584	Roanoke Island Festival Park	-	-		-
Total F	TE	-	-		-

Summary of General Fund Total Requirements FTE Fiscal Year 2022-23 2021 Legislative Session

Natural	and Cultural Resources - Roanoke Island C	ommission			
Budget	Code 14802	Legislative	e Changes	Revised	
Fund Code	Fund Name	Total Requirements	Net Appropriation	Receipts	Total Requirements
1584	Roanoke Island Festival Park	-	-	-	-
Total F	TE		-		

14802-Natural and Cultural Resources - Roanoke Island Commission

Recommended Base Budget		FY 2021-22	<u>FY</u>	2022-23
Requirements	\$	590,328	\$	590,328
Less: Receipts	\$	-	\$	-
Net Appropriation	\$	590,328	\$	590,328
FTE		-		-
Legislative Changes				
Roanoke Island Commission Fund Code: 1584	Requirements \$ Less: Receipts \$,	\$ \$	590,328
	Net Appropriation \$	590,328	\$	590,328
	FTE	-		-
320 Roanoke Island Festival Park Fund Code: 1584	Requirements \$ Less: Receipts \$, ,	₹ \$	(590,328) F
Transfers funds for Roanoke Island Festival Park to a new fund code in DNCR. These funds were previously appropriated to the Roanoke Island Commission, but the Commission was abolished in Section 14.8 of S.L. 2017-57, Appropriations Act of 2017.	Net Appropriation \$ FTE	(590,328)	\$	(590,328)
Roanoke Island Commission Revised Budget	Requirements \$	-	\$	-
	Less: Receipts \$	-	\$	
	Net Appropriation \$	-	\$	-
	FTE	-		-
Total Legislative Changes				
	Requirements \$ Less: Receipts \$		\$ \$	(590,328) <u>-</u>
	Net Appropriation \$	(590,328)	\$	(590,328)
	FTE	-		-
	Recurring \$ Nonrecurring \$	` ' '	\$ \$	(590,328) <u>-</u>
	Net Appropriation \$	(590,328)	\$	(590,328)
	FTE	-		
Revised Budget				
Revised Requirements	\$	-	\$	-
Revised Receipts	\$	-	\$	-
Revised Net Appropriation	\$		\$	-

24818-Natural and Cultural Resources - NC Land and Water Fund (NCLWF)

		•	,		
			FY 2021-22	<u>F</u>	Y 2022-23
Recommended Base Budget					
Requirements		\$	17,751,747		17,751,747
Receipts		\$ <u> </u>	17,751,747	\$ <u> </u>	17,751,747
Net Appropriation from (Increase to) Fund Balance		\$		\$	<u>-</u>
FTE			-		<u>-</u>
Legislative Changes					
321 NCLWF Grants	Requirements	\$	11,000,000NF	₹\$	14,000,000NF
Budgets an additional transfer from the Division of Land and	Less: Receipts	\$	11,000,000NF	₹\$	14,000,000NI
Water Stewardship (14800-1115) for NCLWF grants.	Net Change	\$	-	\$	
	FTE		-		-
322 NCLWF Grants	Requirements	\$	37,500,000NF	₹\$	37,500,000NF
Adjusts the budget to reflect a transfer from the State Capital	Less: Receipts	\$	37,500,000NF		37,500,000 NF
and Infrastructure Fund (SCIF) (24001) for NCLWF grants.	Net Change	\$	-	\$	-
The Department may use up to 3% of these funds for administrative costs.	FTE		-		-
323 Floodplain Grants	Requirements	\$	15,000,000NF	₹\$	-
Budgets receipts from the State Emergency Response and	Less: Receipts	\$	15,000,000 NF	₹\$_	<u>-</u>
Disaster Relief Fund (SERDRF) for NCLWF grants in	Net Change	\$	-	\$	_
floodplains or wetland areas. The Department may use up to 3% of these funds for administrative costs.	FTE		-		-
Total Legislative Changes					
	Requirements	\$	63,500,000	\$	51,500,000
	Less: Receipts	\$	63,500,000	\$	51,500,000
	Net Change	\$	-	\$	-
	FTE		-		-
Revised Budget					
Revised Requirements		\$	81,251,747		69,251,747
Revised Receipts		\$	81,251,747		69,251,747
Revised Net Appropriation from (Increase to) Fund Balance		\$		\$	
Revised FTE			-		
Fund Balance Availability Statement					
Estimated Beginning Fund Balance		~	44,395,759	•	44,395,759
Less: Net Appropriation from (Increase to) Fund Balance		\$		\$	- 44 205 750
Estimated Year-End Fund Balance		\$	44,395,759	Þ	44,395,759

24820-Natural and Cultural Resources - Parks and Recreation Trust Fund (PARTF)

			FY 2021-22	FY 2022-23
Recommended Base Budget				
Requirements		\$	16,612,884 \$	16,612,884
Receipts		\$ _	17,668,033 \$	17,668,033
Net Appropriation from (Increase to) Fund Balance		\$_	(1,055,149) \$	(1,055,149)
FTE			-	-
Legislative Changes				
324 PARTF Grants	Requirements	\$	8,000,000NR	\$ 8,000,000NF
Budgets an additional transfer from the Division of Parks and	Less: Receipts	\$	8,000,000NR	
Recreation (14800-1680) for PARTF grants.	Net Change	\$	- ;	\$
	FTE		-	-
325 PARTF Grants	Requirements	\$	37,500,000NR	\$ 37,500,000NF
Adjusts the budget to reflect a transfer from the State Capital	Less: Receipts	\$	37,500,000NR	\$ 37,500,000NF
and Infrastructure Fund (SCIF) (24001) for PARTF grants.	Net Change	\$	- ;	\$
	FTE		-	-
326 Parks for Persons with Disabilities	Requirements	\$	10,000,000NR	\$ -
Budgets funds from the SCIF for grants to local governments	Less: Receipts	\$	10,000,000NR	\$ -
for parks for persons with disabilities.	Net Change	\$	- !	\$
	FTE		-	<u>-</u>
Total Legislative Changes				_
	Requirements	\$	55,500,000 \$	45,500,000
	Less: Receipts	\$	55,500,000 \$	45,500,000
	Net Change	\$	- \$	-
	FTE		-	-
Revised Budget				
Revised Requirements		\$	72,112,884 \$	62,112,884
Revised Receipts		\$	73,168,033 \$	63,168,033
Revised Net Appropriation from (Increase to) Fund Balance		\$	(1,055,149) \$	(1,055,149)
Revised FTE			-	-
Fund Balance Availability Statement				44
Estimated Beginning Fund Balance		•	15,400,163	16,455,312
Less: Net Appropriation from (Increase to) Fund Balance		<u>\$</u> \$	(1,055,149) \$	
Estimated Year-End Fund Balance		Þ	16,455,312 \$	17,510,461

Conference Report on the Base, Capital and Expansion Budget

54804-Natural and Cultural Resources - Enterprise

		<u> </u>	Y 2021-22	<u>F</u>	Y 2022-23
Recommended Base Budget					
Requirements		\$	1,976,426	\$	1,976,426
Receipts		\$	1,438,575	\$	1,438,575
Net Appropriation from (Increase to) Fund Balance		\$	537,851	\$	537,851
FTE			22.000		22.000
Legislative Changes					
Roanoke Island Festival Park Fund Code: 5800					
327 Receipt Adjustment	Requirements	\$	(663,518)R	\$	(663,518) R
Fund Code: 5800	Less: Receipts	\$	(663,518)R	\$	(663,518)R
Eliminates the receipts transferred from DNCR's General Fund	Net Change	\$	-	\$	-
budget and transfers positions to the General Fund.	FTE		(8.000)		(8.000)
Total Legislative Changes					
	Requirements	\$	(663,518)	\$	(663,518)
	Less: Receipts	\$	(663,518)	\$	(663,518)
	Net Change	\$	-	\$	-
	FTE		(8.000)		(8.000)
Revised Budget					
Revised Requirements		\$	1,312,908		1,312,908
Revised Receipts		\$	775,057	-	775,057
Revised Net Appropriation from (Increase to) Fund Balance		\$	537,851	_	537,851
Revised FTE			14.000		14.000
Fund Balance Availability Statement					
Estimated Beginning Fund Balance			1,888,527		1,350,676
Less: Net Appropriation from (Increase to) Fund Balance		\$	537,851		537,851
Estimated Year-End Fund Balance		\$	1,350,676	\$	812,825

Wildlife Resources Commission Budget Code 14350

General Fund Budget		
	FY 2021-22	FY 2022-23
Base Budget		
Requirements	\$94,382,144	\$94,382,144
Receipts	\$81,574,562	\$81,574,562
Net Appropriation	\$12,807,582	\$12,807,582
Legislative Changes		
Requirements	\$3,550,448	\$7,464,745
Receipts	\$3,486,263	\$24,561
Net Appropriation	\$64,185	\$7,440,184
Revised Budget		
Requirements	\$97,932,592	\$101,846,889
Receipts	\$85,060,825	\$81,599,123
Net Appropriation	\$12,871,767	\$20,247,766
Gene	eral Fund FTE	
Base Budget	655.000	655.000
Legislative Changes	-	
Revised Budget	655.000	655.000

Summary of General Fund Appropriations Fiscal Year 2021-22 2021 Legislative Session

Wildlife Resources Commission									
Budget Code 14350		Base Budget		Le	gislative Change	<u>s</u>		Revised Budget	
Fund			Net			Net			Net
Code Fund Name	Requirements	Receipts	Appropriation	Requirements	Receipts	Appropriation	Requirements	Receipts	Appropriation
1101 Administrative Policy and Regulation	2,370,253	2,100,261	269,992	-	-	-	2,370,253	2,100,261	269,992
1111 Controller's Office	1,246,802	1,139,716	107,086	-	-	-	1,246,802	1,139,716	107,086
1112 Customer Support Services	2,511,200	2,168,887	342,313	-	-	-	2,511,200	2,168,887	342,313
1113 Information Technology	2,420,601	1,967,528	453,073	-	-	-	2,420,601	1,967,528	453,073
1114 Watercraft Registration and Titling	1,345,993	1,293,460	52,533	-	-	-	1,345,993	1,293,460	52,533
1115 Purchasing and Distribution	464,964	477,937	(12,973)	_	-	-	464,964	477,937	(12,973)
1117 Human Resources	529,056	469,052	60,004	-	-	-	529,056	469,052	60,004
1121 Enforcement	28,097,336	22,568,489	5,528,847	-	-	-	28,097,336	22,568,489	5,528,847
1131 Wildlife Education	5,158,271	4,300,657	857,614	-	-	-	5,158,271	4,300,657	857,614
1135 Publications	1,153,882	1,228,554	(74,672)	-	-	-	1,153,882	1,228,554	(74,672)
1141 Inland Fisheries	7,320,454	7,063,946	256,508	-	-	-	7,320,454	7,063,946	256,508
1142 Aquatic Wildlife Diversity	1,234,199	1,127,535	106,664	-	-	-	1,234,199	1,127,535	106,664
1151 Wildlife Management	5,497,270	5,127,564	369,706	-	-	-	5,497,270	5,127,564	369,706
1152 Wildlife Diversity Program	2,800,988	2,475,671	325,317	-	-	-	2,800,988	2,475,671	325,317
1154 Waterfowl Program	240,933	221,320	19,613	-	-	-	240,933	221,320	19,613
1161 Engineering Water Access	9,080,619	8,595,966	484,653	1,500,000	1,500,000	-	10,580,619	10,095,966	484,653
1162 Engineering and Facilities Management	900,016	772,173	127,843	-	-	-	900,016	772,173	127,843
1166 Gamelands Operations and Maintenance	18,088,475	15,044,322	3,044,153	-	-	-	18,088,475	15,044,322	3,044,153
1167 Recovery and Sustainment Program	2,234,250	2,234,250	-	-	-	-	2,234,250	2,234,250	-
1171 Wildlife Appropriations	5,040	5,040	-	1,500,000	1,000,000	500,000	1,505,040	1,005,040	500,000
1181 Habitat Conservation	1,281,948	1,079,825	202,123	-	-	-	1,281,948	1,079,825	202,123
1191 Outdoor Heritage Advisory Council	399,594	112,409	287,185	-	-	-	399,594	112,409	287,185
xxxx State Fiscal Recovery Fund	-	-	-	986,263	986,263	-	986,263	986,263	-
Reserve for Salaries and Benefits									
N/A Compensation Increase Reserve	-	-	-	252,409	-	252,409	252,409	-	252,409
N/A Unfunded Liability Solvency Reserve	-		-	-	-	-	-	-	-
N/A State Retirement Contributions	-		-	92,870	-	92,870	92,870	-	92,870
N/A State Health Plan	-	-	-	88,687	-	88,687	88,687	-	88,687

Summary of General Fund Appropriations Fiscal Year 2021-22 2021 Legislative Session

Wildli	fe Resources Commission											
Budge	lget Code 14350 <u>Base Budget</u>				<u>Legislative Changes</u>				Revised Budget			
Fund				Net			Net			Net		
Code	Fund Name	Requirements	Receipts	Appropriation	Requirements	Receipts	Appropriation	Requirements	Receipts	Appropriation		
Depar	tmentwide											
N/A	Information Technology Rates	-	-	-	79,216	-	79,216	79,216	-	79,216		
N/A	Base Budget Correction	-	=	-	(948,997)	-	(948,997)	(948,997)	-	(948,997)		
Total		\$94,382,144	\$81,574,562	\$12,807,582	\$3,550,448	\$3,486,263	\$64,185	\$97,932,592	\$85,060,825	\$12,871,767		

Summary of General Fund Appropriations Fiscal Year 2022-23 2021 Legislative Session

Wildlife Resources Commission									
Budget Code 14350		Base Budget		<u>Le</u>	gislative Change	<u> </u>	<u>I</u>	Revised Budget	
Fund			Net			Net			Net
Code Fund Name	Requirements	Receipts	Appropriation	Requirements	Receipts	Appropriation	Requirements	Receipts	Appropriation
1101 Administrative Policy and Regulation	2,370,253	2,100,261	269,992	-	_	-	2,370,253	2,100,261	269,992
1111 Controller's Office	1,246,802	1,139,716	107,086	-	_	-	1,246,802	1,139,716	107,086
1112 Customer Support Services	2,511,200	2,168,887	342,313	-	-	-	2,511,200	2,168,887	342,313
1113 Information Technology	2,420,601	1,967,528	453,073	-	-	-	2,420,601	1,967,528	453,073
1114 Watercraft Registration and Titling	1,345,993	1,293,460	52,533	-	-		1,345,993	1,293,460	52,533
1115 Purchasing and Distribution	464,964	477,937	(12,973)	-	-	-	464,964	477,937	(12,973)
1117 Human Resources	529,056	469,052	60,004	-	-	-	529,056	469,052	60,004
1121 Enforcement	28,097,336	22,568,489	5,528,847	-	-	-	28,097,336	22,568,489	5,528,847
1131 Wildlife Education	5,158,271	4,300,657	857,614	-	-		5,158,271	4,300,657	857,614
1135 Publications	1,153,882	1,228,554	(74,672)	-	-		1,153,882	1,228,554	(74,672)
1141 Inland Fisheries	7,320,454	7,063,946	256,508	-	-		7,320,454	7,063,946	256,508
1142 Aquatic Wildlife Diversity	1,234,199	1,127,535	106,664	-	-	-	1,234,199	1,127,535	106,664
1151 Wildlife Management	5,497,270	5,127,564	369,706	-	-		5,497,270	5,127,564	369,706
1152 Wildlife Diversity Program	2,800,988	2,475,671	325,317	-	-	_	2,800,988	2,475,671	325,317
1154 Waterfowl Program	240,933	221,320	19,613	-	-		240,933	221,320	19,613
1161 Engineering Water Access	9,080,619	8,595,966	484,653	-	-		9,080,619	8,595,966	484,653
1162 Engineering and Facilities Management	900,016	772,173	127,843	-	-		900,016	772,173	127,843
1166 Gamelands Operations and Maintenance	18,088,475	15,044,322	3,044,153	-	-		18,088,475	15,044,322	3,044,153
1167 Recovery and Sustainment Program	2,234,250	2,234,250	=	-	-		2,234,250	2,234,250	-
1171 Wildlife Appropriations	5,040	5,040	=	7,500,000	-	7,500,000	7,505,040	5,040	7,500,000
1181 Habitat Conservation	1,281,948	1,079,825	202,123	-	-		1,281,948	1,079,825	202,123
1191 Outdoor Heritage Advisory Council	399,594	112,409	287,185	-	-		399,594	112,409	287,185
xxxx State Fiscal Recovery Fund	-	-	-	-	-	-	-	-	-
Reserve for Salaries and Benefits									
N/A Compensation Increase Reserve	-	-	-	504,818		504,818	504,818	-	504,818
N/A Unfunded Liability Solvency Reserve	-		-	24,561	24,561	-	24,561	24,561	-
N/A State Retirement Contributions	-	-	-	168,086	-	168,086	168,086		168,086
N/A State Health Plan	-	-	-	137,061	-	137,061	137,061	-	137,061

Summary of General Fund Appropriations Fiscal Year 2022-23 2021 Legislative Session

Wildli	fe Resources Commission										
Budge	et Code 14350		Base Budget			gislative Change	<u>s</u>	Revised Budget			
Fund Code		Requirements	Receipts	Net Appropriation	Requirements	Receipts	Net Appropriation	Requirements	Receipts	Net Appropriation	
Depar	rtmentwide										
N/A	Information Technology Rates	-	-	-	79,216	-	79,216	79,216	-	79,216	
N/A	Base Budget Correction	-	-	-	(948,997)	-	(948,997)	(948,997)	-	(948,997)	
Total		\$94,382,144	\$81,574,562	\$12,807,582	\$7,464,745	\$24,561	\$7,440,184	\$101,846,889	\$81,599,123	\$20,247,766	

Summary of General Fund Total Requirements FTE Fiscal Year 2021-22 2021 Legislative Session

Wildlife	Resources Commission				
Budget	Code 14350	Base	Legislative	Changes	Revised
Fund Code	Fund Name	Total Requirements	Net Appropriation	Receipts	Total Requirements
1101	Administrative Policy and Regulation	15.000	-	-	15.000
1111	Controller's Office	11.000	-	-	11.000
1112	Customer Support Services	19.000	-	-	19.000
1113	Information Technology	118.000	(10.000)	(90.000)	18.000
1114	Watercraft Registration and Titling	14.000	-	-	14.000
1115	Purchasing and Distribution	5.000	-	-	5.000
1117	Human Resources	(94.000)	10.000	90.000	6.000
1121	Enforcement	234.000	-	-	234.000
1131	Wildlife Education	41.000	-	-	41.000
1135	Publications	7.000	-	-	7.000
1141	Inland Fisheries	59.000	-	-	59.000
1142	Aquatic Wildlife Diversity	11.000	-	-	11.000
1151	Wildlife Management	37.000	-	-	37.000
1152	Wildlife Diversity Program	17.000	-	-	17.000
1154	Waterfowl Program	1.000	-	-	1.000
1161	Engineering Water Access	57.750	-	-	57.750
1162	Engineering and Facilities Management	4.000	-	-	4.000
1166	Gamelands Operations and Maintenance	82.250	-	-	82.250
1167	Recovery and Sustainment Program	-	-	-	
1171	Wildlife Appropriations	-	-	-	
1181	Habitat Conservation	13.000	-	-	13.000
1191	Outdoor Heritage Advisory Council	3.000	-	-	3.000
XXXX	State Fiscal Recovery Fund	-	-	-	
Total F	TE	655.000	-		655.000

Summary of General Fund Total Requirements FTE Fiscal Year 2022-23 2021 Legislative Session

· · · · · · · · · · · · · · · · · · ·	Resources Commission				
Budget	Code 14350	<u>Base</u>	<u>Legislative</u>	Changes	Revised
Fund Code	Fund Name	Total Requirements	Net Appropriation	Receipts	Total Requirements
1101	Administrative Policy and Regulation	15.000	-	-	15.000
1111	Controller's Office	11.000	-	-	11.000
1112	Customer Support Services	19.000	-	-	19.000
1113	Information Technology	118.000	(10.000)	(90.000)	18.000
1114	Watercraft Registration and Titling	14.000	-	-	14.000
1115	Purchasing and Distribution	5.000	-	-	5.000
1117	Human Resources	(94.000)	10.000	90.000	6.000
1121	Enforcement	234.000	-	-	234.000
1131	Wildlife Education	41.000	-	-	41.000
1135	Publications	7.000	-	-	7.000
1141	Inland Fisheries	59.000	-	-	59.000
1142	Aquatic Wildlife Diversity	11.000	-	-	11.000
1151	Wildlife Management	37.000	-	-	37.000
1152	Wildlife Diversity Program	17.000	-	-	17.000
1154	Waterfowl Program	1.000	-	-	1.000
1161	Engineering Water Access	57.750	-	-	57.750
1162	Engineering and Facilities Management	4.000	-	-	4.000
1166	Gamelands Operations and Maintenance	82.250	-	-	82.250
1167	Recovery and Sustainment Program	-	-	-	
1171	Wildlife Appropriations	-	-	-	
1181	Habitat Conservation	13.000	-	=	13.000
1191	Outdoor Heritage Advisory Council	3.000	-	=	3.000
xxxx	State Fiscal Recovery Fund	-	-	-	
Total F	TE	655.000	-	-	655.000

Conference Report on the Base, Capital and Expansion Budget

14350-Wildlife Resources Commission

Recommended Base Budget			FY 2021-22	FY	2022-23
Requirements	;	\$	94,382,144 \$		94,382,144
Less: Receipts	:	\$_	81,574,562 \$		81,574,562
Net Appropriation	;	\$	12,807,582 \$		12,807,582
FTE			655.000		655.000
Legislative Changes					
Reserve for Salaries and Benefits					
328 Compensation Increase Reserve	Requirements	\$	252,409R	\$	504,818R
Provides funding for an across-the-board salary increase of	Less: Receipts	\$	· ·	\$	-
2.5% effective July 1, 2021, and an additional across-the-	Net Appropriation	\$	252,409	\$ <u> </u>	504,818
board salary increase of 2.5% effective July 1, 2022.	FTE		-		-
329 State Retirement Contributions	Requirements	\$	43,749R	\$	96,707R
Increases the State's contribution for members of the	rtoquiiomonto	•	49,121 NR	•	71,379NI
Teachers' and State Employees' Retirement System (TSERS)	Less: Receipts	\$	<u>-</u>	\$	<u>-</u>
supported by the General Fund to fund the actuarially determined contribution and retiree medical premiums, and to	Net Appropriation	\$	92,870	\$	168,086
provide one-time cost-of-living supplements to retirees of 2%	FTE		-		-
in FY 2021-22 and 3% in FY 2022-23.					
330 State Health Plan	Requirements	\$	88,687R	\$	137,061 R
Provides additional funding to continue health benefit	Less: Receipts	\$	<u>-</u> :	\$	<u>-</u>
coverage for enrolled active employees supported by the General Fund for the 2021-23 fiscal biennium.	Net Appropriation	\$	88,687	\$	137,061
Constant and for the Lett 25 hood blomman.	FTE		-		-
331 Unfunded Liability Solvency Reserve	Requirements	\$	- :	\$	24,561NI
Allocates funds from the Unfunded Liability Solvency Reserve	Less: Receipts	\$		\$	24,561 NI
to pay additional contributions to the Teachers' and State Employees' Retirement System and Retiree Health Benefit	Net Appropriation	\$	- ;	\$ <u> </u>	
Fund.	FTE		-		-
State Fiscal Recovery Fund	Requirements	\$	- \$		
Fund Code: xxxx	Less: Receipts	φ \$	- \$		-
	· · · · · ·		- \$		
	Net Appropriation	Ф	- ψ		
	FTE		-		-
332 State Fiscal Recovery Fund - Premium Pay Bonuses	Requirements	\$	986,263NR \$	\$	_
Fund Code: xxxx	Less: Receipts	\$	986,263NR \$		-
Provides a \$1,000 bonus for full-time State employees and local education employees, regardless of funding source.	Net Appropriation	\$	- ;	\$	-
Also provides an additional \$500 bonus to employees in at	FTE		-		-
least one of the following employee groups: 1) Employees					
with an annual salary of less than \$75,000, 2) Law enforcement officers, 3) Employees in the Department of					
Public Safety, Division of Adult Correction and Juvenile					
Justice, with job duties requiring frequent in-person contact,					
or 4) Employees of the Department of Health and Human Services in a position at a 24-hour residential or treatment					
facility.					
•					

Conference Report on the Base, Capital and Expansion Budget		<u> </u>	Y 2021-22	<u>FY</u>	2022-23
State Fiscal Recovery Fund Revised Budget		\$ \$	986,263 986,263	\$ \$	- -
	Net Appropriation	\$	0	\$	-
	FTE		-		-
Departmentwide					
333 Base Budget Correction	Danvinananta	¢	(0.40, 00 .7) D	•	(0.40, 007) D
Adjusts the base budget to accurately reflect the Wildlife	•	\$ \$	(948,997) R -	. \$ \$	(948,997)R
Resources Commission (WRC) budget.	Net Appropriation FTE	:	(948,997)	\$	(948,997)
334 Information Technology Rates	Requirements	\$	79,216R	\$	79,216R
Adjusts funding based on the FY 2021-22 approved	•	\$	-	\$	-
Department of Information Technology rates. This amount reflects the net impact change in subscription rates and the change in service delivery rates.	Net Appropriation FTE	\$	79,216 -	\$	79,216 -
Administration	Requirements	\$	4,146,111	\$	4,146,111
Fund Code: 1101, 1111, 1116, 1117	Less: Receipts	\$	3,709,029	\$	3,709,029
	Net Appropriation	\$	437,082	\$	437,082
	FTE		(68.000)		(68.000)
335 Base Budget Correction	Requirements	\$	<u>-</u>	\$	-
Fund Code: 1117 Adjusts the base budget to accurately reflect the total FTE for		\$		\$_	
fund code 1117.	Net Appropriation	\$	-	\$	-
	FTE		100.000		100.000
Administration Revised Budget	•	\$	4,146,111	\$	4,146,111
	Less: Receipts	\$	3,709,029	\$	3,709,029
	Net Appropriation	\$	437,082	\$	437,082
	FTE		32.000		32.000
Conservation	Requirements	\$	48,707,378	\$	48,707,378
Fund Code: 1121, 1141, 1142, 1151, 1152, 1154, 1167, 1181	Less: Receipts	\$	41,898,600	\$	41,898,600
	Net Appropriation	\$	6,808,778	\$	6,808,778
	FTE		372.000		372.000
336 No direct change	Requirements	\$	-	\$	-
		\$	<u>-</u>	\$	<u>-</u>
	Net Appropriation	\$		\$	
	FTE		<u> </u>		<u> </u>
Conservation Revised Budget		\$	48,707,378	\$	48,707,378
	Less: Receipts	\$	41,898,600	\$	41,898,600
	Net Appropriation	\$	6,808,778	\$	6,808,778
	FTE		372.000		372.000

Conference Report on the Base, Capital and Expansion Budget		FY 2021-22	<u>FY</u>	2022-23
Education and Public Engagement	Requirements \$	10,568,940	\$	10,568,940
Fund Code: 1112, 1114, 1131, 1135, 1191	Less: Receipts \$	9,103,967	\$	9,103,967
	Net Appropriation \$	1,464,973	\$	1,464,973
	FTE	84.000		84.000
337 No direct change	Requirements \$	-	\$	_
	Less: Receipts \$	<u>-</u>	\$	-
	Net Appropriation \$		\$	-
	FTE	-		-
Education and Public Engagement Revised Budget	Requirements \$	-,,-	\$	10,568,940
	Less: Receipts \$	9,103,967	\$	9,103,967
	Net Appropriation \$	1,464,973	\$	1,464,973
	FTE	84.000		84.000
Operations	Requirements \$	30,954,675	\$	30,954,675
Fund Code: 1113, 1115, 1161, 1162, 1166	Less: Receipts \$	26,857,926	\$	26,857,926
	Net Appropriation \$	4,096,749	\$	4,096,749
	FTE	267.000		267.000
338 Base Budget Correction	Requirements \$	-	\$	-
Fund Code: 1113	Less: Receipts \$	-	\$	-
Adjusts the base budget to accurately reflect the total FTE for fund code 1113.	Net Appropriation \$	-	\$	-
and code 1116.	FTE	(100.000)		(100.000)
339 Abandoned and Derelict Vessels	Requirements \$	1,500,000	NR \$	-
Fund Code: 1161	Less: Receipts \$	1,500,000	NR \$	<u>-</u>
Budgets receipts from the State Emergency Response and Disaster Relief Fund (SERDRF) for the removal of the	Net Appropriation \$	-	\$	-
remaining abandoned and derelict vessels identified following natural disasters since 2018.	FTE	-		-
Operations Revised Budget	Requirements \$	32,454,675	\$	30,954,675
	Less: Receipts \$		\$	26,857,926
	Net Appropriation \$	4,096,749	\$	4,096,749
	FTE	167.000		167.000
Reserves	Requirements \$	5,040	\$	5,040
Fund Code: 1171	Less: Receipts \$	5,040	\$	5,040
	Net Appropriation \$	0	\$	0
	FTE	-		<u> </u>
340 Lake Rim	Requirements \$	500,0001	NR \$	-
Fund Code: 1171	Less: Receipts \$	500,000	NR \$	-
Budgets receipts from the SERDRF for the Lake Rim sediment and stream bank hardening project.	Net Appropriation \$	-	\$	-
	FTE	-		-
341 Chronic Wasting Disease Fund Code: 1171	Requirements \$	500,000	NR \$	-
Provides funds for Chronic Wasting Disease surveillance and	Less: Receipts \$		\$	
response.	Net Appropriation \$	500,000	\$	-
·	FTE	-		-

Conference Report on the Base, Capital and Expansion Budget			FY 2021-22	<u>F)</u>	<u>Y 2022-23</u>
342 Dam Removal Fund Code: 1171	Requirements Less: Receipts	\$ \$	-	\$ \$	7,200,000NR
Provides funds for the removal of high hazard dams in the mountain region of the State.	Net Appropriation		- - -	\$	7,200,000
343 Lake Hosea Dam Repair Fund Code: 1171	Requirements	\$ \$	-	\$ \$	300,000NR
Provides funds to repair the dam at Lake Hosea.	Less: Receipts Net Appropriation FTE			\$	300,000
344 Dam Repairs Fund Code: 1171	Requirements Less: Receipts	\$ \$	500,000 NR 500,000 NR		- -
Budgets receipts from the SERDRF for dam repairs for dams affected by Tropical Storm Fred.	Net Appropriation		- -	\$	<u>-</u> -
Reserves Revised Budget	Requirements	\$	1,505,040	\$	7,505,040
	Less: Receipts	\$	1,005,040	\$	5,040
	Net Appropriation	n \$	500,000	\$	7,500,000
	FTE		-		-
Total Legislative Changes		_		_	
Total Legislative Changes	Requirements	\$	3,550,448		7,464,745
Total Legislative Changes	Less: Receipts	\$	3,486,263	\$	24,561
Total Legislative Changes	•	\$		\$	
Total Legislative Changes	Less: Receipts	\$	3,486,263	\$	24,561
Total Legislative Changes	Less: Receipts Net Appropriation	\$	3,486,263	\$	24,561
Total Legislative Changes	Less: Receipts Net Appropriation FTE	\$ n \$	3,486,263 64,185	\$ \$ \$	7,440,184
Total Legislative Changes	Less: Receipts Net Appropriation FTE Recurring	\$ n \$ \$	3,486,263 64,185 - (484,936)	\$ \$ \$ \$	24,561 7,440,184 - (131,195)
Total Legislative Changes	Less: Receipts Net Appropriation FTE Recurring Nonrecurring	\$ n \$ \$	3,486,263 64,185 (484,936) 549,121	\$ \$ \$ \$	24,561 7,440,184 - (131,195) 7,571,379
Total Legislative Changes Revised Budget	Less: Receipts Net Appropriation FTE Recurring Nonrecurring Net Appropriation	\$ n \$ \$	3,486,263 64,185 (484,936) 549,121	\$ \$ \$ \$	24,561 7,440,184 - (131,195) 7,571,379
	Less: Receipts Net Appropriation FTE Recurring Nonrecurring Net Appropriation	\$ n \$ \$	3,486,263 64,185 (484,936) 549,121	\$ \$ \$ \$	24,561 7,440,184 - (131,195) 7,571,379
Revised Budget Revised Requirements Revised Receipts	Less: Receipts Net Appropriation FTE Recurring Nonrecurring Net Appropriation	\$ \$ \$ \$ \$ \$ \$ \$ \$	3,486,263 64,185 (484,936) 549,121 64,185 97,932,592 85,060,825	\$ \$ \$ \$ \$ \$ \$	24,561 7,440,184 (131,195) 7,571,379 7,440,184
Revised Budget Revised Requirements	Less: Receipts Net Appropriation FTE Recurring Nonrecurring Net Appropriation	\$ \$ \$ \$ \$	3,486,263 64,185 (484,936) 549,121 64,185	\$ \$ \$ \$ \$ \$ \$	24,561 7,440,184 (131,195) 7,571,379 7,440,184

Justice and Public Safety Section E

Administrative Office of the Courts Budget Code 12000

Gener	al Fund Budge	et
	FY 2021-22	FY 2022-23
Base Budget		
Requirements	\$606,039,793	\$606,039,793
Receipts	\$1,221,050	\$1,221,050
Net Appropriation	\$604,818,743	\$604,818,743
Legislative Changes		
Requirements	\$112,597,023	\$85,682,981
Receipts	\$45,047,597	\$1,177,027
Net Appropriation	\$67,549,426	\$84,505,954
Revised Budget		
Requirements	\$718,636,816	\$691,722,774
Receipts	\$46,268,647	\$2,398,077
Net Appropriation	\$672,368,169	\$689,324,697
Gen	eral Fund FTE	
Base Budget	5,970.250	5,970.250
Legislative Changes	144.000	149.000
Revised Budget	6,114.250	6,119.250

Summary of General Fund Appropriations Fiscal Year 2021-22 2021 Legislative Session

Admir	nistrative Office of the Courts									
Budge	et Code 12000		Base Budget		<u>Le</u>	gislative Change	<u>s</u>		Revised Budget	
Fund				Net			Net			Net
Code	Fund Name	Requirements	Receipts	Appropriation	Requirements	Receipts	Appropriation	Requirements	Receipts	Appropriation
1100	Administration and Services	57,385,215	633,718	56,751,497	27,074,659	-	27,074,659	84,459,874	633,718	83,826,156
1200	Appellate Division	16,693,507	-	16,693,507	=	=	-	16,693,507	-	16,693,507
1300	Trial Court Division	377,759,894	-	377,759,894	1,660,742	-	1,660,742	379,420,636	-	379,420,636
1410	Specialty Services and Programs	25,096,504	186,832	24,909,672	3,255,330	-	3,255,330	28,351,834	186,832	28,165,002
1600	District Attorney	126,683,685	400,500	126,283,185	10,971,298	-	10,971,298	137,654,983	400,500	137,254,483
1700	Independent Commissions	2,420,988	=	2,420,988	862,352		862,352	3,283,340	-	3,283,340
XXXX	State Fiscal Recovery Fund	-	-	-	45,047,597	45,047,597	-	45,047,597	45,047,597	-
Reser	ve for Salaries and Benefits									
N/A	Unfunded Liability Solvency Reserve	-	-	-	-	-	-	-	-	-
N/A	State Retirement Contributions	-	-	-	3,673,759	-	3,673,759	3,673,759	-	3,673,759
N/A	State Health Plan	-	-	-	4,127,681	-	4,127,681	4,127,681	-	4,127,681
N/A	Judicial Support Staff	-	-	-	811,000	-	811,000	811,000	-	811,000
N/A	Consolidated Judicial Retirement Contributi	-	-	-	2,427,408	-	2,427,408	2,427,408	-	2,427,408
N/A	Compensation Increase Reserve	-	-	-	12,685,197	-	12,685,197	12,685,197	-	12,685,197
Total		\$606,039,793	\$1,221,050	\$604,818,743	\$112,597,023	\$45,047,597	\$67,549,426	\$718,636,816	\$46,268,647	\$672,368,169

Summary of General Fund Appropriations Fiscal Year 2022-23 2021 Legislative Session

Admir	nistrative Office of the Courts											
Budge	et Code 12000		Base Budget		<u>Le</u>	gislative Change	<u>s</u>	J	Revised Budget	<u>jet</u>		
Fund				Net			Net			Net		
Code	Fund Name	Requirements	Receipts	Appropriation	Requirements	Receipts	Appropriation	Requirements	Receipts	Appropriation		
1100	Administration and Services	57,385,215	633,718	56,751,497	14,588,505	-	14,588,505	71,973,720	633,718	71,340,002		
1200	Appellate Division	16,693,507	=	16,693,507	-	=	-	16,693,507	-	16,693,507		
1300	Trial Court Division	377,759,894	-	377,759,894	3,283,518	-	3,283,518	381,043,412	-	381,043,412		
1410	Specialty Services and Programs	25,096,504	186,832	24,909,672	4,247,320	-	4,247,320	29,343,824	186,832	29,156,992		
1600	District Attorney	126,683,685	400,500	126,283,185	15,231,505	-	15,231,505	141,915,190	400,500	141,514,690		
1700	Independent Commissions	2,420,988	-	2,420,988	5,822,336	-	5,822,336	8,243,324	-	8,243,324		
xxxx	State Fiscal Recovery Fund	-	-	-	-	-	-	-	-	-		
Reser	ve for Salaries and Benefits											
N/A	Unfunded Liability Solvency Reserve	-	-	=	1,177,027	1,177,027	-	1,177,027	1,177,027	-		
N/A	State Retirement Contributions	-	-	=	6,649,200	-	6,649,200	6,649,200	-	6,649,200		
N/A	State Health Plan	-	-	=	6,379,144	-	6,379,144	6,379,144	-	6,379,144		
N/A	Judicial Support Staff	-	-	=	811,000	-	811,000	811,000	-	811,000		
N/A	Consolidated Judicial Retirement Contributi	-	-	=	2,123,031	-	2,123,031	2,123,031	-	2,123,031		
N/A	Compensation Increase Reserve	-	-	-	25,370,395	-	25,370,395	25,370,395	-	25,370,395		
Total		\$606,039,793	\$1,221,050	\$604,818,743	\$85,682,981	\$1,177,027	\$84,505,954	\$691,722,774	\$2,398,077	\$689,324,697		

Summary of General Fund Total Requirements FTE Fiscal Year 2021-22 2021 Legislative Session

Admini	strative Office of the Courts				
Budget Code 12000		Base	Base Legislative		Revised
Fund Code	Fund Name	Total Net Fund Name Requirements Appropriation		Receipts	Total Requirements
1100	Administration and Services	268.500	68.000	-	336.500
1200	Appellate Division	130.000	-	-	130.000
1300	Trial Court Division	4,116.950	16.000	-	4,132.950
1410	Specialty Services and Programs	254.550	20.000	-	274.550
1600	District Attorney	1,178.500	34.000	-	1,212.500
1700	Independent Commissions	21.750	6.000	-	27.750
XXXX	State Fiscal Recovery Fund	-	-	-	
Total F	TE	5,970.250	144.000	-	6,114.250

Summary of General Fund Total Requirements FTE Fiscal Year 2022-23 2021 Legislative Session

Admini	strative Office of the Courts				
Budget Code 12000		<u>Base</u>	<u>Legislative</u>	Changes	Revised
Fund Code	Fund Name	Total Requirements	Net Appropriation	Receipts	Total Requirements
1100	Administration and Services	268.500	68.000	-	336.500
1200	Appellate Division	130.000	-	-	130.000
1300	Trial Court Division	4,116.950	21.000	-	4,137.950
1410	Specialty Services and Programs	254.550	20.000	-	274.550
1600	District Attorney	1,178.500	34.000	-	1,212.500
1700	Independent Commissions	21.750	6.000	-	27.750
XXXX	State Fiscal Recovery Fund	-	-	-	
Total F	TE	5,970.250	149.000	-	6,119.250

Re	commended Base Budget			FY 2021-22	FY 2022-23		
Re	quirements		\$	606,039,793 \$		606,039,793	
Le	ss: Receipts		\$_	1,221,050 \$		1,221,050	
Ne	t Appropriation		\$_	604,818,743 \$		604,818,743	
FΤ	E			5,970.250		5,970.250	
Le	egislative Changes						
Re	serve for Salaries and Benefits						
1	Compensation Increase Reserve	Requirements	\$	12,685,197R	\$	25,370,395R	
	Provides funding for an across-the-board salary increase of	Less: Receipts	\$	-	\$	-	
	2.5% effective July 1, 2021, and an additional across-the- board salary increase of 2.5% effective July 1, 2022.	Net Appropriation	\$	12,685,197	\$	25,370,395	
	board salary increase of 2.5% effective July 1, 2022.	FTE		-		-	
2	Judicial Support Staff	Requirements	\$	811,000R	\$	811,000R	
	Provides funding for salary and position classification	Less: Receipts	\$	-	\$	-	
	adjustments for judicial support staff.	Net Appropriation	1 \$	811,000	\$	811,000	
		FTE		-		-	
3	State Retirement Contributions	Requirements	\$	1,730,614R	\$	3,825,567R	
	Increases the State's contribution for members of the	requirements	•	1,943,145NR	*	2,823,633NF	
	Teachers' and State Employees' Retirement System (TSERS)	Less: Receipts	\$	<u>-</u>	\$_	<u>-</u>	
	supported by the General Fund to fund the actuarially determined contribution and retiree medical premiums, and to	Net Appropriation	1 \$	3,673,759	\$	6,649,200	
provide one-time cost-of-living supplements to retirees of 2% in FY 2021-22 and 3% in FY 2022-23.	FTE		-		-		
4	Consolidated Judicial Retirement Contributions	Requirements	\$	1,422,963R	¢	388,081R	
	Increases the State's contribution for members of the	Less: Receipts Net Appropriation	۳	1,004,445NR	۳	1,734,950NF	
	Consolidated Judicial Retirement System (CJRS) supported		\$	-	\$	-	
	by the General Fund to fund the actuarially determined contribution and retiree medical premiums, and to provide		n \$	2,427,408	\$	2,123,031	
	one-time cost-of-living supplements to retirees of 2% in FY 2021-22 and 3% in FY 2022-23.			-		-	
5	State Health Plan		_	_	_	_	
•	Provides additional funding to continue health benefit	Requirements	\$	4,127,681 R	\$	6,379,144R	
	coverage for enrolled active employees supported by the	Less: Receipts Net Appropriation	\$_ . \$	4,127,681	\$_ \$	6,379,144	
	General Fund for the 2021-23 fiscal biennium.	FTE	ıΨ	4,127,001	Ψ	0,379,144	
6	Unfunded Liability Solvency Reserve		_				
-	Allocates funds from the Unfunded Liability Solvency Reserve	Requirements	\$ \$	-	\$ \$	1,177,027NF	
	to pay additional contributions to the Teachers' and State	Less: Receipts Net Appropriation	-		φ \$	1,177,027NF	
Emp	mployees' Retirement System and Retiree Health Benefit fund.	FTE	ıΨ	-	۳	-	
	Tulid.						
St	ate Fiscal Recovery Fund	Requirements	\$	- \$	<u> </u>		
	nd Code: xxxx	Less: Receipts	\$	- \$	5_		
		Net Appropriation	1 \$	- \$;	-	
		FTE					

Conference Report on the Base, Capital and Expansion Budget

7 State Fiscal Recovery Fund - Premium Pay Bonuses Fund Code: xxxx

Provides a \$1,000 bonus for full-time State employees and local education employees, regardless of funding source. Also provides an additional \$500 bonus to employees in at least one of the following employee groups: 1) Employees with an annual salary of less than \$75,000, 2) Law enforcement officers, 3) Employees in the Department of Public Safety, Division of Adult Correction and Juvenile Justice, with job duties requiring frequent in-person contact, or 4) Employees of the Department of Health and Human Services in a position at a 24-hour residential or treatment facility.

Requirements 9,658,157NR \$ Less: Receipts 9,658,157NR \$ Net Appropriation \$ FTE

FY 2022-23

FY 2021-22

8 Personal Protective Equipment Fund Code: xxxx

Provides funding for personal protective equipment for court personnel due to the COVID-19 pandemic.

9 Mobile WiFi Hotspot Equipment Fund Code: xxxx

Provides funding for mobile WiFi hotspot devices to promote social distancing through remote work capabilities due to the COVID-19 pandemic.

10 Video Conferencing for Courtroom Proceedings Fund Code: xxxx

Provides funding for video conferencing equipment to enhance courtroom proceedings by encouraging social distancing due to the COVID-19 pandemic.

11 Court Overtime Expenses Fund Code: xxxx

Provides funding for overtime expenses to assist with court docket backlogs related to the COVID-19 pandemic.

12 Temporary Courthouse Resources Fund Code: xxxx

Provides funding for temporary court support personnel to address the court docket backlog due to the COVID-19 pandemic.

13 Human Trafficking Grants Fund Code: xxxx

Provides funding to the Human Trafficking Commission for a grant program to provide economic assistance and enhanced services for victims of human trafficking to mitigate the increased risk of human trafficking due to the COVID-19 pandemic.

14 Economic Assistance Funds Fund Code: xxxx

Provides funding to the Human Trafficking Commission for a grant program to reduce the negative economic impact of the COVID-19 pandemic on organizations that provide services to victims of domestic violence and sexual assault across the State.

Requirements	\$	200,000NR	\$	_
Less: Receipts	\$	200,000NR		-
Net Appropriation	\$	-	\$	-
FTE		-		-
Requirements	\$	300,000 NR	\$	_
Less: Receipts	\$	300,000 NR		_
Net Appropriation	<u>\$</u> —	-	\$	
FTE		-		-
Requirements	\$	4,755,600NR	\$	-
Less: Receipts	\$	4,755,600NR	\$	-
Net Appropriation	\$	-	\$	-
FTE		-		-
Requirements	\$	3,936,330NR	\$	-
Less: Receipts	\$	3,936,330NR		-
Net Appropriation	\$		\$	-
FTE		-		-
Requirements	\$	2,397,510NR	\$	-
Less: Receipts	\$ <u></u>	2,397,510NR	_	-
Net Appropriation	\$	-	\$	-
FTE		-		-
Requirements	\$	8,800,000NR	\$	-
Less: Receipts	\$	8,800,000NR	\$_	-
Net Appropriation	\$	-	\$	-
FTE		-		-
Requirements	\$	15,000,000NR	\$	_
Less: Receipts	\$	15,000,000NR		=
Net Appropriation	\$	-,,	\$	-
FTE		-		-
Requirements	\$	45,047,597	;	-
Less: Receipts	\$	45,047,597	;	<u>-</u>
Net Appropriation	\$	0 \$;	-

Administrative Office of the Courts E 7

FTE

Co	nference Report on the Base, Capital and Expansion Budget			FY 2021-22		FY	2022-23
	ministration nd Code: 1100	Requirements Less: Receipts	\$ \$	57,385,215 633,718	\$		57,385,215 633,718
		Net Appropriation	\$	56,751,497	\$		56,751,497
		FTE		268.500			268.500
15	Base Budget Correction Fund Code: 1100	Requirements Less: Receipts	\$ \$	(247,221)R		\$ \$	(247,221)R
	Eliminates an increase included in the base budget for internal service adjustments. Base budget increases for this purpose are not allowed by the State Budget Act (G.S. 143C-1.1(d) (1c)).	Net Appropriation FTE	· -	(247,221)		\$	(247,221)
16	Base Budget Correction Fund Code: 1100	Requirements	\$	247,221R		\$	247,221R
	Budgets a department-wide increase for internal service adjustments.	Less: Receipts Net Appropriation FTE	\$_ \$	247,221		\$ \$	247,221
17	Information Technology Rates Fund Code: 1100	Requirements Less: Receipts	\$ \$	299,458R -		\$ \$	299,458R -
	Adjusts funding based on the FY 2021-22 approved Department of Information Technology rates. This amount reflects the net impact of the change in subscription rates and the change in service delivery rates.	Net Appropriation FTE		299,458		\$	299,458 -
18	eCourts Warrants and Citations Fund Code: 1100	Requirements Less: Receipts	\$ \$	3,455,337R		\$ \$	3,455,337R
	Provides funding to support the eWarrants and Brazos projects, which are related to the larger eCourts project. eWarrants is an electronic warrant repository, and Brazos is an electronic traffic citation system. These projects have ongoing costs related to cloud-hosting subscription services.	Net Appropriation FTE	\$	3,455,337		\$	3,455,337
19	eCourts Implementation Staff Fund Code: 1100	Requirements Less: Receipts	\$ \$	9,419,864N	R	\$ \$	8,783,710NR
	Provides funding for time-limited technology positions to support implementation of the eCourts project.	Net Appropriation FTE		9,419,864 68.000		\$	8,783,710 68.000
20	Courthouse Wireless Expansion Fund Code: 1100	Requirements Less: Receipts	\$ \$	2,000,000 N	R	\$ \$	-
	Provides funding to expand wireless coverage in courthouses for staff use.	Net Appropriation FTE	\$	2,000,000		\$	-
21	Technology Equipment Replacement Fund Code: 1100	Requirements Less: Receipts	\$ \$	9,500,000 N -	R	\$ \$	- -
	Provides funding to replace technology equipment.	Net Appropriation FTE	\$	9,500,000		\$	- -
22	NC Legal Education Assistance Foundation (NC LEAF) Fund Code: 1100	Requirements Less: Receipts	\$ \$	500,000N	R	\$ \$	500,000NR
	Provides a directed grant to NC LEAF to encourage attorneys to pursue careers in public service and to retain public servants in the legal profession.	Net Appropriation FTE	-	500,000		\$	500,000
23	Pisgah Legal Services Fund Code: 1100	Requirements Less: Receipts	\$ \$	100,000 N	R	\$ \$	100,000NR
	Provides a directed grant to the NC State Bar for Pisgah Legal Services for the Veterans Assistance Program, which assists homeless or otherwise vulnerable military veterans with access to services and resources to obtain permanent housing and improve access to benefits.	Net Appropriation FTE		100,000		\$	100,000

housing and improve access to benefits.

Coi	nference Report on the Base, Capital and Expansion Budget			FY 2021-22	FY	2022-23
24	Innovative Court Pilot Programs Fund Code: 1100	Requirements Less: Receipts	\$ \$	1,500,000 NR	\$ \$	1,450,000NR
	Provides directed grants to Cumberland County, Forsyth County, Harnett County, Haywood County, Onslow County, Pitt County, Robeson County, and Wayne County for innovative court pilot programs.	Net Appropriation		1,500,000	\$	1,450,000
	Of the total, \$50,000 in FY 2021-22 shall be allocated to Forsyth County for a domestic violence court coordinator position.					
	The remaining funds shall be allocated as follows in each year of the biennium: • Cumberland County - \$230,000 • Harnett County - \$230,000 • Haywood County - \$230,000 • Onslow County - \$230,000 • Pitt County - \$100,000 • Robeson County - \$230,000 • Wayne County - \$230,000					
25	Human Trafficking Court Pilot Program Fund Code: 1100	Requirements	\$	300,000NR	\$	-
	Provides a directed grant to Cumberland County to support a	Less: Receipts	\$_	<u>-</u>	\$_	<u>-</u>
	Human Trafficking Court pilot program.	Net Appropriation FTE	\$	300,000	\$	- -
Adı	ninistration Revised Budget	Requirements	\$	84,459,874	;	71,973,720
		Less: Receipts	\$	633,718	3	633,718
		Net Appropriation	\$	83,826,156 \$	5	71,340,002
		FTE		336.500		336.500
	al Courts nd Code: 1300	Requirements Less: Receipts	\$ \$	377,759,894 \$		377,759,894 -
		Net Appropriation	\$	377,759,894	5	377,759,894
		FTE		4,116.950		4,116.950
26	Domestic Violence Deputy Clerks Fund Code: 1300	Requirements	\$	846,803R	\$	1,129,070R
	Provides funding to replace receipt support for existing	Less: Receipts	\$_	<u>-</u>	\$ _	-
	domestic violence deputy clerk positions that were previously supported through a federal grant.	Net Appropriation FTE	\$	846,803 -	\$	1,129,070 -
27	Deputy Clerks Fund Code: 1300	Requirements	\$	109,064R 4,598NR	\$	163,596R
	Provides funding to create two deputy clerk positions,	Less: Receipts	\$_	<u>-</u>	\$_	<u>-</u>
	effective January 1, 2022, and replace receipts that support an existing deputy clerk position. These positions are located in Pender County.	Net Appropriation FTE	\$	113,662 2.000	\$	163,596 2.000
28	Magistrates Fund Code: 1300	Requirements	\$	376,965 R 33,308 NR	\$	753,929R
	Provides funding for new magistrate positions, effective	Less: Receipts	\$	<u> </u>	\$	
	January 1, 2022.	Net Appropriation	\$	410,273	\$	753,929
		FTE		11.000		11.000

Со	nference Report on the Base, Capital and Expansion Budget			FY 2021-22		<u>FY</u>	2022-23
29	District Court Judges Fund Code: 1300	Requirements	\$	-		\$	318,233R 30,045NR
	Provides funding for district court judges in District Court District 13 (Bladen, Brunswick, and Columbus counties),	Less: Receipts	\$	-		\$_	<u>-</u>
	District Court District 19D (Hoke and Moore counties), and District Court District 29B (Henderson, Polk, and Transylvania counties), effective January 1, 2023 after the general election of 2022.	Net Appropriation FTE	\$	-		\$	348,278 3.000
30	Superior Court Judges Fund Code: 1300	Requirements	\$	-		\$	484,182R 13,730NR
	Provides funding for superior court judges in Superior Court District 11B (Johnston County) and Superior Court District 21B (Forsyth County), effective January 1, 2023 after the general election of 2022.	Less: Receipts Net Appropriation FTE	\$			\$_ \$	497,912 2.000
31	Business Court Staff Fund Code: 1300	Requirements	\$	120,367 F 19,637 N			240,733R
	Provides funding for staff to support a new business court in Wake County, effective January 1, 2022.	Less: Receipts	\$	<u> </u>	V 11 \	\$_	
	,,,,,,,,,,,,,,,,,,,,,,,,,,,,,,,,,,,,,,	Net Appropriation FTE	\$	140,004 3.000		\$	240,733 3.000
32	Emergency Judges Fund Code: 1300	Requirements Less: Receipts	\$ \$	150,000N	١R	\$ \$	150,000NR
	Provides funding to support emergency judges to facilitate timely court operations.	Net Appropriation FTE		150,000		\$	150,000
Tria	al Courts Revised Budget	Requirements Less: Receipts	\$ \$	379,420,636	\$		381,043,412
		Net Appropriation	_	379,420,636	\$		381,043,412
		FTE		4,132.950			4,137.950
	ecialty Courts nd Code: 1410	Requirements	\$	25,096,504	\$		25,096,504
		Less: Receipts Net Appropriation	\$	186,832 24,909,672	\$		186,832 24,909,672
		FTE		254.550			254.550
33	Guardian ad Litem Fund Code: 1410	Requirements Less: Receipts	\$	2,123,660 F	2	\$ \$	2,123,660R -
	Provides funding to replace receipt support for existing Guardian ad Litem positions that were previously supported through a federal grant.	Net Appropriation FTE	\$	2,123,660		\$	2,123,660
34	Guardian ad Litem Positions Fund Code: 1410	Requirements	\$	1,061,830 F 69,840 N		\$	2,123,660 R
	Provides funding for new Guardian ad Litem positions, effective January 1, 2022.	Less: Receipts	\$	4 424 670		\$ _	2 422 660
		Net Appropriation FTE	Φ	1,131,670 20.000		\$	2,123,660 20.000
Spe	ecialty Courts Revised Budget	Requirements	\$	28,351,834	\$		29,343,824
		Less: Receipts	\$	186,832	\$		186,832
		Net Appropriation	φ	28,165,002	4		29,156,992
		FTE		274.550			274.550

Conference Report on the Base, Capital and Expansion	Budget		FY 2021-22		<u>FY</u>	2022-23
District Attorneys Fund Code: 1600	Requirements Less: Receipts	\$ \$	126,683,685 400,500	\$		126,683,685 400,500
	Net Appropriation	n \$	126,283,185	\$;	126,283,185
	FTE		1,178.500			1,178.500
35 Victim Service Coordinators Fund Code: 1600	Requirements Less: Receipts	\$ \$	7,371,863 F	3	\$	8,846,235R
Provides funding to replace receipt support for existing service coordinator positions that were previously sup through a federal grant.	y victim Net Appropriation	· -	7,371,863		\$_ \$	8,846,235 -
36 Victim Service Coordinator Positions Fund Code: 1600	Requirements	\$	117,950F 6,858N			117,950R
Provides funding for victim service coordinator position Prosecutorial District 38 (Gaston County).	ns in Less: Receipts Net Appropriation FTE	\$_ n \$	124,808 2.000		\$_ \$	117,950 2.000
37 Assistant District Attorney Positions Fund Code: 1600	Requirements	\$	1,600,884F 90,048N			3,201,768R
Provides funding for new Assistant District Attorney (A positions, effective January 1, 2022.	DA) Less: Receipts Net Appropriation FTE	\$_ n \$	1,690,932 24.000		\$_ \$	3,201,768 24.000
38 Assistant District Attorney Allotment Fund Code: 1600	Requirements	\$	979,461 F	₹	\$	1,958,921R
Provides funding for 31 existing ADA positions that we created at a base salary of \$50,000 plus benefits in S.I 2017-57. This will bring the allotment for each ADA to a of \$82,593 plus benefits. This funding is effective Janu 2022.	a salary FTE	\$ _ n \$	979,461 -		\$_ \$	1,958,921 -
39 District Attorney Investigator Positions Fund Code: 1600	Requirements	\$	262,395 F 23,190 N			524,790R
Provides funding for District Attorney Investigator positions affective Japanese 4, 2022. The positions will be leasted		\$_	-		\$_	<u>-</u>
effective January 1, 2022. The positions will be located Prosecutorial District 3 (Pitt County), Prosecutorial District (Carteret, Craven, and Pamlico counties), Prosecutorial District 8 (Edgecombe, Nash, and Wilson counties), Prosecutorial District 26 (Mecklenburg County), Prose District 30 (Union County), and Prosecutorial District 3 (Cleveland and Lincoln counties).	rict 4 Net Appropriation FTE cutorial	n \$	285,585 6.000		\$	524,790 6.000
40 District Attorney Legal Assistants Fund Code: 1600	Requirements	\$	71,588F 8,396N			143,176R
Provides funding for a District Attorney Legal Assistant Prosecutorial District 4 (Carteret, Craven, and Pamlico counties) and Prosecutorial District 13 (Johnston Cour	Net Appropriation	\$_ n \$	79,984		\$_ \$	143,176
effective January 1, 2022.	FTE		2.000			2.000
41 District Attorney Resource Prosecutors Fund Code: 1600	Requirements Less: Receipts	\$ \$	438,665 F	₹	\$ \$	438,665R -
Provides funding to replace receipt support for 5 resources prosecutor positions at the Conference of District Attor	Irce Net Appropriation	n \$	438,665		\$	438,665
District Attorneys Revised Budget	Requirements Less: Receipts	\$ \$	137,654,983 400,500	\$		141,915,190 400,500
	Net Appropriation	÷	137,254,483	\$		141,514,690
	FTE		1,212.500			1,212.500

Conference Report on the Base, Capita	al and Expansion Budget			FY 2021-22		FY 2	022-23
Independent Commissions Fund Code: 1700		Requirements Less: Receipts	\$ \$	2,420,988	\$ \$		2,420,988
		Net Appropriation	\$	2,420,988	\$		2,420,988
		FTE		21.750			21.750
42 Human Trafficking Commission Fund Code: 1700		Requirements	\$	250,000 R 200,000 N		\$	250,000R
Provides funds to support operations Trafficking Commission, including ar position and a staff position. The rev the Human Trafficking Commission i and \$250,000 in FY 2022-23.	Executive Director sed net appropriation for	Less: Receipts Net Appropriation FTE	\$_ 1 \$	450,000 2.000		\$ \$	250,000 2.000
43 Human Trafficking Commission Fa Grants	cility Improvement	Requirements	\$	-		\$	4,800,000NF
Fund Code: 1700		Less: Receipts	\$_	-		\$	4 000 000
Provides funds to establish a grant p facility improvement projects for qua provide services to victims of domes assault.	lifying organizations that	Net Appropriation FTE	ι Φ	- -		Þ	4,800,000
44 Innocence Inquiry Commission Fund Code: 1700		Requirements	\$	337,196R 26,183N		\$	674,391R
Provides funding to the Innocence Ir		Less: Receipts	\$	-		\$	-
effective January 1, 2022, for an Assi staff attorney positions, salary adjust and operating expenses. The revised Innocence Inquiry Commission is \$9 \$1,300,088 in FY 2022-23.	ments for existing staff, I net appropriation for the	Net Appropriation FTE	*	363,379 3.000		\$	674,391 3.000
45 Sentencing and Policy Advisory Co Fund Code: 1700	ommission	Requirements Less: Receipts	\$ \$	48,973 R		\$ \$	97,945R
Provides funding for a Research Ass and Policy Advisory Commission (SF 2022. The revised net appropriation FY 2021-22 and \$1,323,991 in FY 20	PAC), effective January 1, for SPAC is \$1,278,019 in	Net Appropriation FTE	\$	48,973 1.000		\$	97,945 1.000
Independent Commissions Revised Br	udget	Requirements	\$	3,283,340	\$		8,243,324
		Less: Receipts	\$	-	\$		-
		Net Appropriation	1 \$	3,283,340	\$		8,243,324
		FTE		27.750			27.750
Total Legislative Changes		Doguiromento	¢	112 507 022	¢		05 602 004
		Requirements Less: Receipts	\$ \$	112,597,023 45,047,597	э \$		85,682,981 1,177,027
		Net Appropriation		67,549,426	_		84,505,954
		FTE		144.000			149.000
		Recurring	\$	40,649,914	\$		64,119,886
		Nonrecurring	\$	26,899,512	\$		20,386,068
		Net Appropriation	\$	67,549,426	\$		84,505,954
		FTE		144.000			149.000
Revised Budget			٠	740 000 040	•		204 700 774
Revised Requirements Revised Receipts			\$	718,636,816		(691,722,774 2 398 077
Revised Net Appropriation			\$ \$	46,268,647 672,368,169			2,398,077 689,324,697
Revised FTE			Ψ	6,114.250	Ψ		6,119.250

22006-Judicial - AOC - Court Information Technology Fund

			FY 2021-22		FY 2022-23
Recommended Base Budget					
Requirements		\$	16,012,542	\$	16,012,542
Receipts		\$ _	16,012,542	\$_	16,012,542
Net Appropriation from (Increase to) Fund Balance		\$_		\$_	
FTE			79.500		79.500
Legislative Changes					
Court Information Technology Fund Fund Code: 2006					
46 eCourts	Requirements	\$	7,412,633NR	₹ \$	8,405,916NF
Fund Code: 2006	Less: Receipts	\$	7,412,633 _{NR}	₹ \$	8,405,916NF
Budgets receipts transferred from the IT Reserve to support	Net Change	\$	-	\$	-
implementation of the integrated case management system (eCourts).	FTE		-		-
Total Legislative Changes					
	Requirements	\$	7,412,633	\$	8,405,916
	Less: Receipts	\$	7,412,633	\$	8,405,916
	Net Change	\$	-	\$	-
	FTE		-		-
Revised Budget					
Revised Requirements		\$	23,425,175		24,418,458
Revised Receipts		\$	23,425,175	_	24,418,458
Revised Net Appropriation from (Increase to) Fund Balance		\$		\$	
Revised FTE			79.500		79.500
Fund Balance Availability Statement					
Estimated Beginning Fund Balance			26,317,735		26,317,735
Less: Net Appropriation from (Increase to) Fund Balance		\$	-	\$	<u>-</u>
Estimated Year-End Fund Balance		\$	26,317,735	\$	26,317,735

Indigent Defense Services Budget Code 12001

General Fund Budget								
	FY 2021-22	FY 2022-23						
Base Budget								
Requirements	\$140,297,520	\$140,302,624						
Receipts	\$12,311,025	\$12,311,025						
Net Appropriation	\$127,986,495	\$127,991,599						
Legislative Changes								
Requirements	\$10,130,264	\$12,222,251						
Receipts	\$1,443,994	\$1,934,192						
Net Appropriation	\$8,686,270	\$10,288,059						
Revised Budget								
Requirements	\$150,427,784	\$152,524,875						
Receipts	\$13,755,019	\$14,245,217						
Net Appropriation	\$136,672,765	\$138,279,658						
Gen	eral Fund FTE							
Base Budget	554.000	554.000						
Legislative Changes	25.000	25.000						
Revised Budget	579.000	579.000						

Summary of General Fund Appropriations Fiscal Year 2021-22 2021 Legislative Session

Indige	ndigent Defense Services										
Budge	et Code 12001		Base Budget		<u>Le</u>	gislative Change	<u>s</u>	Revised Budget			
Fund				Net			Net			Net	
Code	Fund Name	Requirements	Receipts	Appropriation	Requirements	Receipts	Appropriation	Requirements	Receipts	Appropriation	
1310	Private Assigned Counsel	75,281,305	11,563,905	63,717,400	5,575,000	575,000	5,000,000	80,856,305	12,138,905	68,717,400	
1320	Public Defender Service	62,007,482	493,191	61,514,291	909,645	-	909,645	62,917,127	493,191	62,423,936	
1380	IDS Administration	3,008,733	253,929	2,754,804	424,976	-	424,976	3,433,709	253,929	3,179,780	
xxxx	State Fiscal Recovery Fund	-	-	-	868,994	868,994	-	868,994	868,994	-	
Reser	ve for Salaries and Benefits										
N/A	Unfunded Liability Solvency Reserve	-	-	-	-	-	-	-	-	-	
N/A	State Retirement Contributions	-	-	=	474,413	-	474,413	474,413	-	474,413	
N/A	State Health Plan	-	-	=	384,615	-	384,615	384,615	-	384,615	
N/A	Consolidated Judicial Retirement Contributi	-	-	=	103,109	-	103,109	103,109	-	103,109	
N/A	Compensation Increase Reserve	-	-	-	1,389,512	-	1,389,512	1,389,512	-	1,389,512	
Total		\$140,297,520	\$12,311,025	\$127,986,495	\$10,130,264	\$1,443,994	\$8,686,270	\$150,427,784	\$13,755,019	\$136,672,765	

Summary of General Fund Appropriations Fiscal Year 2022-23 2021 Legislative Session

Indige	ent Defense Services									
Budge	et Code 12001		Base Budget		<u>Le</u>	gislative Change	<u>s</u>		Revised Budget	
Fund Code		Requirements	Receipts	Net Appropriation	Requirements	Receipts	Net Appropriation	Requirements	Receipts	Net Appropriation
1310	Private Assigned Counsel	75,281,305	11,563,905	63,717,400	6,800,000	1,800,000	5,000,000	82,081,305	13,363,905	68,717,400
1320	Public Defender Service	62,011,203	493,191	61,518,012	840,828	-	840,828	62,852,031	493,191	62,358,840
1380	IDS Administration	3,010,116	253,929	2,756,187	124,976	-	124,976	3,135,092	253,929	2,881,163
xxxx	State Fiscal Recovery Fund	-	-	=	-	-	-	-	-	-
Reser	ve for Salaries and Benefits									
N/A	Unfunded Liability Solvency Reserve	-	-	-	134,192	134,192	-	134,192	134,192	-
N/A	State Retirement Contributions	-	-	-	858,647	-	858,647	858,647	-	858,647
N/A	State Health Plan	-	-	-	594,405	-	594,405	594,405	-	594,405
N/A	Consolidated Judicial Retirement Contributi	-	-	-	90,179	-	90,179	90,179	-	90,179
N/A	Compensation Increase Reserve	-	_	-	2,779,024		2,779,024	2,779,024	-	2,779,024
Total		\$140,302,624	\$12,311,025	\$127,991,599	\$12,222,251	\$1,934,192	\$10,288,059	\$152,524,875	\$14,245,217	\$138,279,658

Summary of General Fund Total Requirements FTE Fiscal Year 2021-22 2021 Legislative Session

Indigen	ndigent Defense Services											
Budget	Code 12001	<u>Base</u>		Legislative Changes								
Fund Code	Fund Name	Total Requirements	Net Appropriation	Receipts	Total Requirements							
1310	Private Assigned Counsel	-	-	-	-							
1320	Public Defender Service	529.000	24.000	-	553.000							
1380	IDS Administration	25.000	1.000	-	26.000							
XXXX	State Fiscal Recovery Fund	-	-	-	-							
Total FTE		554.000	25.000	•	579.000							

Summary of General Fund Total Requirements FTE Fiscal Year 2022-23 2021 Legislative Session

Indiger	ndigent Defense Services											
Budget	Code 12001	Base	Legislative	Revised								
Fund Code	Fund Name	Total Requirements	Net Appropriation	Receipts	Total Requirements							
1310	Private Assigned Counsel	-	-	-								
1320	Public Defender Service	529.000	24.000	-	553.000							
1380	IDS Administration	25.000	1.000	-	26.000							
XXXX	State Fiscal Recovery Fund	-	-	-	-							
Total F	TE	554.000	25.000	-	579.000							

Conference Report on the Base, Capital and Expansion Budget

12001-Indigent Defense Services

Re	commended Base Budget			FY 2021-22	<u>F`</u>	Y 2022-23
Re	quirements	:	\$	140,297,520 \$		140,302,624
Les	ss: Receipts		\$	12,311,025 \$		12,311,025
Ne	t Appropriation		\$_	127,986,495 \$		127,991,599
FT	E			554.000		554.000
Le	gislative Changes					
Re	serve for Salaries and Benefits					
47	Compensation Increase Reserve	Requirements	\$	1,389,512R	\$	2,779,024R
	Provides funding for an across-the-board salary increase of	Less: Receipts	\$	-	\$	-,,-
	2.5% effective July 1, 2021, and an additional across-the- board salary increase of 2.5% effective July 1, 2022.	Net Appropriation FTE	\$	1,389,512 -	\$	2,779,024
48	State Retirement Contributions	Requirements	\$	223,484R	\$	494,016R
	Increases the State's contribution for members of the	rtoquiiomonio	*	250,929NR	•	364,631NI
	Teachers' and State Employees' Retirement System (TSERS) supported by the General Fund to fund the actuarially	Less: Receipts	\$_		\$_	
	determined contribution and retiree medical premiums, and to provide one-time cost-of-living supplements to retirees of 2% in FY 2021-22 and 3% in FY 2022-23.	Net Appropriation FTE	\$	474,413 -	\$	858,647 -
49	Consolidated Judicial Retirement Contributions	Requirements	\$	60,443R	¢	16,484R
	Increases the State's contribution for members of the Consolidated Judicial Retirement System (CJRS) supported by the General Fund to fund the actuarially determined	Requirements	Ψ	42,666NR	Ψ	73,695NI
		Less: Receipts	\$_	<u>-</u>	\$_	<u>-</u>
	contribution and retiree medical premiums, and to provide one-time cost-of-living supplements to retirees of 2% in FY 2021-22 and 3% in FY 2022-23.	Net Appropriation FTE	\$	103,109 -	\$	90,179 -
50	State Health Plan	Requirements	\$	384,615R	\$	594,405R
	Provides additional funding to continue health benefit	Less: Receipts	\$	-	\$	394,4031 \
	coverage for enrolled active employees supported by the General Fund for the 2021-23 fiscal biennium.	Net Appropriation	\$	384,615	\$	594,405
	General Fund for the 2021-23 listal diennium.	FTE		-		-
51	Unfunded Liability Solvency Reserve	Requirements	\$	_	\$	134,192NI
	Allocates funds from the Unfunded Liability Solvency Reserve	Less: Receipts	\$	-	\$	134,192Ni
	to pay additional contributions to the Teachers' and State Employees' Retirement System and Retiree Health Benefit	Net Appropriation	\$	-	\$	-
	Fund.	FTE		-		-
Sta	nte Fiscal Recovery Fund	Requirements	\$	- \$		
	nd Code: xxxx	Less: Receipts	\$	- \$ - \$		- -
		Net Appropriation	÷	- \$		-
		FTE				

Со	nference Report on the Base, Capital and Expansion Budget		FY 2021-22	FY	2022-23
52	State Fiscal Recovery Fund - Premium Pay Bonuses	Requirements	868,994N	R \$	-
	Fund Code: xxxx Provides a \$1,000 bonus for full-time State employees and local education employees, regardless of funding source. Also provides an additional \$500 bonus to employees in at least one of the following employee groups: 1) Employees with an annual salary of less than \$75,000, 2) Law enforcement officers, 3) Employees in the Department of Public Safety, Division of Adult Correction and Juvenile Justice, with job duties requiring frequent in-person contact, or 4) Employees of the Department of Health and Human Services in a position at a 24-hour residential or treatment facility.	Less: Receipts Net Appropriation FTE		R \$_ \$	- - -
Sta	te Fiscal Recovery Fund Revised Budget	Requirements States: Receipts	•	\$ \$	<u> </u>
		Net Appropriation \$,	\$	
		FTE			
	igent Defense Services Administration nd Code: 1380	Requirements Less: Receipts Net Appropriation \$	253,929	\$ \$	3,010,116 253,929 2,756,187
		FTE	25.000		25.000
53	Information Technology Fund Code: 1380	Requirements \$			124,976R
	Provides funding to Indigent Defense Services (IDS) to support information technology updates for the agency contract management system to improve data collection, accounting, and invoice processing. Funds are also provided for a full-time Information Technology Director to improve work processes and data analytics capabilities.	Less: Receipts Net Appropriation \$ FTE	<u> </u>	\$_ \$	124,976 1.000
	igent Defense Services Administration Revised dget	Requirements States: Receipts		\$ \$	3,135,092 253,929
		Net Appropriation \$	3,179,780	\$	2,881,163
		FTE	26.000		26.000
	blic Defender Services nd Code: 1320	Requirements Less: Receipts	493,191	\$ \$	62,011,203 493,191
		Net Appropriation \$	61,514,291	\$	61,518,012
		FTE	529.000		529.000
54	Public Defender District 27B Fund Code: 1320	Requirements	440,607R 257,670N		440,607R
	Provides funding for startup and ongoing costs related to the new Public Defender District 27B (Cleveland and Lincoln counties).	Less: Receipts Net Appropriation \$ FTE	<u> </u>	\$_ \$	440,607 21.000
55	Assistant Public Defenders Fund Code: 1320	Requirements	200,112R 11,256N		400,221R
	Provides funding for one assistant public defender position in Public Defender District 16B (Robeson County) and two assistant public defender positions in Public Defender District 29A (Rutherford and McDowell counties), effective January 1, 2022.	Less: Receipts Net Appropriation \$ FTE	<u> </u>	\$_ \$	400,221 3.000

Conference Report on the Base, Capital and Expansion Budget		FY 2021-22	<u>F</u> `	Y 2022-23
Public Defender Services Revised Budget	•	\$ 62,917,127		62,852,031
		\$ 493,191		493,191
	Net Appropriation	\$ 62,423,936	\$	62,358,840
	FTE	553.000)	553.000
Private Assigned Counsel	Requirements	\$ 75,281,305	\$	75,281,305
Fund Code: 1310	Less: Receipts	\$ 11,563,905	\$	11,563,905
	Net Appropriation	\$ 63,717,400	\$	63,717,400
	FTE		-	-
56 Private Assigned Counsel Funds Fund Code: 1310	•	\$ 5,000,000	R \$	5,000,000R
Provides funding to the Private Assigned Counsel (PAC) Fund to allow the IDS Commission to raise reimbursement rates for PAC attorneys.	Net Appropriation FTE	\$ 5,000,000	\$	5,000,000
57 Court Cost Increase for Private Assigned Counsel Fund Code: 1310	Requirements	\$ 575,000	R \$	1,800,000R
Budgets receipts from a \$3 increase in criminal court costs for	Less: Receipts	\$ 575,000	R \$	1,800,000R
the PAC Fund, effective February 1, 2022. Funds from receipts will allow the IDS Commission to raise reimbursement rates for PAC attorneys.	Net Appropriation FTE	\$	- \$ -	-
Private Assigned Counsel Revised Budget	Requirements	\$ 80,856,305	5 \$	82,081,305
	Less: Receipts	\$ 12,138,905	\$	13,363,905
	Net Appropriation	\$ 68,717,400	\$	68,717,400
	FTE		-	-
Total Legislative Changes				
	Requirements	\$ 10,130,26	4 \$	12,222,251
	Less: Receipts	\$ 1,443,99	4 \$	1,934,192
	Net Appropriation	\$ 8,686,27	0 \$	10,288,059
	FTE	25.00	0	25.000
	Recurring	\$ 7,823,74	9 \$	9,849,733
	Nonrecurring	\$ 862,52	1 \$	438,326
	Net Appropriation	\$ 8,686,27	0 \$	10,288,059
	FTE	25.00	0	25.000
Revised Budget				
Revised Requirements		\$ 150,427,78		152,524,875
Revised Receipts		\$ 13,755,01		14,245,217
Revised Net Appropriation		\$ 136,672,76		138,279,658
Revised FTE		579.00	U	579.000

Justice Budget Code 13600

Gener	al Fund Budge	et
	FY 2021-22	FY 2022-23
Base Budget		
Requirements	\$93,681,674	\$93,681,674
Receipts	\$42,994,597	\$42,994,597
Net Appropriation	\$50,687,077	\$50,687,077
Legislative Changes		
Requirements	\$15,117,306	\$9,125,645
Receipts	\$687,837	(\$2,432,040
Net Appropriation	\$14,429,469	\$11,557,685
Revised Budget		
Requirements	\$108,798,980	\$102,807,319
Receipts	\$43,682,434	\$40,562,557
Net Appropriation	\$65,116,546	\$62,244,762
Gen	eral Fund FTE	
Base Budget	789.885	789.885
Legislative Changes	18.000	18.000
Revised Budget	807.885	807.885

Summary of General Fund Appropriations Fiscal Year 2021-22 2021 Legislative Session

Justic	e									
Budge	et Code 13600		Base Budget		<u>Le</u>	gislative Change	<u>s</u>		Revised Budget	
Fund				Net			Net			Net
Code	Fund Name	Requirements	Receipts	Appropriation	Requirements	Receipts	Appropriation	Requirements	Receipts	Appropriation
1100	General Administration	2,168,906	-	2,168,906	2,056,787	2,000,000	56,787	4,225,693	2,000,000	2,225,693
1200	Legal Services	55,378,636	37,888,544	17,490,092	-	-	-	55,378,636	37,888,544	17,490,092
1400	State Crime Laboratory	22,513,817	1,300,778	21,213,039	9,403,118	-	9,403,118	31,916,935	1,300,778	30,616,157
1500	Criminal Justice Training And Standards	12,988,835	3,173,795	9,815,040	583,837	(2,539,729)	3,123,566	13,572,672	634,066	12,938,606
1991	Indirect Cost Reserve	631,480	631,480	-	-	=	-	631,480	631,480	-
xxxx	State Fiscal Recovery Fund	-	-	-	1,227,566	1,227,566	-	1,227,566	1,227,566	-
Reser	ve for Salaries and Benefits									
N/A	Unfunded Liability Solvency Reserve	-	=	-	-	-	-	-	=	-
N/A	State Retirement Contributions	-	=	-	407,199	-	407,199	407,199	=	407,199
N/A	State Health Plan	-	=	-	346,895	-	346,895	346,895	=	346,895
N/A	Compensation Increase Reserve	-	_	-	1,091,904	-	1,091,904	1,091,904	-	1,091,904
Total		\$93,681,674	\$42,994,597	\$50,687,077	\$15,117,306	\$687,837	\$14,429,469	\$108,798,980	\$43,682,434	\$65,116,546

Summary of General Fund Appropriations Fiscal Year 2022-23 2021 Legislative Session

Justic	e									
Budge	et Code 13600		Base Budget		<u>Le</u>	gislative Change	<u>s</u>	<u> </u>	Revised Budget	
Fund				Net			Net			Net
Code	Fund Name	Requirements	Receipts	Appropriation	Requirements	Receipts	Appropriation	Requirements	Receipts	Appropriation
1100	General Administration	2,168,906	-	2,168,906	56,787	-	56,787	2,225,693	-	2,225,693
1200	Legal Services	55,378,636	37,888,544	17,490,092	-	-	-	55,378,636	37,888,544	17,490,092
1400	State Crime Laboratory	22,513,817	1,300,778	21,213,039	4,352,616	-	4,352,616	26,866,433	1,300,778	25,565,655
1500	Criminal Justice Training And Standards	12,988,835	3,173,795	9,815,040	1,151,637	(2,539,729)	3,691,366	14,140,472	634,066	13,506,406
1991	Indirect Cost Reserve	631,480	631,480	-	-	-	-	631,480	631,480	-
XXXX	State Fiscal Recovery Fund	-	-	-	-	-	-	-	-	
Reser	ve for Salaries and Benefits									
N/A	Unfunded Liability Solvency Reserve	-	-	-	107,689	107,689	-	107,689	107,689	-
N/A	State Retirement Contributions	-	-	-	736,998	-	736,998	736,998	-	736,998
N/A	State Health Plan	-	-	ı	536,110	-	536,110	536,110	=	536,110
N/A	Compensation Increase Reserve	-	-	-	2,183,808	-	2,183,808	2,183,808	-	2,183,808
Total		\$93,681,674	\$42,994,597	\$50,687,077	\$9,125,645	(\$2,432,040)	\$11,557,685	\$102,807,319	\$40,562,557	\$62,244,762

Summary of General Fund Total Requirements FTE Fiscal Year 2021-22 2021 Legislative Session

Justice					
Budget	Code 13600	<u>Base</u>	Legislative	Changes	Revised
Fund Code	Fund Name	Total Requirements	Net Appropriation	Receipts	Total Requirements
1100	General Administration	19.000	-	-	19.000
1200	Legal Services	417.885	-	-	417.885
1400	State Crime Laboratory	214.000	8.000	-	222.000
1500	Criminal Justice Training And Standards	134.000	10.000	-	144.000
1991	Indirect Cost Reserve	5.000	-	-	5.000
XXXX	State Fiscal Recovery Fund	-	-	-	-
Total F	TE .	789.885	18.000	-	807.885

Summary of General Fund Total Requirements FTE Fiscal Year 2022-23 2021 Legislative Session

Justice					
Budget	Code 13600	<u>Base</u>	Legislative	Changes	Revised
Fund Code	Fund Name	Total Requirements	Net Appropriation	Receipts	Total Requirements
1100	General Administration	19.000	-	-	19.000
1200	Legal Services	417.885	-		417.885
1400	State Crime Laboratory	214.000	8.000	-	222.000
1500	Criminal Justice Training And Standards	134.000	10.000	-	144.000
1991	Indirect Cost Reserve	5.000	-	-	5.000
XXXX	State Fiscal Recovery Fund	-	-	-	-
Total F	TE .	789.885	18.000	-	807.885

Conference Report on the Base, Capital and Expansion Budget

13600-Justice

Re	commended Base Budget			FY 2021-22	<u>FY</u>	2022-23
Re	quirements		\$	93,681,674 \$		93,681,674
Les	ss: Receipts		\$_	42,994,597 \$		42,994,597
Net	Appropriation		\$_	50,687,077 \$		50,687,077
FTI				789.885		789.885
Le	gislative Changes					
Re	serve for Salaries and Benefits					
58	Compensation Increase Reserve	Requirements	\$	1,091,904R	\$	2,183,808R
	Provides funding for an across-the-board salary increase of	Less: Receipts	\$		\$	_,,,,,,,,,,,,,,,,,,,,,,,,,,,,,,,,,,,,,,
	2.5% effective July 1, 2021, and an additional across-the-board salary increase of 2.5% effective July 1, 2022.	Net Appropriation	\$	1,091,904	\$	2,183,808
	board Salary increase of 2.5% effective July 1, 2022.	FTE		-		-
59	State Retirement Contributions	Requirements	\$	191,821R	\$	424,026R
	Increases the State's contribution for members of the	requirements	•	215,378NR	•	312,972N
	Teachers' and State Employees' Retirement System (TSERS)	Less: Receipts	\$	-	\$	-
	supported by the General Fund to fund the actuarially determined contribution and retiree medical premiums, and to	Net Appropriation	\$	407,199	\$	736,998
	provide one-time cost-of-living supplements to retirees of 2%	FTE		-		-
	in FY 2021-22 and 3% in FY 2022-23.					
60	State Health Plan	Requirements	\$	346,895R	\$	536,110F
	Provides additional funding to continue health benefit	Less: Receipts	\$	· ·	\$	-
	coverage for enrolled active employees supported by the General Fund for the 2021-23 fiscal biennium.	Net Appropriation	\$	346,895	<u>\$</u>	536,110
	General Fund for the 2021-23 fiscal plennium.	FTE		-		-
61	Unfunded Liability Solvency Reserve	Requirements	\$	_	\$	107,689
	Allocates funds from the Unfunded Liability Solvency Reserve	Less: Receipts	\$		\$	107,6891
	to pay additional contributions to the Teachers' and State	Net Appropriation	· -		* —	-
	Employees' Retirement System and Retiree Health Benefit Fund.	FTE		-		-
	te Fiscal Recovery Fund	Requirements	\$	- \$		
Fui	nd Code: xxxx	Less: Receipts	\$	- \$		_
		Net Appropriation	\$	- \$		-
		FTE		-		-
62	State Fiscal Recovery Fund - Premium Pay Bonuses	Requirements	\$	1,227,566NR	\$	_
	Fund Code: xxxx	Less: Receipts	\$	1,227,566NR		-
	Provides a \$1,000 bonus for full-time State employees and	Net Appropriation	\$		\$	
	local education employees, regardless of funding source. Also provides an additional \$500 bonus to employees in at	FTE		-		-
	least one of the following employee groups: 1) Employees					
	with an annual salary of less than \$75,000, 2) Law					
	with an annual salary of less than \$75,000, 2) Law enforcement officers, 3) Employees in the Department of Public Safety, Division of Adult Correction and Juvenile Justice, with job duties requiring frequent in-person contact,					
	with an annual salary of less than \$75,000, 2) Law enforcement officers, 3) Employees in the Department of Public Safety, Division of Adult Correction and Juvenile					

Conference Report on the Base, Capital and Expansion Budget		FY 2021-22	FY	2022-23
State Fiscal Recovery Fund Revised Budget	Requirements \$	1,227,566	\$	_
	Less: Receipts \$	1,227,566	\$	<u>-</u>
	Net Appropriation \$	0	\$	-
	FTE	-		-
Administration	Requirements \$	2,800,386	\$	2,800,386
Fund Code: 1100, 1991	Less: Receipts \$	631,480	\$	631,480
	Net Appropriation \$	2,168,906	\$	2,168,906
	FTE	24.000		24.000
63 Information Technology Rates Fund Code: 1100	Requirements \$	56,787R	\$	56,787R
Adjusts funding based on the FY 2021-22 approved	Less: Receipts \$		\$	<u>-</u>
Department of Information Technology rates. This amount reflects the net impact of the change in subscription rates and the change in service delivery rates.	Net Appropriation \$ FTE	56,787	\$	56,787 -
64 Juul Settlement Funds	Requirements \$	2,000,000 N	IR \$	-
Fund Code: 1100	Less: Receipts \$			-
Budgets receipts from the Dept. Of Health and Human Services to reimburse litigation costs from the <i>State of North Carolina v. Juul Labs, Inc.</i> settlement.	Net Appropriation \$ FTE	-	\$	
Administration Revised Budget	Requirements \$	4,857,173	\$	2,857,173
	Less: Receipts \$	2,631,480	\$	631,480
	Net Appropriation \$	2,225,693	\$	2,225,693
	FTE	24.000		24.000
Legal Services	Requirements \$	55,378,636	\$	55,378,636
Fund Code: 1200	Less: Receipts \$	37,888,544	\$	37,888,544
	Net Appropriation \$	17,490,092	\$	17,490,092
	FTE	417.885		417.885
65 No direct change	Requirements \$	-	\$	-
	Less: Receipts \$			
	Less. Receipts •		\$	
	Net Appropriation \$		\$_ \$	
Legal Services Revised Budget	Net Appropriation \$	-	\$ \$	55,378,636
Legal Services Revised Budget	Net Appropriation \$	55,378,636	\$	55,378,636 37,888,544
Legal Services Revised Budget	Net Appropriation \$ FTE Requirements \$	55,378,636 37,888,544	\$, ,
Legal Services Revised Budget	Net Appropriation \$ FTE Requirements \$ Less: Receipts \$	55,378,636 37,888,544	\$ \$ \$	37,888,544
State Crime Laboratory	Net Appropriation \$ FTE Requirements \$ Less: Receipts \$ Net Appropriation \$	55,378,636 37,888,544 17,490,092 417.885	\$ \$ \$	37,888,544 17,490,092
	Net Appropriation \$ FTE Requirements \$ Less: Receipts \$ Net Appropriation \$ FTE	55,378,636 37,888,544 17,490,092 417.885 22,513,817	\$ \$ \$	37,888,544 17,490,092 417.885
State Crime Laboratory	Net Appropriation \$ FTE Requirements \$ Less: Receipts \$ Net Appropriation \$ FTE Requirements \$	55,378,636 37,888,544 17,490,092 417.885 22,513,817 1,300,778	\$ \$ \$ \$	37,888,544 17,490,092 417.885 22,513,817
State Crime Laboratory	Net Appropriation \$ FTE Requirements \$ Less: Receipts \$ Net Appropriation \$ FTE Requirements \$ Less: Receipts \$	55,378,636 37,888,544 17,490,092 417.885 22,513,817 1,300,778	\$ \$ \$ \$ \$	37,888,544 17,490,092 417.885 22,513,817 1,300,778
State Crime Laboratory	Net Appropriation \$ FTE Requirements \$ Less: Receipts \$ Net Appropriation \$ FTE Requirements \$ Less: Receipts \$ Net Appropriation \$	55,378,636 37,888,544 17,490,092 417.885 22,513,817 1,300,778 21,213,039 214.000 500,000 R	\$ \$ \$ \$ \$	37,888,544 17,490,092 417.885 22,513,817 1,300,778 21,213,039

Со	nference Report on the Base, Capital and Expansion Budget			FY 2021-22	FΥ	2022-23
67	SAECKs External Testing Fund Code: 1400	Requirements Less: Receipts	\$ \$	6,000,000NR	\$ \$	3,000,000NR
	Provides funding to outsource untested SAECKs to private laboratories.	Net Appropriation FTE	-		\$ <u></u>	3,000,000
68	Crime Lab Scientists and Operational Support Fund Code: 1400	Requirements Less: Receipts	\$ \$	•	\$ \$	852,616R -
	Provides funding for additional scientist positions and operational support funding at the State Crime Lab. The new scientist positions are effective January 1, 2022. At least one of these new positions will be located at the Western Crime Lab.	Net Appropriation FTE	\$	403,118 8.000	\$	852,616 8.000
69	Crime Lab Outsourcing Fund Code: 1400	Requirements Less: Receipts	\$ \$	1,000,000NR	\$ ¢	-
	Provides funding to the State Crime Lab to outsource evidence submissions and training requirements promoting the lab's timely response to evidentiary demands across the State.	Net Appropriation	· -	1,000,000	\$ *	
70	Eastern Crime Lab Study Fund Code: 1400	Requirements Less: Receipts	\$ \$	1,500,000NR	\$ \$	-
	Provides funding for a feasibility study on establishing an Eastern Crime Lab in Elizabeth City.	Net Appropriation FTE			\$ \$	<u>-</u> - -
Sta	te Crime Laboratory Revised Budget	Requirements Less: Receipts	\$ \$	31,916,935 \$ 1,300,778 \$		26,866,433 1,300,778
		Net Appropriation	\$	30,616,157 \$		25,565,655
		FTE		222.000		222.000
	minal Justice Training and Standards nd Code: 1500	Requirements Less: Receipts	\$ \$	12,988,835 \$ 3,173,795 \$		12,988,835 3,173,795
		Net Appropriation	\$	9,815,040 \$		9,815,040
		FTE		134.000		134.000
71	Criminal Justice Education and Training Standards Commission Fund Code: 1500	Requirements Less: Receipts	\$ \$_	<u>, , ,</u>	\$ \$	2,240,766R -
	Provides funding to shift the Criminal Justice Education and Training Standards (CJ Standards) Commission from receipt support to appropriations. The appropriations reflect actual expenditures necessary to operate the Commission.	Net Appropriation FTE	\$	2,240,766	\$	2,240,766 -
72	CJ Standards Receipt Elimination Fund Code: 1500	Requirements	\$	(, , ,	\$	(2,539,729)R
	Budgets the elimination of receipts from a court fee that have not been realized in recent years.	Less: Receipts Net Appropriation FTE	\$_ \$	()	\$ \$	(2,539,729)R - -
73	CJ Standards Commission Positions Fund Code: 1500	Requirements	\$	•	\$	285,000R
	Provides funding for 1 investigator, 1 program coordinator for the Criminal Justice Fellows program, and 2 administrative specialists, effective January 1, 2022.	Less: Receipts Net Appropriation FTE	\$_ \$		\$ \$	285,000 4.000

Co	nference Report on the Base, Capital and Expansion Budget			FY 2021-22	<u>FY</u>	<u>′ 2022-23</u>
74	Criminal Justice Fellows Program Fund Code: 1500	Requirements	\$	332,000 R 30,000 N		664,000 R 30,000 NR
	Provides funding to continue to recruit qualified in-state high school seniors or unemployed/underemployed graduates and provide them with forgivable community college loans to pursue a career in law enforcement in a rural county of the State. The nonrecurring funding is provided for marketing purposes in order to recruit candidates for this program.	Less: Receipts Net Appropriation FTE	\$_ \$	362,000	\$_ \$	694,000
75	Sheriffs' Education and Training Standards Commission Fund Code: 1500	Requirements Less: Receipts	\$ \$	120,000R	\$ \$	240,000R
	Provides funding to the Sheriffs' Education and Training Standards Commission for 2 general support positions and 1 telecommunicator certification coordinator. These positions are effective January 1, 2022.	Net Appropriation FTE	· —	120,000 3.000	\$	240,000 3.000
76	Justice Academy Positions Fund Code: 1500	Requirements	\$	115,800R		231,600R
	Provides funding to the NC Justice Academy for 2 instructor positions and 1 support staff position. These positions are effective January 1, 2022 and will be located at the Salemburg campus.	Less: Receipts Net Appropriation FTE	\$_ \$	115,800 3.000	\$_ \$	231,600 3.000
77	Use of Force Database Fund Code: 1500	Requirements	\$	71,250N		-
	Provides funding to develop and maintain a database of use of force incidents involving law enforcement officers.	Less: Receipts Net Appropriation FTE	\$_ \$	71,250	\$_ \$	
78	Officer Decertification Database Fund Code: 1500	Requirements	\$	71,250N	R \$	-
	Provides funding to develop and maintain a database to track disciplinary actions and decertification actions involving law enforcement officers.	Less: Receipts Net Appropriation FTE	\$ \$	71,250	\$_ \$	- - -
Cri Bu	minal Justice Training and Standards Revised dget	Requirements Less: Receipts	\$ \$	13,572,672 634,066	\$ \$	14,140,472 634,066
		Net Appropriation	\$	12,938,606	\$	13,506,406
		FTE		144.000		144.000
То	al Legislative Changes				_	
		Requirements Less: Receipts	\$ \$	15,117,306 687,837		9,125,645 (2,432,040)
		Net Appropriation		14,429,469		11,557,685
		FTE		18.000		18.000
		Recurring	\$	5,541,591		8,214,713
		Nonrecurring	\$	8,887,878		3,342,972
		Net Appropriation	\$	14,429,469	\$	11,557,685
_	sized Budget	FTE		18.000		18.000
	<u>vised Budget</u> vised Requirements		\$	108,798,980	\$	102,807,319
	vised Receipts		\$	43,682,434		40,562,557
	vised Net Appropriation		\$	65,116,546		62,244,762
Re	vised FTE			807.885		807.885

Public Safety Budget Code 14550

	FY 2021-22	FY 2022-23
Base Budget		
Requirements	\$2,514,604,984	\$2,514,714,449
Receipts	\$262,562,580	\$262,562,580
Net Appropriation	\$2,252,042,404	\$2,252,151,869
Legislative Changes		
Requirements	\$344,012,148	\$251,204,317
Receipts	\$127,607,327	\$5,114,016
Net Appropriation	\$216,404,821	\$246,090,301
Revised Budget		
Requirements	\$2,858,617,132	\$2,765,918,766
Receipts	\$390,169,907	\$267,676,596
Net Appropriation	\$2,468,447,225	\$2,498,242,170
Gen	eral Fund FTE	
Base Budget	24,727.416	24,727.416
Legislative Changes	-	95.000

Public Safety									
Budget Code 14550		Base Budget		<u>Le</u>	gislative Change	<u>s</u>		Revised Budget	
Fund			Net			Net			Net
Code Fund Name	Requirements	Receipts	Appropriation	Requirements	Receipts	Appropriation	Requirements	Receipts	Appropriation
1100 Division of Administration	75,013,260	3,039,153	71,974,107	30,134,021	69,129	30,064,892	105,147,281	3,108,282	102,038,999
1115 Victim Services	12,497,133	6,049,530	6,447,603	-	-	-	12,497,133	6,049,530	6,447,603
1170 Governor's Crime Commission	83,091,146	82,133,562	957,584	-	-	-	83,091,146	82,133,562	957,584
1200 Juvenile Justice Administration	8,874,383	1,054,310	7,820,073	-	-	-	8,874,383	1,054,310	7,820,073
1210 JJ Youth Detention Center Services	21,928,505	5,836,019	16,092,486	-	-	-	21,928,505	5,836,019	16,092,486
1220 JJ Youth Development Center Services	20,316,565	531,709	19,784,856	-	-	-	20,316,565	531,709	19,784,856
1225 JJ Youth Treatment Services	16,636,653	606	16,636,047	-	-	-	16,636,653	606	16,636,047
1226 JJ Youth Education Services	8,223,899	1,516,818	6,707,081	-	-	-	8,223,899	1,516,818	6,707,081
1230 JJ Community Program Services	31,964,542	80	31,964,462	-	-	-	31,964,542	80	31,964,462
1240 JCPC	29,407,147	-	29,407,147	-	-	-	29,407,147	-	29,407,147
1250 Juvenile Court Services	53,765,936	192	53,765,744	-	-	-	53,765,936	192	53,765,744
1305 Prison Management	12,824,952	-	12,824,952	1,500,000	-	1,500,000	14,324,952	-	14,324,952
1307 Construction Apprentice Program	1,378,815	-	1,378,815	-	-	-	1,378,815	-	1,378,815
1310 Prison Custody and Security	911,018,420	4,121,045	906,897,375	(8,173,856)	-	(8,173,856)	902,844,564	4,121,045	898,723,519
1312 Statewide Misdemeanant Confinement	22,275,000	-	22,275,000	1,000,000	1,000,000	-	23,275,000	1,000,000	22,275,000
1320 Prison Food Service and Cleaning	82,990,949	9,998,913	72,992,036	-	-	-	82,990,949	9,998,913	72,992,036
1321 Prison Inmate Clothing and Bedding	17,146,794	-	17,146,794	-	-	-	17,146,794	-	17,146,794
1331 Prison General Health	186,477,967	5,082,790	181,395,177	5,080,904	-	5,080,904	191,558,871	5,082,790	186,476,081
1332 Prison Mental Health	40,717,151	-	40,717,151	-	-	-	40,717,151	-	40,717,151
1333 Prison Dental Health	13,440,784	-	13,440,784	-	-	-	13,440,784	-	13,440,784
1334 Prison Pharmacy Services	39,650,674	748,748	38,901,926	3,384,258	-	3,384,258	43,034,932	748,748	42,286,184
1340 Prison Inmate Education	10,216,616	579,365	9,637,251	-	-	-	10,216,616	579,365	9,637,251
1345 Prison Corrective Programs	56,014,733	-	56,014,733	-	-	-	56,014,733	-	56,014,733
1347 Prison Work Release	1,217,399	-	1,217,399	-	-	-	1,217,399	-	1,217,399
1350 ACDP - Administration	810,531	-	810,531	-	-	-	810,531	1	810,531
1352 ACDP - In Prison Treatment	7,254,259	782,513	6,471,746	-	-	-	7,254,259	782,513	6,471,746
1354 ACDP - Community Based Treatment	9,454,496	-	9,454,496	8,000,000	8,000,000	-	17,454,496	8,000,000	9,454,496
1355 Confinement in Response to Violation	14,675,857	-	14,675,857	-	-	=	14,675,857	-	14,675,857
1360 Community Corrections - Management	2,941,891	-	2,941,891	-	-	-	2,941,891	-	2,941,891
1365 CC Interstate Compact	771,837	199,845	571,992	-	-	-	771,837	199,845	571,992

Public Safety									
Budget Code 14550		Base Budget		<u>Le</u>	gislative Change	<u>s</u>		Revised Budget	
Fund			Net			Net			Net
Code Fund Name	Requirements	Receipts	Appropriation	Requirements	Receipts	Appropriation	Requirements	Receipts	Appropriation
1370 CC Regular Supervision	187,483,546	-	187,483,546	2,581,879	-	2,581,879	190,065,425	-	190,065,425
1375 CC Community Supervision Programs	13,070,798		13,070,798	-	-	-	13,070,798	-	13,070,798
1377 CC Electronic Monitoring	6,820,247	86,361	6,733,886	-	-	-	6,820,247	86,361	6,733,886
1380 CC Judicial Services	13,980,058	_	13,980,058	-	-	-	13,980,058	-	13,980,058
1385 ACJJ Special Ops & Intelligence	7,786,736	_	7,786,736	-	-	-	7,786,736	-	7,786,736
1390 Post-Release Supervision & Parole	3,072,825		3,072,825	-	-	-	3,072,825	-	3,072,825
1392 Grievance Resolution Board	609,603	_	609,603	-	-	-	609,603	-	609,603
1399 ACJJ Division Wide Operations	16,186,103	443,779	15,742,324	23,750,000	-	23,750,000	39,936,103	443,779	39,492,324
1401 Alcohol Law Enforcement	15,069,045	3,851,527	11,217,518	2,068,557	-	2,068,557	17,137,602	3,851,527	13,286,075
1402 State Capitol Police (SCP)	7,395,755	4,953,272	2,442,483	1,398,938	-	1,398,938	8,794,693	4,953,272	3,841,421
1403 State Highway Patrol	2,752,833	2,752,833	-	-	-	-	2,752,833	2,752,833	-
1408 SHP Missing Persons - Administration	109,316	27	109,289	-	=	-	109,316	27	109,289
1410 SHP Aviation Administration	2,630,465	67,085	2,563,380	10,000,000	-	10,000,000	12,630,465	67,085	12,563,380
1411 SHP Field Administration	252,266,492	5,721,499	246,544,993	17,803,784	(196,216)	18,000,000	270,070,276	5,525,283	264,544,993
1450 State Bureau of Investigation	61,372,028	18,999,649	42,372,379	2,709,388	-	2,709,388	64,081,416	18,999,649	45,081,767
1500 NCEM Performance Grant Operations	15,085,434	12,051,460	3,033,974	8,639,092	-	8,639,092	23,724,526	12,051,460	11,673,066
1501 NCEM Planning	3,301,652	3,301,652	-	-	-	-	3,301,652	3,301,652	-
1502 NCEM Homeland Security	5,893,379	5,893,379	-	-	-	-	5,893,379	5,893,379	-
1504 NCEM Geospatial (GTM)	7,524,753	7,524,753	=	-	=	-	7,524,753	7,524,753	-
1505 NCEM Recovery	691,999	691,999	=	-	=	-	691,999	691,999	-
1506 NCEM Operations	5,623,827	4,081,860	1,541,967	2,000,000	-	2,000,000	7,623,827	4,081,860	3,541,967
1507 NCEM Civil Air Patrol	510,307	348,671	161,636	-	-	=	510,307	348,671	161,636
1508 NCEM Disaster Match	-	=	-	-	-	=	-	=	-
1509 NCEM Hazard Mitigation	10,277,321	10,030,702	246,619	-	-	=	10,277,321	10,030,702	246,619
1511 Geodetic Survey	1,796,249	756,740	1,039,509	-	-	-	1,796,249	756,740	1,039,509
1600 National Guard	6,372,765	2,510,974	3,861,791	4,012,815	-	4,012,815	10,385,580	2,510,974	7,874,606
1601 National Guard - Armory	45,469,548	43,106,150	2,363,398	-	-	=	45,469,548	43,106,150	2,363,398
1602 National Guard - Air	5,596,378	5,057,411	538,967	-			5,596,378	5,057,411	538,967
1603 National Guard - Youth Programs	10,162,737	8,034,674	2,128,063	2,198,035	1,625,277	572,758	12,360,772	9,659,951	2,700,821
1710 Statewide VIPER Network	12,694,491	620,925	12,073,566	-	-	=	12,694,491	620,925	12,073,566

Public	Safety									
Budge	et Code 14550		Base Budget		<u>Le</u>	gislative Change	<u>s</u>		Revised Budget	
Fund Code		Requirements	Receipts	Net Appropriation	Requirements	Receipts	Net Appropriation	Requirements	Receipts	Net Appropriation
xxxx	State Fiscal Recovery Fund	-	-	-	117,109,137	117,109,137	-	117,109,137	117,109,137	-
Reser	ve for Salaries and Benefits									
N/A	Certified Staff Salary Adjustments	-	-	-	5,200,000	-	5,200,000	5,200,000	-	5,200,000
N/A	Unfunded Liability Solvency Reserve	-	-	-	-	-	-	-	-	-
N/A	State Retirement Contributions	-	=	-	13,672,341	-	13,672,341	13,672,341	-	13,672,341
N/A	State Health Plan	-	-	-	16,750,053	-	16,750,053	16,750,053	-	16,750,053
N/A	Probation/Parole Officer Salary Schedule	-	=	-	18,100,000	=	18,100,000	18,100,000	-	18,100,000
N/A	High-Need Facility Salary Supplements	-	-	-	-	-	-	-	-	-
N/A	Correctional Officer Salary Schedule	-	-	-	32,106,497	-	32,106,497	32,106,497	-	32,106,497
N/A	Compensation Increase Reserve	-	-	-	22,986,305	-	22,986,305	22,986,305	-	22,986,305
Total		\$2,514,604,984	\$262,562,580	\$2,252,042,404	\$344,012,148	\$127,607,327	\$216,404,821	\$2,858,617,132	\$390,169,907	\$2,468,447,225

Public Safety									
Budget Code 14550		Base Budget		<u>Le</u>	gislative Change	<u>s</u>	J	Revised Budget	
Fund			Net			Net			Net
Code Fund Name	Requirements	Receipts	Appropriation	Requirements	Receipts	Appropriation	Requirements	Receipts	Appropriation
1100 Division of Administration	75,021,611	3,039,153	71,982,458	12,806,537	69,129	12,737,408	87,828,148	3,108,282	84,719,866
1115 Victim Services	12,497,133	6,049,530	6,447,603	-		-	12,497,133	6,049,530	6,447,603
1170 Governor's Crime Commission	83,091,146	82,133,562	957,584	-	-	-	83,091,146	82,133,562	957,584
1200 Juvenile Justice Administration	8,885,421	1,054,310	7,831,111	1,360,898	-	1,360,898	10,246,319	1,054,310	9,192,009
1210 JJ Youth Detention Center Services	21,928,505	5,836,019	16,092,486	-	-	-	21,928,505	5,836,019	16,092,486
1220 JJ Youth Development Center Services	20,316,565	531,709	19,784,856	-	-	-	20,316,565	531,709	19,784,856
1225 JJ Youth Treatment Services	16,636,653	606	16,636,047	-	-	-	16,636,653	606	16,636,047
1226 JJ Youth Education Services	8,223,899	1,516,818	6,707,081	-	-	-	8,223,899	1,516,818	6,707,081
1230 JJ Community Program Services	31,964,542	80	31,964,462	-	-	-	31,964,542	80	31,964,462
1240 JCPC	29,407,147	-	29,407,147	-	-	-	29,407,147	-	29,407,147
1250 Juvenile Court Services	53,766,575	192	53,766,383	-	-	-	53,766,575	192	53,766,383
1305 Prison Management	12,824,952	-	12,824,952	1,500,000	-	1,500,000	14,324,952	-	14,324,952
1307 Construction Apprentice Program	1,378,815	-	1,378,815	-	-	-	1,378,815	-	1,378,815
1310 Prison Custody and Security	911,049,836	4,121,045	906,928,791	(8,173,856)	-	(8,173,856)	902,875,980	4,121,045	898,754,935
1312 Statewide Misdemeanant Confinement	22,275,000	-	22,275,000	2,500,000	-	2,500,000	24,775,000	-	24,775,000
1320 Prison Food Service and Cleaning	83,007,317	9,998,913	73,008,404	-	-	-	83,007,317	9,998,913	73,008,404
1321 Prison Inmate Clothing and Bedding	17,163,162	-	17,163,162	-	-	-	17,163,162	-	17,163,162
1331 Prison General Health	186,479,758	5,082,790	181,396,968	57,179,161	-	57,179,161	243,658,919	5,082,790	238,576,129
1332 Prison Mental Health	40,717,151	=	40,717,151	-	-	=	40,717,151	=	40,717,151
1333 Prison Dental Health	13,440,784	=	13,440,784	-	-	=	13,440,784	=	13,440,784
1334 Prison Pharmacy Services	39,650,674	748,748	38,901,926	3,384,258	-	3,384,258	43,034,932	748,748	42,286,184
1340 Prison Inmate Education	10,216,616	579,365	9,637,251	-	-	-	10,216,616	579,365	9,637,251
1345 Prison Corrective Programs	56,014,733	-	56,014,733	-	-	-	56,014,733	-	56,014,733
1347 Prison Work Release	1,217,399	=	1,217,399	-	-	=	1,217,399	=	1,217,399
1350 ACDP - Administration	810,531	=	810,531	-	-	-	810,531	=	810,531
1352 ACDP - In Prison Treatment	7,254,259	782,513	6,471,746	-	-	-	7,254,259	782,513	6,471,746
1354 ACDP - Community Based Treatment	9,454,496	-	9,454,496	-	-	=	9,454,496	-	9,454,496
1355 Confinement in Response to Violation	14,675,857	-	14,675,857	-	-	-	14,675,857		14,675,857
1360 Community Corrections - Management	2,941,891	-	2,941,891	-	-	-	2,941,891	-	2,941,891
1365 CC Interstate Compact	771,837	199,845	571,992	-	-	-	771,837	199,845	571,992

Public Safety									
Budget Code 14550		Base Budget		<u>Le</u>	gislative Change	<u>s</u>	<u> </u>	Revised Budget	
Fund			Net			Net			Net
Code Fund Name	Requirements	Receipts	Appropriation	Requirements	Receipts	Appropriation	Requirements	Receipts	Appropriation
1370 CC Regular Supervision	187,483,546	-	187,483,546	2,367,653	-	2,367,653	189,851,199	-	189,851,199
1375 CC Community Supervision Programs	13,070,798	-	13,070,798	-	-	-	13,070,798		13,070,798
1377 CC Electronic Monitoring	6,820,247	86,361	6,733,886	-	-	-	6,820,247	86,361	6,733,886
1380 CC Judicial Services	13,980,058	-	13,980,058	-	-	-	13,980,058	-	13,980,058
1385 ACJJ Special Ops & Intelligence	7,786,736	-	7,786,736	-	-	-	7,786,736	-	7,786,736
1390 Post-Release Supervision & Parole	3,072,825	-	3,072,825	-	-	-	3,072,825	-	3,072,825
1392 Grievance Resolution Board	609,603	-	609,603	-	-	-	609,603	-	609,603
1399 ACJJ Division Wide Operations	16,187,706	443,779	15,743,927	4,750,000	-	4,750,000	20,937,706	443,779	20,493,927
1401 Alcohol Law Enforcement	15,069,045	3,851,527	11,217,518	1,273,670	-	1,273,670	16,342,715	3,851,527	12,491,188
1402 State Capitol Police (SCP)	7,395,755	4,953,272	2,442,483	1,450,000	-	1,450,000	8,845,755	4,953,272	3,892,483
1403 State Highway Patrol	2,752,833	2,752,833	-	-	-	-	2,752,833	2,752,833	-
1408 SHP Missing Persons - Administration	109,316	27	109,289	-	=	-	109,316	27	109,289
1410 SHP Aviation Administration	2,630,465	67,085	2,563,380	1,000,000	-	1,000,000	3,630,465	67,085	3,563,380
1411 SHP Field Administration	252,266,492	5,721,499	246,544,993	503,784	(196,216)	700,000	252,770,276	5,525,283	247,244,993
1450 State Bureau of Investigation	61,391,702	18,999,649	42,392,053	1,287,553	-	1,287,553	62,679,255	18,999,649	43,679,606
1500 NCEM Performance Grant Operations	15,085,434	12,051,460	3,033,974	5,806,617	-	5,806,617	20,892,051	12,051,460	8,840,591
1501 NCEM Planning	3,301,652	3,301,652	-	-	-	-	3,301,652	3,301,652	-
1502 NCEM Homeland Security	5,893,379	5,893,379	-	-	-	-	5,893,379	5,893,379	-
1504 NCEM Geospatial (GTM)	7,524,753	7,524,753	-	-	=	-	7,524,753	7,524,753	-
1505 NCEM Recovery	691,999	691,999	-	-	=	-	691,999	691,999	-
1506 NCEM Operations	5,623,827	4,081,860	1,541,967	2,000,000	-	2,000,000	7,623,827	4,081,860	3,541,967
1507 NCEM Civil Air Patrol	510,307	348,671	161,636	-	-	-	510,307	348,671	161,636
1508 NCEM Disaster Match	-	-	-	-	-	-	-	-	-
1509 NCEM Hazard Mitigation	10,277,321	10,030,702	246,619	-	=	=	10,277,321	10,030,702	246,619
1511 Geodetic Survey	1,796,530	756,740	1,039,790	-	-	-	1,796,530	756,740	1,039,790
1600 National Guard	6,372,765	2,510,974	3,861,791	3,612,815	-	3,612,815	9,985,580	2,510,974	7,474,606
1601 National Guard - Armory	45,469,548	43,106,150	2,363,398	-	=	-	45,469,548	43,106,150	2,363,398
1602 National Guard - Air	5,596,378	5,057,411	538,967	-	-		5,596,378	5,057,411	538,967
1603 National Guard - Youth Programs	10,162,737	8,034,674	2,128,063	2,167,035	1,625,277	541,758	12,329,772	9,659,951	2,669,821
1710 Statewide VIPER Network	12,696,427	620,925	12,075,502	-	-	-	12,696,427	620,925	12,075,502

Public	: Safety									
Budge	et Code 14550	Base Budget Legislative Changes Revised Budget			Revised Budget					
Fund Code	Fund Name	Requirements	Receipts	Net Appropriation	Requirements	Receipts	Net Appropriation	Requirements	Receipts	Net Appropriation
XXXX	State Fiscal Recovery Fund	-	-	-	-	-	-	-	-	-
Reser	ve for Salaries and Benefits									
N/A	Certified Staff Salary Adjustments	-	-	=	5,200,000	-	5,200,000	5,200,000	-	5,200,000
N/A	Unfunded Liability Solvency Reserve	-	-	=	3,615,826	3,615,826	-	3,615,826	3,615,826	-
N/A	State Retirement Contributions	-	-	=	24,745,808	=	24,745,808	24,745,808	-	24,745,808
N/A	State Health Plan	-	-	-	25,886,445	-	25,886,445	25,886,445	-	25,886,445
N/A	Probation/Parole Officer Salary Schedule	-	-	-	18,100,000	-	18,100,000	18,100,000	-	18,100,000
N/A	High-Need Facility Salary Supplements	-	-	-	(15,000,000)	-	(15,000,000)	(15,000,000)	-	(15,000,000)
N/A	Correctional Officer Salary Schedule	-	-	-	32,106,497	-	32,106,497	32,106,497	-	32,106,497
N/A	Compensation Increase Reserve	-	-	-	59,773,616	-	59,773,616	59,773,616	-	59,773,616
Total		\$2,514,714,449	\$262,562,580	\$2,252,151,869	\$251,204,317	\$5,114,016	\$246,090,301	\$2,765,918,766	\$267,676,596	\$2,498,242,170

Summary of General Fund Total Requirements FTE Fiscal Year 2021-22 2021 Legislative Session

Budget	Code 14550	Base	Legislative	<u>Changes</u>	Revised
Fund Code	Fund Name	Total Requirements	Net Appropriation	Receipts	Total Requirements
1100	Division of Administration	531.365	6.000		- 537.365
1115	Victim Services	22.500	-		- 22.500
1170	Governor's Crime Commission	37.997	-		- 37.997
1200	Juvenile Justice Administration	97.000	-		- 97.000
1210	JJ Youth Detention Center Services	209.750	-		- 209.750
1220	JJ Youth Development Center Services	253.000	-		- 253.000
1225	JJ Youth Treatment Services	206.000	-		- 206.000
1226	JJ Youth Education Services	74.000	-		- 74.000
1230	JJ Community Program Services	28.000	-		- 28.000
1240	JCPC	-	-		-
1250	Juvenile Court Services	693.750	-		- 693.750
1305	Prison Management	139.750	-		- 139.750
1307	Construction Apprentice Program	4.000	-		- 4.000
1310	Prison Custody and Security	12,539.870	(150.000)		- 12,389.870
1312	Statewide Misdemeanant Confinement	-	-		-
1320	Prison Food Service and Cleaning	469.000	-		- 469.000
1321	Prison Inmate Clothing and Bedding	-	-		-
1331	Prison General Health	1,175.000	35.000		- 1,210.000
1332	Prison Mental Health	429.000	-		- 429.000
1333	Prison Dental Health	106.000	-		- 106.000
1334	Prison Pharmacy Services	82.500	-		- 82.500
1340	Prison Inmate Education	57.000	-		- 57.000
1345	Prison Corrective Programs	888.810	-		- 888.810
1347	Prison Work Release	17.570	-		- 17.570
1350	ACDP - Administration	7.000	-		- 7.000
1352	ACDP - In Prison Treatment	93.000	-		- 93.000
1354	ACDP - Community Based Treatment	116.000	-		- 116.000
1355	Confinement in Response to Violation	177.000	-		- 177.000
1360	Community Corrections - Management	29.500	-		- 29.500
1365	CC Interstate Compact	10.000	-		- 10.000
1370	CC Regular Supervision	2,412.500	32.000		- 2,444.500
1375	CC Community Supervision Programs	4.500	-		- 4.500
1377	CC Electronic Monitoring	4.500	-		- 4.500
1380	CC Judicial Services	229.000	-		- 229.000
1385	ACJJ Special Ops & Intelligence	88.000	-		- 88.000
1390	Post-Release Supervision & Parole	31.000	-		- 31.000
1392	Grievance Resolution Board	6.000	-		- 6.000
1399	ACJJ Division Wide Operations	176.000			- 176.000
1401	Alcohol Law Enforcement	122.000	9.000		- 131.000
1402	State Capitol Police (SCP)	101.000	20.000		- 121.000
1403	State Highway Patrol	1.000	-		- 1.000
1408	SHP Missing Persons - Administration	1.000	-		- 1.000
1410	SHP Aviation Administration	13.000	-		- 13.000

Summary of General Fund Total Requirements FTE Fiscal Year 2021-22 2021 Legislative Session

Public	Sarety				
Budget	Code 14550	50 <u>Base</u> <u>Legislat</u>		<u>Changes</u>	Revised
Fund Code	Fund Name	Total Requirements	Net Appropriation	Receipts	Total Requirements
1411	SHP Field Administration	2,098.750	-	-	2,098.750
1450	State Bureau of Investigation	443.000	8.000	-	451.000
1500	NCEM Performance Grant Operations	66.383	3.000	-	69.383
1501	NCEM Planning	25.117	-	-	25.117
1502	NCEM Homeland Security	3.586	-	-	3.586
1504	NCEM Geospatial (GTM)	34.265	-	-	34.265
1505	NCEM Recovery	9.095	-	-	9.095
1506	NCEM Operations	24.747	-	-	24.747
1507	NCEM Civil Air Patrol	1.670	-	-	1.670
1508	NCEM Disaster Match	-	-	-	
1509	NCEM Hazard Mitigation	2.800	-	-	2.800
1511	Geodetic Survey	17.640	-	-	17.640
1600	National Guard	22.300	-	-	22.300
1601	National Guard - Armory	83.200	-	-	83.200
1602	National Guard - Air	47.001	-	-	47.001
1603	National Guard - Youth Programs	112.000	9.250	27.750	149.000
1710	Statewide VIPER Network	52.000	-	-	52.000
XXXX	State Fiscal Recovery Fund	-	-	-	
Γotal F	TE	24,727.416	(27.750)	27.750	24,727.416

Summary of General Fund Total Requirements FTE Fiscal Year 2022-23 2021 Legislative Session

Budget	Code 14550	<u>Base</u>	<u>Legislative</u>	<u>Changes</u>	Revised
Fund Code	Fund Name	Total Requirements	Net Appropriation	Receipts	Total Requirements
1100	Division of Administration	531.365	30.000		- 561.365
1115	Victim Services	22.500	-		- 22.500
1170	Governor's Crime Commission	37.997	-		- 37.997
1200	Juvenile Justice Administration	97.000	13.000		- 110.000
1210	JJ Youth Detention Center Services	209.750	-		- 209.750
1220	JJ Youth Development Center Services	253.000	-		- 253.000
1225	JJ Youth Treatment Services	206.000	-		- 206.000
1226	JJ Youth Education Services	74.000	-		- 74.000
1230	JJ Community Program Services	28.000	-		- 28.000
1240	JCPC	-	-		-
1250	Juvenile Court Services	693.750	-		- 693.750
1305	Prison Management	139.750	-		- 139.750
1307	Construction Apprentice Program	4.000	-		4.000
1310	Prison Custody and Security	12,539.870	(150.000)		- 12,389.870
1312	Statewide Misdemeanant Confinement	-	-		-
1320	Prison Food Service and Cleaning	469.000	-		- 469.000
1321	Prison Inmate Clothing and Bedding	-	-		-
1331	Prison General Health	1,175.000	77.000		- 1,252.000
1332	Prison Mental Health	429.000	-		- 429.000
1333	Prison Dental Health	106.000	-		106.000
1334	Prison Pharmacy Services	82.500	-		- 82.500
1340	Prison Inmate Education	57.000	-		- 57.000
1345	Prison Corrective Programs	888.810	-		- 888.810
1347	Prison Work Release	17.570	-		- 17.570
1350	ACDP - Administration	7.000	-		7.000
1352	ACDP - In Prison Treatment	93.000	-		- 93.000
1354	ACDP - Community Based Treatment	116.000	-		- 116.000
1355	Confinement in Response to Violation	177.000	-		- 177.000
1360	Community Corrections - Management	29.500	-		- 29.500
1365	CC Interstate Compact	10.000	-		- 10.000
1370	CC Regular Supervision	2,412.500	32.000		- 2,444.500
1375	CC Community Supervision Programs	4.500	-		- 4.500
1377	CC Electronic Monitoring	4.500	-		- 4.500
1380	CC Judicial Services	229.000	-		- 229.000
1385	ACJJ Special Ops & Intelligence	88.000	-		- 88.000
1390	Post-Release Supervision & Parole	31.000	-		- 31.000
1392	Grievance Resolution Board	6.000	-		- 6.000
1399	ACJJ Division Wide Operations	176.000	16.000		- 192.000
1401	Alcohol Law Enforcement	122.000	9.000		- 131.000
1402	State Capitol Police (SCP)	101.000	20.000		- 121.000
1403	State Highway Patrol	1.000	-		- 1.000
1408	SHP Missing Persons - Administration	1.000	-		- 1.000
1410	SHP Aviation Administration	13.000	-		- 13.000

Summary of General Fund Total Requirements FTE Fiscal Year 2022-23 2021 Legislative Session

Budget Code 14550 Base Legislative Changes						
Fund Code	Fund Name	Total Requirements	Net Appropriation	Receipts	Total Requirements	
1411	SHP Field Administration	2,098.750	-	-	2,098.750	
1450	State Bureau of Investigation	443.000	8.000	-	451.000	
1500	NCEM Performance Grant Operations	66.383	3.000	-	69.383	
1501	NCEM Planning	25.117	-	-	25.117	
1502	NCEM Homeland Security	3.586	-	-	3.586	
1504	NCEM Geospatial (GTM)	34.265	-	-	34.265	
1505	NCEM Recovery	9.095	-	-	9.095	
1506	NCEM Operations	24.747	-	-	24.747	
1507	NCEM Civil Air Patrol	1.670	-	-	1.670	
1508	NCEM Disaster Match	-	-	-		
1509	NCEM Hazard Mitigation	2.800	-	-	2.800	
1511	Geodetic Survey	17.640	-	-	17.640	
1600	National Guard	22.300	-	-	22.300	
1601	National Guard - Armory	83.200	-	-	83.200	
1602	National Guard - Air	47.001	-	-	47.001	
1603	National Guard - Youth Programs	112.000	9.250	27.750	149.000	
1710	Statewide VIPER Network	52.000	-	-	52.000	
XXXX	State Fiscal Recovery Fund	-	-	-		
Γotal F	TE	24,727.416	67.250	27.750	24,822.416	

14550-Public Safety

	commended Base Budget quirements	\$	FY 2021-22 2,514,604,984 \$	FY 2022-23 2,514,714,449
Les	ss: Receipts	\$	262,562,580 \$	262,562,580
Net	Appropriation	\$	2,252,042,404 \$	2,252,151,869
FTI			24,727.416	24,727.416
Le	gislative Changes			
Res	serve for Salaries and Benefits			<u>.</u>
79	Compensation Increase Reserve	Requirements \$	22,986,305R	\$ 59,773,616R
	Provides funding for a salary increase of 2.5% in FY 2021-22, and an additional salary increase of 2.5% in FY 2022-23. Also provides funding for teachers paid based on the teacher salary schedule.	Less: Receipts \$ Net Appropriation \$ FTE	22,986,305 -	\$ - \$ 59,773,616 -
80	Correctional Officer Salary Schedule	Requirements \$	32,106,497R	\$ 32,106,497R
	Provides funding to implement a new experience-based salary	Less: Receipts \$	-	\$ -
	schedule for Correctional Officers. The average increase for Correctional Officers paid pursuant to the new schedule is approximately 7%.	Net Appropriation \$ FTE	32,106,497	\$ 32,106,497
81	Certified Staff Salary Adjustments	Requirements \$	5,200,000R	\$ 5,200,000R
	Provides funding to alleviate salary compression for certified staff of Adult Correction not compensated pursuant to the	Less: Receipts \$	<u>-</u>	\$
	Correctional Officer salary schedule.	Net Appropriation \$ FTE	5,200,000	\$ 5,200,000 -
82	High-Need Facility Salary Supplements	Requirements \$	-	\$ (15,000,000)R
	Eliminates funding for salary supplements to employees at correctional facilities with vacancy rates exceeding 20% in FY	Less: Receipts \$	-	\$
	2022-23.	Net Appropriation \$ FTE	- -	\$ (15,000,000)
83	Probation/Parole Officer Salary Schedule	Requirements \$	18,100,000R	\$ 18,100,000R
	Provides funding to implement a new experience-based salary schedule for Probation/Parole Officers. The average increase	Less: Receipts \$	<u>-</u>	\$
	for positions paid pursuant to the new schedule is approximately 17%.	Net Appropriation \$ FTE	18,100,000	\$ 18,100,000 -
84	State Retirement Contributions	Requirements \$	6,440,690R	\$ 14,237,314R
	Increases the State's contribution for members of the	•	7,231,651NR	10,508,494NR
	Teachers' and State Employees' Retirement System (TSERS) supported by the General Fund to fund the actuarially	Less: Receipts \$	-	\$
	determined contribution and retiree medical premiums, and to provide one-time cost-of-living supplements to retirees of 2% in FY 2021-22 and 3% in FY 2022-23.	Net Appropriation \$ FTE	13,672,341 -	\$ 24,745,808 -
85	State Health Plan	Requirements \$	16,750,053R	\$ 25,886,445R
	Provides additional funding to continue health benefit	Less: Receipts \$	-	\$ -
	coverage for enrolled active employees supported by the General Fund for the 2021-23 fiscal biennium.	Net Appropriation \$ FTE	16,750,053 -	\$ 25,886,445
86	Unfunded Liability Solvency Reserve	Requirements \$	-	\$ 3,615,826NR
	Allocates funds from the Unfunded Liability Solvency Reserve	Less: Receipts \$		\$ 3,615,826NR
	to pay additional contributions to the Teachers' and State Employees' Retirement System and Retiree Health Benefit Fund.	Net Appropriation \$ FTE	- -	\$ -

Со	nference Report on the Base, Capital and Expansion Budget		FY 2021-22	FY 2022-23
Sta	te Fiscal Recovery Fund	Requirements	-	\$ -
Fu	nd Code: xxxx	Less: Receipts	-	\$ -
		Net Appropriation S	-	\$ -
		FTE	-	-
87	State Fiscal Recovery Fund - Premium Pay Bonuses Fund Code: xxxx	•	38,184,137Ni	
	Provides a \$1,000 bonus for full-time State employees and		38,184,137NI	
	local education employees, regardless of funding source. Also provides an additional \$500 bonus to employees in at least one of the following employee groups: 1) Employees with an annual salary of less than \$75,000, 2) Law enforcement officers, 3) Employees in the Department of Public Safety, Division of Adult Correction and Juvenile Justice, with job duties requiring frequent in-person contact, or 4) Employees of the Department of Health and Human Services in a position at a 24-hour residential or treatment facility.	Net Appropriation S	- -	-
88	VIPER Equipment Updates	Requirements	19,325,000 Ni	₹\$ -
	Fund Code: xxxx	•	19,325,000Ni	
	Provides funding to update obsolete Voice Interoperability Plan for Emergency Responders (VIPER) equipment to	Net Appropriation 5	ş	\$
	facilitate timely service from emergency first responders during the COVID-19 pandemic.	FTE	-	-
89	State Highway Patrol Computer Aided Dispatch (CAD)	Requirements	11,100,000Ni	₹\$ -
	System Fund Code: xxxx	•	11,100,000Ni	
	Provides funding to modernize the CAD system to facilitate timely service from law enforcement during the COVID-19 pandemic. This system provides automated record-keeping, dispatch information, and other support for troopers in the line of duty.	Net Appropriation S	- -	-
90	Transitional Living Support for Youth Reentering the	Requirements	2,500,000Ni	₹\$ -
	Community Fund Code: xxxx	•	2,500,000 NI	₹\$ -
	Provides funding for the Juvenile Justice section to expand wraparound services for at-risk youth who are transitioning from Youth Development Centers into their communities. Funds will expand capacity and necessary services to address the increase in youth detention following the passage of S.L. 2017-57 (Raise the Age) legislation during the COVID-19 pandemic.	Net Appropriation \$ FTE	-	\$
91	Treatment for Effective Community Supervision Fund Code: xxxx	•	1,000,000 Ni	
	Provides funding for community supervision programs,		1,000,000 NI	
	including short term housing, recidivism reduction services, and social programming, for offenders reentering the community due to the settlement in <i>NC NAACP v. Cooper</i> , which is reducing the prison population as a result of the COVID-19 pandemic.	Net Appropriation S	- -	\$ - -
92	Inmate Medical Deficits Fund Code: xxxx	Requirements	45,000,000 NI	₹\$ -
	Provides funding for the Prisons section to help address a		45,000,000 NI	
	budget shortfall related to increased medical costs for inmates due to the COVID-19 pandemic.	Net Appropriation S	- -	\$ - -

Со	nference Report on the Base, Capital and Expansion Budget			FY 2021-22	<u> </u>	Y 2022-23
Sta	te Fiscal Recovery Fund Revised Budget	Requirements	\$	117,109,137	\$	-
		Less: Receipts	\$	117,109,137	\$	-
		Net Appropriation	n \$	0	\$	-
		FTE		-		-
	ministration	Requirements	\$	170,601,539	\$	170,609,890
Fu	nd Code: 1100, 1115, 1170	Less: Receipts	\$	91,222,245	\$	91,222,245
		Net Appropriation	n \$	79,379,294	\$	79,387,645
		FTE		591.862		591.862
93	Base Budget Correction	Requirements	\$	(3,841,221)R	\$	(3,841,221)R
	Fund Code: 1100	Less: Receipts	\$	<u>-</u>	\$	<u>-</u>
	Eliminates an increase included in the base budget for Department of Information Technology (DIT) adjustments, utilities, leases, and internal service adjustments. Base budget increases for these purposes are not allowed by the State Budget Act (G.S. 143C-1.1(d)(1c)).	Net Appropriation FTE	n \$	(3,841,221)	\$	(3,841,221)
94	Base Budget Correction Fund Code: 1100	Requirements	\$	3,841,221 R	\$	3,841,221R
	Budgets department-wide increases for DIT adjustments,	Less: Receipts	\$	<u>-</u>	\$	-
	utilities, leases, and internal service adjustments.	Net Appropriation	n \$	3,841,221 -	\$	3,841,221 -
95	Information Technology Rates Fund Code: 1100	Requirements	\$	1,586,518R	\$	1,586,518R
		Less: Receipts	\$		\$	
	Adjusts funding based on the FY 2021-22 approved DIT rates. This amount reflects the net impact of the change in subscription rates and the change in service delivery rates.	Net Appropriation FTE	n \$	1,586,518 -	\$	1,586,518 -
96	Boxing Commission Fund Code: 1100	Requirements	\$	69,129R 277,827N		129,799R 217,157NF
	Budgets the transfer of receipts, 1 FTE, and operations of the	Less: Receipts	\$	69,129R		69,129R
	NC Boxing Commission from the Department of Commerce. This is a Type II transfer as defined in G.S. 143A-6. This	Net Appropriation	n \$	277,827	\$	277,827
	funding will support Commission operations, an Executive Director, and 2 program coordinators.	FTE		3.000		3.000
97	Criminal Justice Information Network (CJIN) Transfer	Requirements	\$	202,992R	\$	202,992R
	Fund Code: 1100	Less: Receipts	\$	-	\$	-
	Transfers the CJIN Board, as well as staff and operations, to DPS as a Type II transfer as defined in G.S. 143A-6 and	Net Appropriation	n \$	202,992	\$	202,992
	provides funding to expand staff.	FTE		2.000		2.000
98	Domestic Violence Monitoring Fund Code: 1100	Requirements Less: Receipts	\$ \$	3,430,912R	\$ \$	3,430,912R
	Provides funding for a GPS-related electronic monitoring	Net Appropriation		3,430,912	\$	3,430,912
	program for pre-trial domestic violence defendants.	FTE		-		-
99	Offender Population Unified System (OPUS) Migration Fund Code: 1100	Requirements	\$	1,800,000N	R \$	-
	Provides funding to improve system security and accessibility	Less: Receipts	\$	=	\$	_
	of inmate information by transferring data currently stored on mainframe servers to cloud storage.	Net Appropriation FTE	n \$	1,800,000	\$	-
100	Samarcand Deputy Director	Requirements	\$	116,275R	\$	116,275R
	Fund Code: 1100	Less: Receipts	\$, - -	\$, - -
	Provides funding for a Deputy Director position at the Samarcand Training Academy.	Net Appropriation	n \$	116,275	\$	116,275
	Camarcana Hailing Academy.	FTE		1.000		1.000

Conference Report on the Base, Capital and Expansion Budget			FY 2021-22	FY:	<u>2022-23</u>
101 Center for Safer Schools Fund Code: 1100	Requirements	\$ \$	2,048,318NR	\$ \$	2,212,884R
Provides funding to establish the East Montgomery High School Center for Safer Schools. Funding in the first year will be used to acquire equipment necessary to upfit and operate the facility. Funding in second year will be used to hire personnel to operate and maintain the Center.	Less: Receipts Net Appropriation FTE	· -	2,048,318	\$ \$	2,212,884 24.000
102 Integrated Behavioral Health Fund Code: 1100	Requirements Less: Receipts	\$ \$	1,875,000R	\$ \$	2,500,000R
Provides funding to replace receipt support for existing positions in the Integrated Behavioral Health Services, an employee benefit designed to enhanced mental health and trauma-related services for department employees. Funding for this purpose was previously provided through a federal grant.	Net Appropriation FTE	· -	1,875,000	\$	2,500,000
103 Grant-In-Aid to Local Reentry Councils Fund Code: 1100	Requirements	\$	400,000NR	\$	400,000NR
Provides grant funding for local reentry councils to meet increased demand.	Less: Receipts Net Appropriation FTE	\$_ n \$	400,000	\$ \$	400,000
104 Robeson County Reentry Program Fund Code: 1100	Requirements Less: Receipts	\$ \$	250,000NR	\$ \$	-
Provides a directed grant to Robeson County to staff and maintain the Robeson County Reentry Program.	Net Appropriation		250,000	\$	- - -
105 Sheriff Grants Fund Code: 1100	Requirements Less: Receipts	\$ \$	7,500,000NR	\$ \$	-
Provides directed grants in equal amounts to sheriffs' offices in counties with a population of fewer than 210,000 people for expenses incurred in enforcing the law.	Net Appropriation	· -	7,500,000	\$	- - -
106 Internet Crimes Against Children Taskforce Incentive Grants Fund Code: 1100	Requirements Less: Receipts	\$ \$	3,000,000 NR	\$ \$	<u>-</u>
Provides funding to the North Carolina Sheriffs' Association to establish a competitive grant program for local law enforcement to assist with costs related to working with the State Bureau of Investigation in investigating internet crimes against children.	Net Appropriation FTE	n \$	3,000,000	\$	- -
107 Addiction Treatment in Jails Fund Code: 1100	Requirements Less: Receipts	\$ \$	2,000,000R	\$ \$	2,000,000R
Provides competitive grants to sheriffs' offices to assist in expanding, maintaining, or establishing medication-assisted treatment (MAT) of non-opioid, long-acting, injectable medication regimes as treatment for alcohol and/or opioid dependence as part of reentry programming in county jails.	Net Appropriation FTE	· -	2,000,000	\$	2,000,000
108 Gaston County Sheriff Special Weapons And Tactics (SWAT) Equipment Fund Code: 1100	Requirements Less: Receipts	\$ \$	500,000NR	\$ \$	- -
Provides a directed grant for the Gaston County Sheriff's Office for new SWAT equipment.	Net Appropriation FTE	า \$	500,000	\$	-
109 Craven County Sheriff Office Fund Code: 1100	Requirements	\$	250,000 NR		-
Provides a directed grant to the Craven County Sheriff's Office for the purchase of emergency response equipment and VIPER radios.	Less: Receipts Net Appropriation FTE	\$_ n \$	250,000	\$ \$	- - -

Conference Report on the Base, Capital and Expansion Budget			FY 2021-22	FY 2022-23	<u> </u>
110 Gates County Sheriff's Office Body Cameras Fund Code: 1100	Requirements	\$	20,000 NR		-
Provides a directed grant to the Gates County Sheriff's Office to support the purchase and operation of officer body cameras.	Less: Receipts Net Appropriation FTE	\$_ \$	20,000	\$ \$	- - -
111 Alamance County Sheriff's Office Stepping Up Initiative Fund Code: 1100	Requirements Less: Receipts	\$ \$	500,000NR	\$	-
Provides a directed grant to the Alamance County Sheriff's Office to support the Stepping Up Initiative in developing a diversion center where nonviolent suspects with mental illness can receive necessary services. Operation of a county diversion center will decrease the number of individuals with mental illness held in local county jail and help to reduce recidivism.	Net Appropriation FTE	· -	500,000	\$	
112 Sustainable Alamance Fund Code: 1100	Requirements Less: Receipts	\$ \$	-	\$ \$	10,000NR
Provides a directed grant to Sustainable Alamance, a nonprofit in Alamance County.	Net Appropriation	· -	<u>-</u>	·	10,000 -
113 County Emergency Management Grants Fund Code: 1100	Requirements Less: Receipts	\$ \$	230,000 NR	\$ \$	-
Provides directed grants to support emergency management operations.	Net Appropriation	· -	230,000	\$	-
The funds are allocated as follows:	FIL		-		-
 Avery County - \$100,000 Caldwell County - \$50,000 Union County - \$80,000 Funds allocated to Union County shall be used to acquire swift water rescue equipment. 					
114 City of Lumberton Fund Code: 1100	Requirements	\$	80,000 NR		-
Provides a directed grant to City of Lumberton Fire Department for acquisition of swift water rescue equipment.	Less: Receipts Net Appropriation FTE	\$_ \$	80,000	\$\$	<u>-</u> - -
115 State Highway Patrol Caisson Unit Fund Code: 1100	Requirements	\$	275,000NR	\$	-
Provides a directed grant to the NC Troopers Association to support the State Highway Patrol Caisson Unit.	Less: Receipts Net Appropriation FTE	Ψ <u></u> 1\$	275,000	\$	- - -
116 K-9 Search and Recovery Fund Code: 1100	Requirements	\$	125,000NR		-
Provides a directed grant to North Carolina Trooper's Association K-9 Search and Recovery for operation of the K-9 search and recovery efforts.	Less: Receipts Net Appropriation FTE	\$_ \$	125,000	\$ \$	- - -
117 Campbell University Prison Education Program Fund Code: 1100	Requirements	\$	1,000,000 NR	\$	-
Provides a directed grant to Campbell University to support and expand the prison education program.	Less: Receipts Net Appropriation FTE	\$_ \$	1,000,000	\$	<u>-</u> - -
118 Opioid Pilot Project Fund Code: 1100	Requirements	\$	750,000 NR	\$	-
Provides funding for the Department, in conjunction with the City of Wilmington, to continue the implementation of a pilot project to establish a Quick Response Team to address the needs of opiate and heroin overdose victims.	Less: Receipts Net Appropriation FTE	\$_ \\$	750,000 -	\$\$	<u>-</u> - -

Conference Report on the Base, Capital and Expansion Budget			FY 2021-22	Ī	FY 2022-23
119 Support Team Assisted Response (STAR) Fund Code: 1100	•	\$ \$	990,000NI	R \$	
Provides a directed grant to establish STAR pilot programs to support citizens and law enforcement in Charlotte, Greensboro, and Greenville. Funding for the pilot is equally distributed among the three municipalities to provide for mobile teams of mental health clinicians and paramedics to handle low-level incidents and connect people with necessary services.	Net Appropriation FTE	· -	990,000	\$	
120 Emerge Skills4Life & C.A.R.E. Fund Code: 1100	•	\$ \$	482,050NI	R \$	-
Provides a directed grant to Emerge Ministries, a nonprofit organization that works with inmates, ex-offenders, addicts, and their families to reduce recidivism.	Net Appropriation FTE	· -	482,050	\$	-
121 NC Victim Assistance Network Fund Code: 1100	Requirements Less: Receipts	\$ \$	300,000 NI	R \$	
Provides a directed grant to the North Carolina Victim Assistance Network.	Net Appropriation FTE	· -	300,000	\$	
122 Forsyth Jail and Prison Ministries Fund Code: 1100	Requirements Less: Receipts	\$ \$	75,000 NI	R \$	
Provides a directed grant to Forsyth Jail and Prison Ministries to support its prison ministry program.	Net Appropriation FTE	· -	75,000	\$	·
Administration Revised Budget		\$ \$	200,735,560 91,291,374	\$ \$	183,416,427 91,291,374
	Net Appropriation	\$	109,444,186	\$	92,125,053
	FTE		597.862		621.862
Law Enforcement Fund Code: 1401, 1402, 1403, 1408, 1410, 1411, 1450, 1710	Requirements	\$ \$		\$ \$	621.862 354,312,035 36,966,817
	Requirements	\$	354,290,425 36,966,817		354,312,035
	Requirements Less: Receipts	\$	354,290,425 36,966,817	\$	354,312,035 36,966,817
Fund Code: 1401, 1402, 1403, 1408, 1410, 1411, 1450, 1710 123 Alcohol Law Enforcement Equipment	Requirements Less: Receipts Net Appropriation FTE Requirements	\$ \$	354,290,425 36,966,817 317,323,608	\$ \$ R \$	354,312,035 36,966,817 317,345,218 2,831.750
Fund Code: 1401, 1402, 1403, 1408, 1410, 1411, 1450, 1710	Requirements Less: Receipts Net Appropriation FTE Requirements Less: Receipts	\$ \$ \$ \$	354,290,425 36,966,817 317,323,608 2,831.750 459,130 Ni	\$	354,312,035 36,966,817 317,345,218 2,831.750
Fund Code: 1401, 1402, 1403, 1408, 1410, 1411, 1450, 1710 123 Alcohol Law Enforcement Equipment Fund Code: 1401	Requirements Less: Receipts Net Appropriation FTE Requirements	\$ \$ \$ \$	354,290,425 36,966,817 317,323,608 2,831.750	\$ \$ R \$	354,312,035 36,966,817 317,345,218 2,831.750
Fund Code: 1401, 1402, 1403, 1408, 1410, 1411, 1450, 1710 123 Alcohol Law Enforcement Equipment Fund Code: 1401 Provides funding for the Division of Alcohol Law Enforcement (ALE) to equip agents to respond to excessive civil disturbances and related events and to purchase computers and other needed equipment. 124 ALE Lease Space and Office Staff Fund Code: 1401	Requirements Less: Receipts Net Appropriation FTE Requirements Less: Receipts Net Appropriation	\$ \$ \$ \$	354,290,425 36,966,817 317,323,608 2,831.750 459,130 Ni	\$ R \$	354,312,035 36,966,817 317,345,218 2,831.750
Fund Code: 1401, 1402, 1403, 1408, 1410, 1411, 1450, 1710 123 Alcohol Law Enforcement Equipment Fund Code: 1401 Provides funding for the Division of Alcohol Law Enforcement (ALE) to equip agents to respond to excessive civil disturbances and related events and to purchase computers and other needed equipment. 124 ALE Lease Space and Office Staff Fund Code: 1401 Provides funding to ALE for office space leases and	Requirements Less: Receipts Net Appropriation FTE Requirements Less: Receipts Net Appropriation FTE Requirements Less: Receipts	\$ \$ \$ \$ \$	354,290,425 36,966,817 317,323,608 2,831.750 459,130 Ni - 459,130 - 915,658 R 693,769 Ni	\$ R \$ R \$	354,312,035 36,966,817 317,345,218 2,831.750
Fund Code: 1401, 1402, 1403, 1408, 1410, 1411, 1450, 1710 123 Alcohol Law Enforcement Equipment Fund Code: 1401 Provides funding for the Division of Alcohol Law Enforcement (ALE) to equip agents to respond to excessive civil disturbances and related events and to purchase computers and other needed equipment. 124 ALE Lease Space and Office Staff Fund Code: 1401	Requirements Less: Receipts Net Appropriation FTE Requirements Less: Receipts Net Appropriation FTE Requirements	\$ \$ \$ \$ \$	354,290,425 36,966,817 317,323,608 2,831.750 459,130 NI - 459,130	\$ \$ R \$ \$ R	354,312,035 36,966,817 317,345,218 2,831.750
Fund Code: 1401, 1402, 1403, 1408, 1410, 1411, 1450, 1710 123 Alcohol Law Enforcement Equipment Fund Code: 1401 Provides funding for the Division of Alcohol Law Enforcement (ALE) to equip agents to respond to excessive civil disturbances and related events and to purchase computers and other needed equipment. 124 ALE Lease Space and Office Staff Fund Code: 1401 Provides funding to ALE for office space leases and administrative staff positions to facilitate the full separation of the agency from the State Bureau of Investigation (SBI). Office space leases are funded at \$557,647 recurring in each year of the biennium. The positions carry an annualized cost of \$716,023 recurring and are effective January 1, 2022. This item also provides funding for furniture and upfit of the newly	Requirements Less: Receipts Net Appropriation FTE Requirements Less: Receipts Net Appropriation FTE Requirements Less: Receipts Net Appropriation Net Appropriation	\$ \$ \$ \$ \$	354,290,425 36,966,817 317,323,608 2,831.750 459,130 Ni - 459,130 - 915,658 R 693,769 Ni - 1,609,427	\$ R \$ R \$ R \$	354,312,035 36,966,817 317,345,218 2,831.750 - - - - - - - - - - - - - - - - - - -

Conference Report on the Base, Capital and Expansion Budget			FY 2021-22	FY 2	2022-23
126 State Capitol Police Fund Code: 1402	Requirements	\$	725,000 R 279,426 NR		1,450,000R
Provides funding for sworn officers and their equipment, effective January 1, 2022.	Less: Receipts Net Appropriation	\$_ \$	1,004,426	\$	1,450,000
	FTE	Ψ	20.000	Ψ	20.000
127 State Highway Patrol (SHP) Helicopter and Operating Expenses Fund Code: 1410	Requirements	\$	1,000,000 R 9,000,000 NR		1,000,000R
Provides funding for SHP for the purchase of a new helicopter	Less: Receipts	\$_	<u>-</u>	\$	<u>-</u>
and operating expenses.	Net Appropriation FTE	\$	10,000,000	\$	1,000,000
128 SHP Equipment Fund Code: 1411	Requirements	\$	18,000,000NR		-
Provides funding to equip troopers to respond to excessive	Less: Receipts	\$ <u></u> _	18,000,000	\$	<u>-</u>
civil disturbances and related events. This funding includes support for the purchase of 2 personnel carriers and additional personal equipment.	Net Appropriation FTE	ıΨ	-	Ψ	-
129 SHP Training Sustainability Fund Code: 1411	Requirements	\$	-	\$	700,000NR
Provides funds to support the increased number of cadets	Less: Receipts	\$ _		\$	-
entering Highway Patrol Basic School. Funds will support training operations, new equipment, uniforms, vehicles, and safety gear for new troopers. These funds must be used only to support training of new troopers.	Net Appropriation FTE	, \$	-	\$	700,000 -
130 SHP Governor's Security Detail Fund Code: 1411	Requirements	\$	(196,216)R	\$	(196,216)R
	Less: Receipts	\$_	(196,216)R	\$	(196,216)R
Budgets a reduction in receipts from the Governor's Office that previously supported 2 positions related to the Governor's security detail. SHP is directed to transition these positions to appropriations support and to realign recurring funds from the Supplies account to cover this expense.	Net Appropriation FTE	\$	-	\$	-
131 SBI Equipment Fund Code: 1450	Requirements	\$	2,000,000NR	\$	=
	Less: Receipts	\$_	<u>-</u>	\$	<u>-</u>
Provides funding to SBI for equipment and information technology needs, including but not limited to 3D crime scene mapping, radios, advanced drone technology, tactical gear, and operating expenses.	Net Appropriation FTE	\$	2,000,000	\$	-
132 SBI Human Trafficking Enforcement Fund Code: 1450	Requirements Less: Receipts	\$ \$	259,388R	\$ \$	1,037,553R
Provides funding for sworn law enforcement positions to	Net Appropriation	_ : -	259,388	<u>*</u> —	1,037,553
increase the SBI's efforts to combat human trafficking. The positions are effective April 1, 2022.	FTE	. •	8.000	•	8.000
133 SBI RapBack Fund Code: 1450	Requirements	\$	200,000NR		-
Provides funding to participate in the Federal Bureau of	Less: Receipts	\$ _	-	<u></u> *	<u>-</u>
Investigation's RapBack criminal database information program.	Net Appropriation FTE) Þ	200,000	\$	-
134 SBI Electronic Concealed Carry Permits Fund Code: 1450	Requirements	\$	250,000R	\$	250,000R
Provides funding for the implementation of electronic	Less: Receipts	\$ _	<u> </u>	\$	<u> </u>
concealed weapons permits.	Net Appropriation FTE	\$	250,000	\$	250,000 -

Conference Report on the Base, Capital and Expansion Budget			FY 2021-22	<u>F`</u>	Y 2022-23
Law Enforcement Revised Budget	Requirements	\$	388,271,092	5	359,827,042
	Less: Receipts	\$	36,770,601	5	36,770,601
	Net Appropriation	\$	351,500,491	5	323,056,441
	FTE		2,868.750		2,868.750
Adult Correction and Juvenile Justice	Requirements	\$	1,871,406,671	5	1,871,485,894
Fund Code: 1200, 1210, 1220, 1225, 1226, 1230, 1240, 1250, 1305, 1307, 1310, 1312, 1320, 1321, 1331, 1332,	Less: Receipts	\$	30,983,093	5	30,983,093
1333, 1334, 1340, 1345, 1347, 1350, 1352, 1354, 1355,	Net Appropriation	\$	1,840,423,578	5	1,840,502,801
1360, 1365, 1370, 1375, 1377, 1380, 1385, 1390, 1392, 1399	FTE		20,854.000		20,854.000
135 Vacant Correctional Officer Positions Fund Code: 1310	'	\$ \$	(8,173,856)R	\$ \$	(8,173,856)R
Eliminates vacant correctional officer positions from the	Net Appropriation	-	(8,173,856)	Ψ_ \$	(8,173,856)
Division of Adult Correction and Juvenile Justice.	FTE	Ψ	(150.000)	Ψ	(150.000)
136 Department of Adult Correction Fund Code: 1399	•	\$	-	\$	2,000,000R
Provides funding to establish a separate Department of Adult		\$		\$_ \$	2 000 000
Correction within the Governor's Cabinet. The funding will support positions necessary to operate the new department.	Net Appropriation FTE	Þ	-	Þ	2,000,000 16.000
137 Division of Juvenile Justice Fund Code: 1200	Requirements Less: Receipts	\$ \$	-	\$ \$	1,360,898R
Provides funding to establish a separate Division of Juvenile	Net Appropriation	٠.	<u>-</u>	Ψ_ \$	1,360,898
Justice within the Department of Public Safety. The funding supports positions necessary to operate as a standalone Division within the Department.	FTE	Ψ	- -	Ψ	13.000
138 Inmate Medical Deficits Fund Code: 1331	•	\$	-	\$	50,000,000R
Provides funding to help the Department to address a budget	Less: Receipts	\$	<u>-</u>	\$_	-
shortfall related to inmate medical costs and other related budget deficiencies.	Net Appropriation FTE	Þ	-	\$	50,000,000
139 Long-Term Care Facility at Central Prison Fund Code: 1331	Requirements	\$	3,508,710R 1,272,194NR		7,179,161R
Provides funding for medical and custody positions to operate	Less: Receipts	\$	-	\$	_
a long-term care facility at Central Prison for chronically ill	Net Appropriation	\$	4,780,904	\$	7,179,161
inmates.	FTE		35.000		77.000
140 Prisons Capital Assessment Fund Code: 1305	•	\$ \$	1,500,000 NR	\$ \$	1,500,000NR
Provides funding to create a coordinated capital plan for	Net Appropriation	٠.	1,500,000	\$	1,500,000
prisons across the State. The plan will ensure that aging facilities and facilities that have been impacted by natural disasters are prioritized for repairs.	FTE	•	-	Ť	-
141 Misdemeanant Inmate Litter Crew Pilot Project Fund Code: 1312		\$	1,000,000NR		2,500,000NR
Provides funding for a pilot project for sheriffs participating in the Statewide Misdemeanant Confinement Fund to form litter crews to pick up trash on State roads. Funds for the first year are budgeting receipts from the Highway Fund. The revised net appropriation for the Statewide Misdemeanant Confinement Program is \$22.5 million in FY 2021-22 and \$25.	Less: Receipts Net Appropriation FTE	\$_ \$	1,000,000 NR - -	\$_ \$	2,500,000

Confinement Program is \$22.5 million in FY 2021-22 and \$25 million in FY 2022-23.

Conference Report on the Base, Capital and Expansion Budget			FY 2021-22	<u>F`</u>	Y 2022-23
142 Prison Health Record Update Fund Code: 1331	Requirements	\$	300,000 NR	\$	-
Provides funding for prisons to update electronic health records to facilitate security and Health Insurance Portability and Accountability Act (HIPAA) compliance of inmate health records.	Less: Receipts Net Appropriation FTE	\$_ \$	300,000	\$_ \$	
143 Prison Pharmacy Services	Requirements	\$	3,384,258R	\$	3,384,258R
Fund Code: 1334	Less: Receipts	\$	-	\$	-
Provides additional funding for prescription drug supplies. The revised net appropriation for prison pharmacy services is \$42.3 million in each year of the biennium.	Net Appropriation FTE	\$	3,384,258	\$	3,384,258
144 Critical Safety Improvements in Prison Facilities Fund Code: 1399	Requirements Less: Receipts	\$ \$	2,750,000NR	\$ \$	2,750,000NF
Provides funding to address the safety for staff and inmates at prison facilities through activities such as implementing mandown technology, increasing access to automated external defibrillators, replacing firearms, providing critical safety upgrades to facilities, and replacing metal bed springs.	Net Appropriation	_	2,750,000	\$	2,750,000
145 Medication-Assisted Treatment (MAT) Community	Requirements	\$	8,000,000NR	¢	_
Supervision Pilot	Less: Receipts	\$	8,000,000NR 8,000,000NR		_
Fund Code: 1354	Net Appropriation	· -	0,000,000 NIC	\$	
Budgets receipts from the Substance Abuse Prevention and Treatment Block Grant to expand the MAT Community Supervision pilot program to at least 5 tier one or tier two counties with the highest need. This program serves individuals recently released from prison and on probation. Program pilots may utilize any medication approved by the United States Food and Drug Administration for the treatment of alcohol or opioid use disorders.	FTE		-		-
146 Controlled Cell Service in Prisons Fund Code: 1399	Requirements	\$ \$	21,000,000 NR	\$ \$	-
Provides funding to implement technology designed to control cell service usage of authorized and unauthorized cellular and wireless devices within correctional facilities and manage inmate financial transactions.	Less: Receipts Net Appropriation FTE	· -	21,000,000	\$	<u>-</u> - -
147 Community Corrections Fund Code: 1370	Requirements	\$	1,183,827R 1,398,052NR		2,367,653R
Provides funding for additional Community Corrections	Less: Receipts	\$	-	\$	-
positions, effective January 1, 2022, for 18 Probation and Parole Officers (PPOs), 6 Chief PPOs, 4 field officers, and 4 social workers. Funding is also provided for operational support and 15 vehicles.	Net Appropriation FTE	-	2,581,879 32.000	\$	2,367,653 32.000
Adult Correction and Juvenile Justice Revised Budget	Requirements	\$	1,908,529,856	5	1,936,354,008
	Less: Receipts	\$	39,983,093	5	30,983,093
	Net Appropriation	\$	1,868,546,763	5	1,905,370,915
	FTE		20,771.000		20,842.000
Emergency Management and National Guard	Requirements	\$	118,306,349	•	118,306,630
Fund Code: 1500, 1501, 1502, 1504, 1505, 1506, 1507, 1509, 1511, 1600, 1601, 1602, 1603	Less: Receipts	\$	103,390,425	5	103,390,425
1303, 1311, 1000, 1001, 1002, 1003	Net Appropriation	\$	14,915,924	5	14,916,205
	FTE		449.804		449.804

Conference Report on the Base, Capital and Expansion Budget			FY 2021-22	FY 2	2022-23
148 Competitive Emergency Management Grants Fund Code: 1500	•	\$	3,000,000NR	\$ \$	5,000,000NR
Provides funding to the Division of Emergency Management (NCEM) for a competitive grant program to provide county emergency management offices with needed resources for emergency and disaster support.	Less: Receipts Net Appropriation FTE		\$ 3,000,000 -		5,000,000
149 NC 2-1-1 Fund Code: 1500	Requirements	\$	230,000 R 270,000 NR		230,000R
Provides funding to support operations of the NC 2-1-1 program, operated by United Way of North Carolina. This hotline provides North Carolinians with information and access for disaster recovery programs.	Less: Receipts Net Appropriation FTE	\$_ \$	500,000	\$ \$	230,000
150 State Search and Rescue Fund Code: 1506	Requirements	\$	2,000,000R	\$	2,000,000R
Provides funding to support the State Search and Rescue program.	Less: Receipts Net Appropriation FTE	\$_ \$	2,000,000	\$ \$	2,000,000
151 Mobile Panic Alarms in Public Schools Fund Code: 1500	Requirements	\$	220,000R 4,462,475NR		220,000R
Provides funding to implement mobile panic alarm capability in all public K-12 and charter schools.	Less: Receipts Net Appropriation FTE	\$_ \$	4,682,475	\$ \$	220,000
152 Asset Tracking and Management - UNC Fund Code: 1500	Requirements	\$	100,000NR		-
Provides funding to expand an existing contract for asset tracking and management equipment and software to include the University of North Carolina at Chapel Hill campus police.	Less: Receipts Net Appropriation FTE	\$_ \$	100,000	\$ \$	<u>-</u> - -
153 NC Office of Recovery and Resiliency Fund Code: 1500	Requirements	\$	356,617R	\$	356,617R
Provides funding to the NC Office of Recovery and Resiliency (NCORR) for the Office's Resiliency Team to help local governments and state agencies incorporate resiliency efforts in their emergency response and disaster recovery planning.	Less: Receipts Net Appropriation FTE	\$_ \$	356,617 3.000	\$ \$	356,617 3.000
154 NC National Guard (NCNG) Equipment and Programming Fund Code: 1600	Requirements	\$	300,000 R	\$	300,000R
Provides funding for tracking devices, maintenance of facilities and programs, National Guard Response Force equipment, State awards, and other purposes.	Less: Receipts Net Appropriation FTE	\$_ \$	300,000	\$ \$	300,000
155 NCNG Cyber Security Response Force Fund Code: 1600	Requirements	\$	1,200,000R	\$	1,200,000R
Provides funding to support operations of the NCNG's Cyber Security Response Force.	Less: Receipts Net Appropriation FTE	\$_ \$	1,200,000	\$ \$	1,200,000
156 High-Frequency Radios Fund Code: 1600	Requirements Less: Receipts	\$ \$	400,000NR	\$ \$	-
Provides funding to NCNG for high-frequency radios.	Net Appropriation	-	400,000	\$	-
157 NC Tuition Assistance Program Fund Code: 1600	Requirements	\$	2,112,815R	\$	2,112,815R
Budgets the transfer of the existing NC Tuition Assistance Program from the North Carolina State Education Assistance Authority to the NCNG. This is a Type I transfer as described in G.S. 143A-6.	Less: Receipts Net Appropriation FTE	\$_ \\$	2,112,815 -	\$ \$	2,112,815 -

Conference Report on the Base, Capital and Expansion Budget			FY 2021-22		FY 2022-23
158 Tarheel ChalleNGe Multipurpose Building Fund Code: 1603 Provides funding for the National Guard Tarheel ChalleNGe Academy's Salemburg campus to complete renovations in and around a multipurpose building.	Requirements Less: Receipts Net Appropriation FTE	\$ \$_ \$	31,000N 	;	\$ - \$ <u>-</u> \$ -
159 Tarheel ChalleNGe Fund Code: 1603 Provides funding for the National Guard Tarheel ChalleNGe Academies for positions to bring the State into compliance with federal staffing regulations. The State share of these positions is 25%.	Requirements Less: Receipts Net Appropriation FTE	\$ \$ \$	2,167,035 R 1,625,277 R 541,758 37.000	: :	\$ 2,167,035 R \$ 1,625,277 R \$ 541,758 37.000
Emergency Management and National Guard Revised Budget	Requirements Less: Receipts Net Appropriation	\$ \$	135,156,291 105,015,702 30,140,589	\$ \$	131,893,097 105,015,702 26,877,395
	FTE		489.804		489.804
Total Legislative Changes	Requirements Less: Receipts Net Appropriation	\$ \$	344,012,148 127,607,327 216,404,821	\$	251,204,317 5,114,016 246,090,301
	FTE		-		95.000
	Recurring Nonrecurring Net Appropriation	\$ \$	120,809,417 95,595,404 216,404,821	\$	222,504,650 23,585,651 246,090,301
	FTE		-		95.000
Revised Budget Revised Requirements Revised Receipts Revised Net Appropriation Revised FTE		\$ \$ \$	2,858,617,132 390,169,907 2,468,447,225 24,727.416	\$	2,765,918,766 267,676,596 2,498,242,170 24,822.416

24552-Public Safety - Disasters after July 1, 2006

Decomposed of Deco Budget			FY 2021-22	FY 2022-23
Requirements		\$	347,132,833 \$	347,132,833
Receipts		\$	347,132,833 \$	347,132,833
Net Appropriation from (Increase to) Fund Balance		* <u>-</u> \$	- \$	
FTE		Ť -	104.810	104.810
			104.510	104.010
Legislative Changes Public Safety - Disasters after July 1, 2006				
		•	00.000.000.00	•
160 Federal Emergency Management Agency (FEMA) State Match Requirement	Requirements Less: Receipts	\$ \$	20,000,000NR 20,000,000NR	
Budgets receipts from the State Emergency Response and	Net Change	\$ -	_	Ψ \$
Disaster Relief Fund (SERDRF) to be used for existing FEMA State match requirements tied to hurricanes, wildfires, and other declared disasters that occurred prior to July 1, 2021 (excluding the COVID-19 pandemic).	FTE	Ť	-	
161 Future FEMA Match Requirements	Requirements	\$	10,000,000NR	\$
Budgets receipts from the SERDRF to be used for FEMA State	Less: Receipts	\$_	10,000,000NR	\$
match requirements that may arise from future disaster declarations.	Net Change FTE	\$	- :	\$
162 Emergency Management Disaster Relief and Mitigation	Requirements	\$	15,000,000NR	\$
Fund	Less: Receipts	\$_	15,000,000NR	\$
Budgets receipts from the SERDRF to the Division of Emergency Management (NCEM) for a new Disaster Relief and Mitigation Special Fund. This new fund will provide grants to State agencies, units of local government, and non-profit corporations for flood mitigation efforts.	Net Change FTE	\$	- '	
163 NCEM Transportation Infrastructure Resiliency Fund	Requirements	\$	15,000,000NR	\$
Budgets receipts from the SERDRF to NCEM to create a new	Less: Receipts	\$_	15,000,000NR	\$
Transportation Infrastructure Resiliency Special Fund. This new fund will provide grants to State agencies, units of local government, and non-profit corporations to facilitate transportation resilience against natural disasters.	Net Change FTE	\$	-	\$
164 Railroad Floodgate Project	Requirements	\$	5,000,000NR	\$
Budgets receipts from the SERDRF to NCEM for the CSX	Less: Receipts	\$_	5,000,000NR	\$
Floodgate project in Robeson County as referenced in the May 1, 2018 Lumber River Basin Flood Analysis and Mitigation Strategy report.	Net Change FTE	\$	- :	\$
165 NCORR - Stoney Creek Acquisitions	Requirements	\$	5,000,000NR	\$
Budgets receipts from the SERDRF to NCORR for the	Less: Receipts	\$	5,000,000NR	
acquisition of vulnerable property in the Stoney Creek watershed.	Net Change FTE	\$	<u>-</u> !	\$
166 Southport - Waterfront	Requirements	\$	5,000,000NR	\$
Budgets receipts from the SERDRF to provide a directed grant	·	\$	5,000,000NR	
to the City of Southport for waterfront stabilization.	Net Change FTE	\$		\$
167 Red Springs - Mitigation Projects	Requirements	\$	3,000,000NR	\$
Budgets receipts from the SERDRF to provide a directed grant	·	\$	3,000,000NR	
to the Town of Red Springs for debris removal, stream restoration, flood mitigation, and stormwater management.	Net Change FTE	\$		\$

Conference Report on the Base, Capital and Expansion Budget		FY 2021-22	FY 2022-23
168 Hope Mills - East Patterson Street	Requirements	\$ 2,500,000NR	\$ -
Budgets receipts from the SERDRF to provide a directed grant to the Town of Hope Mills for a project concerning stream hardening and erosion issues on East Patterson Street.	Less: Receipts Net Change	\$ 2,500,000 NR \$ -	\$
169 Cumberland County - Methodist University Campus	FTE Requirements	\$ 2,000,000NR	\$ -
Stream Restoration	Less: Receipts	\$NR	-
Budgets receipts from the SERDRF to provide a directed grant to Cumberland County for a stream restoration project on the campus of Methodist University in Fayetteville.	Net Change FTE	\$ - -	\$ - -
170 Carolina Beach - Dredging	Requirements	\$ 2,000,000NR	\$ -
Budgets receipts from the SERDRF to provide a directed grant	Less: Receipts	\$NR	\$
to the Town of Carolina Beach for the dredging of Lake Park.	Net Change FTE	\$ - -	\$ - -
171 Carteret County - Sugarloaf Island	Requirements	\$ 2,000,000NR	\$ -
Budgets receipts from the SERDRF to provide a directed grant	Less: Receipts	\$ 2,000,000 NR	. —
to Carteret County for the Sugarloaf Island mitigation project.	Net Change FTE	\$ - -	\$ - -
172 Asheville - West Sulphur Springs	Requirements	\$ 1,200,000NR	
Budgets receipts from the SERDRF to provide a directed grant	Less: Receipts	\$ 1,200,000 NR	
to the City of Asheville for the West Sulphur Springs drainage system project.	Net Change FTE	\$ - -	\$ - -
173 Halifax County - Chockoyotte Creek	Requirements	\$ 1,000,000NR	\$ -
Budgets receipts from the SERDRF to provide a directed grant	Less: Receipts	\$ 1,000,000 NR	
to Halifax County for a flooding abatement project on Chockoyotte Creek in the City of Roanoke Rapids.	Net Change FTE	\$ - -	\$ -
174 Henderson County - French Broad River at Pleasant	Requirements	\$ 1,000,000NR	
Grove	Less: Receipts	\$1,000,000 NR	
Budgets receipts from the SERDRF to provide a directed grant to Henderson County for a flood resilience project on the French Broad River at Pleasant Grove.	Net Change FTE	\$ - -	\$ -
175 Hyde County - Mattamuskeet Drainage	Requirements	\$ 1,000,000NR	\$ -
Budgets receipts from the SERDRF to provide a directed grant	Less: Receipts	\$1,000,000NR	\$
to Hyde County for the Mattamuskeet Restoration Drainage project.	Net Change FTE	\$ -	\$ -
176 NC Association of Resource Conservation and	Requirements	\$ 1,000,000NR	\$ -
Development Councils	Less: Receipts	\$ 1,000,000 NR	\$
Budgets receipts from the SERDRF to provide a directed grant to the NC Association of Resource Conservation and Development Councils for projects that protect environmental resources, including flood mitigation.	Net Change FTE	\$ - -	\$ -
177 Duplin County - Northeast Cape Fear Riverbank	Requirements	\$ 1,000,000NR	\$ -
Budgets receipts from the SERDRF to provide a directed grant	Less: Receipts	\$ 1,000,000NR	
to Duplin County to support the Northeast Cape Fear riverbank restoration project.	Net Change FTE	\$ -	\$
178 Smithfield - CSX/301 Flood Mitigation	Requirements	\$ 950,000NR	\$ -
Budgets receipts from the SERDRF to provide a directed grant	Less: Receipts	\$ 950,000 NR	\$
to the Town of Smithfield for culvert improvements for flood mitigation at the CSX/301 interchange.	Net Change FTE	\$ -	\$
179 Princeton - Massey-Holt Project and Drainage	Requirements	\$ 950,000NR	\$ -
Budgets receipts from the SERDRF to provide a directed grant	Less: Receipts	\$ 950,000 NR	
to the Town of Princeton for the Massey-Holt waterline project and drainage projects through the town.	Net Change FTE	\$ -	\$ -

Conference Report on the Base, Capital and Expansion Budget		FY 2021-22	FY 2022-23
180 Henderson County - Bat Fork Stream	Requirements	\$ 950,000NR	\$ -
Budgets receipts from the SERDRF to provide a directed grant		\$ 950,000 NR	\$
to Henderson County for the Bat Fork stream restoration and flood resilience project.	3.	-	\$ -
, ,	FTE	-	-
181 Caldwell County - Abingdon Creek Restoration	•	\$ 650,000NR \$ 650,000NR	
Budgets receipts from the SERDRF to provide a directed grant to Caldwell County for the restoration of Abingdon Creek in		\$ - 050,000 NR	\$
Gamewell Town Park.	FTE	-	-
182 Hope Mills - Woodland Hills	Requirements	\$ 650,000NR	\$ -
Budgets receipts from the SERDRF to provide a directed grant	•	\$ 650,000NR	
to the Town of Hope Mills for street replacement in the	Net Change	\$	\$
Woodland Hills neighborhood.	FTE	-	-
183 Mount Airy - Greenway and River Restoration	Requirements	\$ 625,000NR	\$ -
Budgets receipts from the SERDRF to provide a directed grant		\$ 625,000 NR	·
to the City of Mount Airy for a Granite City Greenway and Ararat River restoration project.	3.	\$ -	\$ -
• •	FTE Description of the	- F00 0001/D	- •
184 Hope Mills - Creek Bed Clearing Budgets receipts from the SEPDPE to provide a directed grant	•	\$ 500,000NR \$ 500,000NR	
Budgets receipts from the SERDRF to provide a directed grant to the Town of Hope Mills to clear a wooded creek bed in		\$ - 300,000 1410	\$ -
town limits to prevent future flooding.	FTE	-	-
185 Johnston County - Moccasin Creek	Requirements	\$ 500,000NR	\$ -
Budgets receipts from the SERDRF to provide a directed grant	•	\$ 500,000NR	
to Johnston County for projects related to wetlands that are	Net Change	\$	\$
part of Moccasin Creek.	FTE	-	-
186 Fair Bluff - Abatement of Destroyed Buildings	Requirements	\$ 450,000NR	\$ -
Budgets receipts from the SERDRF to provide a directed grant		\$ 450,000 NR	
Budgets receipts from the SERDRF to provide a directed grant to the Town of Fair Bluff for the abatement of destroyed buildings from Hurricanes Matthew and Florence.		\$ -	\$ -
	FTE		-
187 Dare County - Emergency Pumps	•	\$ 425,000NR \$ 425,000NR	
Budgets receipts from the SERDRF to provide a directed grant to Dare County for the purchase of 8 emergency pumps.		\$ 425,000 NR	\$
	FTE	-	-
188 Pilot Mountain - Chinquapin Creek	Requirements	\$ 325,000NR	\$ -
Budgets receipts from the SERDRF to provide a directed grant	•	\$ 325,000NR	
to the Town of Pilot Mountain for Chinquapin Creek	Net Change	\$	\$
restoration.	FTE	-	-
189 Laurel Park - Laurel Green Creek	Requirements	\$ 317,000NR	\$ -
Budgets receipts from the SERDRF to provide a directed grant	_000. 1 000.p10	\$ 317,000 NR	
to the Town of Laurel Park for a stream restoration project at Laurel Green Creek.	9	-	\$ -
	FTE	<u>-</u>	- •
190 Havelock - Fairview Street Project	•	\$ 300,000NR \$ 300.000NR	
Budgets receipts from the SERDRF to provide a directed grant to the City of Havelock for the Fairview Street Project to repair		\$ 300,000 NR \$ -	\$
the culvert crossing Joe's Branch.	FTE	· -	· -
191 Northampton County - Rich Square		\$ 300,000NR	\$ -
Budgets receipts from the SERDRF to provide a directed grant	•	\$ 300,000NR	
to Northampton County to address flooding in the Town of	Net Change	\$	\$ -
Rich Square that affected downtown roads and culvert capacity.	FTE	-	-
1 7			

Conference Report on the Base, Capital and Expansion Budget		ļ	FY 2021-22	FY 2022-23
192 Carteret County - Marshallberg Flood Mitigation	Requirements	\$	250,000NR	\$ -
Budgets receipts from the SERDRF to provide a directed grant to Carteret County for flood mitigation, ditch restoration, and a harbor discharge project in the unincorporated community of Marshallberg.	Less: Receipts Net Change FTE	\$ \$	250,000NR - -	\$ <u>-</u>
193 Halifax County - Scotland Neck	Requirements	\$	250,000NR	\$ -
Budgets receipts from the SERDRF to provide a directed grant to Halifax County to mitigate flooding in the Town of Scotland Neck that is endangering a local healthcare facility.	Less: Receipts Net Change FTE	\$ \$	250,000NR 250,000NR	
194 Halifax County - Littleton	Requirements	\$	250,000NR	\$ -
Budgets receipts from the SERDRF to provide a directed grant to Halifax County to address downtown flooding in the Town of Littleton.	Less: Receipts Net Change FTE	\$ \$	250,000NR - -	
195 Kings Mountain - Reservoir/Moss Lake	Requirements	\$	250,000NR	\$ -
Budgets receipts from the SERDRF to provide a directed grant to the City of Kings Mountain for the Kings Mountain Reservoir/Moss Lake stabilization project.	Less: Receipts Net Change FTE	\$ \$	250,000NR - -	\$ <u>-</u> \$ -
196 Martin County - Flood Mitigation	Requirements	\$	250,000NR	\$ -
Budgets receipts from the SERDRF to provide a directed grant to Martin County for flood mitigation projects.	Less: Receipts Net Change FTE	\$ \$	250,000NR - -	\$ <u>-</u> \$ -
197 Craven County Sheriff's Office - Emergency Response Equipment	Requirements Less: Receipts	\$ \$	200,000NR 200,000NR	
Budgets receipts from the SERDRF to provide a directed grant to the Craven County Sheriff's Office to purchase emergency response equipment.	Net Change FTE	\$	-	\$ -
198 Trent Woods - Drainage	Requirements	\$	200,000NR	\$ -
Budgets receipts from the SERDRF to provide a directed grant to the Town of Trent Woods for restoration of key drainage routes.	Less: Receipts Net Change FTE	\$ \$	200,000NR - -	\$ \$
199 Vass - Sandy Ramey Keith Park	Requirements	\$	50,000NR	\$ -
Budgets receipts from the SERDRF to provide a directed grant to the Town of Vass to address drainage problems and flooding in Sandy Ramey Keith Park.	Less: Receipts Net Change FTE	\$ \$	50,000NR - -	\$ <u>-</u> \$ -
200 Greene County - Flood Mitigation	Requirements	\$	50,000NR	\$ -
Budgets receipts from the SERDRF to provide a directed grant to Greene County for stream gauges, engineering, and planning.	Less: Receipts Net Change FTE	\$ \$	50,000NR - -	\$ <u>-</u> \$ -
201 Tropical Storm Fred (TS Fred) - Home Reconstruction	Requirements	\$	20,000,000NR	\$ -
Budgets receipts from the SERDRF to NCEM for home reconstruction projects in the counties impacted by TS Fred. These funds will support home rebuilds that are not eligible for FEMA support.	Less: Receipts Net Change FTE	\$ \$	20,000,000NR - -	
202 TS Fred - FEMA Matching	Requirements	\$	16,000,000NR	\$ -
Budgets receipts from the SERDRF to the State Match Fund at NCEM for FEMA matching requirements associated with response to and recovery from TS Fred.	Less: Receipts Net Change FTE	\$ \$	16,000,000NR -	
203 TS Fred - Privately Owned Roads/Bridges	Requirements	\$	15,000,000NR	\$ -
Budgets receipts from the SERDRF to NCEM to provide funding for the repair of critical residential private access	Less: Receipts Net Change	\$	15,000,000NR	
roads and bridges impacted by TS Fred.	FTE FTE	Ψ	-	-

Conference Report on the Base, Capital and Expansion Budge	t]	FY 2021-22	FY 2022-23
204 TS Fred - Short Term Housing	Requirements	\$	4,000,000NR	\$ -
Budgets receipts from the SERDRF to NCEM to provide	Less: Receipts	\$	4,000,000NR	\$
funding for short term housing needs, including travel trailers and other temporary housing, for families impacted by TS Fred.	Net Change FTE	\$	-	\$
205 TS Fred - Rental Property Repairs	Requirements	\$	2,000,000NR	\$ -
Budgets receipts from the SERDRF to NCEM to provide	Less: Receipts	\$	2,000,000NR	
funding to landlords for repairs to their rental properties	Net Change	\$	-	\$
impacted by TS Fred.	FTE		-	-
206 TS Fred - Home Repairs and Reimbursements	Requirements	\$	3,000,000NR	\$
Budgets receipts from the SERDRF to NCEM to provide	Less: Receipts	\$	3,000,000NR	\$
funding for home repairs and reimbursement for completed	Net Change	\$	-	\$
home repairs for families impacted by TS Fred who are ineligible for FEMA assistance.	FTE		-	
207 TS Fred - Local Government Support	Requirements	\$	1,500,000NR	\$ -
Budgets receipts from the SERDRF to NCEM to provide	Less: Receipts	\$	1,500,000NR	\$
grants to local governments to assist with capacity and	Net Change	\$	-	\$
technical support in responding to TS Fred.	FTE		-	-
208 TS Fred - Local Government Project Grants	Requirements	\$	10,000,000NR	\$ -
Budgets receipts from SERDRF for a new program at NCEM	Less: Receipts	\$	10,000,000 NR	\$
to provide grants to local governments in the area impacted by TS Fred for unmet needs remaining after FEMA Public Assistance has been exhausted.	Net Change FTE	\$	- -	\$
209 TS Fred - Emergency Response Equipment Grants	Requirements	\$	500,000NR	¢
Budgets receipts from the SERDRF for a new program at	Less: Receipts	\$	500,000NR	
NCEM to provide grants to local governments in the areas	Net Change	\$	-	\$
impacted by TS Fred for emergency response equipment needs. Priority will be given to replacing equipment damaged by TS Fred.	FTE	·	-	
Total Legislative Changes				
	Requirements	\$	174,342,000	\$
	Less: Receipts	\$	174,342,000	\$
	Net Change	\$	-	\$
	FTE		-	
Revised Budget				
Revised Requirements		\$	521,474,833	
Revised Net Appropriation from (Increase to) Fund Relance		<u>\$</u> \$	521,474,833	
Revised Net Appropriation from (Increase to) Fund Balance Revised FTE		Þ	104.810	104.810
INCOMPAGN I IE			104.010	104.010
Fund Balance Availability Statement				
Estimated Beginning Fund Balance			44,176,463	44,176,463
Less: Net Appropriation from (Increase to) Fund Balance		\$	-	•
Estimated Year-End Fund Balance		\$	44,176,463	\$ 44,176,463

General Government Section F

Administration Budget Code 14100

Genera	al Fund Budge	91
	FY 2021-22	FY 2022-23
Base Budget		
Requirements	\$66,628,348	\$66,628,348
Receipts	\$10,136,422	\$10,136,422
Net Appropriation	\$56,491,926	\$56,491,926
Legislative Changes		
Requirements	\$27,413,693	\$5,972,173
Receipts	\$22,720,022	\$1,227,257
Net Appropriation	\$4,693,671	\$4,744,916
Revised Budget		
Requirements	\$94,042,041	\$72,600,521
Receipts	\$32,856,444	\$11,363,679
Net Appropriation	\$61,185,597	\$61,236,842
Gene	eral Fund FTE	
Base Budget	356.149	356.149
Legislative Changes	9.000	8.000
Revised Budget	365.149	364.149

Administration F 1

Admir	nistration									
Budge	et Code 14100		Base Budget		<u>Le</u>	gislative Change	<u>s</u>		Revised Budget	
Fund				Net			Net			Net
Code	Fund Name	Requirements	Receipts	Appropriation	Requirements	Receipts	Appropriation	Requirements	Receipts	Appropriation
1111	Office of the Secretary	2,803,273	285,316	2,517,957	123,000	-	123,000	2,926,273	285,316	2,640,957
1121	Fiscal Management	2,276,574	685,064	1,591,510	240,094	-	240,094	2,516,668	685,064	1,831,604
1122	Personnel	1,106,983	273,309	833,674	-	-	-	1,106,983	273,309	833,674
1123	Historically Underutilized Businesses	870,942	285,733	585,209	-	-	-	870,942	285,733	585,209
1230	Non-Public Education	515,191	-	515,191	-	-	-	515,191	-	515,191
1411	State Construction Office	7,351,201	119,426	7,231,775	1,000,000	1,000,000	-	8,351,201	1,119,426	7,231,775
1412	State Property Office	1,822,258	691,491	1,130,767	1,165,364	165,364	1,000,000	2,987,622	856,855	2,130,767
1421	Facilities Management Division	31,605,069	3,687,037	27,918,032	-	-	-	31,605,069	3,687,037	27,918,032
1511	Purchase and Contract	3,404,971	-	3,404,971	186,120	-	186,120	3,591,091	-	3,591,091
1731	Council for Women and Youth	1,334,493	-	1,334,493	550,000	-	550,000	1,884,493	=	1,884,493
1734	Sexual Assault Program	2,898,088	-	2,898,088	500,000	-	500,000	3,398,088	=	3,398,088
1742	Martin Luther King Commission	23,378	-	23,378	-	-	-	23,378	-	23,378
1781	Domestic Violence Program	5,124,389	-	5,124,389	500,000	-	500,000	5,624,389	-	5,624,389
1782	Domestic Violence Center	3,913,212	3,913,212	-	-	-	-	3,913,212	3,913,212	-
1810	State Ethics Commission	1,094,239	69,700	1,024,539	198,096	-	198,096	1,292,335	69,700	1,222,635
1851	Pension - Surviving Spouse	12,000	-	12,000	-	-	-	12,000	-	12,000
1861	Commission on Indian Affairs	345,953	-	345,953	285,578	-	285,578	631,531	=	631,531
1900	Reserves and Transfers	126,134	126,134	-	-	-	-	126,134	126,134	-
xxxx	State Fiscal Recovery Fund	-	-	-	21,554,658	21,554,658	-	21,554,658	21,554,658	-
Reser	ve for Salaries and Benefits									
N/A	Compensation Increase Reserve	-	-	_	625,356	-	625,356	625,356	-	625,356
N/A	Unfunded Liability Solvency Reserve	-	-	_	-	-	-	-	-	-
N/A	State Retirement Contributions	-	-	-	234,031	-	234,031	234,031	-	234,031
N/A	State Health Plan	-	-	-	226,278	-	226,278	226,278	-	226,278
Depar	tmentwide									
_	Salary Adjustment	-	-		-	-	-	-	-	-
N/A	Information Technology Rates	-	-	-	208,289	-	208,289	208,289	-	208,289
N/A	Base Budget Correction	-	-		(183,171)	-	(183,171)	(183,171)	-	(183,171)

Administration F 2

Total	\$66,628,348	\$10,136,422	\$56,491,926	\$27,413,693	\$22,720,022	\$4,693,671	\$94,042,041	\$32,856,444	\$61,185,597

Administration F 3

Summary of General Fund Appropriations Fiscal Year 2022-23 2021 Legislative Session

Administration									
Budget Code 14100		Base Budget		<u>Le</u>	gislative Change	<u>s</u>	E		
Fund			Net			Net		Net	
Code Fund Name	Requirements	Receipts	Appropriation	Requirements	Receipts	Appropriation	Requirements	Receipts	Appropriation
1111 Office of the Secretary	2,803,273	285,316	2,517,957	123,000	-	123,000	2,926,273	285,316	2,640,957
1121 Fiscal Management	2,276,574	685,064	1,591,510	95,094	-	95,094	2,371,668	685,064	1,686,604
1122 Personnel	1,106,983	273,309	833,674	-	-	-	1,106,983	273,309	833,674
1123 Historically Underutilized Businesses	870,942	285,733	585,209	-	-	-	870,942	285,733	585,209
1230 Non-Public Education	515,191	-	515,191	-	-	-	515,191	_	515,191
1411 State Construction Office	7,351,201	119,426	7,231,775	1,000,000	1,000,000	-	8,351,201	1,119,426	7,231,775
1412 State Property Office	1,822,258	691,491	1,130,767	665,364	165,364	500,000	2,487,622	856,855	1,630,767
1421 Facilities Management Division	31,605,069	3,687,037	27,918,032	-	-	-	31,605,069	3,687,037	27,918,032
1511 Purchase and Contract	3,404,971	-	3,404,971	186,120	-	186,120	3,591,091	-	3,591,091
1731 Council for Women and Youth	1,334,493	-	1,334,493	-	-	-	1,334,493	-	1,334,493
1734 Sexual Assault Program	2,898,088	-	2,898,088	500,000	-	500,000	3,398,088	-	3,398,088
1742 Martin Luther King Commission	23,378	-	23,378	-	=	-	23,378	-	23,378
1781 Domestic Violence Program	5,124,389	-	5,124,389	500,000	=	500,000	5,624,389	-	5,624,389
1782 Domestic Violence Center	3,913,212	3,913,212	-	-	=	-	3,913,212	3,913,212	-
1810 State Ethics Commission	1,094,239	69,700	1,024,539	198,096	-	198,096	1,292,335	69,700	1,222,635
1851 Pension - Surviving Spouse	12,000	=	12,000	-	-	=	12,000	=	12,000
1861 Commission on Indian Affairs	345,953	-	345,953	87,000	-	87,000	432,953	-	432,953
1900 Reserves and Transfers	126,134	126,134	-	-	-	-	126,134	126,134	-
xxxx State Fiscal Recovery Fund	-	=	-	-	-	=	-	=	-
Reserve for Salaries and Benefits									
N/A Compensation Increase Reserve	-	-	-	1,250,712	=	1,250,712	1,250,712	-	1,250,712
N/A Unfunded Liability Solvency Reserve	-	-	-	61,893	61,893	-	61,893	61,893	-
N/A State Retirement Contributions	-	-	-	423,577	-	423,577	423,577	-	423,577
N/A State Health Plan	-	-	-	349,703	-	349,703	349,703	-	349,703
Departmentwide									
N/A Salary Adjustment	-		-	506,496		506,496	506,496		506,496
N/A Information Technology Rates	-	-	-	208,289	-	208,289	208,289	-	208,289
N/A Base Budget Correction	-	=	-	(183,171)	-	(183,171)	(183,171)	-	(183,171)

Total	\$66,628,348	\$10,136,422	\$56,491,926	\$5,972,173	\$1,227,257	\$4,744,916	\$72,600,521	\$11,363,679	\$61,236,842

Summary of General Fund Total Requirements FTE Fiscal Year 2021-22 2021 Legislative Session

Budget	Code 14100	<u>Base</u>	Legislative	<u>Changes</u>	Revised
Fund Code	Fund Name	Total Requirements	Net Appropriation	Receipts	Total Requirements
1111	Office of the Secretary	20.000	1.000	-	21.000
1121	Fiscal Management	24.020	1.000	-	25.020
1122	Personnel	12.000	-	-	12.000
1123	Historically Underutilized Businesses	9.000	-	-	9.000
1230	Non-Public Education	6.000	-	-	6.000
1411	State Construction Office	64.000	-	-	64.000
1412	State Property Office	18.000	-	2.000	20.000
1421	Facilities Management Division	141.000	-	-	141.000
1511	Purchase and Contract	31.640	2.000	-	33.640
1731	Council for Women and Youth	12.200	-	-	12.200
1734	Sexual Assault Program	0.360	-	-	0.360
1742	Martin Luther King Commission	-	-	-	
1781	Domestic Violence Program	4.640	-	-	4.640
1782	Domestic Violence Center	-	-	-	
1810	State Ethics Commission	10.000	1.000	-	11.000
1851	Pension - Surviving Spouse	-	-	-	
1861	Commission on Indian Affairs	3.289	2.000	-	5.289
1900	Reserves and Transfers	-	-	-	
xxxx	State Fiscal Recovery Fund	-	-	-	
Total F	TE	356.149	7.000	2.000	365.149

Summary of General Fund Total Requirements FTE Fiscal Year 2022-23 2021 Legislative Session

Admini	stration				
Budget	Code 14100	<u>Base</u>	Legislative	Revised	
Fund Code	Fund Name	Total Requirements	Net Appropriation	Receipts	Total Requirements
1111	Office of the Secretary	20.000	1.000	-	21.000
1121	Fiscal Management	24.020	1.000	-	25.020
1122	Personnel	12.000	-	-	12.000
1123	Historically Underutilized Businesses	9.000	-	-	9.000
1230	Non-Public Education	6.000	-	-	6.000
1411	State Construction Office	64.000	-	-	64.000
1412	State Property Office	18.000	-	2.000	20.000
1421	Facilities Management Division	141.000	-	-	141.000
1511	Purchase and Contract	31.640	2.000	-	33.640
1731	Council for Women and Youth	12.200	-	-	12.200
1734	Sexual Assault Program	0.360	-	-	0.360
1742	Martin Luther King Commission	-	-	-	
1781	Domestic Violence Program	4.640	-	-	4.640
1782	Domestic Violence Center	-	-	-	
1810	State Ethics Commission	10.000	1.000	-	11.000
1851	Pension - Surviving Spouse	-	-	-	
1861	Commission on Indian Affairs	3.289	1.000	-	4.289
1900	Reserves and Transfers	-	-	-	
XXXX	State Fiscal Recovery Fund	-	-	-	
Total F	TE	356.149	6.000	2.000	364.149

Re	commended Base Budget			FY 2021-22	FY	2022-23
Re	quirements		\$	66,628,348 \$		66,628,348
Le	ss: Receipts		\$_	10,136,422 \$		10,136,422
Ne	t Appropriation		\$_	56,491,926 \$		56,491,926
FT	E			356.149		356.149
Le	gislative Changes					
Re	serve for Salaries and Benefits					
1	Compensation Increase Reserve	Requirements	\$	625,356R	\$	1,250,712R
	Provides funding for an across-the-board salary increase of	Less: Receipts	\$	-	\$	-
	2.5% in FY 2021-22, and an additional across-the-board salary increase of 2.5% in FY 2022-23.	Net Appropriation FTE	\$	625,356	\$	1,250,712 -
2	State Retirement Contributions	Requirements	\$	110,246R	\$	243,702R
	Increases the State's contribution for members of the	. toquii o i i o i i	•	123,785NR	•	179,875NF
	Teachers' and State Employees' Retirement System (TSERS) supported by the General Fund to fund the actuarially	Less: Receipts	\$_	_	\$	
	determined contribution and retiree medical premiums, and to	Net Appropriation	\$	234,031	\$	423,577
	provide one-time cost-of-living supplements to retirees of 2% in FY 2021-22 and 3% in FY 2022-23.	FTE		-		-
3	State Health Plan	Requirements	\$	226,278R	\$	349,703R
	Provides additional funding to continue health benefit	Less: Receipts	\$	-	\$	-
	coverage for enrolled active employees supported by the General Fund for the 2021-23 fiscal biennium.	Net Appropriation FTE	\$	226,278	\$	349,703 -
4	Unfunded Liability Solvency Reserve	Requirements	\$		\$	61,893NF
	Allocates funds from the Unfunded Liability Solvency Reserve	Less: Receipts	\$	-	φ \$	61,893NF
	to pay additional contributions to the Teachers' and State Employees' Retirement System and Retiree Health Benefit Fund.	Net Appropriation	· -	-	\$	-
	ate Fiscal Recovery Fund	Requirements	\$	- \$		
гu	nu Coue. XXXX	Less: Receipts	\$	- \$		<u>-</u>
		Net Appropriation	\$	- \$		<u>-</u>
		FTE		-		-
5	State Fiscal Recovery Fund - Premium Pay Bonuses	Requirements	\$	804,658NR	\$	-
	Fund Code: xxxx	Less: Receipts	\$	804,658NR	\$	<u>-</u>
	Provides a \$1,000 bonus for full-time State employees and local education employees, regardless of funding source. Also provides an additional \$500 bonus to employees in at least one of the following employee groups: 1) Employees with an annual salary of less than \$75,000, 2) Law enforcement officers, 3) Employees in the Department of Public Safety, Division of Adult Correction and Juvenile Justice, with job duties requiring frequent in-person contact, or 4) Employees of the Department of Health and Human Services in a position at a 24-hour residential or treatment facility.	Net Appropriation FTE	\$	-	\$	-

Confe	rence Report on the Base, Capital and Expansion Budget			FY 2021-22		FY 2	022-23
	ETOOLNC Grants und Code: xxxx	Requirements	\$	20,000,000 N			-
ur ad	ovides funds for additional grants to small, historically aderutilized businesses through the RETOOLNC program alministered by the Office of Historically Underutilized usinesses.	Less: Receipts Net Appropriation FTE	\$_ \$	20,000,000 Ni - -		\$ \$	<u>-</u> - -
	vision of Nonpublic Education - Data Improvement und Code: xxxx	Requirements	\$	750,000 N			-
im op	ovides funds for time-limited positions and database aprovements for tracking the increased number of perational home schools in the State due to the COVID-19 andemic.	Less: Receipts Net Appropriation FTE	\$_ \$	750,000 Ni - -		\$	
State	Fiscal Recovery Fund Revised Budget	Requirements Less: Receipts	\$ \$	21,554,658 21,554,658	\$ \$		
		Net Appropriation	\$	0	\$		
		FTE		-			-
Depar	tmentwide						
	alary Adjustment ovides funds for salary adjustments for existing positions.	Requirements Less: Receipts Net Appropriation FTE	\$ \$ \$	- - -	;	\$ \$	506,496 R - 506,496
Eli int thi	ase Budget Correction iminates an increase included in the base budget for formation technology charges. Base budget increases for is purpose are not allowed by the State Budget Act (G.S. I3C-1-1(d)(1c)).	Requirements Less: Receipts Net Appropriation FTE	\$ \$ \$	(183,171)R - (183,171)	:	\$ \$	(183,171) R - (183,171)
10 In	formation Technology Rates	Requirements	\$	208,289R		\$	208,289R
De re:	djusts funding based on the FY 2021-22 approved epartment of Information Technology rates. This amount flects the net impact of the change in subscription rates and e change in service delivery rates.	Less: Receipts Net Appropriation FTE	\$_	208,289	:	\$ 	208,289
Multip	ole						
	ral Administration Code: 1111, 1121, 1122	Requirements Less: Receipts	\$ \$	6,186,830 1,243,689	\$ \$		6,186,830 1,243,689
		Net Appropriation	\$	4,943,141	\$		4,943,141
		FTE		56.020			56.020
Fu	rogram Analyst und Code: 1111	Requirements Less: Receipts	\$ \$	123,000R -		\$ \$	123,000R -
lea re	ovides funds for a position to work with the Department's adership and program managers to understand statutory quirements, develop data collection and measurement ans, and to achieve agency goals and objectives.	Net Appropriation FTE	\$	123,000 1.000	;	\$	123,000 1.000
Fu	ternal Auditor und Code: 1121	Requirements Less: Receipts	\$ \$	95,094R -		\$ \$	95,094R -
	ovides funds for an Auditor II position to provide in-house ternal auditing support to the Department.	Net Appropriation	_	95,094 1.000	:	\$	95,094 1.000

Conference	e Report on the Base, Capital and Expansion Budget			FY 2021-22		FY	2022-23
	ation Technology Risk Assessment Code: 1121	•	\$ \$	145,000 N	IR	\$ \$	-
	es funds to complete an information technology y and risk assessment pursuant to G.S. 143B-1376.	Net Appropriation	-	145,000		\$	
General A	dministration Revised Budget	•	\$ \$	6,549,924	\$		6,404,924
			_	1,243,689	\$		1,243,689
		Net Appropriation	Ф	5,306,235	Þ		5,161,235
		FTE		58.020			58.020
Advocacy		Requirements	\$	14,679,693	\$		14,679,693
Fund Code	e: 1123, 1230, 1731, 1734, 1742, 1781, 1782	Less: Receipts	\$	4,198,945	\$		4,198,945
		Net Appropriation	\$	10,480,748	\$		10,480,748
		FTE		32.200			32.200
	s for Services to Victims of Domestic Violence Code: 1781	•	\$ \$	500,000R	2	\$ \$	500,000R
grant prevised domes	es additional funds for the State domestic violence program established pursuant to G.S. 50B-9. The distribution to the total requirements for the Council for Women's stic violence grant program are \$5.6 million in both of the biennium.	Net Appropriation	\$	500,000		\$	500,000
	s for Services to Victims of Sexual Assault Code: 1734	•	\$ \$	500,000R	:	\$ \$	500,000R
progra revised	es additional funds for the State sexual assault grant m established pursuant to G.S. 143B-394.21. The d total requirements for the Council for Women's sexual t grant program are \$3.4 million in both years of the um.	Net Appropriation	· -	500,000		\$	500,000
Center	Roads: Sexual Assault Response and Resource r, Inc. Code: 1731	•	\$ \$	100,000 N	IR	\$ \$	- -
Provid Respo	es a directed grant to CrossRoads: Sexual Assault nse and Resource Center, Inc. to maintain continuous ge of their crisis line and to train volunteers.	Net Appropriation	\$	100,000		\$	-
	eedom Missions Code: 1731		\$	250,000 N	IR	\$ \$	-
	es a directed grant to Wayne Pregnancy Care Center, assist victims of human trafficking.	Net Appropriation	-	250,000		\$	
18 Rache Fund (l's Refuge Code: 1731	•	\$ \$	200,000 N	IR	\$ \$	- -
	es a directed grant to Changing Destinies Ministry to victims of human trafficking.	Net Appropriation	· -	200,000		\$	
Advocacy	Services Revised Budget	Requirements	\$	16,229,693	\$		15,679,693
		Less: Receipts	\$	4,198,945	\$	i	4,198,945
		Net Appropriation	\$	12,030,748	\$	i	11,480,748
		FTE		32.200		_	32.200

Co	nference Report on the Base, Capital and Expansion Budget			FY 2021-22	<u> </u>	Y 2022-23
	Commission on Indian Affairs nd Code: 1861	Requirements Less: Receipts	\$ \$	345,953 -	\$ \$	345,953 -
		Net Appropriation	\$	345,953	\$	345,953
		FTE		3.289		3.289
19	Tribal Recognition Program Fund Code: 1861	Requirements Less: Receipts	\$ \$	125,000 N	R \$	
	Provides additional funds to support the State's tribal recognition process.	Net Appropriation		125,000	\$	-
20	Assistant Director Position Fund Code: 1861	Requirements Less: Receipts	\$ \$	87,000 R	\$ \$	87,000R
	Provides funds to establish a new Assistant Director position to assist with the management of the State tribal recognition process.	Net Appropriation FTE	٠.	87,000 1.000	\$	87,000 1.000
21	Program Coordinator Position Fund Code: 1861	Requirements Less: Receipts	\$ \$	73,578N -	R \$	
	Provides funds for a time-limited Program Coordinator position to monitor the impact of the COVID-19 pandemic on American Indian communities in North Carolina.	Net Appropriation FTE	\$	73,578 1.000	\$	-
NC	Commission on Indian Affairs Revised Budget	Requirements Less: Receipts	\$ \$	631,531	\$ \$	432,953
		Net Appropriation	\$	631,531	\$	432,953
		FTE		5.289		4.289
	siness And Government Services nd Code: 1411, 1412, 1421, 1511	Requirements Less: Receipts	\$ \$	44,183,499 4,497,954	\$ \$	44,183,499 4,497,954
		Net Appropriation	\$	39,685,545	\$	39,685,545
		FTE		254.640		254.640
22	State Construction Office Staff Increase Fund Code: 1411	Requirements Less: Receipts	\$ \$	1,000,000R 1,000,000R		, ,
	Provides funds from the State Capital and Infrastructure Fund (SCIF) for new positions and salary adjustment for existing positions.	Net Appropriation FTE	٠.		\$	 _
23	Engineer Technician Positions Fund Code: 1412	Requirements	\$	165,364R		*
	Provides funds from the SCIF for new Engineer Technician positions within the State Property Office to manage geospatial information systems, including operating funds for each position.	Less: Receipts Net Appropriation FTE	\$	165,364 R - 2.000	\$	165,364R - 2.000
24	Real Estate Information System - Contract and System Development Fund Code: 1412	Requirements Less: Receipts	\$ \$	1,000,000N -	R \$	· ·
	Provides funds for the State Property Office's service contract with a third party vendor to continue development and implementation of a new real estate information system.	Net Appropriation FTE	\$	1,000,000	\$	500,000
25	Contract Monitoring Positions		_	400 400 5	•	106 120 D
	Fund Code: 1511	Requirements Less: Receipts	\$ \$	186,120R	. \$ \$	· ·

Conference Report on the Base, Capital and Expansion Budget	:	FY 2021-22	<u>FY</u>	2022-23
Business And Government Services Revised Budget	Requirements \$ Less: Receipts \$		\$ \$	46,034,983 5,663,318
	Net Appropriation \$	40,871,665	\$	40,371,665
	FTE	258.640		258.640
State Ethics Commission Fund Code: 1810	Requirements \$	• •	\$	1,094,239
. and 3545: 1010	Less: Receipts \$,	\$ \$	69,700 1,024,539
	Net Appropriation \$		φ	
	FTE	10.000		10.000
26 Statements of Economic Interests Position Fund Code: 1810	Requirements \$ Less: Receipts \$	•	₹ \$	117,970R -
Provides funds for a Program Manager position within the Statements of Economic Interest (SEI) unit, including	Net Appropriation \$	117,970	\$	117,970
operating funds for the position.	FTE	1.000		1.000
27 Operating Expenses Fund Code: 1810	Requirements \$ Less: Receipts \$		₹ \$	80,126R
Provides funds for ongoing operations and maintenance of	Net Appropriation \$		<u> </u>	80,126
the SEI filing system.	FTE	-		-
State Ethics Commission Revised Budget	Requirements \$	1,292,335	\$	1,292,335
	Less: Receipts \$	69,700	\$	69,700
	Net Appropriation \$	1,222,635	\$	1,222,635
	FTE	11.000		11.000
Pension - Surviving Spouse	Requirements \$	12,000	\$	12,000
Fund Code: 1851	Less: Receipts \$	-	\$	
	Net Appropriation \$	12,000	\$	12,000
	FTE	-		-
28 No direct change	Requirements \$	-	\$	-
20 No uncot change	Less: Receipts \$		\$	<u>-</u>
	Net Appropriation \$	-	\$	_
	FTE	-		-
Pension - Surviving Spouse Revised Budget	Requirements \$	12,000	\$	12,000
	Less: Receipts \$	-	\$	-
	Net Appropriation \$	12,000	\$	12,000

Total Legislative Changes			
	Requirements \$	27,413,693	\$ 5,972,173
	Less: Receipts \$	22,720,022	\$ 1,227,257
	Net Appropriation \$	4,693,671	\$ 4,744,916
	FTE	9.000	8.000
	Recurring \$	2,676,308	\$ 4,065,041
	Nonrecurring \$	2,017,363	\$ 679,875
	Net Appropriation \$	4,693,671	\$ 4,744,916
	FTE	9.000	8.000
Revised Budget			
Revised Requirements	\$	94,042,041	\$ 72,600,521
Revised Receipts	\$	32,856,444	\$ 11,363,679
Revised Net Appropriation	\$	61,185,597	\$ 61,236,842
Revised FTE		365.149	364.149

24100-Administration - Special Fund

				FY 2021-22	E	Y 2022-23
Red	commended Base Budget					
	quirements		\$	20,525,485		20,525,485
Red	ceipts		\$ _	20,525,485	\$ <u> </u>	20,525,485
Net	Appropriation from (Increase to) Fund Balance		\$_		\$ <u> </u>	-
FT	<u> </u>			7.210		7.210
Le	gislative Changes					
	serve - E-Commerce Initiative nd Code: 2514					
29	E-Procurement Interface with Financial Backbone	Requirements	\$	2,750,000 NF	₹\$	-
	Replacement 5-144	Less: Receipts	\$	-	\$	-
	Fund Code: 2514	Net Change	\$	2,750,000	\$	-
	Provides funds to add capability for the E-Procurement system to interface with the new State financial backbone system.	FTE		-		-
30	E-Procurement Vendor Portal	Requirements	\$	2,000,000NF	₹ \$	_
	Fund Code: 2514	Less: Receipts	\$	_,000,000	\$	_
	Provides funds for the consolidation and replacement of the	Net Change	\$	2,000,000	\$	-
	Interactive Purchasing System and electronic Vendor Portal. The new system will use a software as a service solution for vendor registration and bid notifications.	FTE		-		-
31	E-Procurement Performance Management Module	Requirements	\$	1,500,000NF	\$	_
•	Fund Code: 2514	Less: Receipts	\$	-	\$	_
	Provides funds to implement a supplier performance	Net Change	\$	1,500,000	\$	_
	management module within the E-Procurement system.	FTE		-		-
32	E-Procurement Billing Applications	Requirements	\$	1,500,000NF	₹ \$	-
	Fund Code: 2514	Less: Receipts	\$	-	\$	_
	Provides funds to update billing applications within the E- Procurement system.	Net Change FTE	\$	1,500,000 -	\$	-
Tot	al Legislative Changes					
		Requirements	\$	7,750,000	\$	-
		Less: Receipts	\$	-	\$	-
		Net Change	\$	7,750,000	\$	-
		FTE		-		-
Rev	rised Budget					
Rev	rised Requirements		\$	28,275,485	\$	20,525,485
	vised Receipts		\$	20,525,485		20,525,485
	vised Net Appropriation from (Increase to) Fund Balance		\$	7,750,000	\$	
Rev	rised FTE			7.210		7.210
Fur	nd Balance Availability Statement					
	imated Beginning Fund Balance			13,629,484		5,879,484
Les	s: Net Appropriation from (Increase to) Fund Balance		\$	7,750,000	\$	-
Est	imated Year-End Fund Balance		\$	5,879,484	\$	5,879,484

Administrative Hearings Budget Code 18210

	E)/ 0004 00	F \/ 2222 22
	<u>FY 2021-22</u>	FY 2022-23
Base Budget		
Requirements	\$7,921,704	\$7,934,389
Receipts	\$1,260,671	\$1,260,671
Net Appropriation	\$6,661,033	\$6,673,718
Legislative Changes		
Requirements	\$264,940	\$605,942
Receipts	\$86,449	\$12,543
Net Appropriation	\$178,491	\$593,399
Revised Budget		
Requirements	\$8,186,644	\$8,540,331
Receipts	\$1,347,120	\$1,273,214
Net Appropriation	\$6,839,524	\$7,267,117
Gene	eral Fund FTE	
Base Budget	55.790	55.790
Legislative Changes	2.000	3.500
Revised Budget	57.790	59.290

Summary of General Fund Appropriations Fiscal Year 2021-22 2021 Legislative Session

Admir	nistrative Hearings										
Budge	et Code 18210	Base Budget			Legislative Changes			Revised Budget			
Fund				Net			Net			Net	
Code	Fund Name	Requirements	Receipts	Appropriation	Requirements	Receipts	Appropriation	Requirements	Receipts	Appropriation	
1100	Administration and Operations	7,448,872	1,260,671	6,188,201	-	-	-	7,448,872	1,260,671	6,188,201	
1200	Human Relations Commission	472,832	-	472,832	74,073	=	74,073	546,905	-	546,905	
xxxx	State Fiscal Recovery Fund	-	-	-	86,449	86,449	-	86,449	86,449	-	
Reser	ve for Salaries and Benefits										
N/A	Unfunded Liability Solvency Reserve	-	-	-	-	-	-	-	=	-	
N/A	State Retirement Contributions	-	-	-	47,427	-	47,427	47,427	-	47,427	
N/A	State Health Plan	-	-	-	36,237	-	36,237	36,237	-	36,237	
N/A	Compensation Increase Reserve	-	-	-	126,730	-	126,730	126,730	-	126,730	
Depar	rtmentwide										
N/A	Information Technology Rates	-	-	-	2,617	-	2,617	2,617	-	2,617	
N/A	Base Budget Correction	-	-	-	(108,593)	-	(108,593)	(108,593)	-	(108,593)	
Total		\$7,921,704	\$1,260,671	\$6,661,033	\$264,940	\$86,449	\$178,491	\$8,186,644	\$1,347,120	\$6,839,524	

Summary of General Fund Appropriations Fiscal Year 2022-23 2021 Legislative Session

Admir	nistrative Hearings										
Budge	et Code 18210		Base Budget			Legislative Changes			Revised Budget		
Fund				Net			Net			Net	
Code	Fund Name	Requirements	Receipts	Appropriation	Requirements	Receipts	Appropriation	Requirements	Receipts	Appropriation	
1100	Administration and Operations	7,461,557	1,260,671	6,200,886	230,000	-	230,000	7,691,557	1,260,671	6,430,886	
1200	Human Relations Commission	472,832	-	472,832	74,073	-	74,073	546,905	-	546,905	
XXXX	State Fiscal Recovery Fund	-	-	-	-	-	-	-	-	-	
Reser	ve for Salaries and Benefits										
N/A	Unfunded Liability Solvency Reserve	-	-	-	12,543	12,543	-	12,543	12,543	-	
N/A	State Retirement Contributions	-	-	-	85,839	-	85,839	85,839	-	85,839	
N/A	State Health Plan	-	-	-	56,003	-	56,003	56,003	-	56,003	
N/A	Compensation Increase Reserve	-	-	-	253,460	-	253,460	253,460	-	253,460	
Depar	rtmentwide										
N/A	Information Technology Rates	-	-	-	2,617	-	2,617	2,617	-	2,617	
N/A	Base Budget Correction	-	-	-	(108,593)	-	(108,593)	(108,593)	-	(108,593)	
Total		\$7,934,389	\$1,260,671	\$6,673,718	\$605,942	\$12,543	\$593,399	\$8,540,331	\$1,273,214	\$7,267,117	

Summary of General Fund Total Requirements FTE Fiscal Year 2021-22 2021 Legislative Session

Administrative Hearings										
Budget	Code 18210	Base	Legislative	Revised						
Fund Code	Fund Name	Total Requirements	Net Appropriation	Receipts	Total Requirements					
1100	Administration and Operations	50.500	-	1.000	51.500					
1200	Human Relations Commission	5.290	1.000	-	6.290					
XXXX	State Fiscal Recovery Fund	-	-	-	-					
Total FTE		55.790	1.000	1.000	57.790					

Summary of General Fund Total Requirements FTE Fiscal Year 2022-23 2021 Legislative Session

Administrative Hearings										
Budget	Code 18210	Base	Legislative	Legislative Changes						
Fund Code	Fund Name	Total Requirements	Net Appropriation	Receipts	Total Requirements					
1100	Administration and Operations	50.500	1.500	1.000	53.000					
1200	Human Relations Commission	5.290	1.000	-	6.290					
XXXX	State Fiscal Recovery Fund	-	-	-	-					
Total FTE		55.790	2.500	1.000	59.290					

Conference Report on the Base, Capital and Expansion Budget

18210-Administrative Hearings

Re	commended Base Budget			FY 2021-22	FY	2022-23
Re	quirements		\$	7,921,704 \$		7,934,389
Les	ss: Receipts		\$_	1,260,671 \$		1,260,671
Ne	Appropriation		\$_	6,661,033 \$		6,673,718
FTI				55.790		55.790
Le	gislative Changes					
Re	serve for Salaries and Benefits					
33	Compensation Increase Reserve	Requirements	\$	126,730R	\$	253,460R
	Provides funding for an across-the-board salary increase of	Less: Receipts	\$	-	\$	-
	2.5% in FY 2021-22, and an additional across-the-board salary increase of 2.5% in FY 2022-23.	Net Appropriation	\$	126,730	\$	253,460
	IIICIGASG 01 2.3 /6 IITT 1 2022-23.	FTE		-		-
34	State Retirement Contributions	Requirements	\$	22,342R	\$	49,387R
	Increases the State's contribution for members of the	oquomomo	7	25,085NR	*	36,452N
	Teachers' and State Employees' Retirement System (TSERS)	Less: Receipts	\$_	<u> </u>	\$	-
	supported by the General Fund to fund the actuarially determined contribution and retiree medical premiums, and to provide one-time cost-of-living supplements to retirees of 2%	Net Appropriation FTE	\$	47,427 -	\$	85,839
2 5	in FY 2021-22 and 3% in FY 2022-23. State Health Plan					
ວວ		Requirements	\$	36,237R	\$	56,003R
	Provides additional funding to continue health benefit coverage for enrolled active employees supported by the	Less: Receipts	\$_	<u>-</u>	<u>\$</u> _	-
	General Fund for the 2021-23 fiscal biennium.	Net Appropriation FTE	1 \$	36,237 -	\$	56,003 -
86	Unfunded Liability Solvency Reserve	Requirements	\$	_	\$	12,543N
	Allocates funds from the Unfunded Liability Solvency Reserve	Less: Receipts	\$	-	\$	12,543N
	to pay additional contributions to the Teachers' and State Employees' Retirement System and Retiree Health Benefit Fund.	Net Appropriation	\$	-	\$	-
Sta	te Fiscal Recovery Fund	Requirements	\$	- \$		
	nd Code: xxxx	Less: Receipts	\$	- \$		-
		Net Appropriation	\$	- \$	i	-
		FTE		-		-
37	State Fiscal Recovery Fund - Premium Pay Bonuses	Requirements	\$	86,449NR	\$	-
	Fund Code: xxxx	Less: Receipts	\$	86,449NR		-
	Provides a \$1,000 bonus for full-time State employees and local education employees, regardless of funding source.	Net Appropriation	\$	-	\$	-
	Also provides an additional \$500 bonus to employees in at least one of the following employee groups: 1) Employees with an annual salary of less than \$75,000, 2) Law enforcement officers, 3) Employees in the Department of Public Safety, Division of Adult Correction and Juvenile Justice, with job duties requiring frequent in-person contact, or 4) Employees of the Department of Health and Human Services in a position at a 24-hour residential or treatment facility.	FTE		-		-

Con	ference Report on the Base, Capital and Expansion Budget			FY 2021-22		FY 2022-23		
Stat	e Fiscal Recovery Fund Revised Budget	Requirements	\$	86,449		\$	-	
		Less: Receipts	\$	86,449	_	\$	<u>-</u>	
		Net Appropriation	\$	0		\$	-	
		FTE		-			-	
Dep	artmentwide							
38	Information Technology Rates	Requirements	\$	2,617R	2	\$	2,617R	
	Adjusts funding based on the FY 2021-22 approved	Less: Receipts	\$	_,		\$	_,	
	Department of Information Technology rates. This amount reflects the net impact of the change in subscription rates and the change in service delivery rates.	Net Appropriation	\$	2,617		\$	2,617	
39	Base Budget Correction	Requirements	\$	(108,593)R	2	\$	(108,593)R	
	Eliminates an increase included in the base budget for utilities	Less: Receipts	\$	-	•	\$	-	
	and information technology expenses. Base budget increases for these purposes are not allowed by the State Budget Act	Net Appropriation	\$	(108,593)		\$	(108,593)	
	(G.S. 143C-1-1(d)(1c)).	FTE		-			-	
Adn	ninistration and Operations	Requirements	\$	7,448,872		\$	7,461,557	
Fun	d Code: 1100	Less: Receipts	\$	1,260,671		\$	1,260,671	
		Net Appropriation	\$	6,188,201		\$	6,200,886	
		FTE		50.500			50.500	
	Administrative Law Judge Fund Code: 1100	Requirements	\$	-		\$	230,000R	
	Provides funds for an Administrative Law Judge and part-time	Less: Receipts	\$			\$	<u>-</u>	
	rovides funds for an Administrative Law Judge and part-time aralegal position to establish an office in Onslow County to ddress business-related matters.	Net Appropriation	\$	-		\$	230,000 1.500	
	Administrative Support Position	Requirements	\$	_		\$	_	
	Fund Code: 1100	Less: Receipts	\$	<u>-</u>		\$	<u>-</u>	
	Creates an Administrative Specialist I position to help process Medicaid appeal requests. The cost is offset with existing	Net Appropriation	\$	_		\$	-	
	receipts from Medicaid under a Memorandum of Agreement with the Department of Health and Human Services.	FTE		1.000			1.000	
Adn	ninistration and Operations Revised Budget	Requirements	\$	7,448,872		\$	7,691,557	
		Less: Receipts	\$	1,260,671		\$	1,260,671	
		Net Appropriation	\$	6,188,201		\$	6,430,886	
		FTE		51.500			53.000	
	nan Relations Commission	Requirements	\$	472,832		\$	472,832	
Fun	d Code: 1200	Less: Receipts	\$	-		\$	<u>-</u>	
		Net Appropriation	\$	472,832		\$	472,832	
		FTE		5.290			5.290	
	Human Relations Specialist Position Fund Code: 1200	Requirements	\$ \$	74,073N	۱F	₹ \$	74,073NF	
	Provides funds for a time-limited Human Relations Specialist	Less: Receipts Net Appropriation	٠.	74,073		* <u></u>	74,073	
	position and operating costs.	FTE	_	1.000		•	1.000	

Conference Report on the Base, Capital and Expansion Budget			FY 2021-22	FY 2022-23
Human Relations Commission Revised Budget	Requirements	\$	546,905	\$ 546,905
	Less: Receipts	\$	=	\$ -
	Net Appropriation	1 \$	546,905	\$ 546,905
	FTE		6.290	6.290
Total Legislative Changes				
	Requirements	\$	264,940	\$ 605,942
	Less: Receipts	\$	86,449	\$ 12,543
	Net Appropriation	า \$	178,491	\$ 593,399
	FTE		2.000	3.500
	Recurring	\$	79,333	\$ 482,874
	Nonrecurring	\$	99,158	\$ 110,525
	Net Appropriation	ո \$	178,491	\$ 593,399
	FTE		2.000	3.500
Revised Budget				
Revised Requirements		\$	8,186,644	\$ 8,540,331
Revised Receipts		\$	1,347,120	\$ 1,273,214
Revised Net Appropriation		\$	6,839,524	\$ 7,267,117
Revised FTE			57.790	59.290

Auditor Budget Code 13300

Gener	al Fund Budge	et
	FY 2021-22	FY 2022-23
Base Budget		
Requirements	\$21,471,173	\$21,471,173
Receipts	\$6,514,703	\$6,514,703
Net Appropriation	\$14,956,470	\$14,956,470
Legislative Changes		
Requirements	\$4,987,667	\$1,602,760
Receipts	\$3,742,056	\$32,731
Net Appropriation	\$1,245,611	\$1,570,029
Revised Budget		
Requirements	\$26,458,840	\$23,073,933
Receipts	\$10,256,759	\$6,547,434
Net Appropriation	\$16,202,081	\$16,526,499
Gene	eral Fund FTE	
Base Budget	160.000	160.000
Legislative Changes	-	-
Revised Budget	160.000	160.000

Summary of General Fund Appropriations Fiscal Year 2021-22 2021 Legislative Session

Audito	or										
Budge	et Code 13300	Base Budget			Legislative Changes			Revised Budget			
Fund				Net			Net			Net	
Code	Fund Name	Requirements	Receipts	Appropriation	Requirements	Receipts	Appropriation	Requirements	Receipts	Appropriation	
1110	Administration	3,549,573	-	3,549,573	831,925	-	831,925	4,381,498	-	4,381,498	
1210	Field Audit Division	17,921,600	6,514,703	11,406,897	-	=	-	17,921,600	6,514,703	11,406,897	
xxxx	State Fiscal Recovery Fund	-	-	-	3,742,056	3,742,056	-	3,742,056	3,742,056	-	
Reser	ve for Salaries and Benefits										
N/A	Unfunded Liability Solvency Reserve	-	-	-	-	-	-	-	-	-	
N/A	State Retirement Contributions	-	-	-	123,764	-	123,764	123,764	-	123,764	
N/A	State Health Plan	-	-	-	79,695	-	79,695	79,695	-	79,695	
N/A	Compensation Increase Reserve	-	-	-	330,710	-	330,710	330,710	-	330,710	
Depar	tmentwide										
N/A	Information Technology Rates	-	-	-	(3,483)	-	(3,483)	(3,483)	-	(3,483)	
N/A	Base Budget Correction	-	-	-	(117,000)	-	(117,000)	(117,000)	-	(117,000)	
Total		\$21,471,173	\$6,514,703	\$14,956,470	\$4,987,667	\$3,742,056	\$1,245,611	\$26,458,840	\$10,256,759	\$16,202,081	

Summary of General Fund Appropriations Fiscal Year 2022-23 2021 Legislative Session

Audit	or									
Budg	et Code 13300		Base Budget		Le	gislative Change	<u>s</u>	Revised Budget		
Fund				Net			Net			Net
Code	Fund Name	Requirements	Receipts	Appropriation	Requirements	Receipts	Appropriation	Requirements	Receipts	Appropriation
1110	Administration	3,549,573	-	3,549,573	681,925	-	681,925	4,231,498	-	4,231,498
1210	Field Audit Division	17,921,600	6,514,703	11,406,897	-	-	-	17,921,600	6,514,703	11,406,897
xxxx	State Fiscal Recovery Fund	-	-	-	_	-	-	-	-	-
Reser	rve for Salaries and Benefits									
N/A	Unfunded Liability Solvency Reserve	-	-	-	32,731	32,731	-	32,731	32,731	-
N/A	State Retirement Contributions	-	-	-	224,002	-	224,002	224,002	-	224,002
N/A	State Health Plan	-	-	-	123,165	-	123,165	123,165	-	123,165
N/A	Compensation Increase Reserve	-	-	-	661,420	-	661,420	661,420	-	661,420
Depai	rtmentwide									
N/A	Information Technology Rates	-	-	-	(3,483)	-	(3,483)	(3,483)	-	(3,483)
N/A	Base Budget Correction	-	-	-	(117,000)	-	(117,000)	(117,000)	-	(117,000)
Total		\$21,471,173	\$6,514,703	\$14,956,470	\$1,602,760	\$32,731	\$1,570,029	\$23,073,933	\$6,547,434	\$16,526,499

Summary of General Fund Total Requirements FTE Fiscal Year 2021-22 2021 Legislative Session

Audito	Auditor										
Budget Code 13300		Base	Legislative	<u>Changes</u>	Revised						
Fund Code	Fund Name	Total Requirements	Net Appropriation	Receipts	Total Requirements						
1110	Administration	26.000	-	-	26.000						
1210	Field Audit Division	134.000	-	-	134.000						
XXXX	State Fiscal Recovery Fund	-	-	-	-						
Total F	TE	160.000	-	-	160.000						

Summary of General Fund Total Requirements FTE Fiscal Year 2022-23 2021 Legislative Session

Audito	Auditor										
Budget Code 13300		Base	Legislative	<u>Changes</u>	Revised						
Fund Code	Fund Name	Total Requirements	Net Appropriation	Receipts	Total Requirements						
1110	Administration	26.000	-	-	26.000						
1210	Field Audit Division	134.000	-	-	134.000						
XXXX	State Fiscal Recovery Fund	-	-	-	-						
Total F	TE	160.000	-	-	160.000						

Conference Report on the Base, Capital and Expansion Budget

13300-Auditor

Re	commended Base Budget			FY 2021-22	<u>F</u>	<u>/ 2022-23</u>
Re	quirements		\$	21,471,173 \$		21,471,173
Les	s: Receipts		\$_	6,514,703 \$		6,514,703
Ne	Appropriation		\$_	14,956,470 \$		14,956,470
FT				160.000		160.000
Le	gislative Changes					
Re	serve for Salaries and Benefits					
43	Compensation Increase Reserve	Requirements	\$	330,710R	\$	661,420R
	Provides funding for an across-the-board salary increase of	Less: Receipts	\$, -	\$	-
	2.5% in FY 2021-22, and an additional across-the-board salary increase of 2.5% in FY 2022-23.	Net Appropriation	\$	330,710	\$	661,420
	IIICIGASG 01 2.376 IITT 1 2022-23.	FTE		-		-
44	State Retirement Contributions	Requirements	\$	58,302R	\$	128,878R
	Increases the State's contribution for members of the		•	65,462NR		95,124NF
	Teachers' and State Employees' Retirement System (TSERS) supported by the General Fund to fund the actuarially	Less: Receipts	\$_	<u>-</u>	\$	_
	determined contribution and retiree medical premiums, and to provide one-time cost-of-living supplements to retirees of 2% in FY 2021-22 and 3% in FY 2022-23.	Net Appropriation FTE	1 \$	123,764	\$	224,002
45	State Health Plan	Requirements	\$	79,695R	\$	123,165R
	Provides additional funding to continue health benefit	Less: Receipts	\$	-	\$	-
	coverage for enrolled active employees supported by the General Fund for the 2021-23 fiscal biennium.	Net Appropriation		79,695	\$	123,165
		FTE		-	·	-
46	Unfunded Liability Solvency Reserve	Requirements	\$	_	\$	32,731NI
	Allocates funds from the Unfunded Liability Solvency Reserve	Less: Receipts	\$	_	\$	32,731NI
	to pay additional contributions to the Teachers' and State	Net Appropriation	, - 1 \$	-	\$	-
	Employees' Retirement System and Retiree Health Benefit Fund.	FTE		-		-
 Sta	te Fiscal Recovery Fund	Requirements	\$	- \$;	
Fu	nd Code: xxxx	Less: Receipts	\$	- \$;	<u>-</u>
		Net Appropriation	\$	- \$;	-
		FTE		-		-
47	State Fiscal Recovery Fund - Premium Pay Bonuses	Requirements	\$	242,056NR	\$	_
	Fund Code: xxxx	Less: Receipts	\$	242,056NR		-
	Provides a \$1,000 bonus for full-time State employees and local education employees, regardless of funding source.	Net Appropriation	, \$	-	\$	-
	Also provides an additional \$500 bonus to employees in at least one of the following employee groups: 1) Employees with an annual salary of less than \$75,000, 2) Law enforcement officers, 3) Employees in the Department of Public Safety, Division of Adult Correction and Juvenile Justice, with job duties requiring frequent in-person contact, or 4) Employees of the Department of Health and Human Services in a position at a 24-hour residential or treatment facility.	FTE		-		-

Conference Report on the Base, Capital and Expansion Bud	get	FY 2021-22	FY 2022-23
48 American Rescue Plan Auditing Funds Fund Code: xxxx Provides funds to conduct audits of recipients of American Rescue Plan funds.	Requirements \$ Less: Receipts \$ Net Appropriation \$ FTE	3,500,000NR \$ 3,500,000NR \$ - \$	<u>-</u>
State Fiscal Recovery Fund Revised Budget	Requirements \$ Less: Receipts \$ Net Appropriation \$	3,742,056 \$ 3,742,056 \$ 0 \$	- - -
	FTE	-	-
Departmentwide			
49 Information Technology Rates	Requirements \$	(3,483)R \$	(3,483)R
Adjusts funding based on the FY 2021-22 approved Department of Information Technology rates. This amount reflects the net impact of the change in subscription rates at the change in service delivery rates.	Less: Receipts \$	(3,483)	<u>-</u>
50 Base Budget Correction Eliminates an increase included in the base budget for	Requirements \$ Less: Receipts \$	(117,000)R \$ - \$, , ,
informtation technology charges. Base budget increases for this purpose are not allowed by the State Budget Act (G.S. 143C-1-1(d)(1c)).	Net Appropriation \$ FTE	(117,000)	(117,000)
Administration Fund Code: 1110	Requirements \$ Less: Receipts \$	3,549,573 \$ - \$	3,549,573
	Net Appropriation \$	3,549,573 \$	3,549,573
	FTE	26.000	26.000
51 Local Area Network (LAN) Equipment Replacement Fund Code: 1110 Provides funds to replace LAN equipment.	Requirements \$ Less: Receipts \$ Net Appropriation \$ FTE	150,000NR \$	<u>-</u>
52 Technology Initiatives	Requirements \$	681,925R \$	681,925R
Fund Code: 1110 Provides funds for information technology initiatives that support the auditing process.	Less: Receipts \$_ Net Appropriation \$ FTE	- 681,925	<u>-</u>
Administration Revised Budget	Requirements \$ Less: Receipts \$	4,381,498 \$ - \$	4,231,498
	Net Appropriation \$	4,381,498 \$	4,231,498
	FTE	26.000	26.000
Field Audit Division Fund Code: 1210	Requirements \$ Less: Receipts \$	17,921,600 \$ 6,514,703 \$	17,921,600 6,514,703
	Net Appropriation \$	11,406,897 \$	11,406,897
	FTE	134.000	134.000
53 No direct change	Requirements \$ Less: Receipts \$ Net Appropriation \$ FTE	- \$ - \$ - \$	

Conference Report on the Base, Capital and Expansion Budget			FY 2021-22	FY 2022-23
Field Audit Division Revised Budget	Requirements	\$	17,921,600	\$ 17,921,600
	Less: Receipts	\$	6,514,703	\$ 6,514,703
	Net Appropriatio	n \$	11,406,897	\$ 11,406,897
	FTE		134.000	134.000
Total Legislative Changes				
	Requirements	\$	4,987,667	\$ 1,602,760
	Less: Receipts	\$	3,742,056	\$ 32,731
	Net Appropriatio	n \$	1,245,611	\$ 1,570,029
	FTE		-	
	Recurring	\$	1,030,149	\$ 1,474,905
	Nonrecurring	\$	215,462	\$ 95,124
	Net Appropriatio	n \$	1,245,611	\$ 1,570,029
	FTE		-	-
Revised Budget				
Revised Requirements		\$	26,458,840	\$ 23,073,933
Revised Receipts		\$	10,256,759	\$ 6,547,434
Revised Net Appropriation		\$	16,202,081	\$ 16,526,499
Revised FTE			160.000	160.000

Budget and Management Budget Code 13005

Gener	al Fund Budge	et
	FY 2021-22	FY 2022-23
Base Budget		
Requirements	\$8,978,843	\$8,978,843
Receipts	\$131,780	\$131,780
Net Appropriation	\$8,847,063	\$8,847,063
Legislative Changes		
Requirements	\$230,919,577	\$1,960,725
Receipts	\$224,960,728	\$425,628
Net Appropriation	\$5,958,849	\$1,535,097
Revised Budget		
Requirements	\$239,898,420	\$10,939,568
Receipts	\$225,092,508	\$557,408
Net Appropriation	\$14,805,912	\$10,382,160
Gen	eral Fund FTE	
Base Budget	55.000	55.000
Legislative Changes	5.000	8.000
Revised Budget	60.000	63.000

Summary of General Fund Appropriations Fiscal Year 2021-22 2021 Legislative Session

Budge	et and Management									
Budge	et Code 13005		Base Budget		<u>Le</u>	gislative Change	<u>s</u>		Revised Budget	
Fund Code		Requirements	Receipts	Net Appropriation	Requirements	Receipts	Net Appropriation	Requirements	Receipts	Net Appropriation
	Office of State Budget and Management	8,978,843	131,780	8,847,063	46,546,000	40,760,000	5,786,000	55,524,843	40,891,780	14,633,063
	State Fiscal Recovery Fund	-	-	-	184,200,728	184,200,728	-	184,200,728	184,200,728	_
Reser	ve for Salaries and Benefits									
N/A	Unfunded Liability Solvency Reserve	-	-	-	-	-	-	-	-	-
N/A	State Retirement Contributions	-	-	-	59,092	-	59,092	59,092	-	59,092
N/A	State Health Plan	-	-	-	37,561	-	37,561	37,561	-	37,561
N/A	Compensation Increase Reserve	-	-	-	157,901	-	157,901	157,901	-	157,901
Depar	tmentwide									
N/A	Base Budget Correction	-	-	-	(81,705)	-	(81,705)	(81,705)	-	(81,705)
Total		\$8,978,843	\$131,780	\$8,847,063	\$230,919,577	\$224,960,728	\$5,958,849	\$239,898,420	\$225,092,508	\$14,805,912

Summary of General Fund Appropriations Fiscal Year 2022-23 2021 Legislative Session

Budge	et and Management										
Budge	et Code 13005		Base Budget		Lec	gislative Change	<u>s</u>	Revised Budget			
Fund Code		Requirements	Receipts	Net Appropriation	Requirements	Receipts	Net Appropriation	Requirements	Receipts	Net Appropriation	
1310	Office of State Budget and Management	8,978,843	131,780	8,847,063	1,546,000	410,000	1,136,000	10,524,843	541,780	9,983,063	
XXXX	State Fiscal Recovery Fund	-	-	-	-	-	-	-	-	-	
Reser	ve for Salaries and Benefits										
N/A	Unfunded Liability Solvency Reserve	-	-	-	15,628	15,628	-	15,628	15,628	-	
N/A	State Retirement Contributions	-	-	-	106,952	-	106,952	106,952	-	106,952	
N/A	State Health Plan	-	-	=	58,048	=	58,048	58,048	=	58,048	
N/A	Compensation Increase Reserve	-	-	-	315,802	-	315,802	315,802	-	315,802	
Depar	tmentwide										
N/A	Base Budget Correction	-	-	-	(81,705)	-	(81,705)	(81,705)	-	(81,705)	
Total		\$8,978,843	\$131,780	\$8,847,063	\$1,960,725	\$425,628	\$1,535,097	\$10,939,568	\$557,408	\$10,382,160	

Summary of General Fund Total Requirements FTE Fiscal Year 2021-22 2021 Legislative Session

Budget	and Management				
Budget	Code 13005	Base	Legislative	e Changes	Revised
Fund Code	Fund Name	Total Requirements	Net Appropriation	Receipts	Total Requirements
1310	Office of State Budget and Management	55.000	1.000	4.000	60.000
XXXX	State Fiscal Recovery Fund	-	-	-	-
Total F	ΓE	55.000	1.000	4.000	60.000

Summary of General Fund Total Requirements FTE Fiscal Year 2022-23 2021 Legislative Session

Budget	and Management				
Budget	Code 13005	Base	Legislative	e Changes	Revised
Fund Code	Fund Name	Total Requirements	Net Appropriation	Receipts	Total Requirements
1310	Office of State Budget and Management	55.000	4.000	4.000	63.000
XXXX	State Fiscal Recovery Fund	-	-	-	-
Total F	TE	55.000	4.000	4.000	63.000

Conference Report on the Base, Capital and Expansion Budget

13005-Budget and Management

Re	commended Base Budget			FY 2021-22	<u>FY</u>	2022-23
Re	quirements		\$	8,978,843 \$		8,978,843
Les	ss: Receipts		\$_	131,780 \$		131,780
Net	Appropriation		\$	8,847,063 \$		8,847,063
FTI			_	55.000		55.000
Le	gislative Changes					
Re	serve for Salaries and Benefits					
54	Compensation Increase Reserve	Requirements	\$	157,901 R	\$	315,802R
	Provides funding for an across-the-board salary increase of	Less: Receipts	\$	-	\$	-
	2.5% in FY 2021-22, and an additional across-the-board salary increase of 2.5% in FY 2022-23.	Net Appropriation	\$	157,901	\$	315,802
	IIIClease of 2.5% III F 1 2022-25.	FTE		-		-
55	State Retirement Contributions	Requirements	\$	27,837R	\$	61,534R
	Increases the State's contribution for members of the		•	31,255NR		45,418N
	Teachers' and State Employees' Retirement System (TSERS)	Less: Receipts	\$_	<u>-</u>	\$	<u>-</u>
	supported by the General Fund to fund the actuarially determined contribution and retiree medical premiums, and to	Net Appropriation	\$	59,092	\$	106,952
	provide one-time cost-of-living supplements to retirees of 2%	FTE		-		-
	in FY 2021-22 and 3% in FY 2022-23.					
6	State Health Plan	Requirements	\$	37,561 R	\$	58,048R
	Provides additional funding to continue health benefit coverage for enrolled active employees supported by the General Fund for the 2021-23 fiscal biennium.	Less: Receipts	\$	<u>-</u>	\$	<u>-</u>
		Net Appropriation	\$	37,561	\$	58,048
	2010101 1 0110 101 010 2021 20 110001 210111101111	FTE		-		-
7	Unfunded Liability Solvency Reserve	Requirements	\$	-	\$	15,628N
	Allocates funds from the Unfunded Liability Solvency Reserve	Less: Receipts	\$	-	\$	15,628N
	to pay additional contributions to the Teachers' and State Employees' Retirement System and Retiree Health Benefit	Net Appropriation	\$	-	\$	-
	Fund.	FTE		-		-
_			_			
	te Fiscal Recovery Fund nd Code: xxxx	Requirements	\$	- \$		-
		Less: Receipts	\$	- 9		
		Net Appropriation	\$	- \$	5	<u> </u>
		FTE		-		-
8	State Fiscal Recovery Fund - Premium Pay Bonuses	Requirements	\$	765,257NR	\$	-
	Fund Code: xxxx	Less: Receipts	\$	765,257NR	\$	
	Provides a \$1,000 bonus for full-time State employees and local education employees, regardless of funding source.	Net Appropriation	\$	-	\$	-
	Also provides an additional \$500 bonus to employees in at least one of the following employee groups: 1) Employees	FTE		-		-
	with an annual salary of less than \$75,000, 2) Law enforcement officers, 3) Employees in the Department of Public Safety, Division of Adult Correction and Juvenile Justice, with job duties requiring frequent in-person contact, or 4) Employees of the Department of Health and Human					
	Services in a position at a 24-hour residential or treatment facility.					

Co	nference Report on the Base, Capital and Expansion Budget		FY 2021-22	FY 2022-23
59	Continuity of State Operations	Requirements	\$ 25,335,471 NR	\$ -
	Fund Code: xxxx	•	\$ 25,335,471 NR	
	Provides funds for the continuity of operations across State	Net Appropriation		\$ -
	government impacted by the COVID-19 pandemic.	FTE	-	· -
60	Pandemic Recovery Office - Extension of Operations			_
00	Fund Code: xxxx	•	\$ 11,700,000NR	
	Provides funds for the North Carolina Pandemic Recovery		\$11,700,000NR	\$
	Office to continue operations through the end of FY 2022-23.	Net Appropriation S	-	5 -
		FIE	-	-
61	Construction Training and Apprenticeship Program Fund Code: xxxx	Requirements	\$ 3,500,000 NR	\$ -
		Less: Receipts	\$3,500,000 NR	\$
	Provides funds to the CAGC Foundation, Inc. for construction education programs, including financial support for students	Net Appropriation 9	-	\$ -
	and support for employers offering work-based learning	FTE	-	-
	programs.			
62	Contractor Business Academy for HUBs	Requirements	\$ 3,000,000NR	\$ -
	Fund Code: xxxx	•	\$ 3,000,000 NR	
	Provides funds to the CAGC Foundation, Inc. to conduct a construction contractor business academy for historically	Net Appropriation	· — ·	\$ -
	underutilized businesses (HUBs).	FTE	-	-
63	City of Winston-Salem Fund Code: xxxx	•	\$ 10,000,000 NR	
	Provides funds to the City of Winston-Salem for the		\$ 10,000,000 NR	
	construction of affordable housing units.	Net Appropriation	5 -	\$ -
		FTE	-	-
64	Dare County	Requirements	\$ 35,000,000 NR	\$ -
	Fund Code: xxxx	Less: Receipts	\$ 35,000,000 NR	\$ -
	Provides funds to Dare County for the construction of affordable housing units.	Net Appropriation	\$	\$ -
	anordable riousing units.	FTE	-	-
65	League of Municipalities Grants for Audit Software	Requirements	\$ 15,000,000NR	¢
	Fund Code: xxxx	•	\$ 15,000,000NR \$ 15,000,000NR	
	Provides funds to the League of Municipalities for the creation	Net Appropriation		\$
	of an audit software grant program for tracking local use of funds related to the COVID-19 pandemic.	FTE	-	-
66	Local Government Capacity Assistance Fund Code: xxxx	Requirements	\$ 53,500,000 NR	\$ -
	Provides funds for guidance and technical assistance to	Less: Receipts	\$53,500,000 NR	\$
	localities in the administration of Local Recovery Funds. \$11.5	Net Appropriation	\$ -	\$ -
	million is allocated for the Town of Apex, and \$12 million is	FTE	-	-
	allocated for the Town of Huntersville.			
67	State Recognized American Indian Tribes	Requirements	\$ 10,000,000NR	\$ -
	Fund Code: xxxx	Less: Receipts	\$ 10,000,000NR	\$ -
	Provides funds to 7 State-recognized American Indian Tribes to mitigate and respond to the impacts of the COVID-19	Net Appropriation	\$	\$
	pandemic.	FTE	-	-
68	Truck Driver Shortage		•	•
00	Fund Code: xxxx	•	\$ 5,000,000NR	
	Provides funds to the NC Trucking Association Foundation to	•	\$5,000,000NR	_
	address the State's truck driver shortage.	Net Appropriation S		\$ -
		1 15	-	-
69	YMCA Grants Fund Code: xxxx	Requirements	\$ 11,400,000NR	\$ -
	Provides funds for a statewide grant program to YMCAs for		\$ 11,400,000 NR	\$
	recovery from the economic impacts of the COVID-19	Net Appropriation	-	\$ -
	pandemic.	FTE	-	-

Со	nference Report on the Base, Capital and Expansion Budget			FY 2021-22	<u>F</u>	Y 2022-23
Sta	te Fiscal Recovery Fund Revised Budget	Requirements	\$	184,200,728	\$	-
		Less: Receipts	\$	184,200,728	\$	<u>-</u>
		Net Appropriation	า \$	0	\$	<u>-</u>
		FTE		-		<u>-</u>
De	partmentwide					
70	Base Budget Correction	Requirements	\$	(81,705)R	\$	(81,705)R
	Eliminates an increase included in the base budget for information technology charges. Base budget increases for	Less: Receipts	\$	<u> </u>	\$_	<u> </u>
	this purpose are not allowed by the State Budget Act (G.S. 143C-1-1(d)(1c)).	Net Appropriatior FTE	ո \$	(81,705) -	\$	(81,705)
	ice of State Budget and Management	Requirements	\$	8,978,843	\$	8,978,843
rui	id Code. 1310	Less: Receipts	\$	131,780	\$	131,780
		Net Appropriation	า \$	8,847,063	\$	8,847,063
		FTE		55.000		55.000
71	Evidence Based Evaluation Grants	Requirements	\$	500,000 N	R \$	500,000 NF
	Fund Code: 1310 Provides funds for a program evaluation initiative. Under this	Less: Receipts	\$	<u> </u>	\$_	<u> </u>
	program, State agencies will apply for competitive grants to evaluate how well programs are achieving intended outcomes.	s will apply for competitive grants to	า \$	500,000 -	\$	500,000 -
72	Program Analyst Fund Code: 1310	Requirements Less: Receipts	\$ \$	136,000R	\$ \$	136,000R
	Provides funds for a position to work with State agency leaders and program managers to understand statutory requirements, develop data collection and measurement plans, and to achieve agency goals and objectives.	Net Appropriation	n \$	136,000 1.000	\$	136,000 1.000
73	Internal Audit Fund Code: 1310	Requirements	\$ \$	-	\$ \$	350,000R
	Provides funds for an executive director, internal auditor, and	Less: Receipts Net Appropriation	٠,	<u>-</u>	\$	350,000
	administrative specialist to support the Council of Internal Auditing.	FTE		-		3.000
74	Capital and Infrastructure Staff	Requirements	\$	410,000R	\$	410,000R
	Fund Code: 1310 Provides funds from the State Capital and Infrastructura Fund	Less: Receipts	\$	410,000R		410,000R
	Provides funds from the State Capital and Infrastructure Fund (SCIF) for analyst and accountant positions to assist in the management of capital projects, including operating funds for each position.	Net Appropriation FTE	ո \$	4.000	\$	4.000
75	OpenDataSoft Subscription	Requirements	\$	150,000R	\$	150,000R
	Fund Code: 1310	Less: Receipts	\$	-	\$	-
	Provides funds for a subscription related to the agency's public data portal.	Net Appropriation	1 \$	150,000	\$	150,000
76	Radio Island Infrastructure Development Fund Code: 1310	Requirements Less: Receipts	\$ \$	5,000,000N	R \$	-
	Provides funds to the North Carolina State Ports Authority for infrastructure development on Radio Island at the Port of Morehead City.	Net Appropriation		5,000,000	\$	-

Co	nference Report on the Base, Capital and Expansion Budget		FY 2021-22	FY 2022-23
77	Habitat for Humanity of North Carolina, Inc.	Requirements \$	2,000,000NR	-
	Fund Code: 1310	Less: Receipts \$	2,000,000NR	-
	Provides a grant to Habitat for Humanity of North Carolina, Inc., for the production of affordable housing. The source of	Net Appropriation \$	-	\$
	receipts is the State Emergency Response and Disaster Relief	FTE	-	-
	Fund (SERDRF).			
78	Insurance Underwriting Association	Requirements \$	7,000,000NR	· \$ -
	Fund Code: 1310	Less: Receipts \$		
	Provides a grant to the NC Insurance Underwriting	Net Appropriation \$		\$
	Association for resilient roof replacement grants. The source of receipts is the SERDRF.	FTE	-	-
79	Local Government Assistance	Requirements \$	6,000,000NR	-
	Fund Code: 1310	Less: Receipts \$	6,000,000NR	-
	Provides funds for guidance and technical assistance to localities in the administration of local disaster recovery funds.	Net Appropriation \$	-	\$ -
	The source of receipts is the SERDRF.	FTE	-	-
80	Small Project Mitigation and Recovery Program	Doguiron	0E 000 000 ND	œ
	Fund Code: 1310	Requirements \$ Less: Receipts \$	* *	
	Provides a grant to Golden L.E.A.F., Inc. to establish and	Net Appropriation \$		\$
	administer the Small Project Mitigation and Recovery	FTE	- -	· -
	Program. The source of receipts is the SERDRF.			
81	Wayne American Legion Fund Code: 1310	Requirements \$	350,000NR	-
		Less: Receipts \$	350,000 NR	. \$
	Provides a directed grant to Wayne American Legion Auxiliary Unit # 011, Inc. The source of receipts is the SERDRF.	Net Appropriation \$	-	\$ -
	·	FTE	-	-
Off	ice of State Budget and Management Revised	Requirements \$	55,524,843	10,524,843
Bu	dget	Less: Receipts \$		541,780
		Net Appropriation \$	14,633,063	9,983,063
		FTE	60.000	63.000
To	al Legislative Changes			
		Requirements \$		
		Less: Receipts \$,,	
		Net Appropriation \$	5,958,849	1,535,097
		FTE	5.000	8.000
		Recurring \$	•	
		Nonrecurring \$	5,531,255	545,418
		Net Appropriation \$	5,958,849	1,535,097
		FTE	5.000	8.000
	vised Budget	_		
	vised Requirements	\$		
	vised Receipts	\$		
	vised Net Appropriation vised FTE	3	14,805,912 \$ 60.000	10,382,160 63.000
1/6	1100u i 1L		50.000	03.000

Budget and Management - Special Approp. Budget Code 13085

General Fund Budget											
FY 2021-22 FY 2022-23											
Base Budget		• • • • • • • • • • • • • • • • • • • •									
Requirements Receipts	\$2,000,000 -	\$2,000,000									
Net Appropriation	\$2,000,000	\$2,000,000									
Legislative Changes											
Requirements	\$29,935,413	\$3,517,000									
Receipts	-	-									
Net Appropriation	\$29,935,413	\$3,517,000									
Revised Budget											

General Fund FTE

\$31,935,413

\$31,935,413

Base Budget	-	-
Legislative Changes	-	-
Revised Budget	-	_

Requirements

Net Appropriation

Receipts

\$5,517,000

\$5,517,000

Summary of General Fund Appropriations Fiscal Year 2021-22 2021 Legislative Session

Budge	et and Management - Special Approp.										
Budge	et Code 13085		Base Budget		<u>Le</u>	Legislative Changes			Revised Budget		
Fund Code		Requirements	Receipts	Net Appropriation	Requirements	Receipts	Net Appropriation	Requirements	Receipts	Net Appropriation	
1022	Special Appropriations	2,000,000	-	2,000,000	29,935,413	-	29,935,413	31,935,413		- 31,935,413	
xxxx	State Fiscal Recovery Fund	-	-	-	-	-	-	-			
Total \$2,000,000			-	\$2,000,000	\$29,935,413		\$29,935,413	\$31,935,413		- \$31,935,413	

Summary of General Fund Appropriations Fiscal Year 2022-23 2021 Legislative Session

Budge	Budget and Management - Special Approp.									
Budget Code 13085			Base Budget		<u>Legislative Changes</u>			Revised Budget		
Fund				Net			Net			Net
Code	Fund Name	Requirements	Receipts	Appropriation	Requirements	Receipts	Appropriation	Requirements	Receipts	Appropriation
1022	Special Appropriations	2,000,000	-	2,000,000	3,517,000	-	3,517,000	5,517,000		5,517,000
XXXX	State Fiscal Recovery Fund	-	-	_	-	-	-	-		-
Total		\$2,000,000	-	\$2,000,000	\$3,517,000	-	\$3,517,000	\$5,517,000		- \$5,517,000

Summary of General Fund Total Requirements FTE Fiscal Year 2021-22 2021 Legislative Session

Budget	Budget and Management - Special Approp.									
Budget Code 13085		Base	Legislative	Revised						
Fund Code	Fund Name	Total Requirements	Net Appropriation	Receipts	Total Requirements					
1022	Special Appropriations	-	-	-	-					
xxxx	State Fiscal Recovery Fund	-	-	-	-					
Total F	ΤΕ	-	-	-	-					

Summary of General Fund Total Requirements FTE Fiscal Year 2022-23 2021 Legislative Session

Budget	Budget and Management - Special Approp.									
Budget	Code 13085	Base	Legislative	Revised						
Fund Code	Fund Name	Total Requirements	Net Appropriation	Receipts	Total Requirements					
1022	Special Appropriations	-	-	-	-					
xxxx	State Fiscal Recovery Fund	-	-	-	-					
	·									
Total F	TE	-	-	-	-					

13085-Budget and Management - Special Approp.

Re	commended Base Budget			FY 2021-22	<u> </u>	Y 2022-23
Re	quirements		\$	2,000,000	\$	2,000,000
Les	s: Receipts		\$_	-	\$ <u> </u>	
Net	Appropriation		\$_	2,000,000	\$	2,000,000
FTI	i .			-		-
Le	gislative Changes					
	ecial Appropriations nd Code: 1022	Requirements Less: Receipts	\$ \$	2,000,000	\$ \$	2,000,000
		Net Appropriation	\$	2,000,000	\$	2,000,000
		FTE		-		-
82	Veteran's Farm of North Carolina Fund Code: 1022	Requirements Less: Receipts	\$ \$	100,000 N	R \$	-
	Provides a directed grant to The Veteran's Farm of North Carolina, Inc. in Harnett County for expansion of its 6-month training program.	Net Appropriation FTE	\$	100,000	\$	-
83	Rape Crisis Volunteers of Cumberland County Fund Code: 1022	Requirements Less: Receipts	\$ \$	250,000 N	R \$	-
	Provides a directed grant to the Rape Crisis Volunteers of Cumberland County, Inc. for the following initiatives:	Net Appropriation	-	250,000	\$	<u>-</u> - -
	\$125,000 for a Sexual Assault Nurse Examiner (SANE) training pilot program \$125,000 for domestic violence support personnel	112				
84	Cumberland Community Foundation Fund Code: 1022	Requirements Less: Receipts	\$ \$	1,000,000 N	R \$	-
	Provides a directed grant to Cumberland Community Foundation, Inc for the Reduce Generational Poverty Fund.	Net Appropriation S		1,000,000	\$	-
85	Community Development Foundation Matching Grant Fund Code: 1022	Requirements Less: Receipts	\$ \$	2,500,000 N	R \$	-
	Provides funds for a matching grant to the Community Development Foundation for its Equity Venture Capital Fund.	Net Appropriation	_	2,500,000	\$	-
86	Scotland County Literacy Council Fund Code: 1022	Requirements Less: Receipts	\$	25,000 N	R \$	-
	Provides a directed grant to Scotland County Literacy Council, Inc.	Net Appropriation	_	25,000	\$	
87	United States Veterans Corps Fund Code: 1022	Requirements	\$	10,000N	R \$	-
	Provides a directed grant to the United States Veterans Corps in Cary, NC.	Less: Receipts Net Appropriation FTE		10,000	\$ \$	- - -
88	Symphony Challenge Grant Fund Code: 1022	Requirements	\$	(2,000,000)R	\$	(2,000,000) F
	Transfers the Symphony Challenge Grant to the Department of Natural and Cultural Resources.	Less: Receipts Net Appropriation FTE	\$_ \$	(2,000,000)	\$	(2,000,000)

Conference Report on the Base, Capital and Expansion Budget FY 2021-22 FY 2022-23 89 Fire and Rescue Grants \$ Requirements 603,663NR \$ Fund Code: 1022 Less: Receipts \$ Provides directed grants to the following entities: Net Appropriation \$ 603,663 FTE Casar Volunteer Fire Department, Inc. \$20,000 Cleveland County Lifesaving and Rescue Squad, Inc. \$113.663 Oak Grove Volunteer Fire Department, Inc. for turnout gear \$50,000 Upper Cleveland Rescue Squad, Inc. \$420,000 90 Homeless Shelters 1.000.000NR Requirements Fund Code: 1022 Less: Receipts Provides directed grants of \$250,000 each to the following Net Appropriation \$ 1.000.000 organizations to support individuals experiencing FTE homelessness: Inter-Faith Alliance Corporation (Cleveland County Rescue Mission) Hesed House of Hope Rowan Helping Ministries Tabernacle of Faith Outreach Center 91 Local Government Grants \$ 4.976.750NR \$ Requirements Fund Code: 1022 Less: Receipts \$ Provides directed grants to the following local governments: Net Appropriation \$ 4,976,750 FTE City of Bessemer City \$30,000 City of Cherryville \$50,000 City of Gastonia \$25,000 City of Havelock for signage and military family support \$100,000 City of Kings Mountain \$100,000 City of Polkville \$10,000 City of Raleigh for the Dix Park cultural landscape and interpretation plan \$150,000 City of Roanoke Rapids \$3,500,000 City of Wilmington for a rail study \$250,000 Harnett County Partnership for Children, Inc. \$66,750 Hertford County for a gang task force \$150,000 Town of Badin for upgrades and maintenance of the Badin Conference Center \$250,000 Town of Belwood \$10,000 Town of Carthage for the Wayfinding Plan \$50,000 Town of Casar \$10,000 Town of Fair Bluff for emergency management services \$45,000 Town of Fallston \$10,000 Town of High Shoals \$10,000 Town of Jamestown \$50,000 Town of Kingstown \$50,000 Town of Unionville for fire training facilities and equipment grants \$50,000 Town of Waco \$10,000 92 Town of China Grove 17,000NR Requirements \$ \$ Fund Code: 1022 Less: Receipts Provides a directed grant to the town of China Grove for a

Net Appropriation \$

FTE

veterans memorial.

17,000

Со	nference Report on the Base, Capital and Expansion Budget			FY 2021-22	FΥ	2022-23
93	YMCA Grants Fund Code: 1022	Requirements Less: Receipts	\$ \$	860,000 NR	\$ \$	-
	Provides directed grants to the following entities:	Net Appropriation	-	860,000	* *	<u>-</u>
	Cleveland County Family Young Men's Christian Association, Inc. for the Kings Mountain facility \$750,000 Eastern Carolina Young Men's Christian Association, Inc. for the New River facility \$100,000 Gaston County Family YMCA for the Cherryville facility \$10,000	FTE	•	-		-
94	Registers of Deeds Preservation Fund Code: 1022	Requirements	\$	200,000NR		-
	Provides funds to preserve historical records at Register of Deeds offices across the State.	Less: Receipts Net Appropriation FTE	\$_ \$	200,000	\$_ \$	<u>-</u> - -
95	Baptists on Mission Fund Code: 1022	Requirements	\$ \$	40,000NR		-
	Provides a directed grant to Baptists on Mission for the following camps:	Less: Receipts Net Appropriation FTE	· -	40,000	\$ \$	<u>-</u> - -
	Red Springs Mission Camp \$20,000 Shelby Mission Camp \$20,000					
96	Community Foundation of NC East Fund Code: 1022	Requirements Less: Receipts	\$ \$	150,000NR	\$ \$	-
	Provides a directed grant to Community Foundation of NC East, Inc. for hyperbaric oxygen therapy treatment for veterans with a diagnosis of traumatic brain injury or posttraumatic stress disorder.	Net Appropriation FTE	_	150,000	\$	
97	Concerned Citizens of Tillery Fund Code: 1022	Requirements	\$	75,000NR	\$ \$	-
	Provides a directed grant to the Concerned Citizens of Tillery.	Less: Receipts Net Appropriation FTE	\$_ \$	75,000	\$ *	- - -
98	Douglass Leadership Institute Inc. Fund Code: 1022	Requirements Less: Receipts	\$ \$	200,000 NR	\$ \$	-
	Provides a directed grant for public policy research.	Net Appropriation FTE	· -	200,000	\$ _	<u>-</u> - -
99	Eastern Triad Workforce Development Fund Code: 1022	Requirements Less: Receipts	\$ \$	- -	\$ \$	4,500,000NR
	Provides a directed grant to Alamance, Guilford, Randolph, and Rockingham Counties for the Triad Workforce Solutions Collaborative.	Net Appropriation FTE	\$	- -	\$	4,500,000
100	Future City Competition Fund Code: 1022	Requirements Less: Receipts	\$ \$	200,000NR	\$	-
	Provides a directed grant to the Professional Engineers of North Carolina Educational Foundation to support an engineering competition for middle school students.	Net Appropriation FTE	· -	200,000	\$	- - -
101	Habitat for Humanity of Goldsboro-Wayne, Inc. Fund Code: 1022	Requirements	\$	25,000NR	\$	-
	Provides a directed grant to support operations.	Less: Receipts Net Appropriation FTE	\$_ \$	25,000	» \$	
102	Lake Norman Marine Commission Fund Code: 1022	Requirements	\$	100,000NR	\$	-
	Provides a directed grant to support public recreation and water safety at Lake Norman.	Less: Receipts Net Appropriation FTE	\$_ \$	100,000	\$ \$	<u>-</u> - -

Conference Report on the Base, Capital and Expansion Budget		FY 2021-22	FY 2022-23
103 North Carolina Fire Fighter Cancer Alliance, Inc. Fund Code: 1022	Requirements \$ Less: Receipts \$	-,	-
Provides a directed grant to support cancer prevention activities.	Net Appropriation \$		\$ -
104 Outreach Mission, Inc. Fund Code: 1022	Requirements \$ Less: Receipts \$	•	\$ - \$ -
Provides a directed grant to Outreach Mission, Inc. in Sanford to support operations of its homeless shelters.	Net Appropriation \$		\$ -
105 Person County Volunteer Fire Departments Fund Code: 1022	Requirements \$	•	\$ - \$ -
Provides a directed grant to Person County to support 8 volunteer fire departments.	Less: Receipts \$ Net Appropriation \$ FTE		\$ -
106 Public Safety Grants Fund Code: 1022	Requirements \$ Less: Receipts \$	•	\$ - \$ -
Provides directed grants to the following entities:	Net Appropriation \$		\$ -
Gaston County Sheriff's Office \$50,000 Gaston County Police Department \$50,000	FTE	-	-
107 Wayne County Fund Code: 1022	Requirements \$ Less: Receipts \$		\$ - \$ -
Provides a directed grant to Wayne County.	Net Appropriation \$		\$ -
Special Appropriations Revised Budget	Requirements \$ Less: Receipts \$		\$ 5,517,000 \$ -
	Net Appropriation \$	31,935,413	\$ 5,517,000
	FTE	-	-
Total Legislative Changes	Requirements \$ Less: Receipts \$		
	Net Appropriation \$	29,935,413	\$ 3,517,000
	FTE	-	-
	Recurring \$ Nonrecurring \$		
	Net Appropriation \$		
	FTE	-	-
Revised Budget	*	24.005.440	f 547.000
Revised Requirements Revised Receipts	\$ \$		\$ 5,517,000 \$ -
Revised Net Appropriation Revised FTE	\$		•

63008-Dorothea Dix Land Proceeds

			FY 2021-22	ļ	FY 2022-23
Recommended Base Budget					
Requirements		\$	-	\$	-
Receipts		\$_	450,000	\$ _	450,000
Net Appropriation from (Increase to) Fund Balance		\$	(450,000)	\$ _	(450,000)
FTE			-		-
Legislative Changes					
Dorothea Dix Land Proceeds Fund Code: 6008					
108 Good Hope Hospital	Requirements	\$	1,420,481 N	₹\$	-
Fund Code: 6008	Less: Receipts	\$	<u>-</u>	\$	-
Transfers funds to the Department of Health and Human	Net Change	\$	1,420,481	\$	-
Services (DHHS), Budget Code 24460, to be allocated to Good Hope Hospital in Harnett County for the construction of mental health treatment beds.	FTE		-		-
109 Harnett Health System	Requirements	\$	1,420,481 N	₹ \$	-
Fund Code: 6008	Less: Receipts	\$	-	\$	_
Transfers funds to DHHS, Budget Code 24460, to be allocated	Net Change	\$	1,420,481	\$	-
to Harnett Health System, Inc., a nonprofit healthcare organization, for the construction of mental health treatment beds at Betsy Johnson Hospital.	FTE		-		-
110 Johnston Health Enterprises	Requirements	\$	1,420,482NI	₹ \$	-
Fund Code: 6008	Less: Receipts	\$	-	\$	-
Transfers funds to DHHS, Budget Code 24460, to be allocated to Johnston Health Enterprises, Inc., a nonprofit healthcare organization, for the construction of mental health treatment beds.	Net Change FTE	\$	1,420,482 -	\$	-
Total Legislative Changes					
	Requirements	\$	4,261,444	\$	-
	Less: Receipts	\$	-	\$	-
	Net Change	\$	4,261,444	\$	-
	FTE		-		-
Revised Budget					
Revised Requirements		\$	4,261,444	\$	-
Revised Receipts		\$	450,000	_	450,000
Revised Net Appropriation from (Increase to) Fund Balance		\$	3,811,444	\$	(450,000)
Revised FTE			-		-
Fund Balance Availability Statement					
Estimated Beginning Fund Balance			9,239,535		5,428,091
Less: Net Appropriation from (Increase to) Fund Balance		\$	3,811,444		(450,000)
Estimated Year-End Fund Balance		\$	5,428,091	\$	5,878,091

Dorothea Dix Land Proceeds F 49

Controller Budget Code 14160

	EV 0004 00	EV 0000 00
	<u>FY 2021-22</u>	FY 2022-23
Base Budget		
Requirements	\$26,552,574	\$26,552,574
Receipts	\$816,202	\$816,202
Net Appropriation	\$25,736,372	\$25,736,372
Legislative Changes		
Requirements	\$2,729,540	\$6,078,947
Receipts	\$279,636	\$40,192
Net Appropriation	\$2,449,904	\$6,038,755
Revised Budget		
Requirements	\$29,282,114	\$32,631,521
Receipts	\$1,095,838	\$856,394
Net Appropriation	\$28,186,276	\$31,775,127
Gene	eral Fund FTE	
Base Budget	167.454	167.454
Legislative Changes	-	-
Revised Budget	167.454	167.454

Summary of General Fund Appropriations Fiscal Year 2021-22 2021 Legislative Session

Contro	oller									
Budge	et Code 14160		Base Budget		Le	egislative Change	hanges Revised Budget			
Fund Code		Requirements	Receipts	Net Appropriation	Requirements	Receipts	Net Appropriation	Requirements	Receipts	Net Appropriation
1000	Office of State Controller	26,552,574	816,202	25,736,372	2,000,000	-	2,000,000	28,552,574	816,202	27,736,372
XXXX	State Fiscal Recovery Fund	-	-	-	279,636	279,636	-	279,636	279,636	-
Reser	ve for Salaries and Benefits									
N/A	Unfunded Liability Solvency Reserve	-	-	-	-	-	-	-	-	-
N/A	State Retirement Contributions	-	-	-	151,976	-	151,976	151,976	-	151,976
N/A	State Health Plan	-	-	-	109,394	-	109,394	109,394	-	109,394
N/A	Compensation Increase Reserve	-	-	-	406,094	-	406,094	406,094	-	406,094
Depar	tmentwide									
N/A	Information Technology Rates	-	-	-	(217,560)	-	(217,560)	(217,560)	-	(217,560)
Total		\$26,552,574	\$816,202	\$25,736,372	\$2,729,540	\$279,636	\$2,449,904	\$29,282,114	\$1,095,838	\$28,186,276

Summary of General Fund Appropriations Fiscal Year 2022-23 2021 Legislative Session

Contro	oller									
Budge	et Code 14160		Base Budget		5,000,000				Revised Budget	
Fund Code		Requirements	Receipts	Net Appropriation	Requirements	Receipts	Net Appropriation	Requirements	Receipts	Net Appropriation
1000	Office of State Controller	26,552,574	816,202	25,736,372	5,000,000	-	5,000,000	31,552,574	816,202	30,736,372
XXXX	State Fiscal Recovery Fund	-	-	-	-	-	-	-	-	-
Reser	ve for Salaries and Benefits									
N/A	Unfunded Liability Solvency Reserve	-	-	-	40,192	40,192	-	40,192	40,192	-
N/A	State Retirement Contributions	-	-	-	275,062	-	275,062	275,062	-	275,062
N/A	State Health Plan	-	-	-	169,064	=	169,064	169,064	=	169,064
N/A	Compensation Increase Reserve	-	-	-	812,189	-	812,189	812,189	-	812,189
Depar	tmentwide									
N/A	Information Technology Rates	-	-	-	(217,560)	-	(217,560)	(217,560)	-	(217,560)
Total		\$26,552,574	\$816,202	\$25,736,372	\$6,078,947	\$40,192	\$6,038,755	\$32,631,521	\$856,394	\$31,775,127

Summary of General Fund Total Requirements FTE Fiscal Year 2021-22 2021 Legislative Session

Control	ller				
Budget Code 14160		Base	Legislative	Revised	
Fund Code	Fund Name	Total Requirements	Net Appropriation	Receipts	Total Requirements
1000	Office of State Controller	167.454	-	-	167.454
XXXX	State Fiscal Recovery Fund	-	-	-	-
Total F	TE .	167.454	-	-	167.454

Summary of General Fund Total Requirements FTE Fiscal Year 2022-23 2021 Legislative Session

Control	Controller									
Budget Code 14160		Base	Legislative	Revised						
Fund Code	Fund Name	Total Requirements	Net Appropriation	Receipts	Total Requirements					
1000	Office of State Controller	167.454	-	-	167.454					
XXXX	State Fiscal Recovery Fund	-	-	-	-					
Total F	TE	167.454	-	-	167.454					

Conference Report on the Base, Capital and Expansion Budget

14160-Controller

Recommended Base Budget			FY 2021-22	FY	2022-23
Requirements		\$	26,552,574 \$		26,552,574
Less: Receipts		\$	816,202 \$		816,202
Net Appropriation		\$	25,736,372 \$		25,736,372
FTE			167.454		167.454
Legislative Changes					
Reserve for Salaries and Benefits					
111 Compensation Increase Reserve	Requirements	\$	406,094R	\$	812,189R
Provides funding for an across-the-board salary increase of	Less: Receipts	\$	*	\$	-
2.5% in FY 2021-22, and an additional across-the-board salary increase of 2.5% in FY 2022-23.	Net Appropriation	1 \$	406,094	\$	812,189
IIICIEdSE 01 2.5% III F1 2022-23.	FTE		-		-
112 State Retirement Contributions	Requirements	\$	71,592R	\$	158,255R
Increases the State's contribution for members of the	requirements	۳	80,384NR	Ψ	116,807N
Teachers' and State Employees' Retirement System (TSERS)	Less: Receipts	\$	- !	\$	-
supported by the General Fund to fund the actuarially determined contribution and retiree medical premiums, and to	Net Appropriation	1 \$	151,976	\$	275,062
provide one-time cost-of-living supplements to retirees of 2%	FTE		-		-
in FY 2021-22 and 3% in FY 2022-23.					
113 State Health Plan	Requirements	\$	109,394R	\$	169,064R
Provides additional funding to continue health benefit	Less: Receipts	\$	•	\$	-
coverage for enrolled active employees supported by the General Fund for the 2021-23 fiscal biennium.	Net Appropriation	ո \$	109,394	<u> </u>	169,064
General Fund for the 2021-23 listal plennium.	FTE		-		-
114 Unfunded Liability Solvency Reserve	Requirements	\$		\$	40,192N
Allocates funds from the Unfunded Liability Solvency Reserve	Less: Receipts	\$		\$ \$	40,192N 40,192N
to pay additional contributions to the Teachers' and State	Net Appropriation	· -		*— \$	
Employees' Retirement System and Retiree Health Benefit Fund.	FTE	·	-		-
State Fiscal Recovery Fund	Requirements	\$	- \$		-
Fund Code: xxxx	Less: Receipts	\$	- \$		<u>-</u>
	Net Appropriation	1 \$	- \$		-
	FTE		-		-
115 State Fiscal Recovery Fund - Premium Pay Bonuses	Requirements	\$	279,636NR	\$	_
Fund Code: xxxx	Less: Receipts	\$	279,636NR		_
Provides a \$1,000 bonus for full-time State employees and local education employees, regardless of funding source. Also provides an additional \$500 bonus to employees in at	Net Appropriation) \$		\$	-
least one of the following employee groups: 1) Employees with an annual salary of less than \$75,000, 2) Law enforcement officers, 3) Employees in the Department of Public Safety, Division of Adult Correction and Juvenile Justice, with job duties requiring frequent in-person contact, or 4) Employees of the Department of Health and Human Services in a position at a 24-hour residential or treatment facility.					

Conference Report on the Base, Capital and Expansion Budget			FY 2021-22	<u>F</u>	Y 2022-23
State Fiscal Recovery Fund Revised Budget	Requirements	\$	279,636	\$	-
	Less: Receipts	\$	279,636	\$	-
	Net Appropriation	ո \$	0	\$	<u>-</u>
	FTE		-		-
Departmentwide					
116 Information Technology Rates	Requirements	\$	(217,560) R	\$	(217,560)R
Adjusts funding based on the FY 2021-22 approved	Less: Receipts	\$	· · · · · · -	\$	· · · · · · · · · · · · · · · · · · ·
Department of Information Technology rates. This amount reflects the net impact of the change in subscription rates and the change in service delivery rates.	Net Appropriation FTE	n \$	(217,560)	\$	(217,560)
Office of State Controller	Requirements	\$	26,552,574	\$	26,552,574
Fund Code: 1000	Less: Receipts	\$	816,202	\$	816,202
	Net Appropriation	า \$	25,736,372	\$	25,736,372
	FTE		167.454		167.454
117 Financial System Replacement Operating Support Fund Code: 1000	Requirements	\$	2,000,000 R	\$	5,000,000R
Provides funds for additional staff and to offset a portion of the	Less: Receipts	\$_	<u>-</u>	\$_	<u>-</u>
operating costs related to the development and implementation of the State's new financial system.	Net Appropriation FTE	า \$	2,000,000	\$	5,000,000
Office of State Controller Revised Budget	Requirements	\$	28,552,574	\$	31,552,574
	Less: Receipts	\$	816,202	\$	816,202
	Net Appropriation	า \$	27,736,372	\$	30,736,372
	FTE		167.454		167.454
Total Legislative Changes	Description	•	2 720 540	¢	6 070 047
	Requirements Less: Receipts	\$ \$	2,729,540 279,636		6,078,947 40,192
		÷	2,449,904		6,038,755
	Net Appropriation	ι Ψ	2,443,304	Ψ	0,030,733
	FTE		-		<u>-</u>
	Recurring	\$	2,369,520		5,921,948
	Nonrecurring	\$	80,384		116,807
	Net Appropriation	า \$	2,449,904	\$	6,038,755
Parished Budget	FTE		-		<u>-</u>
Revised Budget Revised Requirements		\$	29,282,114	\$	32,631,521
Revised Receipts		э \$	1,095,838		856,394
Revised Net Appropriation		\$	28,186,276		31,775,127
Revised FTE			167.454		167.454

Conference Report on the Base, Capital and Expansion Budget

24160-State Controller - Special

			FY 2021-22	<u> </u>	Y 2022-23
Recommended Base Budget Requirements Receipts		\$ \$_	21,137,832 11,184,585		21,137,832 11,184,585
Net Appropriation from (Increase to) Fund Balance		\$	9,953,247	\$	9,953,247
FTE			18.546		18.546
Legislative Changes					
NC Flex FICA Reserve Fund Code: 2000					
118 Base Budget Correction	Requirements	\$	(1,739,037)R	\$	(1,739,037)R
Fund Code: 2000	Less: Receipts	\$	(1,739,037)R	\$_	(1,739,037)R
Eliminates mid-year increases included in the base budget for the Office of State Human Resources. Base budget increases for these purposes are not allowed by the State Budget Act (G.S. 143C-1-1(d)(1c)).	Net Change FTE	\$	-	\$	-
Total Legislative Changes					
	Requirements	\$	(1,739,037)	\$	(1,739,037)
	Less: Receipts	\$	(1,739,037)	\$	(1,739,037)
	Net Change	\$	-	\$	-
	FTE		-		-
Revised Budget					
Revised Requirements		\$	19,398,795	\$	19,398,795
Revised Receipts		\$	9,445,548	\$	9,445,548
Revised Net Appropriation from (Increase to) Fund Balance		\$	9,953,247	\$	9,953,247
Revised FTE			18.546		18.546
Fund Balance Availability Statement					
Estimated Beginning Fund Balance			9,203,761		(749,486)
Less: Net Appropriation from (Increase to) Fund Balance		\$	9,953,247	\$	9,953,247
Estimated Year-End Fund Balance		\$	(749,486)	\$	(10,702,733)

State Controller - Special F 57

Elections Budget Code 18025

Gener	al Fund Budge	t
	FY 2021-22	FY 2022-23
Base Budget		
Requirements	\$7,758,931	\$7,758,931
Receipts	\$102,000	\$102,000
Net Appropriation	\$7,656,931	\$7,656,931
Legislative Changes		
Requirements	\$5,309,884	\$435,661
Receipts	\$99,227	\$14,122
Net Appropriation	\$5,210,657	\$421,539
Revised Budget		
Requirements	\$13,068,815	\$8,194,592
Receipts	\$201,227	\$116,122
Net Appropriation	\$12,867,588	\$8,078,470
Gene	eral Fund FTE	
Base Budget	66.000	66.000
Legislative Changes	-	-
Revised Budget	66.000	66.000

Summary of General Fund Appropriations Fiscal Year 2021-22 2021 Legislative Session

Electi	ons									
Budge	et Code 18025		Base Budget		<u>Le</u>	<u>gislative Change</u>	<u>s</u>	<u> </u>	Revised Budget	
Fund				Net			Net			Net
Code	Fund Name	Requirements	Receipts	Appropriation	Requirements	Receipts	Appropriation	Requirements	Receipts	Appropriation
1100	Administration	1,580,256	102,000	1,478,256	-	-	-	1,580,256	102,000	1,478,256
1200	Campaign Reporting	2,222,663	-	2,222,663	-	=	-	2,222,663	-	2,222,663
1201	Ethics and Campaign Reform	95,139	-	95,139	-	=	-	95,139	-	95,139
1300	Voter Registration and Voting Systems	2,992,369	-	2,992,369	5,000,000	-	5,000,000	7,992,369	-	7,992,369
1400	Voter Information Verification Act (VIVA)	868,504	-	868,504	-	-	-	868,504	-	868,504
xxxx	State Fiscal Recovery Fund	-	-	-	99,227	99,227	-	99,227	99,227	
Reser	ve for Salaries and Benefits									
N/A	Unfunded Liability Solvency Reserve	-	-	-	-	-	-	-	-	
N/A	State Retirement Contributions	-	-	-	53,399	-	53,399	53,399	-	53,399
N/A	State Health Plan	-	-	-	45,738	-	45,738	45,738	-	45,738
N/A	Compensation Increase Reserve	-	-	-	142,686	-	142,686	142,686	-	142,686
Depar	rtmentwide									
N/A	Information Technology Rates	-	-	-	20,957	-	20,957	20,957	-	20,957
N/A	Base Budget Correction	-	-	-	(52,123)	-	(52,123)	(52,123)	-	(52,123)
Total		\$7,758,931	\$102,000	\$7,656,931	\$5,309,884	\$99,227	\$5,210,657	\$13,068,815	\$201,227	\$12,867,588

Summary of General Fund Appropriations Fiscal Year 2022-23 2021 Legislative Session

Electi	ons									
Budge	et Code 18025		Base Budget		Leg	gislative Change	<u>s</u>	E	Revised Budget	
Fund				Net			Net			Net
Code	Fund Name	Requirements	Receipts	Appropriation	Requirements	Receipts	Appropriation	Requirements	Receipts	Appropriation
1100	Administration	1,580,256	102,000	1,478,256	-	-	-	1,580,256	102,000	1,478,256
1200	Campaign Reporting	2,222,663	-	2,222,663	-	=	-	2,222,663	-	2,222,663
1201	Ethics and Campaign Reform	95,139	-	95,139	-	=	-	95,139	-	95,139
1300	Voter Registration and Voting Systems	2,992,369	-	2,992,369	-	=	-	2,992,369	-	2,992,369
1400	Voter Information Verification Act (VIVA)	868,504	-	868,504	-	=	-	868,504	-	868,504
xxxx	State Fiscal Recovery Fund	-	-	=	-	=	-	-	-	-
Reser	ve for Salaries and Benefits									
N/A	Unfunded Liability Solvency Reserve	-	-	-	14,122	14,122	-	14,122	14,122	-
N/A	State Retirement Contributions	-	-	-	96,647	=	96,647	96,647	-	96,647
N/A	State Health Plan	-	-	-	70,686	=	70,686	70,686	-	70,686
N/A	Compensation Increase Reserve	-	-	-	285,372	_	285,372	285,372	-	285,372
Depar	tmentwide									
N/A	Information Technology Rates	-	-	-	20,957	=	20,957	20,957	-	20,957
N/A	Base Budget Correction	-	-	-	(52,123)	-	(52,123)	(52,123)	-	(52,123)
Total		\$7,758,931	\$102,000	\$7,656,931	\$435,661	\$14,122	\$421,539	\$8,194,592	\$116,122	\$8,078,470

Summary of General Fund Total Requirements FTE Fiscal Year 2021-22 2021 Legislative Session

Election	ns				
Budget Code 18025		Base	Legislative	<u>Changes</u>	Revised
Fund Code	Fund Name	Total Requirements	Net Appropriation	Receipts	Total Requirements
1100	Administration	11.000	-	-	11.000
1200	Campaign Reporting	24.500	-	-	24.500
1201	Ethics and Campaign Reform	1.000	-	-	1.000
1300	Voter Registration and Voting Systems	23.500	-	-	23.500
1400	Voter Information Verification Act (VIVA)	6.000	-	-	6.000
XXXX	State Fiscal Recovery Fund	-	-	-	
Total F	TE .	66.000	-	-	66.000

Summary of General Fund Total Requirements FTE Fiscal Year 2022-23 2021 Legislative Session

Election	ns				
Budget Code 18025		Base	Legislative	<u>Changes</u>	Revised
Fund Code	Fund Name	Total Requirements	Net Appropriation	Receipts	Total Requirements
1100	Administration	11.000	-	-	11.000
1200	Campaign Reporting	24.500	-	-	24.500
1201	Ethics and Campaign Reform	1.000	-	-	1.000
1300	Voter Registration and Voting Systems	23.500	-	-	23.500
1400	Voter Information Verification Act (VIVA)	6.000	-	-	6.000
XXXX	State Fiscal Recovery Fund	-	-	-	
Total F	TE .	66.000	-	-	66.000

Conference Report on the Base, Capital and Expansion Budget

18025-Elections

Recommended Base Budget			FY 2021-22	FY	2022-23
Requirements		\$	7,758,931 \$		7,758,931
Less: Receipts		\$	102,000 \$		102,000
Net Appropriation		\$	7,656,931 \$		7,656,931
FTE			66.000		66.000
Legislative Changes					
Reserve for Salaries and Benefits					
119 Compensation Increase Reserve	Requirements	\$	142,686R	\$	285,372R
Provides funding for an across-the-board salary increase of	Less: Receipts	\$	-	\$	-
2.5% in FY 2021-22, and an additional across-the-board salary increase of 2.5% in FY 2022-23.	Net Appropriation	\$	142,686	\$	285,372
Increase of 2.3% III F1 2022-23.	FTE		-		-
120 State Retirement Contributions	Requirements	\$	25,155R	\$	55,605R
Increases the State's contribution for members of the	requirements	•	28,244NR	•	41,042NF
Teachers' and State Employees' Retirement System (TSERS)	Less: Receipts	\$	<u>-</u>	\$	-
supported by the General Fund to fund the actuarially determined contribution and retiree medical premiums, and to	Net Appropriation	\$	53,399	\$	96,647
provide one-time cost-of-living supplements to retirees of 2%	FTE		-		-
in FY 2021-22 and 3% in FY 2022-23.					
121 State Health Plan	Requirements	\$	45,738R	\$	70,686R
Provides additional funding to continue health benefit	Less: Receipts	\$	<u>-</u>	\$	-
coverage for enrolled active employees supported by the General Fund for the 2021-23 fiscal biennium.	Net Appropriation	\$	45,738	\$	70,686
Control in and for the 2021 20 hoods blefilliam.	FTE		-		-
122 Unfunded Liability Solvency Reserve	Requirements	\$	<u>-</u>	\$	14,122NF
Allocates funds from the Unfunded Liability Solvency Reserve	Less: Receipts	\$	-	\$	14,122NF
to pay additional contributions to the Teachers' and State	Net Appropriation	• • \$	-	\$	
Employees' Retirement System and Retiree Health Benefit Fund.	FTE		-		-
		_			
State Fiscal Recovery Fund Fund Code: xxxx	Requirements	\$	- \$		-
. • ••••• /	Less: Receipts	\$	- \$		-
	Net Appropriation	\$	- \$	5	<u>-</u>
	FTE		-		-
123 State Fiscal Recovery Fund - Premium Pay Bonuses	Requirements	\$	99,227NR	\$	-
Fund Code: xxxx	Less: Receipts	\$	99,227NR	\$	
Provides a \$1,000 bonus for full-time State employees and local education employees, regardless of funding source.	Net Appropriation	\$	<u>-</u>	\$	-
Also provides an additional \$500 bonus to employees in at least one of the following employee groups: 1) Employees with an annual salary of less than \$75,000, 2) Law enforcement officers, 3) Employees in the Department of Public Safety, Division of Adult Correction and Juvenile Justice, with job duties requiring frequent in-person contact,	FTE		-		-
or 4) Employees of the Department of Health and Human Services in a position at a 24-hour residential or treatment facility.					

Conference Report on the Base, Capital and Expansion Budget			FY 2021-22	FY 2022-23		
State Fiscal Recovery Fund Revised Budget	Requirements	\$	99,227	\$	-	
	Less: Receipts	\$	99,227	\$	<u>-</u>	
	Net Appropriation	\$	0	\$	-	
	FTE		-		-	
Departmentwide						
124 Information Technology Rates	Requirements	\$	20,957 R	\$	20,957R	
Adjusts funding based on the FY 2021-22 approved	Less: Receipts	\$	-	\$	-	
Department of Information Technology rates. This amount reflects the net impact of the change in subscription rates and the change in service delivery rates.	Net Appropriation FTE	\$	20,957	\$	20,957	
125 Base Budget Correction	Doguiromento	¢	(FO 400) F		(F2 422) D	
Eliminates an increase included in the base budget for	Requirements Less: Receipts	\$ \$	(52,123) R	\$ \$	(52,123)R	
utilities. Base budget increases for this purpose are not allowed in the State Budget Act (G.S. 143C-1-1(d)(1c)).	Net Appropriation	: -	(52,123)	\$	(52,123)	
Administration	Requirements	\$	1,580,256	\$	1,580,256	
Fund Code: 1100	Less: Receipts	\$	102,000	\$	102,000	
	Net Appropriation	\$	1,478,256	\$	1,478,256	
	FTE		11.000		11.000	
126 No direct change	Requirements	\$	-	\$	_	
	Less: Receipts	\$	<u>-</u>	\$	<u>-</u>	
	Net Appropriation	\$	_	\$	-	
	FTE		-		-	
Administration Revised Budget	Requirements	\$	1,580,256	\$	1,580,256	
	Less: Receipts	\$	102,000	\$	102,000	
	Net Appropriation	\$	1,478,256	\$	1,478,256	
	FTE		11.000		11.000	
Campaign Reporting	Requirements	\$	2,222,663	\$	2,222,663	
Fund Code: 1200	Less: Receipts	\$	-	\$		
	Net Appropriation	\$	2,222,663	\$	2,222,663	
	FTE		24.500		24.500	
127 No direct change	Requirements	\$	_	\$	-	
	Less: Receipts	\$	-	\$	-	
	Net Appropriation	\$		\$	=	
	FTE		-		-	
Campaign Reporting Revised Budget	Requirements	\$	2,222,663	\$	2,222,663	
	Less: Receipts	\$	-	\$	-	
	Net Appropriation	\$	2,222,663	\$	2,222,663	
	FTE		24.500		24.500	

Conference Report on the Base, Capital and Expansion Budget		FY 2021-22	<u>FY</u> :	2022-23
Voter Registration and Voting Systems Fund Code: 1300	Requirements \$ Less: Receipts \$,,	\$ \$	2,992,369
	Net Appropriation \$		\$	2,992,369
	FTE	23.500		23.500
128 Mobile Voting Support Fund Code: 1300	Requirements \$	* *		-
Provides funds for a mobile program to assist individuals who need photo identification in order to vote in person.	Less: Receipts \$ Net Appropriation \$		\$ \$	-
nesa pristo identification in order to rete in person.	FTE	-		-
Voter Registration and Voting Systems Revised	Requirements \$ Less: Receipts \$, ,	\$ \$	2,992,369
	Net Appropriation \$	7,992,369	\$	2,992,369
	FTE	23.500		23.500
Total Legislative Changes				
	Requirements \$ Less: Receipts \$		•	435,661 14,122
	Net Appropriation \$	•		421,539
	FTE	-		
	Recurring \$	182,413	\$	380,497
	Nonrecurring \$	5,028,244	\$	41,042
	Net Appropriation \$	5,210,657	\$	421,539
	FTE	-		-
Revised Budget		40.000.04=		0.404.500
Revised Requirements Revised Receipts	\$ \$			8,194,592 116,122
Revised Net Appropriation	\$	•		8,078,470
Revised FTE		66.000	*	66.000

28025-Elections - HAVA Fund

			FY 2021-22		FY 2022-23
Recommended Base Budget					
Requirements		\$	3,584,662		3,584,662
Receipts		\$ <u> </u>	,	\$_	30,000
Net Appropriation from (Increase to) Fund Balance		\$ <u> </u>	3,554,662	\$_	3,554,662
FTE			31.000		31.000
Legislative Changes					
Pre-2020 HAVA Funds Fund Code: 2400, 2401					
129 Base Budget Correction Fund Code: 2401	Requirements	\$	(3,584,662) R 3,227,000 NF		(3,584,662)R 1,103,580N
Eliminates recurring federal Help America Vote Act (HAVA)	Less: Receipts	\$	<u>-</u>	\$	<u>-</u>
funds included in the base budget and replaces those funds with the amount of estimated nonrecurring HAVA funds remaining from previous appropriations in S.L. 2018-5 and S.L. 2019-239. Base budget adjustments for this purpose are not allowed by the State Budget Act (G.S. 143C-1.1(d)(1c)).	Net Change FTE	\$	(357,662) -	\$	(2,481,082)
HAVA - 2020 Fund Code: 2420					
130 Elections Security Fund Code: 2420	Requirements Less: Receipts	\$ \$	2,800,000NF -	₹ \$	-
Provides the balance of the federal 2020 Election Security Grant funding remaining to enhance technology and continue improvements in elections cybersecurity.	Net Change FTE	\$	2,800,000	\$	-
131 Historical Data Project Fund Code: 2420	Requirements Less: Receipts	\$ \$	60,000 NF	₹ \$	- -
Provides funds for the conversion of historical voting data into a searchable database for easy access and use online.	Net Change FTE	\$	60,000	\$	-
Total Legislative Changes					
	Requirements Less: Receipts	\$ \$	2,502,338 -	\$ \$	(2,481,082)
	Net Change	\$	2,502,338	\$	(2,481,082)
	FTE		-		-
Revised Budget					
Revised Requirements		\$	6,087,000		1,103,580
Revised Receipts		<u>\$</u> \$	30,000		30,000
Revised Net Appropriation from (Increase to) Fund Balance Revised FTE		Þ	6,057,000 31.000	Þ	1,073,580 31.000
Fund Balance Availability Statement			E 044 746		(245 254)
Estimated Reginning Fund Ralance					
Estimated Beginning Fund Balance Less: Net Appropriation from (Increase to) Fund Balance		\$	5,841,746 6,057,000	\$	(215,254) 1,073,580

Elections - HAVA Fund F 66

General Assembly Budget Code 11000

General Fund Budget						
	FY 2021-22	FY 2022-23				
Base Budget						
Requirements	\$74,667,502	\$74,667,502				
Receipts	\$561,000	\$561,000				
Net Appropriation	\$74,106,502	\$74,106,502				
Legislative Changes						
Requirements	\$28,647,973	\$6,933,096				
Receipts	\$23,228,804	\$153,449				
Net Appropriation	\$5,419,169	\$6,779,647				
Revised Budget						
Requirements	\$103,315,475	\$81,600,598				
Receipts	\$23,789,804	\$714,449				
Net Appropriation	\$79,525,671	\$80,886,149				
Gen	eral Fund FTE					
Base Budget	540.350	540.350				
Legislative Changes	(19.000)	(19.000)				
Revised Budget	521.350	521.350				

Summary of General Fund Appropriations Fiscal Year 2021-22 2021 Legislative Session

Gener	al Assembly									
Budge	et Code 11000		Base Budget		<u>Le</u>	gislative Change	<u>s</u>	<u> </u>		
Fund				Net			Net			Net
Code	Fund Name	Requirements	Receipts	Appropriation	Requirements	Receipts	Appropriation	Requirements	Receipts	Appropriation
1110	Senate	12,967,652	-	12,967,652	1,220,011	-	1,220,011	14,187,663	-	14,187,663
1120	House of Representatives	19,795,167	-	19,795,167	1,220,011	-	1,220,011	21,015,178	-	21,015,178
1211	Administrative Division	12,003,684	6,000	11,997,684	265,000	-	265,000	12,268,684	6,000	12,262,684
1212	Bill Drafting Division	4,155,454	-	4,155,454	-	-	-	4,155,454	-	4,155,454
1213	Legislative Analysis Division	5,937,209	-	5,937,209	-	=	-	5,937,209	-	5,937,209
1214	Fiscal Research Division	5,327,519	-	5,327,519	-	=	-	5,327,519	-	5,327,519
1215	Building Maintenance	3,364,507	-	3,364,507	-	=	-	3,364,507	-	3,364,507
1216	Food Service	1,504,985	555,000	949,985	-	=	-	1,504,985	555,000	949,985
1217	Information Systems	7,029,825	-	7,029,825	2,335,154	-	2,335,154	9,364,979	-	9,364,979
1219	Program Evaluation Division	2,440,022	-	2,440,022	(2,440,022)	-	(2,440,022)	-	-	-
1900	Committees and Other Reserves	141,478	-	141,478	-	-	-	141,478	-	141,478
xxxx	State Fiscal Recovery Fund	-	-	=	23,228,804	23,228,804	-	23,228,804	23,228,804	
Reser	ve for Salaries and Benefits									
N/A	Compensation Increase Reserve	-	-	-	1,581,615	-	1,581,615	1,581,615	-	1,581,615
N/A	Unfunded Liability Solvency Reserve	-	-	-	-	-	-	-	-	-
N/A	State Retirement Contributions	-	-	-	543,273	-	543,273	543,273	-	543,273
N/A	State Health Plan	-	-	-	658,593	-	658,593	658,593	-	658,593
N/A	Legislative Retirement Contributions	-	-	-	26,788	-	26,788	26,788	-	26,788
Depar	tmentwide									
N/A	Information Technology Rates	-	-	-	8,746	-	8,746	8,746	-	8,746
Total		\$74,667,502	\$561,000	\$74,106,502	\$28,647,973	\$23,228,804	\$5,419,169	\$103,315,475	\$23,789,804	\$79,525,671

Summary of General Fund Appropriations Fiscal Year 2022-23 2021 Legislative Session

Genei	ral Assembly									
	et Code 11000		Base Budget		Lec	gislative Change	<u> </u>	<u> </u>	Revised Budget	
Fund Code		Requirements	Receipts	Net Appropriation	Requirements	Receipts	Net Appropriation	Requirements	Receipts	Net Appropriation
1110	Senate	12,967,652	-	12,967,652	1,220,011	-	1,220,011	14,187,663	-	14,187,663
1120	House of Representatives	19,795,167	-	19,795,167	1,220,011	-	1,220,011	21,015,178	-	21,015,178
1211	Administrative Division	12,003,684	6,000	11,997,684	278,000	-	278,000	12,281,684	6,000	12,275,684
1212	Bill Drafting Division	4,155,454	-	4,155,454	-	-	-	4,155,454	-	4,155,454
1213	Legislative Analysis Division	5,937,209	=	5,937,209	-	-	=	5,937,209	-	5,937,209
1214	Fiscal Research Division	5,327,519	-	5,327,519	-	-	-	5,327,519	-	5,327,519
1215	Building Maintenance	3,364,507	-	3,364,507	-	-	-	3,364,507	-	3,364,507
1216	Food Service	1,504,985	555,000	949,985	-	-	-	1,504,985	555,000	949,985
1217	Information Systems	7,029,825	-	7,029,825	1,440,424	-	1,440,424	8,470,249	-	8,470,249
1219	Program Evaluation Division	2,440,022	-	2,440,022	(2,440,022)	-	(2,440,022)	-	-	-
1900	Committees and Other Reserves	141,478	-	141,478	-	-	-	141,478	-	141,478
XXXX	State Fiscal Recovery Fund	-	-	-	-	-	-	-	-	-
Reser	ve for Salaries and Benefits									
N/A	Compensation Increase Reserve	-	-	-	3,163,231	-	3,163,231	3,163,231	-	3,163,231
N/A	Unfunded Liability Solvency Reserve	-	-	-	153,449	153,449	-	153,449	153,449	-
N/A	State Retirement Contributions	-	-	-	983,279	-	983,279	983,279	-	983,279
N/A	State Health Plan	-	=	=	1,017,825	-	1,017,825	1,017,825	-	1,017,825
N/A	Legislative Retirement Contributions	-	-	-	(111,858)	-	(111,858)	(111,858)	-	(111,858)
Depar	rtmentwide									
N/A	Information Technology Rates	-	-	-	8,746	-	8,746	8,746	-	8,746
Total		\$74,667,502	\$561,000	\$74,106,502	\$6,933,096	\$153,449	\$6,779,647	\$81,600,598	\$714,449	\$80,886,149

Summary of General Fund Total Requirements FTE Fiscal Year 2021-22 2021 Legislative Session

Genera	l Assembly				
Budget Code 11000		Base	Legislative	Changes	Revised
Fund Code	Fund Name	Total Requirements	Net Appropriation	Receipts	Total Requirements
1110	Senate	79.000	-	-	79.000
1120	House of Representatives	161.100	-	-	161.100
1211	Administrative Division	66.000	-	-	66.000
1212	Bill Drafting Division	35.000	-	-	35.000
1213	Legislative Analysis Division	48.000	-	-	48.000
1214	Fiscal Research Division	40.000	-	-	40.000
1215	Building Maintenance	29.000	-	-	29.000
1216	Food Service	20.250	-	-	20.250
1217	Information Systems	43.000	-	-	43.000
1219	Program Evaluation Division	19.000	(19.000)	-	
1900	Committees and Other Reserves	-	-	-	
XXXX	State Fiscal Recovery Fund	-	-	-	
Total F	TE	540.350	(19.000)	-	521.350

Summary of General Fund Total Requirements FTE Fiscal Year 2022-23 2021 Legislative Session

Genera	l Assembly				
Budget	Code 11000	<u>Base</u>	Legislative	Changes	Revised
Fund Code	Fund Name	Total Requirements	Net Appropriation	Receipts	Total Requirements
1110	Senate	79.000	-	-	79.000
1120	House of Representatives	161.100	-	-	161.100
1211	Administrative Division	66.000	-	-	66.000
1212	Bill Drafting Division	35.000	-	-	35.000
1213	Legislative Analysis Division	48.000	-	-	48.000
1214	Fiscal Research Division	40.000	-	-	40.000
1215	Building Maintenance	29.000	-	-	29.000
1216	Food Service	20.250	-	-	20.250
1217	Information Systems	43.000	-	-	43.000
1219	Program Evaluation Division	19.000	(19.000)	-	
1900	Committees and Other Reserves	-	-	-	
XXXX	State Fiscal Recovery Fund	-	-	-	
Total F	TE	540.350	(19.000)	-	521.350

11000-General Assembly

Recommended Base Budget			FY 2021-22	<u>F</u>	Y 2022-23
Requirements	\$	6	74,667,502 \$		74,667,502
Less: Receipts	\$	6	561,000 \$		561,000
Net Appropriation	\$; –	74,106,502 \$		74,106,502
FTE			540.350		540.350
Legislative Changes					
Reserve for Salaries and Benefits					
132 Compensation Increase Reserve	Requirements	\$	1,581,615R	\$	3,163,231R
Provides funding for an across-the-board salary increase of	•	\$	-	\$	-
2.5% in FY 2021-22, and an additional across-the-board salary increase of 2.5% in FY 2022-23.	Net Appropriation S	\$	1,581,615 -	\$	3,163,231
133 State Retirement Contributions	Requirements	\$	255,922R	\$	565,722R
Increases the State's contribution for members of the Teachers' and State Employees' Retirement System (TSERS)			287,351 NR		417,557NF
supported by the General Fund to fund the actuarially		\$ _		<u>\$</u> _	-
determined contribution and retiree medical premiums, and to provide one-time cost-of-living supplements to retirees of 2% in FY 2021-22 and 3% in FY 2022-23.	Net Appropriation FTE	Þ	543,273 -	\$	983,279 -
134 Legislative Retirement Contributions	Requirements	\$	(19,548)R	\$	(192,222)R
Adjusts the State's contribution for members of the Legislative	roquiomonio	•	46,336NR	•	80,364NF
Retirement System (LRS) supported by the General Fund to fund the actuarially determined contribution and retiree	Less: Receipts	\$_		\$_	<u>-</u>
medical premiums, and to provide one-time cost-of-living supplements to retirees of 2% in FY 2021-22 and 3% in FY 2022-23.	Net Appropriation S	\$	26,788 -	\$	(111,858) -
135 State Health Plan	Requirements	\$	658,593R	\$	1,017,825R
Provides additional funding to continue health benefit		Ψ \$	-	\$	1,017,025K
coverage for enrolled active employees supported by the General Fund for the 2021-23 fiscal biennium.	Net Appropriation	\$ *	658,593	\$	1,017,825
	FTE		-		-
136 Unfunded Liability Solvency Reserve	Requirements	\$	-	\$	153,449NF
Allocates funds from the Unfunded Liability Solvency Reserve to pay additional contributions to the Teachers' and State	Less: Receipts	\$ <u>_</u>	_	\$_	153,449NF
Employees' Retirement System and Retiree Health Benefit	Net Appropriation	\$	-	\$	-
Fund.	FTE		-		-
State Fiscal Recovery Fund	Requirements	\$	- \$		
Fund Code: xxxx	•	\$	- \$		<u> </u>
	Net Appropriation	\$	- \$		=
	FTE		-		-

Conference Report on the Base, Capital and Expansion Budget			FY 2021-22	<u>FY</u>	<u> 2022-23</u>
137 State Fiscal Recovery Fund - Premium Pay Bonuses	Requirements	\$	1,428,804NI	R \$	-
Fund Code: xxxx Provides a \$1,000 bonus for full-time State employees and	Less: Receipts		1,428,804 NI	R \$_	<u>-</u>
local education employees, regardless of funding source. Also provides an additional \$500 bonus to employees in at least one of the following employee groups: 1) Employees with an annual salary of less than \$75,000, 2) Law enforcement officers, 3) Employees in the Department of Public Safety, Division of Adult Correction and Juvenile Justice, with job duties requiring frequent in-person contact, or 4) Employees of the Department of Health and Human Services in a position at a 24-hour residential or treatment facility.	Net Appropriation FTE	\$	-	\$	-
138 Pandemic Recovery and Mitigation	Requirements	\$	21,800,000 Ni	R \$	_
Fund Code: xxxx	Less: Receipts	\$	21,800,000Ni		-
Provides funds to address the impact of the COVID-19 pandemic on the operations of the legislature.	Net Appropriation	\$	-	\$	-
partial file operations of the logislature.	FTE		-		-
State Fiscal Recovery Fund Revised Budget	Requirements	\$	23,228,804	\$	-
	Less: Receipts	\$	23,228,804	\$	
	Net Appropriation	\$	0	\$	-
	FTE		-		-
Departmentwide					
139 Information Technology Rates	Requirements	\$	8,746R	\$	8,746R
Adjusts funding based on the FY 2021-22 approved	Less: Receipts	\$	-	\$	-
Department of Information Technology rates. This amount reflects the net impact of the change in subscription rates and the change in service delivery rates.	Net Appropriation FTE	\$	8,746 -	\$	8,746 -
House and Senate	Requirements	\$	32,762,819	\$	32,762,819
Fund Code: 1110, 1120	Less: Receipts	\$	-	\$	
	Net Appropriation	\$	32,762,819	\$	32,762,819
	FTE		240.100		240.100
140 Senate Operating Funds Fund Code: 1110	Requirements	\$	1,220,011R	\$	1,220,011R
Provides funds for additional operating costs.	Less: Receipts	\$_	_	\$_	<u>-</u>
Trovides failed for additional operating costs.	Net Appropriation FTE	\$	1,220,011 -	\$	1,220,011 -
141 House of Representatives Operating Funds Fund Code: 1120	Requirements	\$	1,220,011R	\$	1,220,011R
Provides funds for additional operating costs.	Less: Receipts	\$_	4 000 044	\$_	4 000 044
	Net Appropriation FTE	Ψ	1,220,011 -	\$	1,220,011 -
House and Senate Revised Budget	Requirements	\$	35,202,841	\$	35,202,841
	Less: Receipts	\$	-	\$	
	Net Appropriation	\$	35,202,841	\$	35,202,841
	FTE		240.100		240.100

Conference Report on the Base, Capital and Expansion Budget		FY 2021-22	<u>FY</u>	2022-23
Administrative Division Fund Code: 1211	•	12,003,684 6,000	\$ \$	12,003,684 6,000
	Net Appropriation	\$ 11,997,684	\$	11,997,684
	FTE	66.000		66.000
142 Council of State Government Annual Dues Fund Code: 1211	•	\$ 265,000 \$ -	R \$	278,000R -
Provides funds for the State's membership in the Council of State Governments.	Net Appropriation S FTE	265,000	\$	278,000
Administrative Division Revised Budget		12,268,684	\$	12,281,684
		\$ 6,000	\$	6,000
	Net Appropriation	\$ 12,262,684	\$	12,275,684
	FTE	66.000		66.000
Central Support Divisions	•	\$ 26,395,014	\$	26,395,014
Fund Code: 1212, 1213, 1214, 1216, 1217, 1219	Less: Receipts	\$ 555,000	\$	555,000
	Net Appropriation	\$ 25,840,014	\$	25,840,014
	FTE	205.250		205.250
143 Cardinal System Fund Code: 1217	•	\$ - \$ -	\$ \$	204,900R
Provides additional funds for the operating costs for Cardinal, the new human resources/payroll system.	Net Appropriation S	-	\$	204,900
144 Technical Budget Adjustment Fund Code: 1219	•	\$ (2,440,022) \$ -	R \$	(2,440,022)R
Adjusts the budget to reflect the transfer of funds to support the operations of the House and Senate.	Net Appropriation S	(2,440,022) (19.000)	\$	(2,440,022) (19.000)
145 Information Technology Infrastructure Needs Fund Code: 1217	•	2,335,154	NR \$ \$	1,235,524NF -
Provides funds for audio system upgrades, monitors for committee rooms, and various other information technology needs.	Net Appropriation	2,335,154	\$	1,235,524
Central Support Divisions Revised Budget	Requirements	\$ 26,290,146	\$	25,395,416
	Less: Receipts	555,000	\$	555,000
	Net Appropriation	\$ 25,735,146	\$	24,840,416
	FTE	186.250		186.250
Building Maintenance Fund Code: 1215	•	\$ 3,364,507 \$ -	\$ \$	3,364,507
	Net Appropriation		\$	3,364,507
	FTE	29.000		29.000
146 No direct change		\$	\$ \$_ \$	- - - -

Conference Report on the Base, Capital and Expansion Budget		FY 2021-22	FY	2022-23
Building Maintenance Revised Budget	Requirements \$	3,364,507	\$	3,364,507
	Less: Receipts \$	-	\$	_
	Net Appropriation \$	3,364,507	\$	3,364,507
	FTE	29.000		29.000
Committees and Other Reserves	Requirements \$	141,478	\$	141,478
Fund Code: 1900	Less: Receipts \$	-	\$	-
	Net Appropriation \$	141,478	\$	141,478
	FTE	-		-
147 No direct change	Requirements \$; -	\$	-
	Less: Receipts	-	\$	-
	Net Appropriation \$	-	\$	-
	FTE	-		-
Committees and Other Reserves Revised Budget	Requirements \$	141,478	\$	141,478
	Less: Receipts \$	· ·	\$	-
	Net Appropriation \$	141,478	\$	141,478
	FTE	-		-
Total Legislative Changes				
	Requirements	, ,		6,933,096
	Less: Receipts \$	23,228,804	\$	153,449
	Net Appropriation \$	5,419,169	\$	6,779,647
	FTE	(19.000)		(19.000)
	Recurring \$	2,750,328	\$	5,046,202
	Nonrecurring \$	2,668,841	\$	1,733,445
	Net Appropriation \$	5,419,169	\$	6,779,647
	FTE	(19.000)		(19.000)
Revised Budget				
Revised Requirements	9			81,600,598
Revised Receipts	\$			714,449
Revised Net Appropriation	\$	-,-	\$	80,886,149
Revised FTE		521.350		521.350

Governor Budget Code 13000

Gener	al Fund Budge	t
	FY 2021-22	FY 2022-23
Base Budget		
Requirements	\$6,615,513	\$6,615,513
Receipts	\$898,760	\$898,760
Net Appropriation	\$5,716,753	\$5,716,753
Legislative Changes		
Requirements	\$52,096	\$148,590
Receipts	\$78,180	\$11,128
Net Appropriation	(\$26,084)	\$137,462
Revised Budget		
Requirements	\$6,667,609	\$6,764,103
Receipts	\$976,940	\$909,888
Net Appropriation	\$5,690,669	\$5,854,215
Gen	eral Fund FTE	
Base Budget	52.000	52.000
Legislative Changes	-	
Revised Budget	52.000	52.000

Summary of General Fund Appropriations Fiscal Year 2021-22 2021 Legislative Session

Gove	rnor									
Budge	et Code 13000		Base Budget		<u>Le</u>	gislative Change	<u>s</u>		Revised Budget	
Fund				Net			Net			Net
Code	Fund Name	Requirements	Receipts	Appropriation	Requirements	Receipts	Appropriation	Requirements	Receipts	Appropriation
1110	Administration	6,003,641	891,760	5,111,881	=	=	-	6,003,641	891,760	5,111,881
1631	Raleigh Executive Residence	586,263	=	586,263	(75,915)	-	(75,915)	510,348	=	510,348
1632	Western Executive Residence	25,609	7,000	18,609	-	-	-	25,609	7,000	18,609
XXXX	State Fiscal Recovery Fund	-	=	-	78,180	78,180	-	78,180	78,180	-
Reser	ve for Salaries and Benefits									
N/A	Unfunded Liability Solvency Reserve	-	-	-	-	-	-	-	-	-
N/A	State Retirement Contributions	-	-	-	42,079	-	42,079	42,079	-	42,079
N/A	State Health Plan	-	-	-	31,213	-	31,213	31,213	-	31,213
N/A	Compensation Increase Reserve	-	-	-	112,439	-	112,439	112,439	-	112,439
Depar	rtmentwide									
N/A	Information Technology Rates	-	-	-	4,044	-	4,044	4,044	-	4,044
N/A	Base Budget Correction	-	-	-	(19,643)	-	(19,643)	(19,643)	-	(19,643)
N/A	Base Budget Correction	-	-	-	(120,301)	-	(120,301)	(120,301)	-	(120,301)
Total		\$6,615,513	\$898,760	\$5,716,753	\$52,096	\$78,180	(\$26,084)	\$6,667,609	\$976,940	\$5,690,669

Summary of General Fund Appropriations Fiscal Year 2022-23 2021 Legislative Session

Gove	rnor									
Budg	et Code 13000		Base Budget		<u>Le</u>	gislative Change	<u>s</u>		Revised Budget	
Fund Code		Requirements	Receipts	Net Appropriation	Requirements	Receipts	Net Appropriation	Requirements	Receipts	Net Appropriation
1110	Administration	6,003,641	891,760	5,111,881	-	-	-	6,003,641	891,760	5,111,881
1631	Raleigh Executive Residence	586,263	-	586,263	(75,915)	-	(75,915)	510,348	-	510,348
1632	Western Executive Residence	25,609	7,000	18,609	-	-	-	25,609	7,000	18,609
xxxx	State Fiscal Recovery Fund	-	-	-	-	-	-	-	-	-
Reser	ve for Salaries and Benefits									
N/A	Unfunded Liability Solvency Reserve	-	-	-	11,128	11,128	-	11,128	11,128	-
N/A	State Retirement Contributions	-	-	-	76,160	-	76,160	76,160	-	76,160
N/A	State Health Plan	-	-	-	48,238	-	48,238	48,238	-	48,238
N/A	Compensation Increase Reserve	-	-	-	224,879	-	224,879	224,879	-	224,879
Depai	rtmentwide									
N/A	Information Technology Rates	-	-	-	4,044	-	4,044	4,044	-	4,044
N/A	Base Budget Correction	-	-	-	(19,643)	-	(19,643)	(19,643)	-	(19,643)
N/A	Base Budget Correction	-	-	-	(120,301)	-	(120,301)	(120,301)	-	(120,301)
Total		\$6,615,513	\$898,760	\$5,716,753	\$148,590	\$11,128	\$137,462	\$6,764,103	\$909,888	\$5,854,215

Summary of General Fund Total Requirements FTE Fiscal Year 2021-22 2021 Legislative Session

Govern	or				
Budget Code 13000		Base	Legislative	Revised	
Fund Code	Fund Name	Total Requirements	Net Appropriation	Receipts	Total Requirements
1110	Administration	50.000	-	-	50.000
1631	Raleigh Executive Residence	2.000	-	-	2.000
1632	Western Executive Residence	-	-	-	-
XXXX	State Fiscal Recovery Fund	-	-	-	-
Total F	TE	52.000	-	-	52.000

Summary of General Fund Total Requirements FTE Fiscal Year 2022-23 2021 Legislative Session

Govern	Governor										
Budget Code 13000		<u>Base</u>		Legislative Changes							
Fund Code	Fund Name	Total Requirements	Net Appropriation	Receipts	Total Requirements						
1110	Administration	50.000	-		- 50.000						
1631	Raleigh Executive Residence	2.000	-		- 2.000						
1632	Western Executive Residence	-	-								
XXXX	State Fiscal Recovery Fund	-	-		-						
Total F	TE	52.000	-		- 52.000						

Conference Report on the Base, Capital and Expansion Budget

13000-Governor

Recommended Base Budget		FY 202	<u>1-22</u>	FY 20	<u>)22-23</u>
Requirements	\$	6,	615,513 \$		6,615,513
Less: Receipts	\$	i	898,760 \$		898,760
Net Appropriation	\$	5,	716,753 \$		5,716,753
FTE			52.000		52.000
Legislative Changes					
Reserve for Salaries and Benefits					
148 Compensation Increase Reserve	Requirements	\$ 1	12,439R	\$	224,879R
Provides funding for an across-the-board salary increase of	•	\$	-	\$	
2.5% in FY 2021-22, and an additional across-the-board salary increase of 2.5% in FY 2022-23.	Net Appropriation	\$ 1	12,439	\$	224,879
IlicitedSe 01 2:5% III F1 2022-23.	FTE		-		-
149 State Retirement Contributions	Requirements	\$	19,822R	\$	43,818R
Increases the State's contribution for members of the	Requirements		22,257NR	•	32,342N
Teachers' and State Employees' Retirement System (TSERS)	Less: Receipts	\$	-	\$	-
supported by the General Fund to fund the actuarially determined contribution and retiree medical premiums, and to	Net Appropriation	\$	42,079	\$	76,160
provide one-time cost-of-living supplements to retirees of 2%	FTE		-		-
in FY 2021-22 and 3% in FY 2022-23.					
150 State Health Plan	Requirements	\$	31,213R	\$	48,238R
Provides additional funding to continue health benefit		\$	-	\$	-
coverage for enrolled active employees supported by the General Fund for the 2021-23 fiscal biennium.	Net Appropriation	\$	31,213	\$	48,238
General Fund for the 2021-23 listal plennium.	FTE		-		-
151 Unfunded Liability Solvency Reserve	Requirements	\$		\$	11,128N
Allocates funds from the Unfunded Liability Solvency Reserve	•	\$ \$	-	Ψ \$	11,126N
to pay additional contributions to the Teachers' and State	Net Appropriation	`		<u>*</u> —	- 11,120
Employees' Retirement System and Retiree Health Benefit Fund.	FTE		-	•	-
State Fiscal Recovery Fund	Requirements	\$	- \$		-
Fund Code: xxxx	Less: Receipts	\$	- \$		
	Net Appropriation	\$	- \$		-
	FTE		-		-
152 State Fiscal Recovery Fund - Premium Pay Bonuses	Requirements	\$	78,180NR	\$	_
Fund Code: xxxx	•	\$	78,180NR		_
Provides a \$1,000 bonus for full-time State employees and local education employees, regardless of funding source.	Net Appropriation	\$		\$	-
Also provides an additional \$500 bonus to employees in at	FTE		-		-
least one of the following employee groups: 1) Employees					
with an annual salary of less than \$75,000, 2) Law enforcement officers, 3) Employees in the Department of					
Public Safety, Division of Adult Correction and Juvenile					
Justice, with job duties requiring frequent in-person contact,					
or 4) Employees of the Department of Health and Human Services in a position at a 24-hour residential or treatment					
facility.					

Conference Report on the Base, Capital and Expansion Budget		FY	2021-22	FY 2022-23		
State Fiscal Recovery Fund Revised Budget	Requirements	\$	78,180	\$	-	
	Less: Receipts	\$	78,180	\$	<u>-</u>	
	Net Appropriation	\$	0	\$	-	
	FTE		-		-	
Departmentwide						
153 Information Technology Rates	Requirements	\$	4,044R	\$	4,044F	
Adjusts funding based on the FY 2021-22 approved		\$	_	\$	_	
Department of Information Technology rates. This amount reflects the net impact of the change in subscription rates and the change in service delivery rates.	Net Appropriation S FTE	\$	4,044	\$	4,044 -	
154 Base Budget Correction	Requirements	\$	(19,643)R	\$	(19,643)F	
Eliminates an increase included in the base budget for cable		φ \$	(19,043)R	. Ψ \$	(19,043)	
and utilities. Base budget increases for these purposes are not allowed by the State Budget Act (G.S. 143C-1-1(d)(1c)).	Net Appropriation	`	(19,643)	\$	(19,643)	
155 Base Budget Correction	Requirements	\$	(120,301)R	\$	(120,301)F	
Eliminates an increase included in the base budget for a	•	\$	-	\$	-	
transfer to the Department of Public Safety for the Governor's security detail. Base budget increases for this purpose are not	Net Appropriation	\$	(120,301)	\$	(120,301)	
allowed by the State Budget Act (G.S. 143C-1-1(d)(1c)).	FTE		-		-	
Administration	Requirements	\$	6,003,641	\$	6,003,641	
Fund Code: 1110	Less: Receipts	\$	891,760	\$	891,760	
	Net Appropriation	\$	5,111,881	\$	5,111,881	
	FTE		50.000		50.000	
156 Personal Services Reduction	Requirements	\$	(70,333)R	\$	(70,333)F	
Fund Code: 1110	Less: Receipts	\$		\$_		
Reduces personal services funds for a vacant position (to be identified by the office) in the amount commensurate to fund	Net Appropriation	\$	(70,333)	\$	(70,333)	
the new Constituent Services position.	FTE		(1.000)		(1.000)	
157 Constituent Services Position	Requirements	\$	70,333R	\$	70,333F	
Fund Code: 1110		\$	-	\$	-	
Provides funds for a Constituent Services position and operating costs to address constituent requests. The position	Net Appropriation	\$	70,333	\$	70,333	
is funded from a vacant position elimination within the office.	FTE		1.000		1.000	
Administration Revised Budget	Requirements	\$	6,003,641	\$	6,003,641	
	Less: Receipts	\$	891,760	\$	891,760	
	Net Appropriation	\$	5,111,881	\$	5,111,881	
	FTE		50.000		50.000	
Executive Residences	Requirements	\$	611,872	\$	611,872	
Fund Code: 1631, 1632	Less: Receipts	\$	7,000	\$	7,000	
	Net Appropriation	\$	604,872	\$	604,872	
	FTE		2.000		2.000	
158 Base Budget Adjustment Fund Code: 1631	Requirements	\$	(75,915)R	\$	(75,915)F	
	Less: Receipts	\$	_	\$_	-	
Removes a transfer to the Department of Public Safety for the Governor's security detail.	Net Appropriation	\$	(75,915)	\$	(75,915)	
,	FTE		-		-	

Conference Report on the Base, Capital and Expansion Budget			FY 2021-22	FY 2022-23
Executive Residences Revised Budget	Requirements	\$	535,957	\$ 535,957
	Less: Receipts	\$	7,000	\$ 7,000
	Net Appropriatio	n \$	528,957	\$ 528,957
	FTE		2.000	2.000
Total Legislative Changes				
	Requirements	\$	52,096	\$ 148,590
	Less: Receipts	\$	78,180	\$ 11,128
	Net Appropriatio	n \$	(26,084)	\$ 137,462
	FTE		-	-
	Recurring	\$	(48,341)	\$ 105,120
	Nonrecurring	\$	22,257	\$ 32,342
	Net Appropriatio	n \$	(26,084)	\$ 137,462
	FTE		-	-
Revised Budget				_
Revised Requirements		\$	6,667,609	\$ 6,764,103
Revised Receipts		\$	976,940	\$ 909,888
Revised Net Appropriation		\$	5,690,669	\$ 5,854,215
Revised FTE			52.000	52.000

Housing Finance Agency Budget Code 13010

	EV 2024-22	EV 2022 22
	<u>FY 2021-22</u>	FY 2022-23
Base Budget		
Requirements	\$10,660,000	\$10,660,000
Receipts	-	-
Net Appropriation	\$10,660,000	\$10,660,000
Legislative Changes		
Requirements	\$180,000,000	-
Receipts	\$180,000,000	-
Net Appropriation	-	-
Revised Budget		
Requirements	\$190,660,000	\$10,660,000
Receipts	\$180,000,000	-
Net Appropriation	\$10,660,000	\$10,660,000
Gen	eral Fund FTE	
Base Budget	-	-
Legislative Changes	_	-

Housing Finance Agency F 84

Revised Budget

Summary of General Fund Appropriations Fiscal Year 2021-22 2021 Legislative Session

Housi	ousing Finance Agency									
Budge	et Code 13010		Base Budget	Base Budget Legi		egislative Changes		Revised Budget		
Fund				Net			Net			Net
Code	Fund Name	Requirements	Receipts	Appropriation	Requirements	Receipts	Appropriation	Requirements	Receipts	Appropriation
1100	Housing Finance Agency - Appropriations	10,660,000	-	10,660,000	10,000,000	10,000,000	-	20,660,000	10,000,000	10,660,000
XXXX	State Fiscal Recovery Fund	-	-	-	170,000,000	170,000,000	-	170,000,000	170,000,000	-
	·		·						_	
Total		\$10,660,000	-	\$10,660,000	\$180,000,000	\$180,000,000	-	\$190,660,000	\$180,000,000	\$10,660,000

Summary of General Fund Appropriations Fiscal Year 2022-23 2021 Legislative Session

Housi	lousing Finance Agency										
Budget Code 13010		Base Budget			Legislative Changes			Revised Budget			
Fund				Net			Net			Net	
Code	Fund Name	Requirements	Receipts	Appropriation	Requirements	Receipts	Appropriation	Requirements	Receipts	Appropriation	
1100	Housing Finance Agency - Appropriations	10,660,000	-	10,660,000	-	-	-	10,660,000	-	10,660,000	
XXXX	State Fiscal Recovery Fund	-	-	-	-	-	-	-	-	-	
Total		\$10,660,000	-	\$10,660,000	-	-	-	\$10,660,000	-	\$10,660,000	

Summary of General Fund Total Requirements FTE Fiscal Year 2021-22 2021 Legislative Session

Housin	lousing Finance Agency										
Budget Code 13010		Base	Legislative	Revised							
Fund Code	Fund Name	Total Requirements	Net Appropriation	Receipts	Total Requirements						
1100	Housing Finance Agency - Appropriations	-	-	-	-						
xxxx	State Fiscal Recovery Fund	-	-	-	-						
Total F	ΓE	-	-	-	-						

Summary of General Fund Total Requirements FTE Fiscal Year 2022-23 2021 Legislative Session

Housin	g Finance Agency				
Budget	et Code 13010 <u>Base</u> <u>Legislative Changes</u>				
Fund Code	Fund Name	Total Requirements	Net Appropriation	Receipts	Total Requirements
1100	Housing Finance Agency - Appropriations	-	-	-	-
xxxx	State Fiscal Recovery Fund	-	-	-	-
	·				
Total F	ΓE	-	-	-	-

Conference Report on the Base, Capital and Expansion Budget

13010-Housing Finance Agency

Recommended Base Budget			FY 2021-22	ļ	FY 2022-23
Requirements		\$	10,660,000 \$	5	10,660,000
Less: Receipts		\$	- \$	5	
Net Appropriation		\$	10,660,000	, –	10,660,000
FTE		_			
Legislative Changes					
State Fiscal Recovery Fund	Requirements	\$	-	\$	
Fund Code: xxxx	Less: Receipts	\$	-	\$	
	Net Appropriation	\$	-	\$	
	FTE		-		-
159 Workforce Housing Loan Program	Requirements	\$	170,000,000 NF	₹ \$	
Fund Code: xxxx	Less: Receipts	\$	170,000,000 NF	₹ \$	
Provides funds for the Workforce Housing Loan Program (WHLP) to assist with the development of multi-family	Net Appropriation	\$		\$	
affordable housing units across the State. The total budget for the WHLP is \$170 million in FY 2021-22.	FTE		-		
State Fiscal Recovery Fund Revised Budget	Requirements	\$	170,000,000	\$	
	Less: Receipts	\$	170,000,000	\$	
	Net Appropriation	\$	0	\$	
	FTE		•		
Housing Finance Agency - Appropriations	Requirements	\$	10,660,000	\$	10,660,000
Fund Code: 1100	Less: Receipts	\$	-	\$	
	Net Appropriation	\$	10,660,000	\$	10,660,000
	FTE		-		
160 Robeson County Multifamily Project	Requirements	\$	10,000,000 NF	₹ \$	
Fund Code: 1100	Less: Receipts	\$	10,000,000 NF		
Provides funds for a multifamily affordable housing project in Robeson County, which must meet elevation requirements for	Net Appropriation	\$		\$	
construction in a floodplain. The source of receipts is the State Emergency Response and Disaster Relief Program.	FTE		-		
Housing Finance Agency - Appropriations Revised	Requirements	\$	20,660,000	\$	10,660,000
Budget	Less: Receipts	\$	10,000,000	\$	
	Net Appropriation	\$	10,660,000	\$	10,660,000
	FTE				

Total Legislative Changes			
	Requirements \$	180,000,000	\$ -
	Less: Receipts \$	180,000,000	\$ -
	Net Appropriation \$	0	\$ -
	FTE	-	-
	Recurring \$	-	\$ -
	Nonrecurring \$	-	\$ -
	Net Appropriation \$	-	\$ -
	FTE	-	-
Revised Budget			_
Revised Requirements	\$	190,660,000	\$ 10,660,000
Revised Receipts	\$	180,000,000	\$ -
Revised Net Appropriation	\$	10,660,000	\$ 10,660,000
Revised FTE		-	-

23010-Housing Finance Agency - Special Fund

			FY 2021-22	<u> </u>	FY 2022-23
Recommended Base Budget		¢	38,324,515	¢	20 224 545
Requirements Receipts		\$ \$	55,145,976	э \$	38,324,515 55,145,976
Net Appropriation from (Increase to) Fund Balance		\$		* — \$	(16,821,461)
FTE		•	118.000	` <u> </u>	118.000
Legislative Changes					
Multiple Fund Code: 2100, 2101, 2200, 2225, 2227, 2228, 2500, 2550, 2600, 2950, 2985, 2990					
161 Technical Adjustment Fund Code: 2225	Requirements	\$	11,334R		11,334R
Adjusts the base budget to accurately reflect expenditures	Less: Receipts	\$_	17,844R	-	17,844R
and receipts for the National Housing Trust Fund.	Net Change FTE	\$	(6,510) -	\$	(6,510) -
162 Technical Adjustment	Requirements	\$	22,170R	\$	22,170R
Fund Code: 2227	Less: Receipts	\$_	22,170R	\$_	22,170R
Adjusts the base budget to accurately reflect expenditures and receipts for the 2018 Hurricane Florence Disaster Recovery Act.	Net Change FTE	\$	-	\$	-
163 Technical Adjustment	Requirements	\$	35,925R	\$	35,925R
Fund Code: 2228	Less: Receipts	\$	35,925R	\$	35,925R
Adjusts the base budget to accurately reflect expenditures	Net Change	\$	-	\$	-
and receipts for Integrated Supportive Housing Financing Services.	FTE		-		-
164 Technical Adjustment	Requirements	\$	4,627,406R	\$	4,627,406R
Fund Code: 2500	Less: Receipts	\$_	(7,926,594) _R	\$_	(7,926,594)R
Adjusts the base budget to accurately reflect expenditures and receipts for the Key Program.	Net Change FTE	\$	12,554,000 -	\$	12,554,000
165 Technical Adjustment	Requirements	\$	10,722,881R	\$	10,722,881R
Fund Code: 2550	Less: Receipts	\$	10,585,548R		10,585,548R
Adjusts the base budget to accurately reflect expenditures and receipts for the Community Living Rental Assistance.	Net Change FTE	\$	137,333	\$	137,333
166 Technical Adjustment	Requirements	\$	(90,496)R	\$	(90,496)R
Fund Code: 2600	Less: Receipts	\$	(88,596)R	\$	(88,596)R
Adjusts the base budget to accurately reflect expenditures	Net Change	\$	(1,900)	\$	(1,900)
and receipts for the National Foreclosure Mitigation Counseling Grant.	FTE		-		-
167 Technical Adjustment	Requirements	\$	208,927R	\$	208,927R
Fund Code: 2950	Less: Receipts	\$_	267,427R	\$_	267,427R
Adjusts the base budget to accurately reflect expenditures and receipts for the Home Protection Pilot.	Net Change FTE	\$	(58,500)	\$	(58,500)
168 Technical Adjustment	Requirements	\$	9,014R	\$	9,014R
Fund Code: 2990	Less: Receipts	\$	9,014R		9,014R
Adjusts the base budget to accurately reflect expenditures and receipts for the Attorney General Settlement.	Net Change FTE	\$		\$	- -

Total Legislative Changes			
	Requirements	\$ 15,547,161	\$ 15,547,161
	Less: Receipts	\$ 2,922,738	\$ 2,922,738
	Net Change	\$ 12,624,423	\$ 12,624,423
	FTE	-	-
Revised Budget			
Revised Requirements		\$ 53,871,676	\$ 53,871,676
Revised Receipts		\$ 58,068,714	\$ 58,068,714
Revised Net Appropriation from (Increase to) Fund Balance		\$ (4,197,038)	\$ (4,197,038)
Revised FTE		118.000	118.000
Fund Balance Availability Statement			
Estimated Beginning Fund Balance		36,181,845	40,378,883
Less: Net Appropriation from (Increase to) Fund Balance		\$ (4,197,038)	\$ (4,197,038)
Estimated Year-End Fund Balance		\$ 40,378,883	\$ 44,575,921

63011-Housing Finance Agency - Partnership

			FY 2021-22	<u>F</u>	Y 2022-23
Recommended Base Budget					
Requirements					27,700,000
Receipts		· –		_	30,842,000
Net Appropriation from (Increase to) Fund Balance	\$ 27,700,000 \$ 30,842,000 \$ \$ (3,142,000) \$ \$ (3,142,000) \$ \$ \$ \$ \$ \$ \$ \$ \$ \$ \$ \$ \$ \$ \$ \$ \$ \$ \$ \$ \$ \$ \$ \$ \$ \$ \$ \$ \$ \$ \$ \$ \$ \$ \$ \$ \$ \$ \$ \$ \$ \$ \$ \$ \$ \$ \$ \$ \$ \$ \$ \$ \$ \$ \$ \$ \$ \$ \$ \$ \$ \$ \$ \$ \$ \$ \$ \$ \$ \$ \$ \$ \$ \$ \$ \$ \$ \$ \$ \$ \$ \$ \$ \$ \$ \$ \$ \$ \$ \$ \$ \$ \$ \$ \$ \$ \$ \$ \$ \$ \$ \$ \$ \$ \$ \$ \$ \$ \$ \$ \$ \$ \$ \$ \$ \$ \$ \$ \$ \$ \$ \$ \$ \$ \$ \$ \$ \$ \$ \$ \$ \$ \$ \$ \$ \$ \$ \$ \$ \$ \$ \$ \$ \$ \$ \$ \$ \$ \$ \$ \$ \$ \$ \$ \$ \$ \$ \$ \$ \$ \$ \$ \$ \$ \$ \$ \$ \$ \$ \$ \$ \$ \$ \$ \$ \$ \$ \$ \$ \$ \$ \$ \$ \$ \$ \$ \$ \$ \$ \$ \$ \$ \$ \$ \$ \$ \$ \$ \$ \$ \$ \$ \$ \$ \$ \$ \$ \$ \$ \$ \$ \$ \$ \$ \$ \$ \$ \$ \$ \$ \$ \$ \$ \$ \$ \$ \$ \$ \$ \$ \$ \$ \$ \$ \$ \$ \$ \$ \$ \$ \$ \$ \$ \$ \$ \$ \$ \$ \$ \$ \$ \$ \$ \$ \$ \$ \$ \$ \$ \$ \$ \$ \$ \$ \$ \$ \$ \$ \$ \$ \$ \$ \$ \$ \$ \$ \$ \$ \$ \$ \$ \$ \$ \$ \$ \$ \$ \$ \$ \$ \$ \$ \$ \$ \$ \$ \$ \$ \$ \$ \$ \$ \$ \$ \$ \$ \$ \$ \$ \$ \$ \$ \$ \$ \$ \$ \$ \$ \$ \$ \$ \$ \$ \$ \$ \$ \$ \$ \$ \$ \$ \$ \$ \$	\$ <u> </u>	(3,142,000)		
FTE			-		-
Legislative Changes					
Community Living Housing Fund Fund Code: 6201					
169 Community Living Housing Fund	Requirements	\$	3,800,000R	\$	3,800,000
Fund Code: 6201	Less: Receipts	\$_	3,800,000R	\$	3,800,000
Budgets funds transferred from the Transitions to Community Living Fund under the Department of Health and Human Services pursuant to G.S. 122E-3.1.	ŭ	\$	-	\$	-
Housing Partnership Appropriation Fund Code: 6200					
Workforce Housing Loan Program Fund Code: 6202					
170 Workforce Housing Loan Program Fund Code: 6202					-
Budgets funds from the State Fiscal Recovery Fund for the Workforce Housing Loan Program (WHLP) to assist with the development of multi-family affordable housing units across the State. The total budget for the WHLP is \$170 million in FY 2021-22.	_	\$	- -	\$	-
Total Legislative Changes					
	Requirements	\$	173,800,000	\$	3,800,000
	Less: Receipts	\$	173,800,000	\$	3,800,000
	Net Change	\$	-	\$	-
	FTE		-		-
Revised Budget					
Revised Requirements		\$	201,500,000		31,500,000
Revised Receipts		\$	204,642,000		34,642,000
Revised Net Appropriation from (Increase to) Fund Balance Revised FTE		\$	(3,142,000)	\$	(3,142,000)
Fund Balance Availability Statement					
Estimated Beginning Fund Balance			100,110,580		103,252,580
Less: Net Appropriation from (Increase to) Fund Balance		\$	(3,142,000)	\$	(3,142,000)
Estimated Year-End Fund Balance		\$	103,252,580		106,394,580

Human Resources Budget Code 14111

Gener	al Fund Budge	t
	FY 2021-22	FY 2022-23
Base Budget		
Requirements	\$9,429,624	\$9,429,624
Receipts	\$100,888	\$100,888
Net Appropriation	\$9,328,736	\$9,328,736
Legislative Changes		
Requirements	\$128,437	\$477,419
Receipts	\$127,417	\$16,078
Net Appropriation	\$1,020	\$461,341
Revised Budget		
Requirements	\$9,558,061	\$9,907,043
Receipts	\$228,305	\$116,966
Net Appropriation	\$9,329,756	\$9,790,077
Gene	eral Fund FTE	
Base Budget	63.550	63.550
Legislative Changes	(1.000)	(1.000)
Revised Budget	62.550	62.550

Summary of General Fund Appropriations Fiscal Year 2021-22 2021 Legislative Session

Huma	n Resources									
Budge	et Code 14111		Base Budget		<u>Le</u>	gislative Change	<u>s</u>	Į.	Revised Budget	
Fund				Net			Net			Net
Code	Fund Name	Requirements	Receipts	Appropriation	Requirements	Receipts	Appropriation	Requirements	Receipts	Appropriation
1311	Office of State Human Resources	9,429,624	100,888	9,328,736	19,074	-	19,074	9,448,698	100,888	9,347,810
xxxx	State Fiscal Recovery Fund	-	-	-	127,417	127,417	-	127,417	127,417	-
Reser	ve for Salaries and Benefits									
N/A	Unfunded Liability Solvency Reserve	-	-	-	-	-	-	-	-	-
N/A	State Retirement Contributions	-	-	-	60,797	-	60,797	60,797	=	60,797
N/A	State Health Plan	-	-	-	43,313	-	43,313	43,313	-	43,313
N/A	Compensation Increase Reserve	-	-	-	162,456	-	162,456	162,456	-	162,456
Depar	rtmentwide									
N/A	Salary Adjustment	-	-	-	-	-	-	-	=	-
N/A	Base Budget Correction	-	-	-	(93,913)	-	(93,913)	(93,913)	-	(93,913)
N/A	Base Budget Correction	-	-	-	(190,707)	-	(190,707)	(190,707)	-	(190,707)
Total		\$9,429,624	\$100,888	\$9,328,736	\$128,437	\$127,417	\$1,020	\$9,558,061	\$228,305	\$9,329,756

Summary of General Fund Appropriations Fiscal Year 2022-23 2021 Legislative Session

Huma	n Resources									
Budg	et Code 14111		Base Budget	dget <u>Legislative Changes</u>			Revised Budget			
Fund Code		Requirements	Receipts	Net Appropriation	Requirements	Receipts	Net Appropriation	Requirements	Receipts	Net Appropriation
	Office of State Human Resources	9,429,624	100,888	9,328,736	19,074	-	19,074	9,448,698	100,888	9,347,810
xxxx	State Fiscal Recovery Fund	-	-	-	-	-	-	-	-	-
Reser	rve for Salaries and Benefits									
N/A	Unfunded Liability Solvency Reserve	-	-	-	16,078	16,078	-	16,078	16,078	-
N/A	State Retirement Contributions	-	-	-	110,037	-	110,037	110,037	-	110,037
N/A	State Health Plan	-	-	-	66,938	-	66,938	66,938	-	66,938
N/A	Compensation Increase Reserve	-	-	-	324,912	-	324,912	324,912	-	324,912
Depai	rtmentwide									
N/A	Salary Adjustment	-	-	-	225,000	-	225,000	225,000	-	225,000
N/A	Base Budget Correction	-	-	-	(93,913)	-	(93,913)	(93,913)	-	(93,913)
N/A	Base Budget Correction	-	-	-	(190,707)	-	(190,707)	(190,707)	-	(190,707)
Total		\$9,429,624	\$100,888	\$9,328,736	\$477,419	\$16,078	\$461,341	\$9,907,043	\$116,966	\$9,790,077

Summary of General Fund Total Requirements FTE Fiscal Year 2021-22 2021 Legislative Session

Human	Resources				
Budget	Code 14111	Base	Legislative	Changes	Revised
Fund Code	Fund Name	Total Requirements	Net Appropriation	Receipts	Total Requirements
1311	Office of State Human Resources	63.550	_	-	63.550
xxxx	State Fiscal Recovery Fund	-	-	-	-
Departi	nentwide				
N/A	Base Budget Correction	-	(1.000)	-	(1.000)
Total F	TE	63.550	(1.000)		62.550

Summary of General Fund Total Requirements FTE Fiscal Year 2022-23 2021 Legislative Session

Human	Resources				
Budget	Code 14111	Base	Legislative	Changes	Revised
Fund Code	Fund Name	Total Requirements	Net Appropriation	Receipts	Total Requirements
1311	Office of State Human Resources	63.550	_	-	63.550
xxxx	State Fiscal Recovery Fund	-	-	-	-
Departi	nentwide				
N/A	Base Budget Correction	-	(1.000)	-	(1.000)
Total F	TE	63.550	(1.000)		62.550

Conference Report on the Base, Capital and Expansion Budget

14111-Human Resources

Recommended Base Budget			FY 2021-22	<u>FY</u>	2022-23
Requirements		\$	9,429,624 \$		9,429,624
Less: Receipts		\$	100,888 \$		100,888
Net Appropriation		\$	9,328,736 \$		9,328,736
FTE			63.550		63.550
Legislative Changes					
Reserve for Salaries and Benefits					
171 Compensation Increase Reserve	Requirements	\$	162,456R	\$	324,912R
Provides funding for an across-the-board salary increase of	Less: Receipts	\$	-	\$	-
2.5% in FY 2021-22, and an additional across-the-board salary increase of 2.5% in FY 2022-23.	Net Appropriation	\$	162,456	\$	324,912
Increase of 2.3% III F1 2022-23.	FTE		-		-
172 State Retirement Contributions	Requirements	\$	28,640R	\$	63,309R
Increases the State's contribution for members of the	requirements	•	32,157NR	•	46,728NI
Teachers' and State Employees' Retirement System (TSERS)	Less: Receipts	\$	-	\$	-
supported by the General Fund to fund the actuarially determined contribution and retiree medical premiums, and to	Net Appropriation	\$	60,797	\$	110,037
provide one-time cost-of-living supplements to retirees of 2%	FTE		-		-
in FY 2021-22 and 3% in FY 2022-23.					
173 State Health Plan	Requirements	\$	43,313R	\$	66,938R
Provides additional funding to continue health benefit	Less: Receipts	\$	•	\$	-
coverage for enrolled active employees supported by the General Fund for the 2021-23 fiscal biennium.	Net Appropriation	\$	43,313	\$	66,938
General Fund for the 2021-23 listal plennium.	FTE		-		-
174 Unfunded Liability Solvency Reserve	Requirements	\$	_	\$	16,078NI
Allocates funds from the Unfunded Liability Solvency Reserve	Less: Receipts	\$		\$	16,078NI
to pay additional contributions to the Teachers' and State	Net Appropriation	\$_		<u>*</u> —	<u></u>
Employees' Retirement System and Retiree Health Benefit Fund.	FTE		-		-
0.4. Ft. 1.B F I					
State Fiscal Recovery Fund Fund Code: xxxx	Requirements	\$	- \$		-
	Less: Receipts	\$	- \$		
	Net Appropriation	\$	- \$		-
	FTE		-		-
175 State Fiscal Recovery Fund - Premium Pay Bonuses	Requirements	\$	127,417NR	\$	-
Fund Code: xxxx	Less: Receipts	\$	127,417NR		-
Provides a \$1,000 bonus for full-time State employees and local education employees, regardless of funding source.	Net Appropriation	\$	-	\$	-
Also provides an additional \$500 bonus to employees in at	FTE		-		-
least one of the following employee groups: 1) Employees					
with an annual salary of less than \$75,000, 2) Law enforcement officers, 3) Employees in the Department of					
Public Safety, Division of Adult Correction and Juvenile					
Justice, with job duties requiring frequent in-person contact,					
or 4) Employees of the Department of Health and Human Services in a position at a 24-hour residential or treatment					
Control in a position at a 24 flour residential or treatment					

Conference Report on the Base, Capital and Expansion Budget		FY 2021-22		FY 2022-23
State Fiscal Recovery Fund Revised Budget	Requirements			
	Less: Receipts	\$ 127,417	\$	<u> </u>
	Net Appropriation	\$ 0	\$	
	FTE	-		-
Departmentwide				
176 Salary Adjustment	Requirements	\$ _	;	\$ 225,000R
Provides funds for salary adjustments for existing positions.	•	-		
	Net Appropriation	\$ -	;	\$ 225,000
	FTE	-		-
177 Base Budget Correction	Requirements	\$ (93,913)F	۲ :	\$ (93,913)R
Eliminates an increase included in the base budget for a	Less: Receipts	\$ -	;	\$ -
position moved from receipts to net General Fund appropriation. Base budget increases for this purpose are not	Net Appropriation	\$ (93,913)	;	\$ (93,913)
allowed by the State Budget Act (G.S. 143C-1-1(d)(1c)).	FTE	(1.000)		(1.000)
178 Base Budget Correction	Requirements	\$ (190,707)F	۲ :	\$ (190,707)R
Eliminates an increase included in the base budget for	Less: Receipts	\$ -	;	\$ -
information technology charges. Base budget increases for this purpose are not allowed by the State Budget Act (G.S.	Net Appropriation	\$ (190,707)	;	\$ (190,707)
143C-1-1(d)(1c)).	FTE	-		-
Administration	Requirements	\$ 9,429,624	\$	9,429,624
Fund Code: 1311	Less: Receipts	\$ 100,888	\$	100,888
	Net Appropriation	\$ 9,328,736	\$	9,328,736
	FTE	63.550		63.550
179 NEOGOV System Improvement	Requirements	\$ 19,074F	۲ :	\$ 19,074R
Fund Code: 1311	Less: Receipts	\$ -	;	\$ -
Provides funds to add text message functionality to the NEOGOV system to send updates on the job application	Net Appropriation	\$ 19,074	;	\$ 19,074
process to prospective State employees.	FTE	-		-
Administration Revised Budget	Requirements	\$ 9,448,698	\$	9,448,698
	Less: Receipts	\$ 100,888	\$	100,888
	Net Appropriation	\$ 9,347,810	\$	9,347,810
	FTE	63.550		63.550

Total Legislative Changes			
	Requirements \$	128,437	\$ 477,419
	Less: Receipts \$	127,417	\$ 16,078
	Net Appropriation \$	1,020	\$ 461,341
	FTE	(1.000)	(1.000)
	Recurring \$	(31,137)	\$ 414,613
	Nonrecurring \$	32,157	\$ 46,728
	Net Appropriation \$	1,020	\$ 461,341
	FTE	(1.000)	(1.000)
Revised Budget			
Revised Requirements	\$	9,558,061	\$ 9,907,043
Revised Receipts	\$	228,305	\$ 116,966
Revised Net Appropriation	\$	9,329,756	\$ 9,790,077
Revised FTE		62.550	62.550

74111-Human Resources - Internal Service Fund

			FY 2021-22		FY 2022-23
Recommended Base Budget					
Requirements		\$	94,477,222		94,477,222
Receipts		\$ _	- , -,	\$ <u> </u>	94,476,198
Net Appropriation from (Increase to) Fund Balance		\$ <u> </u>	1,024	\$ <u> </u>	1,024
FTE			21.250		21.250
Legislative Changes					
Temporary Solutions Fund Code: 7511					
180 Technical Adjustment	Requirements	\$	(1,024)R	\$	(1,024)R
Fund Code: 7511	Less: Receipts	\$	_	\$_	-
Adjusts the base budget to balance requirements and	Net Change	\$	(1,024)	\$	(1,024)
receipts.	FTE		-		-
181 Technical Adjustment	Requirements	\$	19,637,419NF	₹ \$	19,637,419NF
Fund Code: 7511	Less: Receipts	\$	19,637,419NF	२ \$ _	19,637,419NF
Budgets requirements and receipts associated with increased usage of Temporary Solutions due to the COVID-19	Net Change	\$	-	\$	-
pandemic.	FTE		-		-
Total Legislative Changes					
	Requirements	\$	19,636,395	\$	19,636,395
	Less: Receipts	\$	19,637,419	\$	19,637,419
	Net Change	\$	(1,024)	\$	(1,024)
	FTE		-		
Revised Budget					
Revised Requirements		\$	114,113,617		114,113,617
Revised Receipts		\$	114,113,617	_	114,113,617
Revised Net Appropriation from (Increase to) Fund Balance		\$		\$	-
Revised FTE			21.250		21.250
Fund Balance Availability Statement					
Estimated Beginning Fund Balance				_	-
Less: Net Appropriation from (Increase to) Fund Balance		\$		\$	<u>-</u>
Estimated Year-End Fund Balance		\$	0	\$	0

Insurance Budget Code 13900

General Fund Budget								
	FY 2021-22	FY 2022-23						
Base Budget								
Requirements	\$52,066,118	\$52,066,118						
Receipts	\$8,358,700	\$8,358,700						
Net Appropriation	\$43,707,418	\$43,707,418						
Legislative Changes								
Requirements	\$20,442,256	\$12,257,160						
Receipts	\$10,621,836	\$1,419,503						
Net Appropriation	\$9,820,420	\$10,837,657						
Revised Budget								
Requirements	\$72,508,374	\$64,323,278						
Receipts	\$18,980,536	\$9,778,203						
Net Appropriation	\$53,527,838	\$54,545,075						
Gene	eral Fund FTE							
Base Budget	452.137	452.137						
Legislative Changes	13.000	13.000						
Revised Budget	465.137	465.137						

Summary of General Fund Appropriations Fiscal Year 2021-22 2021 Legislative Session

Insura	ince									
Budge	et Code 13900		Base Budget		<u>Le</u>	gislative Change	<u>s</u>		Revised Budget	
Fund				Net			Net			Net
Code	Fund Name	Requirements	Receipts	Appropriation	Requirements	Receipts	Appropriation	Requirements	Receipts	Appropriation
1100	Administration	10,905,483	91,264	10,814,219	500,000	-	500,000	11,405,483	91,264	11,314,219
1200	Company Services Group	11,183,695	27,676	11,156,019	478,481	478,481	-	11,662,176	506,157	11,156,019
1400	Producers and Products Group	5,576,152	2,038,997	3,537,155	-	-	-	5,576,152	2,038,997	3,537,155
1500	Office of State Fire Marshal	11,389,564	3,584,437	7,805,127	7,956,109	396,109	7,560,000	19,345,673	3,980,546	15,365,127
1600	Consumer Assistance Group	6,382,837	2,616,266	3,766,571	334,000	210,400	123,600	6,716,837	2,826,666	3,890,171
1700	Fraud Control Group	5,994,167	60	5,994,107	1,013,980	839,235	174,745	7,008,147	839,295	6,168,852
1900	Reserves and Transfers	634,220	=	634,220	-	-	-	634,220	-	634,220
XXXX	State Fiscal Recovery Fund	-	=	-	8,697,611	8,697,611	-	8,697,611	8,697,611	
Depar	tmentwide									
N/A	Information Technology Rates	-	=	-	86,996	-	86,996	86,996	-	86,996
Reser	ve for Salaries and Benefits									
N/A	Unfunded Liability Solvency Reserve	-	-	-	-	-	-	-	-	
N/A	State Retirement Contributions	-	-	-	333,422	-	333,422	333,422	-	333,422
N/A	State Health Plan	-	-	-	280,762	-	280,762	280,762	-	280,762
N/A	Compensation Increase Reserve	-	-	-	894,049	-	894,049	894,049	-	894,049
Multip	le									
N/A	Vacant Position Eliminations	-	-	-	(133,154)	-	(133,154)	(133,154)	-	(133,154)
Total		\$52,066,118	\$8,358,700	\$43,707,418	\$20,442,256	\$10,621,836	\$9,820,420	\$72,508,374	\$18,980,536	\$53,527,838

Summary of General Fund Appropriations Fiscal Year 2022-23 2021 Legislative Session

Insura	ance									
Budge	et Code 13900		Base Budget		<u>Le</u>	gislative Change:	<u>s</u>	Į.	Revised Budget	
Fund		D	D lata	Net	D	Danalata	Net	B	D lute	Net
Code		Requirements	Receipts	Appropriation	Requirements	Receipts	Appropriation	Requirements	Receipts	Appropriation
1100	Administration	10,905,483	91,264	10,814,219	200,000	-	200,000	11,105,483	91,264	11,014,219
1200	Company Services Group	11,183,695	27,676	11,156,019	478,481	478,481	-	11,662,176	506,157	11,156,019
1400	Producers and Products Group	5,576,152	2,038,997	3,537,155	-	-	-	5,576,152	2,038,997	3,537,155
1500	Office of State Fire Marshal	11,389,564	3,584,437	7,805,127	7,879,609	319,609	7,560,000	19,269,173	3,904,046	15,365,127
1600	Consumer Assistance Group	6,382,837	2,616,266	3,766,571	123,600	=	123,600	6,506,437	2,616,266	3,890,171
1700	Fraud Control Group	5,994,167	60	5,994,107	707,980	533,235	174,745	6,702,147	533,295	6,168,852
1900	Reserves and Transfers	634,220	-	634,220	-	-	-	634,220	-	634,220
XXXX	State Fiscal Recovery Fund	-	-	-	-	=	=	-	-	-
Depar	rtmentwide									
N/A	Information Technology Rates	-	-	-	86,996	-	86,996	86,996	-	86,996
Reser	ve for Salaries and Benefits									
N/A	Unfunded Liability Solvency Reserve	-	-	-	88,178	88,178	-	88,178	88,178	-
N/A	State Retirement Contributions	-	=	-	603,467	-	603,467	603,467	-	603,467
N/A	State Health Plan	-	-	-	433,905	-	433,905	433,905	-	433,905
N/A	Compensation Increase Reserve	-	-	-	1,788,098	-	1,788,098	1,788,098	-	1,788,098
Multip	ple									
N/A	Vacant Position Eliminations	-	-	-	(133,154)	-	(133,154)	(133,154)	-	(133,154)
Total		\$52,066,118	\$8,358,700	\$43,707,418	\$12,257,160	\$1,419,503	\$10,837,657	\$64,323,278	\$9,778,203	\$54,545,075

Summary of General Fund Total Requirements FTE Fiscal Year 2021-22 2021 Legislative Session

Insurar	nce				
Budget	Code 13900	<u>Base</u>	Legislative	Changes	Revised
Fund Code	Fund Name	Total Requirements	Net Appropriation	Receipts	Total Requirements
1100	Administration	73.998	-	-	73.998
1200	Company Services Group	99.075	-	4.000	103.075
1400	Producers and Products Group	56.000	-	-	56.000
1500	Office of State Fire Marshal	102.564	-	3.000	105.564
1600	Consumer Assistance Group	59.500	-	-	59.500
1700	Fraud Control Group	61.000	2.000	6.000	69.000
1900	Reserves and Transfers	-	-	-	
xxxx	State Fiscal Recovery Fund	-	-	-	
Multiple	e				
N/A	Vacant Position Eliminations	-	(2.000)	-	(2.000)
Total F	TE	452.137	-	13.000	465.137

Summary of General Fund Total Requirements FTE Fiscal Year 2022-23 2021 Legislative Session

Insurar	nce				
Budget	Code 13900	Base	Legislative	Changes	Revised
Fund Code	Fund Name	Total Requirements	Net Appropriation	Receipts	Total Requirements
1100	Administration	73.998	-	-	73.998
1200	Company Services Group	99.075	-	4.000	103.075
1400	Producers and Products Group	56.000	-	-	56.000
1500	Office of State Fire Marshal	102.564	-	3.000	105.564
1600	Consumer Assistance Group	59.500	-	-	59.500
1700	Fraud Control Group	61.000	2.000	6.000	69.000
1900	Reserves and Transfers	-	-	-	
xxxx	State Fiscal Recovery Fund	-	-	-	
Multiple	e				
N/A	Vacant Position Eliminations	-	(2.000)	-	(2.000)
Total F	TE	452.137	-	13.000	465.137

Conference Report on the Base, Capital and Expansion Budget

13900-Insurance

Recommended Base Budget			FY 2021-22	FY	2022-23
Requirements	:	\$	52,066,118 \$		52,066,118
Less: Receipts	;	\$	8,358,700 \$		8,358,700
Requirements Less: Receipts Net Appropriation FTE Legislative Changes Reserve for Salaries and Benefits 182 Compensation Increase Reserve Provides funding for an across-the-board salary increase of 2.5% in FY 2021-22, and an additional across-the-board salary increase of 2.5% in FY 2022-23. 183 State Retirement Contributions Increases the State's contribution for members of the Teachers' and State Employees' Retirement System (TSERS) supported by the General Fund to fund the actuarially determined contribution and retiree medical premiums, and to provide one-time cost-of-living supplements to retirees of 2% in FY 2021-22 and 3% in FY 2022-23. 184 State Health Plan Provides additional funding to continue health benefit coverage for enrolled active employees supported by the General Fund for the 2021-23 fiscal biennium. Require Less: R Net Api FTE 185 Unfunded Liability Solvency Reserve Allocates funds from the Unfunded Liability Solvency Reserve to pay additional contributions to the Teachers' and State Employees' Retirement System and Retiree Health Benefit Fund. State Fiscal Recovery Fund Fund Code: xxxx Provides a \$1,000 bonus for full-time State employees and local education employees, regardless of funding source. Also provides an additional \$500 bonus to employees in at least one of the following employee groups: 1) Employees	:	\$	43,707,418 \$		43,707,418
FTE			452.137		452.137
quirements ss: Receipts t Appropriation E regislative Changes serve for Salaries and Benefits 2 Compensation Increase Reserve Provides funding for an across-the-board salary increase of 2.5% in FY 2021-22, and an additional across-the-board salary increase of 2.5% in FY 2022-23. 3 State Retirement Contributions Increases the State's contribution for members of the Teachers' and State Employees' Retirement System (TSERS) supported by the General Fund to fund the actuarially determined contribution and retiree medical premiums, and to provide one-time cost-of-living supplements to retirees of 2% in FY 2021-22 and 3% in FY 2022-23. 4 State Health Plan Provides additional funding to continue health benefit coverage for enrolled active employees supported by the General Fund for the 2021-23 fiscal biennium. Fundade Liability Solvency Reserve Allocates funds from the Unfunded Liability Solvency Reserve to pay additional contributions to the Teachers' and State Employees' Retirement System and Retiree Health Benefit Fund. Requirements Less: Receipts Net Appropriation FTE Requirements Less: Receipts Net Appropriation FTE					
Reserve for Salaries and Benefits					
182 Compensation Increase Reserve	Requirements	\$	894,049R	\$	1,788,098R
	•	\$	-	\$	-
	Net Appropriation FTE	\$	894,049	\$	1,788,098
Requirements Less: Receipts Net Appropriation TE Legislative Changes Reserve for Salaries and Benefits 182 Compensation Increase Reserve Provides funding for an across-the-board salary increase of 2.5% in FY 2021-22, and an additional across-the-board salary increase of 2.5% in FY 2022-23. 183 State Retirement Contributions Increases the State's contribution for members of the Teachers' and State Employees' Retirement System (TSERS) supported by the General Fund to fund the actuarially determined contribution and retiree medical premiums, and to provide one-time cost-of-living supplements to retirees of 2% in FY 2021-22 and 3% in FY 2022-23. 184 State Health Plan Provides additional funding to continue health benefit coverage for enrolled active employees supported by the General Fund for the 2021-23 fiscal biennium. Requi Less: Net Aj FTE 185 Unfunded Liability Solvency Reserve Allocates funds from the Unfunded Liability Solvency Reserve to pay additional contributions to the Teachers' and State Employees' Retirement System and Retiree Health Benefit Fund. Requi Less: Net Aj FTE 186 State Fiscal Recovery Fund Fund Code: xxxxx Provides a \$1,000 bonus for full-time State employees and local education employees, regardless of funding source. Also provides an additional \$500 bonus to employees in at	Requirements	\$	157,067R	\$	347,200R
	. toquilomomo	•	176,355NR	•	256,267NF
Teachers' and State Employees' Retirement System (TSERS)	Less: Receipts	\$_		\$	
	Net Appropriation	\$	333,422	\$	603,467
provide one-time cost-of-living supplements to retirees of 2%	FTE		-		-
184 State Health Plan	Requirements	\$	280,762R	\$	433,905R
	•	\$	-	\$	-
	Net Appropriation	\$	280,762	\$	433,905
185 Unfunded Liability Solvency Reserve					
•	•	\$ \$	-	\$	88,178NF
5 Unfunded Liability Solvency Reserve Allocates funds from the Unfunded Liability Solvency Reserve to pay additional contributions to the Teachers' and State	•	· –		\$_ \$	88,178NF
		•	-	•	-
State Fiscal Recovery Fund	•	\$	- \$		
Fund Code: xxxx	Less: Receipts	\$	- \$		
	Net Appropriation	\$	- \$		-
	FTE		-		-
186 State Fiscal Recovery Fund - Premium Pay Bonuses	Requirements	\$	697,611NR	\$	-
	Less: Receipts	\$	697,611 NR	\$	<u>-</u>
local education employees, regardless of funding source. Also provides an additional \$500 bonus to employees in at least one of the following employee groups: 1) Employees with an annual salary of less than \$75,000, 2) Law enforcement officers, 3) Employees in the Department of Public Safety, Division of Adult Correction and Juvenile	Net Appropriation FTE	, \$ ¯	-	\$	-

Conference Report on the Base, Capital and Expansion Budget		FY 2021-22	FY 2022-23	
187 Grants to Volunteer Fire Departments Fund Code: xxxx	'	\$ 8,000,000 NF		
Provides funds to mitigate the financial impact of the COVID-19 pandemic on local volunteer fire departments. These funds will provide a \$10,000 base allocation to each eligible volunteer fire department as defined in G.S. 58-87-1.	Less: Receipts Net Appropriation FTE	\$8,000,000 NF \$	\$ - -	
State Fiscal Recovery Fund Revised Budget	Requirements	\$ 8,697,611	\$ -	
	Less: Receipts	\$ 8,697,611	\$ -	
	Net Appropriation	\$ 0	\$ <u>-</u>	
	FTE	-	-	
Departmentwide				
188 Information Technology Rates	Requirements	\$ 86,996R	\$ 86,996R	
Adjusts funding based on the FY 2021-22 approved	Less: Receipts	\$	\$	
Department of Information Technology rates. This amount reflects the net impact of the change in subscription rates and the change in service delivery rates.	Net Appropriation FTE	\$ 86,996 -	\$ 86,996	
Multiple				
189 Vacant Position Eliminations	Requirements	\$ (133,154)R	\$ (133,154)R	
Eliminates positions vacant for more than 1 year as follows:		\$ -	\$ -	
60013506 Insurance Company Examiner 60013520 Administrative Specialist I	Net Appropriation FTE	\$ (133,154) (2.000)	\$ (133,154) (2.000)	
Administration & Reserves/Transfers Fund Code: 1100, 1900	'		\$ 11,539,703 \$ 91,264	
	Net Appropriation	\$ 11,448,439	\$ 11,448,439	
	FTE	73.998	73.998	
190 Regional Offices Fund Code: 1100	•	\$ 100,000 R \$ -	\$ 200,000R \$ -	
Provides funds to lease space to establish 2 regional offices.	Net Appropriation FTE	\$ 100,000	\$ 200,000	
191 Subject Matter Expert Assistance	Requirements	\$ 400,000 NF	₹\$ -	
Fund Code: 1100 Provides funds to contract with subject matter experts to	Less: Receipts	\$	\$ <u>-</u>	
assist with legal challenges associated with proposed insurance rate adjustments.	Net Appropriation FTE	\$ 400,000 -	\$ - -	
Administration & Reserves/Transfers Revised Budget	Requirements	\$ 12,039,703	\$ 11,739,703	
	Less: Receipts	\$ 91,264	\$ 91,264	
	Net Appropriation	\$ 11,948,439	\$ 11,648,439	
	FTE	73.998	73.998	
Company Services Group	Requirements	\$ 11,183,695	\$ 11,183,695	
Fund Code: 1200	Less: Receipts	\$ 27,676	\$ 27,676	
	Net Appropriation	\$ 11,156,019	\$ 11,156,019	
		,,,,,,,,,,,,,,,,,,,,,,,,,,,,,,,,,,,,	, , , , , , ,	

Conference Report on the Base, Capital and Expansion Budget		FY 2021-22	FY 2022-23
192 Licensing and Monitoring Fund Code: 1200	Requirements \$ Less: Receipts \$		\$ 254,751R 254,751NR
Provides funds for Assistant Agency General Counsel I positions and operating costs to address workload needs.	Net Appropriation \$ FTE	2.000	2.000
193 Financial Analysis Fund Code: 1200 Provides funds for Insurance Company Examiner II positions and operating costs to address workload needs.	Requirements \$ Less: Receipts \$ Net Appropriation \$	223,730NR	\$ 223,730R \$ 223,730NR \$ -
Company Services Group Revised Budget	FTE Requirements \$	2.000	2.000
Company Services Group Neviseu Budget	Less: Receipts \$	506,157	\$ 11,662,176 \$ 506,157
	Net Appropriation \$	11,156,019	\$ 11,156,019
	FTE	103.075	103.075
Office of State Fire Marshal Fund Code: 1500	Requirements \$ Less: Receipts \$		\$ 11,389,564 \$ 3,584,437
	Net Appropriation \$	7,805,127	\$ 7,805,127
	FTE	102.564	102.564
194 Fire and Rescue Services Fund Code: 1500	Requirements \$	198,188R 76,500NR	,
Provides funds for Fire & Rescue Trainer and Fire & Rescue Investigator II positions and operating costs to address workload needs.	Less: Receipts \$ Net Appropriation \$ FTE	274,688NR	
195 Building Code Enforcement Fund Code: 1500 Provides funds for an Engineer II position and operating costs to address workload needs.	Requirements \$ Less: Receipts \$ Net Appropriation \$	121,421 NR	•
196 Health Benefits Pilot Program Fund Code: 1500	Requirements \$ Less: Receipts \$	7,500,000NR	
Provides funds to establish a pilot health benefits program for firefighters.	Net Appropriation \$ FTE	7,500,000	\$ 7,500,000
197 Fire Safety Education/Awareness Fund Code: 1500	Requirements \$ Less: Receipts \$		\$ 60,000R \$ -
Provides additional funds for fire safety education and awareness activities.	Net Appropriation \$		\$ 60,000
Office of State Fire Marshal Revised Budget	Requirements \$ Less: Receipts \$		\$ 19,269,173 \$ 3,904,046
	Net Appropriation \$	15,365,127	\$ 15,365,127
	FTE	105.564	105.564
Consumer Assistance Fund Code: 1600	Requirements \$ Less: Receipts \$		\$ 6,382,837 \$ 2,616,266
	Net Appropriation \$	3,766,571	\$ 3,766,571
	FTE	59.500	59.500

Conference Report on the Base, Capital and Expansion Budget		FY 2021-22	FY 2022-23	
198 Call Center Telephone System Fund Code: 1600	Requirements \$	123,600 R 210,400 Ni	·	00R
Provides funds to replace the call center telephone system to	Less: Receipts \$			-
improve customer services and enhance case management of business and consumer inquiries and complaints. The nonrecurring cost of the system is offset with a transfer directly from the Insurance Regulatory Fund.	Net Appropriation \$ FTE	123,600	\$ 123,60)O -
Consumer Assistance Revised Budget	Requirements \$	6,716,837	\$ 6,506,43	7
	Less: Receipts \$	2,826,666	\$ 2,616,26	6
	Net Appropriation \$	3,890,171	\$ 3,890,17	1
	FTE	59.500	59.50	0
Fraud Control Group	Requirements \$	5,994,167	\$ 5,994,16	7
Fund Code: 1700	Less: Receipts \$	60	\$ 6	0
	Net Appropriation \$	5,994,107	\$ 5,994,10	7
	FTE	61.000	61.00	0
199 Fraud Control Fund Code: 1700	Requirements \$ Less: Receipts \$	•	\$ 174,74 \$	45R -
Provides funds for Criminal Investigator positions and operating costs to provide additional coverage for fire-related insurance fraud cases across the State.	Net Appropriation \$ FTE	174,745 2.000	\$ 174,74 2.00	
200 Fraud Control Fund Code: 1700	Requirements \$	5 533,235 R 306,000 NI	•	35R
Provides funds for 3.0 Criminal Investigator I positions to	Less: Receipts \$	839,235NI	R \$ 533,23	35 NF
address health care-related fraud cases across the State and 3.0 Criminal Investigator I positions to address bail bond criminal complaints.	Net Appropriation \$ FTE	6.000	6.00	- 00
Fraud Control Group Revised Budget	Requirements \$	7,008,147	\$ 6,702,14	7
	Less: Receipts \$	839,295	\$ 533,29	5
	Net Appropriation \$	6,168,852	\$ 6,168,85	2
	FTE	69.000	69.00	0
				_
Total Legislative Changes	5	00 440 050	¢ 40.057.40	^
Total Legislative Changes	Requirements \$			
Total Legislative Changes	Requirements \$ Less: Receipts \$ Net Appropriation \$	10,621,836	\$ 1,419,50	3
Total Legislative Changes	Less: Receipts \$	10,621,836	\$ 1,419,50	3 7
Total Legislative Changes	Less: Receipts \$ Net Appropriation \$ FTE	10,621,836 9,820,420 13.000	\$ 1,419,500 \$ 10,837,65 13.000	3 7 0
Total Legislative Changes	Less: Receipts \$ Net Appropriation \$ FTE	10,621,836 9,820,420 13.000 3,075,390	\$ 1,419,500 \$ 10,837,65 13.000 \$ 4,412,71	3 7 0 5
Total Legislative Changes	Less: Receipts \$ Net Appropriation \$ FTE Recurring \$	10,621,836 9,820,420 13.000 3,075,390 6,745,030	\$ 1,419,500 \$ 10,837,65 13.000 \$ 4,412,71 \$ 6,424,94	3 7 = 0 5 2
Total Legislative Changes	Less: Receipts \$ Net Appropriation \$ FTE Recurring \$ Nonrecurring \$	10,621,836 9,820,420 13.000 3,075,390 6,745,030	\$ 1,419,500 \$ 10,837,65 13.000 \$ 4,412,71 \$ 6,424,94	3 7 = 0 5 2 7
Revised Budget	Less: Receipts \$ Net Appropriation \$ FTE Recurring \$ Nonrecurring \$ Net Appropriation \$ FTE	10,621,836 9,820,420 13.000 3,075,390 6,745,030 9,820,420 13.000	\$ 1,419,500 \$ 10,837,65 13.000 \$ 4,412,710 \$ 6,424,940 \$ 10,837,65	3 7 0 5 2 7 0
Revised Budget Revised Requirements	Less: Receipts \$ Net Appropriation \$ FTE Recurring \$ Nonrecurring \$ Net Appropriation \$ FTE	10,621,836 9,820,420 13.000 3,075,390 6,745,030 9,820,420 13.000 72,508,374	\$ 1,419,500 \$ 10,837,65	3 7 0 5 2 7 0 8
Revised Budget Revised Requirements Revised Receipts Revised Net Appropriation	Less: Receipts \$ Net Appropriation \$ FTE Recurring \$ Nonrecurring \$ Net Appropriation \$ FTE	10,621,836 9,820,420 13.000 3,075,390 6,745,030 9,820,420 13.000 72,508,374 18,980,536	\$ 1,419,500 \$ 10,837,65 13.000 \$ 4,412,71 \$ 6,424,94 \$ 10,837,65 13.000 \$ 64,323,27 \$ 9,778,20	3 7 0 5 2 7 0 8 3

Industrial Commission Budget Code 13902

		et
	FY 2021-22	FY 2022-23
Base Budget		
Requirements	\$22,460,603	\$22,460,603
Receipts	\$13,567,849	\$13,567,849
Net Appropriation	\$8,892,754	\$8,892,754
Legislative Changes		
Requirements	\$313,392	\$276,716
Receipts	\$221,007	\$11,679
Net Appropriation	\$92,385	\$265,037
Revised Budget		
Requirements	\$22,773,995	\$22,737,319
Receipts	\$13,788,856	\$13,579,528
Net Appropriation	\$8,985,139	\$9,157,791
Gene	eral Fund FTE	
Base Budget	146.204	146.204
Legislative Changes	(2.000)	(2.000)
Revised Budget	144.204	144.204

Summary of General Fund Appropriations Fiscal Year 2021-22 2021 Legislative Session

Indus	trial Commission									
Budge	et Code 13902		Base Budget		<u>Le</u>	gislative Change	<u>s</u>	<u> </u>	Revised Budget	
Fund				Net			Net			Net
Code	Fund Name	Requirements	Receipts	Appropriation	Requirements	Receipts	Appropriation	Requirements	Receipts	Appropriation
1501	Fire Protection Grant Fund	5,280,513	1,503,000	3,777,513	-	-	-	5,280,513	1,503,000	3,777,513
1831	Industrial Commission Administration	17,180,090	12,064,849	5,115,241	(104,217)	-	(104,217)	17,075,873	12,064,849	5,011,024
xxxx	State Fiscal Recovery Fund	-		-	221,007	221,007	-	221,007	221,007	-
Reser	ve for Salaries and Benefits									
N/A	Unfunded Liability Solvency Reserve	-	-	-	-	-	-	-	-	-
N/A	State Retirement Contributions	-	-	-	44,159	-	44,159	44,159	-	44,159
N/A	State Health Plan	-	-	-	34,227	-	34,227	34,227	-	34,227
N/A	Compensation Increase Reserve	-	-	-	118,216	-	118,216	118,216	-	118,216
Total		\$22,460,603	\$13,567,849	\$8,892,754	\$313,392	\$221,007	\$92,385	\$22,773,995	\$13,788,856	\$8,985,139

Summary of General Fund Appropriations Fiscal Year 2022-23 2021 Legislative Session

Indus	trial Commission										
Budg	et Code 13902		Base Budget		Lec	gislative Change	<u>s</u>	Revised Budget			
Fund Code		Requirements	Receipts	Net Appropriation	Requirements	Receipts	Net Appropriation	Requirements	Receipts	Net Appropriation	
1501	Fire Protection Grant Fund	5,280,513	1,503,000	3,777,513	-	-	-	5,280,513	1,503,000	3,777,513	
1831	Industrial Commission Administration	17,180,090	12,064,849	5,115,241	(104,217)	-	(104,217)	17,075,873	12,064,849	5,011,024	
xxxx	State Fiscal Recovery Fund	-	-	-	-	-	-	-	-	-	
Reser	ve for Salaries and Benefits										
N/A	Unfunded Liability Solvency Reserve	-	-	-	11,679	11,679	-	11,679	11,679	-	
N/A	State Retirement Contributions	-	-	-	79,925	-	79,925	79,925	-	79,925	
N/A	State Health Plan	-	-	-	52,897	-	52,897	52,897	-	52,897	
N/A	Compensation Increase Reserve	-	-	-	236,432	-	236,432	236,432	-	236,432	
Total		\$22,460,603	\$13,567,849	\$8,892,754	\$276,716	\$11,679	\$265,037	\$22,737,319	\$13,579,528	\$9,157,791	

Summary of General Fund Total Requirements FTE Fiscal Year 2021-22 2021 Legislative Session

Industr	ial Commission				
Budget	Code 13902	Base	Legislative	Changes	Revised
Fund Code	Fund Name	Total Requirements	Net Appropriation	Receipts	Total Requirements
1501	Fire Protection Grant Fund	-	-	-	-
1831	Industrial Commission Administration	146.204	(2.000)	-	144.204
XXXX	State Fiscal Recovery Fund	-	-	-	-
Total F	TE	146.204	(2.000)	-	144.204

Summary of General Fund Total Requirements FTE Fiscal Year 2022-23 2021 Legislative Session

Industr	ial Commission				
Budget	Code 13902	Base	Legislative	Changes	Revised
Fund Code	Fund Name	Total Requirements	Net Appropriation	Receipts	Total Requirements
1501	Fire Protection Grant Fund	-	-	-	-
1831	Industrial Commission Administration	146.204	(2.000)	-	144.204
XXXX	State Fiscal Recovery Fund	-	-	-	-
Total F	TE	146.204	(2.000)	-	144.204

Conference Report on the Base, Capital and Expansion Budget

13902-Industrial Commission

Requirements					
		\$	22,460,603 \$		22,460,603
ess: Receipts		\$	13,567,849 \$		13,567,849
let Appropriation		\$	8,892,754 \$		8,892,754
TE			146.204		146.204
egislative Changes					
Reserve for Salaries and Benefits					
01 Compensation Increase Reserve	Requirements	\$	118,216R	\$	236,432R
Provides funding for an across-the-board salary increase of	Less: Receipts	\$,	\$	-
2.5% in FY 2021-22, and an additional across-the-board salary increase of 2.5% in FY 2022-23.	Net Appropriation) \$	118,216	\$	236,432
Increase of 2.5% In FY 2022-23.	FTE		-		-
02 State Retirement Contributions	Requirements	\$	20,802R	\$	45,984R
Increases the State's contribution for members of the	Requirements	Ψ	23,357NR	Ψ	33,941N
Teachers' and State Employees' Retirement System (TSERS)	Less: Receipts	\$	- :	\$, -
supported by the General Fund to fund the actuarially determined contribution and retiree medical premiums, and to	Net Appropriation	, \$	44,159	\$	79,925
provide one-time cost-of-living supplements to retirees of 2%	FTE		-		-
in FY 2021-22 and 3% in FY 2022-23.					
03 State Health Plan	Requirements	\$	34,227R	\$	52,897R
Provides additional funding to continue health benefit	Less: Receipts	\$	·	\$	-
coverage for enrolled active employees supported by the	Net Appropriation	, 	34,227	· \$	52,897
General Fund for the 2021-23 fiscal biennium.	FTE		-	•	-
04 Unfunded Liability Solvency Reserve	Doguiromento	¢		¢	44 C70N
Allocates funds from the Unfunded Liability Solvency Reserve	Requirements Less: Receipts	\$ \$		\$ \$	11,679N 11,679N
to pay additional contributions to the Teachers' and State	Net Appropriation	·—		\$—	11,079
Employees' Retirement System and Retiree Health Benefit	FTE	. Ψ	- ·	•	-
Fund.	112				
itate Fiscal Recovery Fund	Requirements	\$	- \$		
und Code: xxxx	Less: Receipts	\$	- \$		<u>-</u>
	Net Appropriation	1 \$	- \$		
	FTE		-		-
05 State Fiscal Recovery Fund - Premium Pay Bonuses	Requirements	\$	221,007NR	\$	_
Fund Code: xxxx	Less: Receipts	\$	221,007NR		_
Provides a \$1,000 bonus for full-time State employees and	Net Appropriation			\$ <u> </u>	_
local education employees, regardless of funding source. Also provides an additional \$500 bonus to employees in at	FTE		-		-
least one of the following employee groups: 1) Employees					
with an annual salary of less than \$75,000, 2) Law					
enforcement officers, 3) Employees in the Department of Public Safety, Division of Adult Correction and Juvenile					
Justice, with job duties requiring frequent in-person contact,					
or 4) Employees of the Department of Health and Human					
Services in a position at a 24-hour residential or treatment					

Conference Report on the Base, Capital and Expansion Budget		FY 2021-22	FY:	2022-23
State Fiscal Recovery Fund Revised Budget	Requirements \$	221,007	\$	_
	Less: Receipts \$	221,007	\$	<u>-</u>
	Net Appropriation \$	0	\$	
	FTE	-		-
Fire Protection Grant Fund	Requirements \$	5,280,513	\$	5,280,513
Fund Code: 1501	Less: Receipts \$	1,503,000	\$	1,503,000
	Net Appropriation \$	3,777,513	\$	3,777,513
	FTE	-		-
206 No direct change	Requirements \$	-	\$	-
	Less: Receipts \$	<u>-</u>	\$	<u>-</u>
	Net Appropriation \$	-	\$	-
	FTE	-		-
Fire Protection Grant Fund Revised Budget	Requirements \$	5,280,513	\$	5,280,513
	Less: Receipts \$	1,503,000	\$	1,503,000
	Net Appropriation \$	3,777,513	\$	3,777,513
	FTE	-		-
Industrial Commission	Requirements \$	17,180,090	\$	17,180,090
Fund Code: 1831	Less: Receipts \$	12,064,849	\$	12,064,849
	Net Appropriation \$	5,115,241	\$	5,115,241
	FTE	146.204		146.204
207 Vacant Position Eliminations	Requirements \$	(104,217)F	₹ \$	(104,217)R
Fund Code: 1831	Less: Receipts \$	-	\$	· -
Eliminates positions vacant for more than 1 year, as follows:	Net Appropriation \$	(104,217)	\$	(104,217)
60080749 Administrative Specialist I 60080761 Administrative Specialist I	FTE	(2.000)		(2.000)
Industrial Commission Revised Budget	Requirements \$	17,075,873	\$	17,075,873
	Less: Receipts \$	12,064,849	\$	12,064,849
	Net Appropriation \$	5,011,024	\$	5,011,024
	FTE	144.204	·	144.204

Total Legislative Changes			
	Requirements \$	313,392	\$ 276,716
	Less: Receipts \$	221,007	\$ 11,679
	Net Appropriation \$	92,385	\$ 265,037
	FTE	(2.000)	(2.000)
	Recurring \$	69,028	\$ 231,096
	Nonrecurring \$	23,357	\$ 33,941
	Net Appropriation \$	92,385	\$ 265,037
	FTE	(2.000)	(2.000)
Revised Budget			
Revised Requirements	\$	22,773,995	\$ 22,737,319
Revised Receipts	\$	13,788,856	\$ 13,579,528
Revised Net Appropriation	\$	8,985,139	\$ 9,157,791
Revised FTE		144.204	144.204

Conference Report on the Base, Capital and Expansion Budget

23900-Insurance - Special Fund

			FY 2021-22	<u>F</u>	Y 2022-23
Recommended Base Budget					
Requirements		\$	55,614,283 \$		55,614,283
Receipts		\$ _	55,614,283	·	55,614,283
Net Appropriation from (Increase to) Fund Balance		\$_		·	-
FTE			2.400		2.400
Legislative Changes					
Insurance Regulatory Fund Fund Code: 2000					
208 General Fund Reimbursement Fund Code: 2000	Requirements	\$	412,187R 400,000NR	\$	512,187R
Budgets funds to be transferred to General Fund nontax	Less: Receipts	\$	_	\$_	<u> </u>
revenue as reimbursement for adjustments in the DOI operating budget.	Net Change FTE	\$	812,187 -	\$	512,187 -
209 Operating Budget Transfer	Requirements	\$	1,924,225NR	\$	1,331,325NF
Fund Code: 2000	Less: Receipts	\$	_	\$_	<u>-</u>
Budgets funds to be transferred to the DOI operating budget (Budget Code 13900) to pay for replacement of the Call Center, 13 new positions and related operating costs.	Net Change FTE	\$	1,924,225	\$	1,331,325
Volunteer Fire Department Fund Fund Code: 2133					
210 Base Allocations	Requirements	\$	8,000,000NR	\$	-
Fund Code: 2133	Less: Receipts	\$	8,000,000 NR	\$_	<u>-</u>
Budgets funds transferred from the State Fiscal Recovery Fund to mitigate the financial impact of the COVID-19 pandemic on local volunteer fire departments. These funds will provide a \$10,000 base allocation to each eligible volunteer fire department as defined in G.S. 58-87-1.	Net Change FTE	\$	-	\$	-
211 Technical Adjustment	Requirements	\$	1,000,000R	\$	1,000,000R
Fund Code: 2133	Less: Receipts	\$	_	\$_	
Adjusts the base budget to bring expenditures in line with historical spending.	Net Change FTE	\$	1,000,000	\$	1,000,000
212 Emergency Reserve Fund Code: 2133	Requirements	\$	1,000,000NR		1,000,000NF
	Less: Receipts	\$ <u> </u>	-	\$ _	-
Provides funds to assist volunteer fire departments in response to natural disasters.	Net Change FTE	\$	1,000,000	\$	1,000,000

Insurance - Special Fund F 120

Total Legislative Changes			
	Requirements	\$ 12,736,412	\$ 3,843,512
	Less: Receipts	\$ 8,000,000	\$ -
	Net Change	\$ 4,736,412	\$ 3,843,512
	FTE	-	-
Revised Budget			
Revised Requirements		\$ 68,350,695	\$ 59,457,795
Revised Receipts		\$ 63,614,283	\$ 55,614,283
Revised Net Appropriation from (Increase to) Fund Balance		\$ 4,736,412	\$ 3,843,512
Revised FTE		2.400	2.400
Fund Balance Availability Statement			
Estimated Beginning Fund Balance		36,638,055	31,901,643
Less: Net Appropriation from (Increase to) Fund Balance		\$ 4,736,412	\$ 3,843,512
Estimated Year-End Fund Balance		\$ 31,901,643	\$ 28,058,131

Insurance - Special Fund F 121

63902-Insurance - Volunteer Safety Workers Comp Fund

			FY 2021-22		FY 2022-23
Recommended Base Budget					
Requirements		\$	14,599,239		14,599,239
Receipts		\$ _	,,	\$ _	14,599,239
Net Appropriation from (Increase to) Fund Balance		\$ _		\$ _	<u>-</u>
FTE			-		-
Legislative Changes					
Volunteer Safety Workers Compensation Fund Fund Code: 6000					
213 Technical Adjustment	Requirements	\$	-	\$	-
Fund Code: 6000	Less: Receipts	\$	(14,895,000) NF	₹ \$	(14,895,000) N
Temporarily adjusts the amount of receipts to be transferred to this fund from the additional tax on certain gross premiums	Net Change	\$	14,895,000	\$	14,895,000
taxes and contributions from local participating fire and rescue units. Future receipts into this fund are anticipated to reflect	FTE		-		-
the actuarially required contribution as per G.S. 58-87-10(g).					
214 Technical Adjustment	Requirements	\$	(5,599,239)R	\$	(5,599,239)R
Fund Code: 6000	Less: Receipts	\$ <u>_</u>		\$	
Adjusts the base budget to more accurately reflect anticipated expenditures based on historical spending.	Net Change FTE	\$	(5,599,239) -	\$	(5,599,239)
Total Legislative Changes					
	Requirements	\$	(5,599,239)		(5,599,239)
	Less: Receipts	\$	(14,895,000)	\$	(14,895,000)
	Net Change	\$	9,295,761	\$	9,295,761
	FTE		-		-
Revised Budget					
Revised Requirements		\$	9,000,000		9,000,000
Revised Receipts		\$	(295,761)	_	(295,761)
Revised Net Appropriation from (Increase to) Fund Balance		\$	9,295,761	\$	9,295,761
Revised FTE			-		
Fund Balance Availability Statement					
Estimated Beginning Fund Balance			44,479,567		35,183,806
Less: Net Appropriation from (Increase to) Fund Balance		\$	9,295,761	_	9,295,761
Estimated Year-End Fund Balance		\$	35,183,806	\$	25,888,045

Lieutenant Governor Budget Code 13100

Gener	al Fund Budge	t
	FY 2021-22	FY 2022-23
Base Budget		
Requirements	\$927,695	\$927,695
Receipts	-	-
Net Appropriation	\$927,695	\$927,695
Legislative Changes		
Requirements	\$252,146	\$272,439
Receipts	\$10,525	\$1,989
Net Appropriation	\$241,621	\$270,450
Revised Budget		
Requirements	\$1,179,841	\$1,200,134
Receipts	\$10,525	\$1,989
Net Appropriation	\$1,169,316	\$1,198,145
Gene	eral Fund FTE	
Base Budget	7.000	7.000
Legislative Changes	2.000	2.000
Revised Budget	9.000	9.000

Summary of General Fund Appropriations Fiscal Year 2021-22 2021 Legislative Session

Lieute	enant Governor										
Budge	et Code 13100	Base Budget			Legislative Changes			Revised Budget			
Fund Code		Requirements	Receipts	Net Appropriation	Requirements	Receipts	Net Appropriation	Requirements	Receipts	Net Appropriation	
	Administration	927,695	Neceipts	927,695	209,158	-	209,158	1,136,853	receipts -	1,136,853	
xxxx	State Fiscal Recovery Fund	-		-	10,525	10,525	-	10,525	10,525	-	
Reser	ve for Salaries and Benefits										
N/A	Unfunded Liability Solvency Reserve	-	,	-	-	=	-	-	-	<u>-</u>	
N/A	State Retirement Contributions	-		-	7,519	-	7,519	7,519	-	7,519	
N/A	State Health Plan	-		-	4,851	-	4,851	4,851	-	4,851	
N/A	Compensation Increase Reserve	-		-	20,093	-	20,093	20,093	-	20,093	
Total		\$927,695		- \$927,695	\$252,146	\$10,525	\$241,621	\$1,179,841	\$10,525	\$1,169,316	

Summary of General Fund Appropriations Fiscal Year 2022-23 2021 Legislative Session

Lieute	enant Governor										
Budge	et Code 13100		Base Budget		<u>Le</u>	egislative Change	<u>s</u>	Revised Budget			
Fund				Net			Net			Net	
Code	Fund Name	Requirements	Receipts	Appropriation	Requirements	Receipts	Appropriation	Requirements	Receipts	Appropriation	
1110	Administration	927,695	•	927,695	209,158	-	209,158	1,136,853	-	1,136,853	
XXXX	State Fiscal Recovery Fund	-		-	-	-	-	-	-	-	
Reser	ve for Salaries and Benefits										
N/A	Unfunded Liability Solvency Reserve	-		-	1,989	1,989	-	1,989	1,989	-	
N/A	State Retirement Contributions	-		-	13,609	-	13,609	13,609	-	13,609	
N/A	State Health Plan	-		-	7,497	-	7,497	7,497	-	7,497	
N/A	Compensation Increase Reserve	-		-	40,186	-	40,186	40,186	-	40,186	
Total		\$927,695		- \$927,695	\$272,439	\$1,989	\$270,450	\$1,200,134	\$1,989	\$1,198,145	

Summary of General Fund Total Requirements FTE Fiscal Year 2021-22 2021 Legislative Session

Lieuten	ant Governor					
Budget	Code 13100	<u>Base</u>	Base Legislative Changes			
Fund Code	Fund Name	Total Requirements	Net Appropriation	Receipts	Total Requirements	
1110	Administration	7.000	2.000	-	9.000	
xxxx	State Fiscal Recovery Fund	-	-	-	-	
Total F	TE	7.000	2.000	-	9.000	

Summary of General Fund Total Requirements FTE Fiscal Year 2022-23 2021 Legislative Session

Lieuten	ant Governor					
Budget	Code 13100	<u>Base</u>	Base Legislative Changes			
Fund Code	Fund Name	Total Requirements	Net Appropriation	Receipts	Total Requirements	
1110	Administration	7.000	2.000	-	9.000	
xxxx	State Fiscal Recovery Fund	-	-	-	-	
Total F	TE	7.000	2.000	-	9.000	

13100-Lieutenant Governor

Recommended Base Budget			FY 2021-22	FY:	2022-23
Requirements	:	\$	927,695 \$		927,695
Less: Receipts		\$	- \$		<u>-</u>
Net Appropriation	:	\$_	927,695 \$		927,695
FTE			7.000		7.000
Legislative Changes					
Reserve for Salaries and Benefits					
215 Compensation Increase Reserve	Requirements	\$	20.093R	\$	40,186R
Provides funding for an across-the-board salary increase of	Less: Receipts	\$	•		-
2.5% in FY 2021-22, and an additional across-the-board salary increase of 2.5% in FY 2022-23.	Net Appropriation	\$	20,093	\$	40,186
IIICIEdSE 01 2.3 /0 III F 1 2022-23.	FTE		-		-
216 State Retirement Contributions	Requirements	\$	3.542R	\$	7,830R
Increases the State's contribution for members of the	requirements	Ψ	3,977NR	•	5,779N
Teachers' and State Employees' Retirement System (TSERS)	Less: Receipts	\$	- :	\$	· -
supported by the General Fund to fund the actuarially determined contribution and retiree medical premiums, and to	Net Appropriation	\$	7,519	\$	13,609
provide one-time cost-of-living supplements to retirees of 2%	FTE		-		-
in FY 2021-22 and 3% in FY 2022-23.					
217 State Health Plan	Requirements	\$	4.851R	\$	7,497R
Provides additional funding to continue health benefit	Less: Receipts	\$	· ·		-,
Provides additional funding to continue health benefit coverage for enrolled active employees supported by the General Fund for the 2021-23 fiscal biennium.	Net Appropriation	\$	4,851	\$ <u> </u>	7,497
General Fund for the 2021-23 fiscal blennium.	FTE		-		-
218 Unfunded Liability Solvency Reserve	Doguiromento	¢		¢	1,989N
	Requirements Less: Receipts	\$ \$			1,989N
218 Unfunded Liability Solvency Reserve Allocates funds from the Unfunded Liability Solvency Reserve to pay additional contributions to the Teachers' and State	Net Appropriation	· -			1,9091
Employees' Retirement System and Retiree Health Benefit Fund.	FTE	•	- -	•	-
Tulid.					
State Fiscal Recovery Fund	Requirements	\$	- \$	- 3,542R \$ 3,977NR	-
Fund Code: xxxx	Less: Receipts	\$	- \$		
	Net Appropriation	\$	- \$		-
	FTE		-		-
219 State Fiscal Recovery Fund - Premium Pay Bonuses	Requirements	\$	10.525NR	\$	_
Fund Code: xxxx	Less: Receipts	\$	•		_
Provides a \$1,000 bonus for full-time State employees and	Net Appropriation	\$	- :	<u> </u>	_
local education employees, regardless of funding source. Also provides an additional \$500 bonus to employees in at least one of the following employee groups: 1) Employees with an annual salary of less than \$75,000, 2) Law enforcement officers, 3) Employees in the Department of	FTE		-		-
Public Safety, Division of Adult Correction and Juvenile Justice, with job duties requiring frequent in-person contact, or 4) Employees of the Department of Health and Human Services in a position at a 24-hour residential or treatment facility.					

Conference Report on the Base, Capital and Expansion Budget			FY 2021-22	<u>FY</u>	<u>/ 2022-23</u>
State Fiscal Recovery Fund Revised Budget	Requirements	\$	10,525	\$	-
	Less: Receipts	\$	10,525	\$	<u> </u>
	Net Appropriation	\$	0	\$	-
	FTE		-		-
Administration	Requirements	\$	927,695	\$	927,695
Fund Code: 1110	Less: Receipts	\$	-	\$	<u>-</u>
	Net Appropriation	\$	927,695	\$	927,695
	FTE		7.000		7.000
220 Education Advisor	Requirements	\$	120,000 R	\$	120,000R
Fund Code: 1110	Less: Receipts	\$_		\$_	
Provides funds for an education advisor position and operating costs.	Net Appropriation	\$	120,000	\$	120,000
oporating cools.	FTE		1.000		1.000
221 Constituent Services Position	Requirements	\$	89,158R	\$	89,158R
Fund Code: 1110	Less: Receipts	\$	-	\$	-
Provides funds for a constituent services position and	Net Appropriation		89,158	\$	89,158
operating costs.	FTE		1.000		1.000
Administration Revised Budget	Requirements	\$	1,136,853	\$	1,136,853
	Less: Receipts	\$	-	\$	<u>-</u> _
	Net Appropriation	\$	1,136,853	\$	1,136,853
	FTE		9.000		9.000
Total Legislative Changes					
	•	\$	252,146		272,439
	Less: Receipts	\$	10,525	\$	1,989
	Net Appropriation	\$	241,621	\$	270,450
	FTE		2.000		2.000
	Recurring	\$	237,644	\$	264,671
	Nonrecurring	\$	3,977	\$	5,779
	Net Appropriation	\$	241,621	\$	270,450
	FTE		2.000		2.000
Revised Budget					4 000 101
Revised Requirements		\$	1,179,841		1,200,134
Revised Receipts		\$	10,525		1,989
Revised Net Appropriation Revised FTE		\$	1,169,316 9.000	Ф	1,198,145 9.000
VEA1967 L.I.E			9.000		9.000

Military and Veterans Affairs Budget Code 13050

Gener	al Fund Budge	et
	FY 2021-22	FY 2022-23
Base Budget		
Requirements	\$67,155,001	\$67,155,001
Receipts	\$57,415,186	\$57,415,186
Net Appropriation	\$9,739,815	\$9,739,815
Legislative Changes		
Requirements	(\$55,217,821)	(\$54,718,831)
Receipts	(\$57,096,988)	(\$57,245,182)
Net Appropriation	\$1,879,167	\$2,526,351
Revised Budget		
Requirements	\$11,937,180	\$12,436,170
Receipts	\$318,198	\$170,004
Net Appropriation	\$11,618,982	\$12,266,166
Gen	eral Fund FTE	
Base Budget	91.750	91.750
Legislative Changes	(3.750)	(3.750)
Revised Budget	88.000	88.000

Summary of General Fund Appropriations Fiscal Year 2021-22 2021 Legislative Session

Militai	ry and Veterans Affairs									
Budge	et Code 13050		Base Budget		<u>Le</u>	gislative Change	<u>s</u>	J	Revised Budget	
Fund				Net			Net			Net
Code	Fund Name	Requirements	Receipts	Appropriation	Requirements	Receipts	Appropriation	Requirements	Receipts	Appropriation
1100	Administration	1,342,012	-	1,342,012	218,094	-	218,094	1,560,106	-	1,560,106
1200	Veterans' Affairs-Services	16,431,358	8,920,964	7,510,394	(8,070,964)	(8,920,964)	850,000	8,360,394	-	8,360,394
1300	State Veterans' Homes Program	48,336,894	48,336,894	-	(48,336,894)	(48,336,894)	-	-	-	-
1400	Military Affairs Division	477,396	157,328	320,068	250,000	-	250,000	727,396	157,328	570,068
1500	VA Cemeteries	567,341	-	567,341	440,485	-	440,485	1,007,826	-	1,007,826
XXXX	State Fiscal Recovery Fund	-	-	-	160,870	160,870	-	160,870	160,870	-
Reser	ve for Salaries and Benefits									
N/A	Unfunded Liability Solvency Reserve	-	-	-	-	-	-	-	-	-
N/A	State Retirement Contributions	-	-	-	47,929	-	47,929	47,929	-	47,929
N/A	State Health Plan	-	-	-	55,544	-	55,544	55,544	-	55,544
N/A	Compensation Increase Reserve	-	-	-	128,070	-	128,070	128,070	-	128,070
Depar	tmentwide									
N/A	Information Technology Rates	-	-	-	56,415	-	56,415	56,415	-	56,415
N/A	Base Budget Correction	-	-	-	(167,370)	-	(167,370)	(167,370)	-	(167,370)
Total		\$67,155,001	\$57,415,186	\$9,739,815	(\$55,217,821)	(\$57,096,988)	\$1,879,167	\$11,937,180	\$318,198	\$11,618,982

Summary of General Fund Appropriations Fiscal Year 2022-23 2021 Legislative Session

Milita	ry and Veterans Affairs									
Budge	et Code 13050		Base Budget			Legislative Changes			Revised Budget	
Fund Code		Requirements	Receipts	Net Appropriation	Requirements	Receipts	Net Appropriation	Requirements	Receipts	Net Appropriation
	Administration	1,342,012		1,342,012	218,094	-	218,094	1,560,106	-	1,560,106
1200	Veterans' Affairs-Services	16,431,358	8,920,964	7,510,394	(8,620,964)	(8,920,964)	300,000	7,810,394	-	7,810,394
1300	State Veterans' Homes Program	48,336,894	48,336,894	-	(48,336,894)	(48,336,894)	-	-	-	-
1400	Military Affairs Division	477,396	157,328	320,068	1,250,000	-	1,250,000	1,727,396	157,328	1,570,068
1500	VA Cemeteries	567,341	-	567,341	440,485	-	440,485	1,007,826	-	1,007,826
XXXX	State Fiscal Recovery Fund	-	-	-	-	-	-	-	-	-
Reser	ve for Salaries and Benefits									
N/A	Unfunded Liability Solvency Reserve	-	=	-	12,676	12,676	-	12,676	12,676	=
N/A	State Retirement Contributions	-	-	ı	86,746	-	86,746	86,746	-	86,746
N/A	State Health Plan	-	-	ı	85,841	-	85,841	85,841	-	85,841
N/A	Compensation Increase Reserve	-	-	-	256,140	-	256,140	256,140	-	256,140
Depar	rtmentwide									
N/A	Information Technology Rates	-	-	-	56,415	-	56,415	56,415	-	56,415
N/A	Base Budget Correction	-	-	-	(167,370)	-	(167,370)	(167,370)	-	(167,370)
Total		\$67,155,001	\$57,415,186	\$9,739,815	(\$54,718,831)	(\$57,245,182)	\$2,526,351	\$12,436,170	\$170,004	\$12,266,166

Summary of General Fund Total Requirements FTE Fiscal Year 2021-22 2021 Legislative Session

Military	and Veterans Affairs				
Budget	Code 13050	Base	Legislative	Changes	Revised
Fund Code	Fund Name	Total Requirements	Net Appropriation	Receipts	Total Requirements
1100	Administration	11.000	2.000	-	13.000
1200	Veterans' Affairs-Services	58.000	-	-	58.000
1300	State Veterans' Homes Program	9.750	-	(9.750)	
1400	Military Affairs Division	5.000	-	-	5.000
1500	VA Cemeteries	8.000	4.000	-	12.000
XXXX	State Fiscal Recovery Fund	-	-	-	
Total F	TE	91.750	6.000	(9.750)	88.000

Summary of General Fund Total Requirements FTE Fiscal Year 2022-23 2021 Legislative Session

Budget	Code 13050	<u>Base</u>	<u>Legislative</u>	Changes	Revised
Fund Code	Fund Name	Total Requirements	Net Appropriation	Receipts	Total Requirements
1100	Administration	11.000	2.000	-	13.000
1200	Veterans' Affairs-Services	58.000	-	-	58.000
1300	State Veterans' Homes Program	9.750	-	(9.750)	
1400	Military Affairs Division	5.000	-	-	5.000
1500	VA Cemeteries	8.000	4.000	-	12.000
XXXX	State Fiscal Recovery Fund	-	-	-	
Total F	TE	91.750	6.000	(9.750)	88.000

Conference Report on the Base, Capital and Expansion Budget

13050-Military and Veterans Affairs

Recommended Base Budget			FY 2021-22	<u>FY</u>	<u> 2022-23</u>
Requirements		\$	67,155,001 \$		67,155,001
Less: Receipts		\$	57,415,186 \$		57,415,186
Net Appropriation		\$	9,739,815 \$		9,739,815
FTE			91.750		91.750
Legislative Changes					
Reserve for Salaries and Benefits					
222 Compensation Increase Reserve	Requirements	\$	128,070R	\$	256,140R
Provides funding for an across-the-board salary increase of	Less: Receipts	\$		\$	-
2.5% in FY 2021-22, and an additional across-the-board salary increase of 2.5% in FY 2022-23.	Net Appropriation	\$	128,070	\$	256,140
Inclease of 2.5% In F1 2022-25.	FTE		-		-
223 State Retirement Contributions	Requirements	\$	22,578R	\$	49,909R
Increases the State's contribution for members of the	requirements	٧	25,351 NR	Ψ	36,837N
Teachers' and State Employees' Retirement System (TSERS)	Less: Receipts	\$	- :	\$	-
supported by the General Fund to fund the actuarially determined contribution and retiree medical premiums, and to	Net Appropriation	\$	47,929	\$	86,746
provide one-time cost-of-living supplements to retirees of 2%	FTE		-		-
in FY 2021-22 and 3% in FY 2022-23.					
224 State Health Plan	Requirements	\$	55,544R	\$	85,841R
Provides additional funding to continue health benefit	Less: Receipts	\$	•	\$	-
coverage for enrolled active employees supported by the General Fund for the 2021-23 fiscal biennium.	Net Appropriation	\$	55,544	\$	85,841
General Fund for the 2021-23 listal diennium.	FTE		-		-
225 Unfunded Liability Solvency Reserve	Requirements	\$		\$	12,676N
Allocates funds from the Unfunded Liability Solvency Reserve	Less: Receipts	\$			12,676N
to pay additional contributions to the Teachers' and State	Net Appropriation				
Employees' Retirement System and Retiree Health Benefit Fund.	FTE		-		-
Otata Finant Burnary Franci					
State Fiscal Recovery Fund Fund Code: xxxx	Requirements	\$ \$	•	\$ 12,67 \$	
	Less: Receipts		<u> </u>		<u>-</u> _
	Net Appropriation	ι ֆ	- \$		-
	FTE		-		-
226 State Fiscal Recovery Fund - Premium Pay Bonuses	Requirements	\$	160,870NR	\$	-
Fund Code: xxxx	Less: Receipts	\$	160,870NR	\$	-
Provides a \$1,000 bonus for full-time State employees and local education employees, regardless of funding source.	Net Appropriation	\$	- :	\$	-
Also provides an additional \$500 bonus to employees in at least one of the following employee groups: 1) Employees	FTE		-		-
with an annual salary of less than \$75,000, 2) Law enforcement officers, 3) Employees in the Department of Public Safety, Division of Adult Correction and Juvenile					
Justice, with job duties requiring frequent in-person contact, or 4) Employees of the Department of Health and Human Services in a position at a 24-hour residential or treatment facility.					

Conference Report on the Base, Capital and Expansion Budget		ļ	FY 2021-22	<u>F</u>	Y 2022-23
State Fiscal Recovery Fund Revised Budget	Requirements	\$	160,870	\$	-
	Less: Receipts	\$	160,870	\$	<u>-</u>
	Net Appropriation	\$	0	\$	-
	FTE		-		-
Departmentwide					
227 Information Technology Rates	Requirements	\$	56,415R	\$	56,415R
Adjusts funding based on the FY 2021-22 approved	Less: Receipts	\$	-	\$	-
Department of Information Technology rates. This amount reflects the net impact of the change in subscription rates and the change in service delivery rates.	Net Appropriation FTE	\$	56,415 -	\$	56,415 -
228 Base Budget Correction	Requirements	\$	(167,370)R	\$	(167,370)R
Eliminates increases included in the base budget for	Less: Receipts	\$	-	\$	-
information technology charges, motor fleet and mail services. Base budget increases for these purposes are not allowed by the State Budget Act (G.S. 143C-1-1(d)(1c)).	Net Appropriation FTE	\$	(167,370)	\$	(167,370)
Administration Fund Code: 1100	Requirements	\$	1,342,012	\$	1,342,012
Fund Code: 1100	Less: Receipts	\$	-	\$	<u>-</u>
	Net Appropriation	\$	1,342,012	\$	1,342,012
	FTE		11.000		11.000
229 Program Analyst Fund Code: 1100	Requirements	\$	123,000 R	\$	123,000R
Provides funds for a position to work with the Department's	Less: Receipts Net Appropriation	<u></u> *_	123,000	\$ \$	123,000
leadership and program managers to understand statutory requirements, develop data collection and measurement plans, and to achieve agency goals and objectives.	FTE	Ψ	1.000	•	1.000
230 Internal Audit	Requirements	\$	95,094R	\$	95,094R
Fund Code: 1100	Less: Receipts	\$	-	\$	-
Provides funds for an Auditor II position to provide in-house internal auditing support to the Department.	Net Appropriation	\$	95,094	\$	95,094
internal additing support to the Department.	FTE		1.000		1.000
Administration Revised Budget	Requirements	\$	1,560,106	\$	1,560,106
	Less: Receipts	\$	-	\$	
	Net Appropriation	\$	1,560,106	\$	1,560,106
	FTE		13.000		13.000
Veterans' Affairs - Services	Requirements	\$	16,431,358	\$	16,431,358
Fund Code: 1200	Less: Receipts	\$	8,920,964	\$	8,920,964
	Net Appropriation	\$	7,510,394	\$	7,510,394
	FTE		58.000		58.000
231 Claims Management System Fund Code: 1200	Requirements Less: Receipts	\$ \$	500,000 N	IR \$	<u>-</u>
Provides funds to replace the current system for processing and tracking veterans benefits with a web-based system.	Net Appropriation FTE		500,000	\$	

Conference Report on the Base, Capital and Expansion Budget		FY 2021-22	FY 2022-23
232 Suicide Prevention for Active Duty Military and Veterans Fund Code: 1200	Requirements \$ Less: Receipts \$,	R \$ 200,000NR \$ -
Provides funds for outreach, training, and other suicide prevention activities to veterans and active duty military personnel.	Net Appropriation \$		\$ 200,000
233 Veterans Resource Guide Fund Code: 1200	Requirements \$ Less: Receipts \$,	R \$ 50,000NR \$ -
Provides funds to update the Veterans Resource Guide.	Net Appropriation \$	50,000	\$ 50,000
234 Military Missions in Action Fund Code: 1200	Requirements \$ Less: Receipts \$	•	₹\$ -
Provides a directed grant to Military Missions in Action to assist disabled veterans and military families.	Less: Receipts \$ Net Appropriation \$ FTE		\$ - -
235 ALCOVETS, Inc. Fund Code: 1200	Requirements \$ Less: Receipts \$		\$ 50,000NR \$ -
Provides a directed grant to ALCOVETS, Inc. in Graham, NC.	Net Appropriation \$		\$ 50,000
236 Technical Adjustment Fund Code: 1200	Requirements \$ Less: Receipts \$		\$ 1,733,061R \$ -
Budgets funds appropriated for scholarships to State public universities as an intragovernmental transfer to Budget Code 23050 to allow all scholarship funds to be disbursed directly from the special fund.	Net Appropriation \$	1,733,061	\$ 1,733,061
237 Technical Adjustment Fund Code: 1200	Requirements \$	(, , ,	\$ (1,733,061)R \$ -
Adjusts the budget to eliminate the direct expenditure of scholarships funds for State public colleges and universities. These funds are being budgeted as an intragovernmental transfer to Budget Code 23050 to allow these funds to be disbursed directly from the special fund.	Less: Receipts \$ Net Appropriation \$ FTE		\$ (1,733,061)
238 Technical Adjustment Fund Code: 1200	Requirements \$ Less: Receipts \$	•	\$ 936,443R \$ -
Budgets net General Fund appropriations for scholarships to State private universities as an intragovernmental transfer to Budget Code 23050 to allow all scholarship funds to be disbursed directly from the special fund.	Net Appropriation \$		\$ 936,443
239 Scholarship Funds Administration Fund Code: 1200	Requirements \$ Less: Receipts \$, ,	\$ (936,443)R \$ -
Adjusts the budget to eliminate the direct expenditure of scholarships funds for State private colleges and universities. These funds are being budgeted as an intragovernmental transfer to Budget Code 23050 to allow these funds to be disbursed directly from the special fund.	Less: Receipts \$ Net Appropriation \$ FTE		\$ (936,443)
240 Technical Adjustment Fund Code: 1200	Requirements \$	(, , ,	\$ (8,920,964)R
Realigns the budget for the Scholarships for Children of Wartime Veterans program to reduce unnecessary transfers from Budget Code 23050 to the agency's operating budget.	Less: Receipts \$ Net Appropriation \$ FTE	(-)/	\$ (8,920,964) R \$ -

Conference Report on the Base, Capital and Expansion Budge	t	FY 2021-22	<u>FY</u>	<u>′ 2022-23</u>
Veterans' Affairs - Services Revised Budget	Requirements \$ Less: Receipts \$	8,360,394	\$ \$	7,810,394
	Net Appropriation \$	8,360,394	\$	7,810,394
	FTE	58.000		58.000
Veterans' Homes Programs	Requirements \$	48,336,894	\$	48,336,894
Fund Code: 1300	Less: Receipts \$	48,336,894	\$	48,336,894
	Net Appropriation \$	0	\$	0
	FTE	9.750		9.750
241 Technical Adjustment	Requirements \$	(48,336,894) F	\$	(48,336,894)R
Fund Code: 1300	Less: Receipts \$	(48,336,894) F	\$_	(48,336,894)R
Realigns the operating budget to eliminate budgetary transfers for the cost of the State's four veterans homes to the Department's operating budget. The Department will administer the operating budgets of the veterans homes from the existing special fund.	Net Appropriation \$ FTE	(9.750)	\$	(9.750)
Veterans' Homes Programs Revised Budget	Requirements \$		\$	
	Less: Receipts \$	-	\$	<u>-</u>
	Net Appropriation \$	-	\$	<u>-</u>
	FTE	-		-
Military Affairs Division	Requirements \$	477,396	\$	477,396
Fund Code: 1400	Less: Receipts \$	157,328	\$	157,328
	Net Appropriation \$	320,068	\$	320,068
	FTE	5.000		5.000
242 Interpreting Freedom Foundation, Inc. Fund Code: 1400	Requirements \$	250,000 N		250,000 NF
Provides a directed grant to support former military	Less: Receipts \$ Net Appropriation \$	250,000	\$_ \$	250,000
interpreters and their families.	FTE	230,000	Ψ	250,000
243 Military Presence Stabilization Fund	Requirements \$	_	\$	1,000,000NF
Fund Code: 1400	Less: Receipts \$	<u>-</u>	\$	<u> </u>
Provides additional funds to enhance the State's efforts to support military installations and the military defense industry across the State and to position the State to respond to renewed military base realignment activities at the federal level.	Net Appropriation \$ FTE	-	\$	1,000,000
Military Affairs Division Revised Budget	Requirements \$	727,396	\$	1,727,396
	Less: Receipts \$	157,328	\$	157,328
	Net Appropriation \$	570,068	\$	1,570,068
	FTE	5.000		5.000
Veterans' Cemeteries Fund Code: 1500	Requirements \$ Less: Receipts \$	567,341 -	\$ \$	567,341 <u>-</u>
	Net Appropriation \$	567,341	\$	567,341

		FY 2021-22	<u>F</u>	<u>/ 2022-23</u>
Requirements Less: Receipts Net Appropriation FTE	\$ \$ 1 \$	440,485 R - 440,485 4.000	\$ \$_ \$	440,485 R - 440,485 4.000
Requirements Less: Receipts	\$ \$	1,007,826	\$ \$	1,007,826
Net Appropriation	\$	1,007,826	\$	1,007,826
FTE		12.000		12.000
Requirements Less: Receipts Net Appropriation	\$ \$ 1 \$	(57,096,988)	\$	(54,718,831) (57,245,182) 2,526,351
FTE		(3.750)		(3.750)
Recurring Nonrecurring	\$ \$,		939,514 1,586,837
Net Appropriation	\$	1,879,167	\$	2,526,351
FTE		(3.750)		(3.750)
	\$ \$ \$	318,198	\$	12,436,170 170,004 12,266,166
	Less: Receipts Net Appropriation FTE Requirements Less: Receipts Net Appropriation FTE Requirements Less: Receipts Net Appropriation FTE Recurring Nonrecurring Net Appropriation	Less: Receipts \$ Net Appropriation \$ FTE Requirements \$ Less: Receipts \$ Net Appropriation \$ FTE Requirements \$ Less: Receipts \$ Net Appropriation \$ FTE Recurring \$ Nonrecurring \$ Net Appropriation \$ FTE Recurring \$ Net Appropriation \$	Requirements \$ 440,485 R Less: Receipts \$ 440,485 FTE \$ 4,000 Requirements \$ 1,007,826 Less: Receipts \$ - Net Appropriation \$ 1,007,826 FTE \$ 12,000 Requirements \$ (55,217,821) Less: Receipts \$ (57,096,988) Net Appropriation \$ 1,879,167 FTE \$ (3.750) Recurring \$ 753,816 Nonrecurring \$ 1,125,351 Net Appropriation \$ 1,879,167 FTE \$ (3.750) FTE \$ (3.750)	Requirements \$ 440,485 R \$ Less: Receipts \$ 440,485 \$ FTE \$ 4.000 \$ Requirements \$ 1,007,826 \$ Less: Receipts \$ - \$ \$ Net Appropriation \$ 1,007,826 \$ FTE \$ 12.000 \$ Requirements \$ (55,217,821) \$ Less: Receipts \$ (57,096,988) \$ Net Appropriation \$ 1,879,167 \$ FTE \$ (3.750) Recurring \$ 753,816 \$ Nonrecurring \$ 1,125,351 \$ Net Appropriation \$ 1,879,167 \$ FTE \$ (3.750) FTE \$ (3.750)

23050-Special Revenue - Department of Military and Veterans Affairs

			FY 2021-22	<u>F</u>	Y 2022-23
Recommended Base Budget					
Requirements		\$ \$	10,023,254		10,023,254
Receipts		· -	10,014,181		10,014,181
Net Appropriation from (Increase to) Fund Balance		\$_	9,073	\$ _	9,073
FTE			15.250		15.250
Legislative Changes					
Military Presence Stabilization Fund Fund Code: 2228					_
245 Military Presence Stabilization Fund Fund Code: 2228	Requirements Less: Receipts	\$ \$	-	\$ \$	1,000,000 NF 1,000,000 NF
Budgets the additional funds transferred from Budget Code 13050 to enhance the State's efforts to support military installations and the defense industry across the State and to position the State to respond to renewed military base realignment activities at the federal level.	Net Change FTE	\$	-	\$	-
Scholarships for Children of Wartime Veterans Fund Code: 2230					_
246 Technical Adjustment	Requirements	\$	(8,920,964)R	\$	(8,920,964)R
Fund Code: 2230	Less: Receipts	\$	-	\$	-
Eliminates the transfer of Escheats funds to Budget Code 13050 to allow all scholarship funds to be disbursed directly from this special fund.	Net Change FTE	\$	(8,920,964)	\$	(8,920,964)
247 Scholarships for Children of Wartime Veterans	Requirements	\$	2,000,000R	\$	2,000,000R
Fund Code: 2230	Less: Receipts	\$_	2,000,000R	\$_	2,000,000R
Provides funds to increase scholarship awards pursuant to Article IX, Section 10 of the NC Constitution. The additional funds will increase the transfer from the Escheat Fund to \$10.9 million in each year of the biennium.	Net Change FTE	\$	-	\$	-
248 Technical Adjustment	Requirements	\$	8,920,964R		8,920,964R
Fund Code: 2230	Less: Receipts	\$_		\$_	<u>-</u>
Adjusts the budget to allow scholarship funds to be administered directly within this special fund.	Net Change FTE	\$	8,920,964	\$	8,920,964 -
249 Technical Adjustment	Requirements	\$	1,733,061R	\$	1,733,061 R
Fund Code: 2230	Less: Receipts	\$_	1,733,061R	\$_	1,733,061 R
Adjusts the budget for the transfer of funds from Budget Code 13050 to allow all scholarship funds for State public universities be disbursed directly from this special fund.	Net Change FTE	\$	-	\$	-
250 Technical Adjustment	Requirements	\$	936,443R	\$	936,443R
Fund Code: 2230	Less: Receipts	\$_	936,443R	_	936,443R
Adjusts the budget for the transfer of funds from Budget Code 13050 to allow all scholarship funds for State private colleges and universities to be disbursed directly from this special fund.	Net Change FTE	\$	-	\$	-
Veterans Cemetaries Fund Code: 2227					
251 No direct change	Requirements	\$	-	\$	-
	Less: Receipts	\$_	<u>-</u>	\$_	<u> </u>
	Net Change FTE	\$	-	\$	=

Total Legislative Changes			
	Requirements	\$ 4,669,504	\$ 5,669,504
	Less: Receipts	\$ 4,669,504	\$ 5,669,504
	Net Change	\$ -	\$ -
	FTE	-	-
Revised Budget			
Revised Requirements		\$ 14,692,758	\$ 15,692,758
Revised Receipts		\$ 14,683,685	\$ 15,683,685
Revised Net Appropriation from (Increase to) Fund Balance		\$ 9,073	\$ 9,073
Revised FTE		15.250	15.250
Fund Balance Availability Statement			
Estimated Beginning Fund Balance		3,798,711	3,789,638
Less: Net Appropriation from (Increase to) Fund Balance		\$ 9,073	\$ 9,073
Estimated Year-End Fund Balance		\$ 3,789,638	\$ 3,780,565

23051-North Carolina Veterans Cemetery Trust Fund

			FY 2021-22		FY 2022-23
Recommended Base Budget					
Requirements		\$	-	\$	-
Receipts		\$ _	<u>-</u>	\$ _	-
Net Appropriation from (Increase to) Fund Balance		\$_		\$_	<u>-</u>
FTE			-		-
Legislative Changes					
252 Initial Deposit	Requirements	\$	-	\$	-
Reflects the deposit of funds, transferred from Special Fund	Less: Receipts	\$	15,000,000 NF	₹\$	-
63050, into the North Carolina Veterans Cemeteries Fund	Net Change	\$	(15,000,000)	\$	-
established in S.L. 2020-78, for the ongoing maintenance of the State's veterans cemeteries when they reach capacity.	FTE		-		-
Total Legislative Changes					
	Requirements	\$	-	\$	-
	Less: Receipts	\$	15,000,000	\$	-
	Net Change	\$	(15,000,000)	\$	-
	FTE		-		-
Revised Budget					
Revised Requirements		\$	-	\$	-
Revised Receipts		\$	15,000,000 (15,000,000)	_	
Revised Net Appropriation from (Increase to) Fund Balance Revised FTE		p	(15,000,000)	.	
Fund Balance Availability Statement					45 000 000
Estimated Beginning Fund Balance		¢	(45 000 000)	æ	15,000,000
Less: Net Appropriation from (Increase to) Fund Balance Estimated Year-End Fund Balance		\$	(15,000,000) 15,000,000	_	15,000,000
Estimated Tear-Ellu Fullu Dalalice		Ψ	15,000,000	Ψ	15,000,000

63050-NC Veterans Home Trust Fund

			FY 2021-22	E	Y 2022-23
Requirements Receipts		\$ \$	60,317,538 58,603,292		60,317,538 58,603,292
Net Appropriation from (Increase to) Fund Balance		\$	1,714,246		1,714,246
FTE		-	-		-
Legislative Changes					
Services to Veterans - Other Fund Code: 6vvv					
253 State Match for New Nursing Facility Fund Code: 6vvv	Requirements Less: Receipts	\$ \$	29,995,000N -	R \$ \$	- -
Provides funds to match a potential federal grant to construct a new nursing facility in Wake County.	Net Change FTE	\$	29,995,000	\$	- -
254 The Independence Fund, Inc. Fund Code: 6vvv	Requirements Less: Receipts	\$ \$	2,000,000N	R \$	-
Provides a directed grant to establish and implement a pilot program to expand the Veterans Justice Intervention program.	Net Change FTE	\$	2,000,000	\$	- -
255 Veterans Life Center Challenge Grant Fund Code: 6vvv	Requirements Less: Receipts	\$ \$	750,000R	\$ \$	750,000R
Provides funds for a challenge grant to the Veterans Life Center in Butner, NC.	Net Change FTE	\$	750,000	\$	750,000
256 Operating Funds for New Nursing Facility Fund Code: 6vvv	Requirements Less: Receipts	\$ \$	3,700,000R 3,700,000R		11,100,000R 11,100,000R
Budgets patient receipts to provide funds for the opening of the new veterans nursing facility in Kernersville, NC, and for the establishment of a Veterans Services Officer position to be stationed at the facility, as required by federal law.	Net Change FTE	\$	1.000	\$	1.000
257 Assessment and Planning Contract Fund Code: 6vvv	Requirements Less: Receipts	\$ \$	250,000N	R \$	-
Provides funds to contract for subject matter expertise to assess the long-term care needs of veterans and to assist the Department in developing a plan to meet those needs.	Net Change FTE	\$	250,000	\$	
258 Services to Veterans Fund Code: 6vvv	Requirements Less: Receipts	\$ \$	-	\$ \$	1,000,000NF
Provides a directed grant to Purple Heart Homes, Inc., to support the Veterans Aging in Place and veterans home ownership programs for eligible veterans and their families.	Net Change FTE	\$	-	\$	1,000,000
259 North Carolina Veterans Cemeteries Trust Fund Fund Code: 6vvv	Requirements Less: Receipts	\$ \$	15,000,000N -	R \$ \$	- -
Transfers funds to the special fund established in S.L. 2020-78, Section 17.4, to provide a source of funds for the ongoing maintenance of the State's veterans cemeteries when they reach capacity and are closed to new interments.	Net Change FTE	\$	15,000,000	\$	- -
NC State Veterans Homes Administration Fund Code: 6770					
260 Technical Adjustment Fund Code: 6770	Requirements	\$ \$	1,075,955R		1,075,955R
Budgets funds allocated across the 4 nursing facility base budgets to a new fund code for administrative support to the NC State Veterans Homes program.	Less: Receipts Net Change FTE	\$_ \$	1,075,955 5.750	\$_ \$	1,075,955 5.750

NC Veterans Home Trust Fund F 143

Conference Report on the Base, Capital and Expansion Budge	t		FY 2021-22	<u>F</u>	<u>/ 2022-23</u>
State Veterans Home - Fayetteville, NC Fund Code: 6771					
261 Technical Adjustment Fund Code: 6771	Requirements Less: Receipts	\$ \$	(13,133,081)R -	\$ \$	(13,133,081)R -
Eliminates the transfer to the Department's operating budget. The cost of operating this facility and the offsetting receipts will remain within this special fund.	Net Change FTE	\$	(13,133,081)	\$	(13,133,081)
262 Technical Adjustment Fund Code: 6771	Requirements Less: Receipts	\$ \$	12,840,600R -	\$ \$	12,840,600R -
Adjusts the budget to establish the operating budget for the State veterans nursing facility located in Fayetteville, NC.	Net Change FTE	\$	12,840,600 1.000	\$	12,840,600 1.000
State Veterans Home - Salisbury, NC Fund Code: 6773					
263 Technical Adjustment Fund Code: 6773	Requirements Less: Receipts	\$ \$	(11,191,084)R -	\$ \$	(11,191,084)R -
Eliminates the transfer to the Department's operating budget. The cost of operating this facility and the offsetting receipts will remain within this special fund.	Net Change FTE	\$	(11,191,084)	\$	(11,191,084)
264 Technical Adjustment Fund Code: 6773	Requirements Less: Receipts	\$ \$	10,954,533R -	\$ \$	10,954,533R -
Adjusts the budget to establish the operating budget for the State veterans nursing facility located in Salisbury, NC.	Net Change FTE	\$	10,954,533 1.000	\$	10,954,533 1.000
State Veterans Home - Kinston Fund Code: 6774					
265 Technical Adjustment Fund Code: 6774	Requirements Less: Receipts	\$ \$	(12,032,085)R	\$ \$	(12,032,085)R
Eliminates the transfer to the Department's operating budget. The cost of operating this facility and the offsetting receipts will remain within this special fund.	Net Change FTE	\$	(12,032,085)	\$	(12,032,085)
266 Technical Adjustment Fund Code: 6774	Requirements Less: Receipts	\$ \$	11,733,799R -	\$ \$	11,733,799R -
Adjusts the budget to establish the operating budget for the State veterans nursing facility located in Kinston, NC.	Net Change FTE	\$	11,733,799 1.000	\$	11,733,799 1.000
State Veterans Home - Black Mountain, NC Fund Code: 6775					
267 Technical Adjustment Fund Code: 6775	Requirements Less: Receipts	\$ \$	(11,980,644)R -	\$ \$	(11,980,644)R
Eliminates the transfer to the Department's operating budget. The cost of operating this facility and the offsetting receipts will remain within this special fund.	Net Change FTE	\$	(11,980,644)	\$	(11,980,644)
268 Technical Adjustment Fund Code: 6775	Requirements Less: Receipts	\$ \$	11,732,007R	\$ \$	11,732,007R
Adjusts the budget to establish the operating budget for the State veterans nursing facility located in Black Mountain, NC.	Net Change FTE	\$	11,732,007 1.000	\$	11,732,007 1.000

NC Veterans Home Trust Fund F 144

Total Legislative Changes			
	Requirements	\$ 51,695,000	\$ 12,850,000
	Less: Receipts	\$ 3,700,000	\$ 11,100,000
	Net Change	\$ 47,995,000	\$ 1,750,000
	FTE	10.750	10.750
Revised Budget			
Revised Requirements		\$ 112,012,538	\$ 73,167,538
Revised Receipts		\$ 62,303,292	\$ 69,703,292
Revised Net Appropriation from (Increase to) Fund Balance		\$ 49,709,246	\$ 3,464,246
Revised FTE		 10.750	10.750
Fund Balance Availability Statement			
Estimated Beginning Fund Balance		63,242,752	13,533,506
Less: Net Appropriation from (Increase to) Fund Balance		\$ 49,709,246	\$ 3,464,246
Estimated Year-End Fund Balance		\$ 13,533,506	\$ 10,069,260

NC Veterans Home Trust Fund F 145

Revenue Budget Code 14700

	FY 2021-22	FY 2022-23
Base Budget		
Requirements	\$155,095,449	\$155,096,811
Receipts	\$63,306,741	\$63,311,155
Net Appropriation	\$91,788,708	\$91,785,656
Legislative Changes		
Requirements	\$524,482,266	\$21,581,025
Receipts	\$505,589,220	\$167,356
Net Appropriation	\$18,893,046	\$21,413,669
Revised Budget		
Requirements	\$679,577,715	\$176,677,836
Receipts	\$568,895,961	\$63,478,511
Net Appropriation	\$110,681,754	\$113,199,325
Gen	eral Fund FTE	
Base Budget	1,463.386	1,463.386
Legislative Changes	(7.288)	(7.288)
Revised Budget	1,456.098	1,456.098

Revenue F 146

Summary of General Fund Appropriations Fiscal Year 2021-22 2021 Legislative Session

Reven	nue									
Budge	et Code 14700	Base Budget			<u>Le</u>	egislative Change	<u>s</u>		Revised Budget	
Fund Code	Fund Name	Requirements	Receipts	Net Appropriation	Requirements	Receipts	Net Appropriation	Requirements	Receipts	Net Appropriation
1600	Administration	3,854,788	-	3,854,788	-	-	-	3,854,788		3,854,788
1601	Enterprise Project Management Office	1,334,703	-	1,334,703	-	-	-	1,334,703	-	1,334,703
1603	Human Resources	2,231,710	-	2,231,710	-	-	-	2,231,710	-	2,231,710
1605	Information Technology	18,399,216	461,423	17,937,793	17,650,000	750,000	16,900,000	36,049,216	1,211,423	34,837,793
1607	Revenue Research	361,128	-	361,128	-	-	-	361,128	-	361,128
1609	Criminal Investigations	1,185,104	-	1,185,104	-	-	-	1,185,104	-	1,185,104
1624	Income tax division	2,717,711	-	2,717,711	-	-	-	2,717,711	-	2,717,711
1625	Excise Tax Division	443,493	-	443,493	-	-	-	443,493	-	443,493
1627	Sales and Use Taxes	1,714,019	-	1,714,019	-	-	-	1,714,019	-	1,714,019
1629	Local Government Division	5,530,918	5,530,918	-	-	-	-	5,530,918	5,530,918	
1643	Taxpayer Assistance	9,407,298	332,450	9,074,848	-	-	-	9,407,298	332,450	9,074,848
1660	Collection	285,691	-	285,691	-	-	-	285,691	-	285,691
1661	Project Collect Tax	32,325,225	32,325,225	-	-	=	-	32,325,225	32,325,225	
1662	Taxpayer Call Center	12,162,384	12,162,384	-	-	=	-	12,162,384	12,162,384	
1663	Examination	29,150,124	207,347	28,942,777	-	-	-	29,150,124	207,347	28,942,777
1670	Unauthorized Substance Tax	1,752,705	-	1,752,705	-	-	-	1,752,705	-	1,752,705
1681	Business Operations	8,233,242	458,223	7,775,019	-	-	-	8,233,242	458,223	7,775,019
1683	Financial Services	1,243,831	-	1,243,831	-	-	-	1,243,831	-	1,243,831
1685	Submissions Processing Division	11,873,546	940,158	10,933,388	-	=	-	11,873,546	940,158	10,933,388
1700	Motor Fuels	5,831,838	5,831,838	-	-	-	-	5,831,838	5,831,838	
1708	International Registration	260,523	260,523	-	-	-	-	260,523	260,523	
1710	Fuel Tax Compliance	1,723,536	1,723,536	-	-	-	-	1,723,536	1,723,536	
1711	Federal Grant - Joint Operations Center	563,783	563,783	-	=	-	-	563,783	563,783	
1800	White Goods - Disposal Tax	425,000	425,000	-	-	-	-	425,000	425,000	
1820	Scrap Tire Disposal Tax	425,000	425,000	-	-	-	-	425,000	425,000	
1830	Public Transit Tax	792,573	792,573	-	-	-	-	792,573	792,573	
1840	Dry Cleaning Solvent Tax	125,000	125,000	-	-	-	-	125,000	125,000	
1870	Solid Waste Disposal Tax	225,000	225,000	-	-	-	-	225,000	225,000	
1880	911 - Service Charge	516,360	516,360	-	-	-	-	516,360	516,360	
xxxx	State Fiscal Recovery Fund	-	-	-	504,839,220	504,839,220		504,839,220	504,839,220	

Revenue F 147

Summary of General Fund Appropriations Fiscal Year 2021-22 2021 Legislative Session

Rever	nue									
Budge	et Code 14700		Base Budget		<u>Le</u>	gislative Change	<u>s</u>	<u>J</u>	Revised Budget	
Fund				Net			Net			Net
Code	Fund Name	Requirements	Receipts	Appropriation	Requirements	Receipts	Appropriation	Requirements	Receipts	Appropriation
Reser	ve for Salaries and Benefits									
N/A	Compensation Increase Reserve	-	-	-	1,692,190	-	1,692,190	1,692,190	-	1,692,190
N/A	Unfunded Liability Solvency Reserve	-	-	-	-	=	-	-	-	-
N/A	State Retirement Contributions	-	-	-	632,816	-	632,816	632,816	-	632,816
N/A	State Health Plan	-	-	-	579,158	-	579,158	579,158	-	579,158
Multip	ple									
N/A	Vacant Position Eliminations	-	-	-	(632,063)	-	(632,063)	(632,063)	-	(632,063)
Depar	rtmentwide									
N/A	Information Technology Rates	-	=	-	(276,869)	-	(276,869)	(276,869)	-	(276,869)
N/A	Base Budget Correction	-	-	-	(2,186)	-	(2,186)	(2,186)	-	(2,186)
Total		\$155,095,449	\$63,306,741	\$91,788,708	\$524,482,266	\$505,589,220	\$18,893,046	\$679,577,715	\$568,895,961	\$110,681,754

Summary of General Fund Appropriations Fiscal Year 2022-23 2021 Legislative Session

Revenue									
Budget Code 14700		Base Budget		Lec	gislative Chang	<u>es</u>	<u>F</u>	Revised Budget	
Fund			Net			Net			Net
Code Fund Name	Requirements	Receipts	Appropriation	Requirements	Receipts	Appropriation	Requirements	Receipts	Appropriation
1600 Administration	3,854,788	-	3,854,788	-		-	3,854,788	-	3,854,788
1601 Enterprise Project Management Office	1,334,703	-	1,334,703	-		-	1,334,703		1,334,703
1603 Human Resources	2,231,710	-	2,231,710	-		-	2,231,710	-	2,231,710
1605 Information Technology	18,399,216	461,423	17,937,793	16,900,000		- 16,900,000	35,299,216	461,423	34,837,793
1607 Revenue Research	361,128	-	361,128	-		-	361,128	-	361,128
1609 Criminal Investigations	1,185,104	-	1,185,104	-		-	1,185,104	-	1,185,104
1624 Income tax division	2,717,711	-	2,717,711	-		-	2,717,711	-	2,717,711
1625 Excise Tax Division	444,039	-	444,039	-		-	444,039	-	444,039
1627 Sales and Use Taxes	1,714,019	=	1,714,019	-			1,714,019	-	1,714,019
1629 Local Government Division	5,530,918	5,530,918	-	-			5,530,918	5,530,918	-
1643 Taxpayer Assistance	9,403,700	332,450	9,071,250	-			9,403,700	332,450	9,071,250
1660 Collection	285,691	-	285,691	-		-	285,691	=	285,691
1661 Project Collect Tax	32,325,225	32,325,225	=	-		-	32,325,225	32,325,225	-
1662 Taxpayer Call Center	12,162,384	12,162,384	-	-			12,162,384	12,162,384	-
1663 Examination	29,150,124	207,347	28,942,777	-		-	29,150,124	207,347	28,942,777
1670 Unauthorized Substance Tax	1,752,705	-	1,752,705	-		-	1,752,705	-	1,752,705
1681 Business Operations	8,233,242	458,223	7,775,019	-		-	8,233,242	458,223	7,775,019
1683 Financial Services	1,243,831	-	1,243,831	-		-	1,243,831	=	1,243,831
1685 Submissions Processing Division	11,873,546	940,158	10,933,388	-		-	11,873,546	940,158	10,933,388
1700 Motor Fuels	5,836,252	5,836,252	-	-			5,836,252	5,836,252	-
1708 International Registration	260,523	260,523	=	-		-	260,523	260,523	-
1710 Fuel Tax Compliance	1,723,536	1,723,536	-	-		-	1,723,536	1,723,536	-
1711 Federal Grant - Joint Operations Center	563,783	563,783	-	-		-	563,783	563,783	-
1800 White Goods - Disposal Tax	425,000	425,000	-	-		-	425,000	425,000	-
1820 Scrap Tire Disposal Tax	425,000	425,000	-	-		-	425,000	425,000	-
1830 Public Transit Tax	792,573	792,573	-	-		-	792,573	792,573	-
1840 Dry Cleaning Solvent Tax	125,000	125,000	-	-			125,000	125,000	-
1870 Solid Waste Disposal Tax	225,000	225,000	-	-		-	225,000	225,000	_
1880 911 - Service Charge	516,360	516,360	-	-		-	516,360	516,360	_
xxxx State Fiscal Recovery Fund	-	-	-	-		-	-	-	-

Summary of General Fund Appropriations Fiscal Year 2022-23 2021 Legislative Session

Rever	nue									
Budg	et Code 14700		Base Budget		<u>Le</u>	gislative Change:	<u>s</u>	<u> </u>	Revised Budget	
Fund Code		Requirements	Receipts	Net Appropriation	Requirements	Receipts	Net Appropriation	Requirements	Receipts	Net Appropriation
Code	i una Name	Requirements	Receipts	Appropriation	Requirements	Receipts	Appropriation	Requirements	Receipts	Appropriation
Reser	ve for Salaries and Benefits									
N/A	Compensation Increase Reserve	-	-	-	3,384,380	-	3,384,380	3,384,380	-	3,384,380
N/A	Unfunded Liability Solvency Reserve	-	-	-	167,356	167,356	-	167,356	167,356	-
N/A	State Retirement Contributions	-	-	-	1,145,344	-	1,145,344	1,145,344	-	1,145,344
N/A	State Health Plan	-	_	-	895,063	-	895,063	895,063	-	895,063
Multip	ple									
N/A	Vacant Position Eliminations	-	_	-	(632,063)	-	(632,063)	(632,063)	-	(632,063)
Depai	rtmentwide									
N/A	Information Technology Rates	-	-	-	(276,869)	-	(276,869)	(276,869)	-	(276,869)
N/A	Base Budget Correction	-	-	-	(2,186)	-	(2,186)	(2,186)	-	(2,186)
Total		\$155,096,811	\$63,311,155	\$91,785,656	\$21,581,025	\$167,356	\$21,413,669	\$176,677,836	\$63,478,511	\$113,199,325

Summary of General Fund Total Requirements FTE Fiscal Year 2021-22 2021 Legislative Session

Revenu	ie				
Budget	Code 14700	Base	Legislative	Changes	Revised
Fund Code	Fund Name	Total Requirements	Net Appropriation	Receipts	Total Requirements
1600	Administration	24.984	-	-	24.984
1601	Enterprise Project Management Office	10.000	-		10.000
1603	Human Resources	23.000	-		23.000
1605	Information Technology	107.000	-		107.000
1607	Revenue Research	4.000	-		4.000
1609	Criminal Investigations	8.100	-		8.100
1624	Income tax division	21.576	-		21.576
1625	Excise Tax Division	5.844	-		5.844
1627	Sales and Use Taxes	14.296	-		14.296
1629	Local Government Division	31.000	-		31.000
1643	Taxpayer Assistance	116.407	-		116.407
1660	Collection	3.000	-		3.000
1661	Project Collect Tax	336.803	-		336.803
1662	Taxpayer Call Center	154.930	-		154.930
1663	Examination	285.394	-		285.394
1670	Unauthorized Substance Tax	16.827	-		16.827
1681	Business Operations	38.000	-		38.000
1683	Financial Services	14.000	-		14.000
1685	Submissions Processing Division	158.000	-		158.000
1700	Motor Fuels	47.159	-	-	47.159
1708	International Registration	2.459	-		2.459
1710	Fuel Tax Compliance	12.912	-		12.912
1711	Federal Grant - Joint Operations Center	1.723	-		1.723
1800	White Goods - Disposal Tax	5.833	-	-	5.833
1820	Scrap Tire Disposal Tax	5.833	-	-	5.833
1830	Public Transit Tax	7.513	-	-	7.513
1840	Dry Cleaning Solvent Tax	-	-	-	
1870	Solid Waste Disposal Tax	1.000	-	-	1.000
1880	911 - Service Charge	5.793	_		5.793
XXXX	State Fiscal Recovery Fund	-	_		
Multipl					
N/A	Vacant Position Eliminations	-	(7.288)		(7.288)
Total F	TE	1,463.386	(7.288)		1,456.098

Summary of General Fund Total Requirements FTE Fiscal Year 2022-23 2021 Legislative Session

Revenu	ue				
Budget	Code 14700	Base	Legislative	Changes	Revised
Fund Code	Fund Name	Total Requirements	Net Appropriation	Receipts	Total Requirements
1600	Administration	24.984	-	-	24.984
1601	Enterprise Project Management Office	10.000	-	-	10.000
1603	Human Resources	23.000	-	-	23.000
1605	Information Technology	107.000	-	-	107.000
1607	Revenue Research	4.000	-	-	4.000
1609	Criminal Investigations	8.100	-	-	8.100
1624	Income tax division	21.576	-	-	21.576
1625	Excise Tax Division	5.844	-	-	5.844
1627	Sales and Use Taxes	14.296	-	-	14.296
1629	Local Government Division	31.000	-	-	31.000
1643	Taxpayer Assistance	116.407	-	-	116.407
1660	Collection	3.000	-	-	3.000
1661	Project Collect Tax	336.803	-	-	336.803
1662	Taxpayer Call Center	154.930	-	-	154.930
1663	Examination	285.394	-	-	285.394
1670	Unauthorized Substance Tax	16.827	-	-	16.827
1681	Business Operations	38.000	-	-	38.000
1683	Financial Services	14.000	-	-	14.000
1685	Submissions Processing Division	158.000	-	-	158.000
1700	Motor Fuels	47.159	-	-	47.159
1708	International Registration	2.459	-	-	2.459
1710	Fuel Tax Compliance	12.912	-	-	12.912
1711	Federal Grant - Joint Operations Center	1.723	-	-	1.723
1800	White Goods - Disposal Tax	5.833	-	-	5.833
1820	Scrap Tire Disposal Tax	5.833	-	-	5.833
1830	Public Transit Tax	7.513	-	-	7.513
1840	Dry Cleaning Solvent Tax	-	-	-	
1870	Solid Waste Disposal Tax	1.000	-	-	1.000
1880	911 - Service Charge	5.793	-	-	5.793
XXXX	State Fiscal Recovery Fund	-	_	-	
Multipl	·				
N/A	Vacant Position Eliminations	-	(7.288)	-	(7.288)
Total F	TE	1,463.386	(7.288)		1,456.098

Conference Report on the Base, Capital and Expansion Budget

14700-Revenue

Recommended Base Budget			FY 2021-22	FY	2022-23
Requirements		\$	155,095,449 \$		155,096,811
Less: Receipts		\$	63,306,741 \$		63,311,155
Net Appropriation		\$ 91,788,708 \$, ,
FTE			1,463.386		1,463.386
Legislative Changes					
Reserve for Salaries and Benefits					
269 Compensation Increase Reserve	Requirements	\$	1,692,190R	\$	3.384.380R
Provides funding for an across-the-board salary increase of	Less: Receipts	\$	-	\$	-
2.5% in FY 2021-22, and an additional across-the-board salary increase of 2.5% in FY 2022-23.	Net Appropriation	\$	1,692,190	\$	3,384,380
Increase of 2.5% In F1 2022-25.	FTE		-		-
270 State Retirement Contributions	Requirements	\$	298,103R	\$	658 965 R
Increases the State's contribution for members of the	Requirements	Ψ	334,713NR	Ψ	
Teachers' and State Employees' Retirement System (TSERS)	Less: Receipts	\$	-	\$	-
supported by the General Fund to fund the actuarially determined contribution and retiree medical premiums, and to	Net Appropriation	\$	632,816	\$	1,145,344
provide one-time cost-of-living supplements to retirees of 2%	FTE		-		-
in FY 2021-22 and 3% in FY 2022-23.					
271 State Health Plan	Requirements	\$	579,158R	\$	895,063R
Provides additional funding to continue health benefit	Less: Receipts	\$	-	\$	-
coverage for enrolled active employees supported by the General Fund for the 2021-23 fiscal biennium.	Net Appropriation	\$	579,158	\$	895,063
03.13.4.1.4.1.0.4.1.0.2.2.1.20.1.004.2.0.1.1.4.1.1.	FTE		-		-
272 Unfunded Liability Solvency Reserve	Requirements	\$	-	\$	167.356NI
Allocates funds from the Unfunded Liability Solvency Reserve	Less: Receipts	\$	-	\$	·
to pay additional contributions to the Teachers' and State Employees' Retirement System and Retiree Health Benefit	Net Appropriation	\$	-	\$	-
Fund.	FTE		-		-
State Fiscal Recovery Fund Fund Code: xxxx	Requirements	\$	- \$		-
Tuna oodo. XXXX	Less: Receipts	\$	- \$		<u>-</u>
	Net Appropriation	1 \$	- \$		-
	FTE		-		-
273 State Fiscal Recovery Fund - Premium Pay Bonuses	Requirements	\$	2,301,220NR	\$	-
Fund Code: xxxx	Less: Receipts	\$	2,301,220NR		-
Provides a \$1,000 bonus for full-time State employees and local education employees, regardless of funding source.	Net Appropriation	, \$	-	\$	-
Also provides an additional \$500 bonus to employees in at	FTE		-		-
least one of the following employee groups: 1) Employees					
with an annual salary of less than \$75,000, 2) Law enforcement officers, 3) Employees in the Department of					
Public Safety, Division of Adult Correction and Juvenile					
Justice, with job duties requiring frequent in-person contact, or 4) Employees of the Department of Health and Human					
Services in a position at a 24-hour residential or treatment					
facility.					

Conference Report on the Base, Capital and Expansion Budget		FY 2021-22	FY 2022-23
274 Mainframe Migration	Requirements \$	2,538,000NR	\$ -
Fund Code: xxxx	Less: Receipts \$		
Provides funds for the migration of the Department's data from the Department of Information Technology's mainframe to IBM.	Net Appropriation \$ FTE	-	\$ -
275 Business Recovery Grant Program Fund Code: xxxx	Requirements \$		
Provides funds for the Business Recovery Grant Program to	Less: Receipts \$		
aid businesses in the State that suffered substantial economic damage from the COVID-19 pandemic.	Net Appropriation \$ FTE	- -	\$ - -
State Fiscal Recovery Fund Revised Budget	Requirements \$	504,839,220	-
	Less: Receipts \$	504,839,220	<u>-</u>
	Net Appropriation \$	0 9	-
	FTE	-	-
Departmentwide			
276 Base Budget Correction	Requirements \$	(2,186)R	\$ (2,186)R
Eliminates an increase included in the base budget for utilities. Base budget increases for this purpose are not	Less: Receipts \$		\$
allowed by the State Budget Act (G.S. 143C-1-1(d)(1c)).	Net Appropriation \$ FTE	(2,186)	\$ (2,186)
277 Information Technology Rates	Requirements \$	(276,869)R	\$ (276,869)R
Adjusts funding based on the FY 2021-22 approved	Less: Receipts \$		\$
Department of Information Technology rates. This amount reflects the net impact of the change in subscription rates and the change in service delivery rates.	Net Appropriation \$ FTE	(276,869)	\$ (276,869)
Multiple			
278 Vacant Position Eliminations	Requirements \$	6 (632,063)R	\$ (632,063)R
Eliminates various positions that have been vacant for more than 1 year as follows:	Less: Receipts \$ Net Appropriation \$	<u> </u>	\$ - \$ (632,063)
60081623 Staff Development Specialist II	FTE	(7.288)	(7.288)
60081861 Revenue Field Auditor I 60081427 Accounting Technician II 60081750 Applications Systems Analyst II 60083111 Revenue Field Auditor I 60081654 Revenue Officer I 65019510 Revenue Administration Officer III 60082673 Revenue Tax Auditor I			
			<u> </u>
General Administration Fund Code: 1600, 1601, 1603, 1605, 1607, 1683	Requirements \$ Less: Receipts \$	* *	27,425,376 461,423
	Net Appropriation \$	•	
	FTE	182.984	182.984
279 Tax Systems Maintenance and Support Fund Code: 1605	Requirements \$ Less: Receipts \$		\$ 12,500,000R \$ -
Provides funds to support the Portfolio Warehouse, Modernized E-file, and tax systems operations and maintenance upgrades.	Net Appropriation \$		\$ 12,500,000

Conference Report on the Base, Capital and Expansion Budget		FY 2021-22	FY	2022-23
280 Identity Theft and Tax Fraud Analysis Fund Code: 1605	•	\$ 4,400,0001		4,400,000R
Provides funds to contract with a vendor to perform tax fraud analysis using the Government Data Analytics Center (GDAC).	Less: Receipts Net Appropriation FTE	\$ <u>-</u> \$ 4,400,000	\$_ \$	4,400,000
281 High-Speed Check Printer Fund Code: 1605 Provides funds for a high-speed check printer. The source of		\$ 750,000 l \$ 750,000 l		-
receipts is the Collections Assistance Fee Special Fund (Budget Code 24704).	FTE	-	•	-
General Administration Revised Budget	•	\$ 45,075,376	\$	44,325,376
	Less: Receipts Net Appropriation	\$ 1,211,423 \$ 43,863,953	\$ \$	461,423 43,863,953
	FTE	182.984		182.984
Tax Administration	Requirements	\$ 25,905,800	\$	25,907,162
Fund Code: 1624, 1625, 1627, 1629, 1643, 1700, 1708	Less: Receipts	\$ 11,955,729	\$	11,960,143
	Net Appropriation	\$ 13,950,071	\$	13,947,019
	FTE	238.741		238.741
282 No direct change	•	\$ - \$ -	\$ \$_	<u>-</u>
	Net Appropriation FTE	\$ -	\$	-
Tax Administration Revised Budget	•	\$ 25,905,800	\$	25,907,162
		\$ 11,955,729	\$	11,960,143
	Net Appropriation		\$	13,947,019
	FTE	238.741		238.741
Tax Compliance Fund Code: 1609, 1660, 1661, 1663, 1670, 1710	•	\$ 66,422,385	\$	66,422,385
Tunu Coue. 1903, 1900, 1901, 1903, 1970, 1710		\$ 34,256,108 \$ 32,466,277	\$ \$	34,256,108 32,166,277
	Net Appropriation		Ψ	
	FTE	663.036		663.036
283 No direct change	•	\$ - \$ -	\$ \$	-
	Net Appropriation FTE	·	\$	-
Tax Compliance Revised Budget	Requirements	\$ 66,422,385	\$	66,422,385
	Less: Receipts	\$ 34,256,108	\$	34,256,108
	Net Appropriation	\$ 32,166,277	\$	32,166,277
	FTE	663.036		663.036
Tax Information Processing	•	\$ 14,382,479	\$	14,382,479
Fund Code: 1685, 1800, 1820, 1830, 1840, 1870, 1880		\$ 3,449,091	\$	3,449,091
	Net Appropriation	\$ 10,933,388	\$	10,933,388
	FTE	183.972		183.972

Conference Report on the Base, Capital and Expansion Budget		FY 2021-22	<u>FY</u>	2022-23
284 No direct change	Requirements \$	-	\$	-
	Less: Receipts \$	<u>-</u>	\$	-
	Net Appropriation \$	-	\$	-
	FTE	-		-
Tax Information Processing Revised Budget	Requirements \$	14,382,479	\$	14,382,479
	Less: Receipts \$	3,449,091	\$	3,449,091
	Net Appropriation \$	10,933,388	\$	10,933,388
	FTE	183.972		183.972
Taxpayer Call Centers	Requirements \$	12,162,384	\$	12,162,384
Fund Code: 1662	Less: Receipts \$	12,162,384	\$	12,162,384
	Net Appropriation \$	0	\$	0
	FTE	154.930		154.930
285 No direct change	Requirements \$	-	\$	_
	Less: Receipts \$		\$	-
	Net Appropriation \$	-	\$	-
	FTE	-		-
Taxpayer Call Centers Revised Budget	Requirements \$	12,162,384	\$	12,162,384
	Less: Receipts \$	12,162,384	\$	12,162,384
	Net Appropriation \$	0	\$	0
	FTE	154.930		154.930
DOT Federal Grants	Requirements \$	563,783	\$	563,783
Fund Code: 1711	Less: Receipts \$	563,783	\$	563,783
	Net Appropriation \$	0	\$	0
	FTE	1.723		1.723
286 No direct change	Requirements \$	-	\$	-
	Less: Receipts \$	·	\$	_
	Net Appropriation \$	-	\$	-
	FTE	-		-
DOT Federal Grants Revised Budget	Requirements \$	563,783	\$	563,783
	Less: Receipts \$	563,783	\$	563,783
	Net Appropriation \$	0	\$	0
	FTE	1.723		1.723

Reserves and Transfers Fund Code: 1900

Total Legislative Changes			
	Requirements \$	524,482,266	\$ 21,581,025
	Less: Receipts \$	505,589,220	\$ 167,356
	Net Appropriation \$	18,893,046	\$ 21,413,669
	FTE	(7.288)	(7.288)
	Recurring \$	18,558,333	\$ 20,927,290
	Nonrecurring \$	334,713	\$ 486,379
	Net Appropriation \$	18,893,046	\$ 21,413,669
	FTE	(7.288)	(7.288)
Revised Budget			
Revised Requirements	\$	679,577,715	\$ 176,677,836
Revised Receipts	\$	568,895,961	\$ 63,478,511
Revised Net Appropriation	\$	110,681,754	\$ 113,199,325
Revised FTE		1,456.098	1,456.098

24704-Revenue - Collections Assistance Fee Special Fund

			FY 2021-22		FY 2022-23
Recommended Base Budget					
Requirements		\$	37,767,329		37,767,329
Receipts		\$ <u> </u>	34,801,864	\$ _	34,801,864
Net Appropriation from (Increase to) Fund Balance		\$ <u> </u>	2,965,465	\$_	2,965,465
FTE			-		
Legislative Changes					
Collections Assistance Fee Special Fund Fund Code: 2474					
287 High-Speed Check Printer	Requirements	\$	750,000 NF	₹\$	-
Fund Code: 2474	Less: Receipts	\$	-	\$	-
Budgets funds transferred to Budget Code 14700 for a high-	Net Change	\$	750,000	\$	-
speed check printer.	FTE		-		-
288 Technical Adjustment	Requirements	\$	-	\$	-
Fund Code: 2474	Less: Receipts	\$	4,619,106R	\$	4,619,106F
Adjusts the base budget to more accurately reflect anticipated receipts.	Net Change	\$	(4,619,106)	\$	(4,619,106)
Tecelpis.	FTE		-		-
Total Legislative Changes				_	
	Requirements	\$	750,000		-
	Less: Receipts	\$	4,619,106	\$	4,619,106
	Net Change	\$	(3,869,106)	\$	(4,619,106)
	FTE		-		-
Revised Budget					
Revised Requirements		\$	38,517,329		37,767,329
Revised Receipts		\$	39,420,970	_	39,420,970
Revised Net Appropriation from (Increase to) Fund Balance Revised FTE		\$	(903,641)	\$	(1,653,641)
TREVISEUT IL					
Fund Balance Availability Statement					
Estimated Beginning Fund Balance			13,401,261		14,304,902
Less: Net Appropriation from (Increase to) Fund Balance		\$	(903,641)		(1,653,641)
Estimated Year-End Fund Balance		\$	14,304,902	\$	15,958,543

Secretary of State Budget Code 13200

Genera	al Fund Budge	et
	FY 2021-22	FY 2022-23
Base Budget		
Requirements	\$15,386,741	\$15,386,741
Receipts	\$362,356	\$362,356
Net Appropriation	\$15,024,385	\$15,024,385
Legislative Changes		
Requirements	\$1,945,812	\$2,477,668
Receipts	\$289,790	\$29,662
Net Appropriation	\$1,656,022	\$2,448,006
Revised Budget		
Requirements	\$17,332,553	\$17,864,409
Receipts	\$652,146	\$392,018
Net Appropriation	\$16,680,407	\$17,472,391
Gene	ral Fund FTE	
Base Budget	178.553	178.553
Legislative Changes	2.000	2.000

Summary of General Fund Appropriations Fiscal Year 2021-22 2021 Legislative Session

Secre	tary of State									
Budge	et Code 13200		Base Budget		<u>Le</u>	gislative Change	<u>s</u>	<u>i</u>	Revised Budget	
Fund				Net			Net			Net
Code	Fund Name	Requirements	Receipts	Appropriation	Requirements	Receipts	Appropriation	Requirements	Receipts	Appropriation
1110	General Administration	4,591,957		4,591,957	1,120,000		1,120,000	5,711,957		5,711,957
1120	Publications Division	423,416	93,249	330,167	-	-	-	423,416	93,249	330,167
1150	Lobbyist Registration	383,416	-	383,416	-	-	-	383,416	-	383,416
1200	Trademark Offender	232,182	232,182	=	-	-	-	232,182	232,182	-
1210	Business Registration Division	2,758,103	2,100	2,756,003	134,735	-	134,735	2,892,838	2,100	2,890,738
1220	Certification and Filing Division	3,108,657	34,825	3,073,832	_	-	-	3,108,657	34,825	3,073,832
1230	Securities Division	3,203,482	-	3,203,482	_	-	-	3,203,482	-	3,203,482
1600	Charitable Solicitation Licensing	685,528	-	685,528	-	=	-	685,528	-	685,528
xxxx	State Fiscal Recovery Fund	-	-	-	289,790	289,790	-	289,790	289,790	-
Reser	ve for Salaries and Benefits									
N/A	Compensation Increase Reserve	-	-	=	300,495	=	300,495	300,495	-	300,495
N/A	Unfunded Liability Solvency Reserve	-	=	-	-	=	-	-	=	-
N/A	State Retirement Contributions	-	-	-	112,157	-	112,157	112,157	-	112,157
N/A	State Health Plan	-	-	-	122,003	=	122,003	122,003	-	122,003
Depar	tmentwide									
N/A	Information Technology Rates	-	-	-	41,126	-	41,126	41,126	-	41,126
N/A	Base Budget Correction	-	-	-	(174,494)	-	(174,494)	(174,494)	-	(174,494)
N/A	Salary Adjustment	-	-	-	-	-	-	-	-	-
Total		\$15,386,741	\$362,356	\$15,024,385	\$1,945,812	\$289,790	\$1,656,022	\$17,332,553	\$652,146	\$16,680,407

Summary of General Fund Appropriations Fiscal Year 2022-23 2021 Legislative Session

Secre	tary of State									
Budge	et Code 13200		Base Budget		<u>Le</u>	gislative Change	<u>s</u>		Revised Budget	
Fund Code	Fund Name	Requirements	Receipts	Net Appropriation	Requirements	Receipts	Net Appropriation	Requirements	Receipts	Net Appropriation
1110	General Administration	4,591,957	-	4,591,957	620,500	-	620,500	5,212,457	-	5,212,457
1120	Publications Division	423,416	93,249	330,167	-	-	-	423,416	93,249	330,167
1150	Lobbyist Registration	383,416	-	383,416	-	-	-	383,416	-	383,416
1200	Trademark Offender	232,182	232,182	-	-	-	-	232,182	232,182	-
1210	Business Registration Division	2,758,103	2,100	2,756,003	134,735	-	134,735	2,892,838	2,100	2,890,738
1220	Certification and Filing Division	3,108,657	34,825	3,073,832	-	-	-	3,108,657	34,825	3,073,832
1230	Securities Division	3,203,482	-	3,203,482	-	-	-	3,203,482	=	3,203,482
1600	Charitable Solicitation Licensing	685,528	-	685,528	-	-	=	685,528	=	685,528
xxxx	State Fiscal Recovery Fund	-	-	-	-	-	-	-	-	-
Reser	ve for Salaries and Benefits									
N/A	Compensation Increase Reserve	-	-	-	600,990	-	600,990	600,990	-	600,990
N/A	Unfunded Liability Solvency Reserve	-	-	-	29,662	29,662	-	29,662	29,662	-
N/A	State Retirement Contributions	-	-	-	202,995	-	202,995	202,995	-	202,995
N/A	State Health Plan	-	-	-	188,550	-	188,550	188,550	-	188,550
Depar	tmentwide									
N/A	Information Technology Rates	-	-	-	41,126	-	41,126	41,126	-	41,126
N/A	Base Budget Correction	-	-	-	(174,494)	-	(174,494)	(174,494)	-	(174,494)
N/A	Salary Adjustment	-	-	-	833,604	-	833,604	833,604	-	833,604
Total		\$15,386,741	\$362,356	\$15,024,385	\$2,477,668	\$29,662	\$2,448,006	\$17,864,409	\$392,018	\$17,472,391

Summary of General Fund Total Requirements FTE Fiscal Year 2021-22 2021 Legislative Session

Secretary of State										
Budget	Code 13200	<u>Base</u>	Legislative	Revised						
Fund Code	Fund Name	Total Requirements	Net Appropriation	Receipts	Total Requirements					
1110	General Administration	44.400	-	-	44.400					
1120	Publications Division	4.903	-	-	4.903					
1150	Lobbyist Registration	5.000	-	-	5.000					
1200	Trademark Offender	1.500	-	-	1.500					
1210	Business Registration Division	38.870	2.000	-	40.870					
1220	Certification and Filing Division	46.000	-	-	46.000					
1230	Securities Division	28.750	-	-	28.750					
1600	Charitable Solicitation Licensing	9.130	-	-	9.130					
XXXX	State Fiscal Recovery Fund	-	-	-						
Total F	TE	178.553	2.000	-	180.553					

Summary of General Fund Total Requirements FTE Fiscal Year 2022-23 2021 Legislative Session

Budget	Code 13200	<u>Base</u>	Legislative	Revised	
Fund Code	Fund Name	Total Requirements	Net Appropriation	Receipts	Total Requirements
1110	General Administration	44.400	-	-	44.400
1120	Publications Division	4.903	-	-	4.903
1150	Lobbyist Registration	5.000	-	-	5.000
1200	Trademark Offender	1.500	-	-	1.500
1210	Business Registration Division	38.870	2.000	-	40.870
1220	Certification and Filing Division	46.000	-	-	46.000
1230	Securities Division	28.750	-	-	28.750
1600	Charitable Solicitation Licensing	9.130	-	-	9.130
XXXX	State Fiscal Recovery Fund	-	-	-	
Total F	TE	178.553	2.000		180.553

Recommended Base Budget			FY 2021-22	FY 2	2022-23
Requirements		\$	15,386,741 \$		15,386,741
Less: Receipts		\$	362,356 \$		362,356
Net Appropriation		\$	15,024,385 \$		15,024,385
FTE			178.553		178.553
Legislative Changes					
Reserve for Salaries and Benefits					
289 Compensation Increase Reserve	Requirements	\$	300,495R \$	6	600,990R
Provides funding for an across-the-board salary increase of	Less: Receipts	\$	- \$		-
2.5% in FY 2021-22, and an additional across-the-board salary increase of 2.5% in FY 2022-23.	Net Appropriation	1 \$	300,495	<u> </u>	600,990
Increase of 2.5% In F1 2022-23.	FTE		-		-
290 State Retirement Contributions	Requirements	\$	52,834R \$		116,792R
Increases the State's contribution for members of the	Requirements	Ψ	59,323NR	,	86,203N
Teachers' and State Employees' Retirement System (TSERS)	Less: Receipts	\$	· - \$	5	, -
supported by the General Fund to fund the actuarially determined contribution and retiree medical premiums, and to	Net Appropriation	, \$	112,157	<u> </u>	202,995
provide one-time cost-of-living supplements to retirees of 2%	FTE		-		-
in FY 2021-22 and 3% in FY 2022-23.					
291 State Health Plan	Requirements	\$	122,003R \$	6	188,550R
Provides additional funding to continue health benefit	Less: Receipts	\$	- \$		-
coverage for enrolled active employees supported by the	Net Appropriation	· -	122,003	_	188,550
General Fund for the 2021-23 fiscal biennium.	FTE		-		, -
292 Unfunded Liability Solvency Reserve	Requirements	\$	- \$	Ŀ	29,662N
Allocates funds from the Unfunded Liability Solvency Reserve	Less: Receipts	φ \$	- \$		29,662N
to pay additional contributions to the Teachers' and State	Net Appropriation	· –			29,00211
Employees' Retirement System and Retiree Health Benefit Fund.	FTE	. +	<u>-</u>		_
rund.					
State Fiscal Recovery Fund	Requirements	\$	- \$		
Fund Code: xxxx	Less: Receipts	\$	- \$		_
	Net Appropriation	ի \$	- \$		-
	FTE		-		-
293 State Fiscal Recovery Fund - Premium Pay Bonuses	Requirements	\$	289,790NR \$	å	_
Fund Code: xxxx	Less: Receipts	\$	289,790NR \$		_
Provides a \$1,000 bonus for full-time State employees and	Net Appropriation	_			-
local education employees, regardless of funding source. Also provides an additional \$500 bonus to employees in at least one of the following employee groups: 1) Employees with an annual salary of less than \$75,000, 2) Law	FTE		-		-
enforcement officers, 3) Employees in the Department of Public Safety, Division of Adult Correction and Juvenile Justice, with job duties requiring frequent in-person contact, or 4) Employees of the Department of Health and Human Services in a position at a 24-hour residential or treatment facility.					

Conference Report on the Base, Capital and Expansion Budget		<u> </u>	Y 2021-22	FY 2022-23		
State Fiscal Recovery Fund Revised Budget	Requirements	\$	289,790	\$	-	
	Less: Receipts	\$	289,790	\$	<u>-</u>	
	Net Appropriation	\$	0	\$		
	FTE		-		-	
Departmentwide						
294 Salary Adjustment	Requirements	\$	_	\$	833,604R	
Provides funds for salary adjustments for existing positions.	Less: Receipts	\$	_	\$	-	
	Net Appropriation	\$	- -	\$	833,604	
295 Information Technology Rates	Requirements	\$	41,126R	\$	41,126R	
Adjusts funding based on the FY 2021-22 approved	Less: Receipts	\$	41,1201	. Ψ \$	41,12010	
Department of Information Technology rates. This amount reflects the net impact of the change in subscription rates and the change in service delivery rates.	Net Appropriation		41,126	\$	41,126 -	
296 Base Budget Correction	Requirements	\$	(174,494)R	\$	(174,494)R	
Eliminates an increase included in the base budget for	Less: Receipts	\$	-	\$	-	
information technology charges, motor fleet, maintenance agreements, and utilities. Base budget increases for these purposes are not allowed by the State Budget Act (G.S.	Net Appropriation	\$	(174,494)	\$	(174,494)	
Multiple						
General Administration	Requirements	\$	4,591,957	\$	4,591,957	
•	Requirements Less: Receipts	\$ \$	4,591,957 -	\$ \$	4,591,957 -	
General Administration		\$	4,591,957 - 4,591,957	•	4,591,957 - 4,591,957	
General Administration	Less: Receipts	\$	-	\$		
General Administration Fund Code: 1110 297 Database Upgrade Fund Code: 1110	Less: Receipts Net Appropriation	\$	4,591,957	\$	4,591,957	
General Administration Fund Code: 1110 297 Database Upgrade	Net Appropriation FTE Requirements	\$ \$ \$ \$	4,591,957	\$ \$ IR \$	4,591,957	
General Administration Fund Code: 1110 297 Database Upgrade Fund Code: 1110 Provides funds to make improvements to the agency's central	Net Appropriation FTE Requirements Less: Receipts Net Appropriation FTE Requirements	\$ \$ \$ \$ \$	4,591,957 44.400 595,000 N	\$ \$ IR \$ \$ \$	4,591,957 44.400 545,500N - 545,500	
General Administration Fund Code: 1110 297 Database Upgrade Fund Code: 1110 Provides funds to make improvements to the agency's central database, the Secretary of State Knowledge Base. 298 Information Technology Penetration Testing	Net Appropriation FTE Requirements Less: Receipts Net Appropriation FTE Requirements Less: Receipts	\$ \$ \$ \$ \$	4,591,957 44.400 595,000 N	\$ \$ IR \$ \$ \$	4,591,957 44.400 545,500 N - 545,500 - 50,000 N	
General Administration Fund Code: 1110 297 Database Upgrade Fund Code: 1110 Provides funds to make improvements to the agency's central database, the Secretary of State Knowledge Base. 298 Information Technology Penetration Testing Fund Code: 1110	Net Appropriation FTE Requirements Less: Receipts Net Appropriation FTE Requirements	\$ \$ \$ \$ \$	4,591,957 44.400 595,000 N	\$ \$ IR \$ \$ \$	4,591,957 44.400 545,500N - 545,500	
General Administration Fund Code: 1110 297 Database Upgrade Fund Code: 1110 Provides funds to make improvements to the agency's central database, the Secretary of State Knowledge Base. 298 Information Technology Penetration Testing Fund Code: 1110 Provides funds to complete an information technology	Net Appropriation FTE Requirements Less: Receipts Net Appropriation FTE Requirements Less: Receipts Net Appropriation FTE Requirements Less: Receipts Net Appropriation FTE Requirements	\$ \$ \$ \$ \$ \$ \$ \$ \$ \$ \$ \$ \$ \$ \$ \$ \$ \$ \$	4,591,957 44.400 595,000 N	\$ \$ R \$ = \$ =	4,591,957 44.400 545,500 N - 545,500 - 50,000 N	
General Administration Fund Code: 1110 297 Database Upgrade Fund Code: 1110 Provides funds to make improvements to the agency's central database, the Secretary of State Knowledge Base. 298 Information Technology Penetration Testing Fund Code: 1110 Provides funds to complete an information technology security and risk assessment, pursuant to G.S. 143B-1376.	Net Appropriation FTE Requirements Less: Receipts Net Appropriation FTE Requirements Less: Receipts Net Appropriation FTE Requirements Less: Receipts Net Appropriation FTE	\$ \$ \$ \$ \$ \$ \$ \$ \$ \$ \$ \$	4,591,957 44.400 595,000 N - 595,000	\$ \$ R \$ = \$ =	4,591,957 44.400 545,500 N - 545,500 - 50,000 N	
General Administration Fund Code: 1110 297 Database Upgrade Fund Code: 1110 Provides funds to make improvements to the agency's central database, the Secretary of State Knowledge Base. 298 Information Technology Penetration Testing Fund Code: 1110 Provides funds to complete an information technology security and risk assessment, pursuant to G.S. 143B-1376. 299 Document Digitization Fund Code: 1110	Net Appropriation FTE Requirements Less: Receipts Net Appropriation FTE Requirements Less: Receipts Net Appropriation FTE Requirements Less: Receipts Net Appropriation FTE Requirements Less: Receipts Net Appropriation	\$ \$ \$ \$ \$ \$ \$ \$ \$ \$ \$ \$	4,591,957 44.400 595,000 N 595,000 595,000 N 500,000 N	\$ \$ \$ R \$ \$ \$ R \$ \$ \$ R \$ \$ \$ R \$ \$ R \$ \$ \$ R \$ \$ \$ R \$ \$ \$ \$ R \$ \$ \$ \$ \$ R \$ \$ \$ \$ \$ \$ \$ \$ \$ \$ \$ \$ \$ \$ \$ \$ \$ \$ \$ \$	4,591,957 44.400 545,500 N - 545,500 - 50,000 N	

Conference Report on the Base, Capital and Expansion Budget		FY 2021-22	FY 2022-23	
General Administration Revised Budget	Requirements \$	5,711,957	\$	5,212,457
	Less: Receipts \$	<u>-</u>	\$	-
	Net Appropriation \$	5,711,957	\$	5,212,457
	FTE	44.400		44.400
Publications Division	Requirements \$	423,416	\$	423,416
Fund Code: 1120	Less: Receipts \$	93,249	\$	93,249
	Net Appropriation \$	330,167	\$	330,167
	FTE	4.903		4.903
301 No direct change	Requirements \$	-	\$	
	Less: Receipts \$		\$ <u></u>	
	Net Appropriation \$	-	\$	
	FTE	-		
Publications Division Revised Budget	Requirements \$	-, -	\$	423,416
	Less: Receipts \$	93,249	\$	93,249
	Net Appropriation \$	330,167	\$	330,167
	FTE	4.903		4.903
Lobbyist Registration	Requirements \$	383,416	\$	383,416
Fund Code: 1150	Less: Receipts \$		\$	-
	Net Appropriation \$	383,416	\$	383,416
	FTE	5.000		5.000
302 No direct change	Requirements \$	_	\$	
	Less: Receipts \$		\$	
	Net Appropriation \$	-	\$	
	FTE	-		
Lobbyist Registration Revised Budget	Requirements \$	383,416	\$	383,416
	Less: Receipts \$	-	\$	-
	Net Appropriation \$	383,416	\$	383,416
	FTE	5.000		5.000
Trademark Offender	Requirements \$	232,182	\$	232,182
Fund Code: 1200	Less: Receipts \$	232,182	\$	232,182
	Net Appropriation \$	0	\$	0
	FTE	1.500		1.500
303 No direct change	Requirements \$	_	\$	
	Less: Receipts \$	<u> </u>	\$	
	Net Appropriation \$	-	\$	
	FTE	-		
Trademark Offender Revised Budget	Requirements \$	232,182	\$	232,182
	Less: Receipts \$	232,182	\$	232,182
	Net Appropriation \$	0	\$	0
	FTE	1.500		1.500

Conference Report on the Base, Capital and Expansion Budget		FY 2021-22	FY	2022-23
Corporations Division Fund Code: 1210	Requirements \$ Less: Receipts \$		\$ \$	2,758,103 2,100
	Net Appropriation \$	2,756,003	\$	2,756,003
	FTE	38.870		38.870
304 Document Examiner Positions Fund Code: 1210	Requirements \$ Less: Receipts \$	•	NR \$ 	134,735NR -
Provides funds for time-limited document examiner positions.	Net Appropriation \$ FTE	134,735 2.000	\$	134,735 2.000
Corporations Division Revised Budget	Requirements \$ Less: Receipts \$, ,	\$ \$	2,892,838 2,100
	Net Appropriation \$	2,890,738	\$	2,890,738
	FTE	40.870		40.870
Certification and Filing Division Fund Code: 1220	Requirements \$ Less: Receipts \$, ,	\$ \$	3,108,657 34,825
	Net Appropriation \$	3,073,832	\$	3,073,832
	FTE	46.000		46.000
305 No direct change	Requirements \$ Less: Receipts \$ Net Appropriation \$ FTE		\$ \$ \$	- - -
Certification and Filing Division Revised Budget	Requirements \$ Less: Receipts \$	12	\$ \$	3,108,657 34,825
	Net Appropriation \$	3,073,832	\$	3,073,832
	FTE	46.000		46.000
Securities Division Fund Code: 1230	Requirements \$ Less: Receipts \$ Net Appropriation \$	-	\$ \$	3,203,482
		28.750	Ψ	28.750
306 No direct change	Requirements \$ Less: Receipts \$ Net Appropriation \$ FTE	- 	\$ \$ \$	
Securities Division Revised Budget	Requirements \$ Less: Receipts \$		\$ \$	3,203,482
	Net Appropriation \$	3,203,482	\$	3,203,482
	FTE	28.750		28.750
Charitable Solicitation Licensing Fund Code: 1600	Requirements \$ Less: Receipts \$		\$ \$	685,528
	Net Appropriation \$	685,528	\$	685,528
	FTE	9.130		9.130

Conference Report on the Base, Capital and Expansion Budget		FY 2021-22	FY	2022-23
307 No direct change	Requirements	\$ -	\$	-
	Less: Receipts	\$ -	\$	-
	Net Appropriation	\$	\$	-
	FTE	-		-
Charitable Solicitation Licensing Revised Budget	Requirements	\$ 685,528	\$	685,528
	Less: Receipts	\$ -	\$	-
	Net Appropriation	\$ 685,528	\$	685,528
	FTE	9.130		9.130
Total Legislative Changes				
	Requirements	\$ 1,945,812	\$	2,477,668
	Less: Receipts	\$ 289,790	\$	29,662
	Net Appropriation	\$ 1,656,022	: \$	2,448,006
	FTE	2.000)	2.000
	Recurring	\$ 366,964	\$	1,631,568
	Nonrecurring	\$ 1,289,058	\$	816,438
	Net Appropriation	\$ 1,656,022	: \$	2,448,006
	FTE	2.000)	2.000
Revised Budget				_
Revised Requirements		\$ 17,332,553	\$	17,864,409
Revised Receipts		\$ 652,146	\$	392,018
Revised Net Appropriation		\$ 16,680,407	\$	17,472,391
Revised FTE		180.553	 	180.553

Treasurer Budget Code 13410

Genera	al Fund Budge	t
	FY 2021-22	FY 2022-23
Base Budget		
Requirements	\$67,989,217	\$68,039,962
Receipts	\$63,044,561	\$63,095,306
Net Appropriation	\$4,944,656	\$4,944,656
Legislative Changes		
Requirements	\$753,165	\$103,769
Receipts	\$691,587	\$2,484
Net Appropriation	\$61,578	\$101,285
Revised Budget		
Requirements	\$68,742,382	\$68,143,731
Receipts	\$63,736,148	\$63,097,790
Net Appropriation	\$5,006,234	\$5,045,941
Gene	eral Fund FTE	
Base Budget	397.600	397.600
Legislative Changes	13.000	13.000
Revised Budget	410.600	410.600

Summary of General Fund Appropriations Fiscal Year 2021-22 2021 Legislative Session

Treas	urer									
Budg	et Code 13410		Base Budget		<u>Le</u>	gislative Change	<u>s</u>	<u> </u>	Revised Budget	
Fund				Net			Net			Net
Code	Fund Name	Requirements	Receipts	Appropriation	Requirements	Receipts	Appropriation	Requirements	Receipts	Appropriation
1110	General Administration	2,909,653	2,909,653	-	-	-	-	2,909,653	2,909,653	
1130	Escheat Fund - Administration	3,359,075	3,359,075	-	-	-	-	3,359,075	3,359,075	
1150	Information Services	9,792,717	9,792,717	-	-	-	-	9,792,717	9,792,717	
1210	Investment Management	11,290,408	10,885,726	404,682	-	-	-	11,290,408	10,885,726	404,682
1310	Local Government - Operations	7,243,579	7,243,579	-	-	-	-	7,243,579	7,243,579	
1320	State Bond Issuance	299,000	299,000	-	-	-	-	299,000	299,000	
1410	Retirement Operations	23,147,756	23,147,756	-	-	-	-	23,147,756	23,147,756	
1450	Achieving a Better Life Experience	293,779	-	293,779	(84,705)	-	(84,705)	209,074	-	209,074
1510	Financial Operations Division	9,653,250	5,407,055	4,246,195	-	-	-	9,653,250	5,407,055	4,246,195
xxxx	State Fiscal Recovery Fund	-	-	-	691,587	691,587	-	691,587	691,587	
Reser	ve for Salaries and Benefits									
N/A	Unfunded Liability Solvency Reserve	-	-	-	-	-	-	-	-	
N/A	State Retirement Contributions	-	-	-	9,395	-	9,395	9,395	-	9,395
N/A	State Health Plan	-	-	-	12,821	-	12,821	12,821	-	12,821
N/A	Compensation Increase Reserve	-	-	-	25,104	-	25,104	25,104	-	25,104
Depai	tmentwide									
N/A	Information Technology Rates	-	-	-	98,963	-	98,963	98,963	-	98,963
Total		\$67,989,217	\$63,044,561	\$4,944,656	\$753,165	\$691,587	\$61,578	\$68,742,382	\$63,736,148	\$5,006,234

Summary of General Fund Appropriations Fiscal Year 2022-23 2021 Legislative Session

Treas	urer									
Budg	et Code 13410		Base Budget		Lec	gislative Change	<u>s</u>	E	Revised Budget	
Fund				Net			Net			Net
Code	Fund Name	Requirements	Receipts	Appropriation	Requirements	Receipts	Appropriation	Requirements	Receipts	Appropriation
1110	General Administration	2,909,653	2,909,653	-	-	-	_	2,909,653	2,909,653	-
1130	Escheat Fund - Administration	3,359,075	3,359,075	-	-	-	-	3,359,075	3,359,075	-
1150	Information Services	9,792,717	9,792,717	-	-	-	-	9,792,717	9,792,717	-
1210	Investment Management	11,290,408	10,885,726	404,682	-	=	-	11,290,408	10,885,726	404,682
1310	Local Government - Operations	7,243,579	7,243,579	-	-	-	-	7,243,579	7,243,579	-
1320	State Bond Issuance	299,000	299,000	-	-	-	-	299,000	299,000	-
1410	Retirement Operations	23,147,756	23,147,756	-	-	-	-	23,147,756	23,147,756	-
1450	Achieving a Better Life Experience	293,779	-	293,779	(84,705)	-	(84,705)	209,074	-	209,074
1510	Financial Operations Division	9,703,995	5,457,800	4,246,195	-	-	-	9,703,995	5,457,800	4,246,195
xxxx	State Fiscal Recovery Fund	-	-	-	-	-	-	-	-	-
Reser	ve for Salaries and Benefits									
N/A	Unfunded Liability Solvency Reserve	-	-	-	2,484	2,484	-	2,484	2,484	-
N/A	State Retirement Contributions	-	-	-	17,004	-	17,004	17,004	-	17,004
N/A	State Health Plan	-	-	-	19,814	-	19,814	19,814	-	19,814
N/A	Compensation Increase Reserve	-	-	-	50,209	-	50,209	50,209	-	50,209
Depai	rtmentwide									
N/A	Information Technology Rates	-	-	-	98,963	-	98,963	98,963	-	98,963
Total		\$68,039,962	\$63,095,306	\$4,944,656	\$103,769	\$2,484	\$101,285	\$68,143,731	\$63,097,790	\$5,045,941

Summary of General Fund Total Requirements FTE Fiscal Year 2021-22 2021 Legislative Session

Treasu	rer				
Budget	Code 13410	Base	Base Legislative Change		Revised
Fund Code			Net Appropriation	Receipts	Total Requirements
1110	General Administration	26.850	-	-	26.850
1130	Escheat Fund - Administration	26.000	-	-	26.000
1150	Information Services	53.000	-	-	53.000
1210	Investment Management	39.750	-	-	39.750
1310	Local Government - Operations	43.000	4.000	-	47.000
1320	State Bond Issuance	-	-	-	
1410	Retirement Operations	163.250	8.000	-	171.250
1450	Achieving a Better Life Experience	1.000	(1.000)	-	
1510	Financial Operations Division	44.750	2.000	-	46.750
XXXX	State Fiscal Recovery Fund	-	-	-	
Total F	TE	397.600	13.000	-	410.600

Summary of General Fund Total Requirements FTE Fiscal Year 2022-23 2021 Legislative Session

Treasu	rer				
Budget	Code 13410	<u>Base</u>	Legislative	<u>Changes</u>	Revised
Fund Code	Fund Name	Total Requirements	Net Appropriation	Receipts	Total Requirements
1110	General Administration	26.850	-	-	26.850
1130	Escheat Fund - Administration	26.000	-	-	26.000
1150	Information Services	53.000	-	-	53.000
1210	Investment Management	39.750	-	-	39.750
1310	Local Government - Operations	43.000	4.000	-	47.000
1320	State Bond Issuance	-	-	-	
1410	Retirement Operations	163.250	8.000	-	171.250
1450	Achieving a Better Life Experience	1.000	(1.000)	-	
1510	Financial Operations Division	44.750	2.000	-	46.750
XXXX	State Fiscal Recovery Fund	-	-	-	
Total F	TE	397.600	13.000	•	410.600

Conference Report on the Base, Capital and Expansion Budget

13410-Treasurer

Recommended Base Budget			FY 2021-22	FY 2	022-23
Requirements		\$	67,989,217 \$		68,039,962
Less: Receipts		\$_	63,044,561 \$		63,095,306
Net Appropriation		\$	4,944,656 \$		4,944,656
FTE			397.600		397.600
Legislative Changes					
Reserve for Salaries and Benefits					
308 Compensation Increase Reserve	Requirements	\$	25,104R \$	6	50,209R
Provides funding for an across-the-board salary increase of	Less: Receipts	\$	- \$		-
2.5% in FY 2021-22, and an additional across-the-board salary increase of 2.5% in FY 2022-23.	Net Appropriation	\$	25,104	-	50,209
Increase of 2.5% In FY 2022-23.	FTE		-		-
309 State Retirement Contributions	Requirements	\$	4,426R \$		9,783R
Increases the State's contribution for members of the	requirements	۳	4,969NR	•	7,221NF
Teachers' and State Employees' Retirement System (TSERS)	Less: Receipts	\$	- \$	5	_
supported by the General Fund to fund the actuarially determined contribution and retiree medical premiums, and to	Net Appropriation	\$	9,395	•	17,004
provide one-time cost-of-living supplements to retirees of 2%	FTE		-		-
in FY 2021-22 and 3% in FY 2022-23.					
310 State Health Plan	Requirements	\$	12,821R \$	5	19,814R
Provides additional funding to continue health benefit	Less: Receipts	\$	- \$		-
coverage for enrolled active employees supported by the General Fund for the 2021-23 fiscal biennium.	Net Appropriation	\$	12,821	•	19,814
General Fund for the 2021-23 IISCal Diefinium.	FTE		-		-
311 Unfunded Liability Solvency Reserve	Requirements	\$	- \$		2,484NF
Allocates funds from the Unfunded Liability Solvency Reserve	Less: Receipts	\$	- .		2,484NF
to pay additional contributions to the Teachers' and State	Net Appropriation	· —			
Employees' Retirement System and Retiree Health Benefit Fund.	FTE	•	-		_
Tulid.					
State Fiscal Recovery Fund	Requirements	\$	- \$		
Fund Code: xxxx	Less: Receipts	\$	- \$		-
	Net Appropriation	\$	- \$		-
	FTE		-		-
312 State Fiscal Recovery Fund - Premium Pay Bonuses	Requirements	\$	691,587NR \$		_
Fund Code: xxxx	Less: Receipts	\$	691,587NR \$		_
Provides a \$1,000 bonus for full-time State employees and	Net Appropriation	_	- \$		
local education employees, regardless of funding source. Also provides an additional \$500 bonus to employees in at	FTE		-		_
least one of the following employee groups: 1) Employees					
with an annual salary of less than \$75,000, 2) Law					
enforcement officers, 3) Employees in the Department of Public Safety, Division of Adult Correction and Juvenile					
Justice, with job duties requiring frequent in-person contact,					
or 4) Employees of the Department of Health and Human					
Services in a position at a 24-hour residential or treatment facility.					
aomy.					

Conference Report on the Base, Capital and Expansion Budget		ļ	FY 2021-22	<u>FY</u>	2022-23
State Fiscal Recovery Fund Revised Budget	Requirements	\$	691,587	\$	
	Less: Receipts	\$	691,587	\$	-
	Net Appropriation	\$	0	\$	_
	FTE		-		-
Departmentwide					
313 Information Technology Rates	Requirements	\$	98,963 F	₹ \$	98,963R
Adjusts funding based on the FY 2021-22 approved	Less: Receipts	\$	-	\$	-
Department of Information Technology rates. This amount reflects the net impact of the change in subscription rates and the change in service delivery rates.	Net Appropriation FTE	\$	98,963	\$	98,963
General Administration	Requirements	\$	2,909,653	\$	2,909,653
Fund Code: 1110	Less: Receipts	\$	2,909,653	\$	2,909,653
	Net Appropriation	\$	0	\$	0
	FTE		26.850		26.850
314 No direct change	Requirements	\$	_	\$	_
	Less: Receipts	\$	-	\$	_
	Net Appropriation	\$	-	\$	-
	FTE		-		-
General Administration Revised Budget	Requirements	\$	2,909,653	\$	2,909,653
	Less: Receipts	\$	2,909,653	\$	2,909,653
	Net Appropriation	\$	0	\$	0
	FTE		26.850		26.850
Unclaimed Property Division	Requirements	\$	3,359,075	\$	3,359,075
Fund Code: 1130	Less: Receipts	\$	3,359,075	\$	3,359,075
	Net Appropriation	\$	0	\$	0
	FTE		26.000		26.000
Unclaimed Property Division Revised Budget	Requirements	\$	3,359,075	\$	3,359,075
	Less: Receipts	\$	3,359,075	\$	3,359,075
	Net Appropriation	\$	0	\$	0
	FTE		26.000		26.000
Information Technology Division	Requirements	\$	9,792,717	\$	9,792,717
Fund Code: 1150		\$	9,792,717	\$	9,792,717
	Net Appropriation	\$	0	\$	0
	FTE		53.000		53.000
315 No direct change	Requirements	\$	-	\$	-
	Less: Receipts	\$	-	\$	-
	Net Appropriation	_	-	\$	-
	FTE		_		-

Conference Report on the Base, Capital and Expansion Budget			FY 2021-22	<u>FY</u>	2022-23
Information Technology Division Revised Budget	Requirements	\$	9,792,717	\$	9,792,717
	Less: Receipts	\$	9,792,717	\$	9,792,717
	Net Appropriation	ո \$	0	\$	0
	FTE		53.000		53.000
Investment Management Division	Requirements	\$	11,290,408	\$	11,290,408
Fund Code: 1210	Less: Receipts	\$	10,885,726	\$	10,885,726
	Net Appropriation	ո \$	404,682	\$	404,682
	FTE		39.750		39.750
316 No direct change	Requirements	\$	-	\$	-
	Less: Receipts	\$_		\$_	<u>-</u>
	Net Appropriation FTE	ո \$	-	\$	-
Investment Management Division Revised Budget	Requirements	\$	11,290,408	\$	11,290,408
	Less: Receipts	\$	10,885,726	\$	10,885,726
	Net Appropriation	ո \$	404,682	\$	404,682
	FTE		39.750		39.750
State and Local Government Finance Division	Requirements	\$	7,243,579	\$	7,243,579
Fund Code: 1310	Less: Receipts	\$	7,243,579	\$	7,243,579
	Net Appropriation	ո \$	0	\$	0
	FTE		43.000		43.000
317 Support for Local Units of Government Fund Code: 1310	Requirements Less: Receipts	\$ \$	434,846 F	₹ \$	434,846R
Provides funds for accountant positions to increase one-on- one technical assistance to local units considered at risk and to avert the takeover of local units by the Local Government Commission. These positions are offset by a corresponding reduction in personal services funds.	Net Appropriation FTE	n \$	434,846 4.000	\$	434,846 4.000
318 Personal Services Reduction	Requirements	\$	(434,846) F	₹ \$	(434,846) R
Fund Code: 1310	Less: Receipts	\$_		\$_	_
Reduces personal services funds for vacant positions (to be identified by the Department) in an amount commensurate to fund 4.0 new positions to assist at-risk local units.	Net Appropriation FTE	า \$	(434,846)	\$	(434,846) -
State and Local Government Finance Division Revised	Deguiremente	\$	7 242 570	¢	7 242 570
Budget	Requirements Less: Receipts	\$ \$	7,243,579 7,243,579	\$ \$	7,243,579 7,243,579
	Net Appropriation		0	\$	0
	FTE		47.000		47.000
State Bond Issuance	Requirements	\$	299,000	\$	299,000
Fund Code: 1320	Less: Receipts	\$	299,000	\$	299,000
	Net Appropriation	า \$	0	\$	0
	FTE		-		-
319 No direct change	Requirements	\$	-	\$	-
	Less: Receipts	\$_		\$_	
	Net Appropriation	1 \$	-	\$	_

Conference Report on the Base, Capital and Expansion Budget		FY 2021-22	<u>FY</u>	2022-23
State Bond Issuance Revised Budget	Requirements \$	299,000	\$	299,000
	Less: Receipts \$	299,000	\$	299,000
	Net Appropriation \$	0	\$	0
	FTE	-		-
Retirement Operations Division	Requirements \$	23,147,756	\$	23,147,756
Fund Code: 1410	Less: Receipts \$	23,147,756	\$	23,147,756
	Net Appropriation \$	0	\$	0
	FTE	163.250		163.250
320 Personal Services Reduction Fund Code: 1410	Requirements \$	(535,352) F	₹ \$	(535,352)R
	Less: Receipts \$		\$	-
Reduces personal services funds for vacant positions (to be identified by the Department) in an amount commensurate to	Net Appropriation \$	(535,352)	\$	(535,352)
fund 8.0 new positions in the Division.	FTE	-		-
321 Retirement Positions Fund Code: 1410	Requirements \$	535,352 F	₹ \$	535,352R
	Less: Receipts \$		\$	_
Provides funds to establish 4.0 new positions to meet the increased volume of retirement and refund processing and 4.0	Net Appropriation \$	535,352	\$	535,352
new positions to reduce reliance on temporary employees and to meet increased workload demands.	FTE	8.000		8.000
Retirement Operations Division Revised Budget	Requirements \$	23,147,756	\$	23,147,756
	Less: Receipts \$	23,147,756	\$	23,147,756
	Net Appropriation \$	0	\$	0
	FTE	171.250		171.250
Achieving a Better Life Experience	Requirements \$	293,779	\$	293,779
Fund Code: 1450	Less: Receipts \$	-	\$	
	Net Appropriation \$	293,779	\$	293,779
	FTE	1.000		1.000
322 Vacant Position Elimination Fund Code: 1450	Requirements \$ Less: Receipts \$	(84,705) F	₹ \$	(84,705)R
Eliminates a vacant Information Communication Specialist position (65024111) that has never been filled.	Net Appropriation \$	(84,705)	\$	(84,705)
position (05024111) that has hevel been filled.	FTE	(1.000)		(1.000)
Achieving a Better Life Experience Revised Budget	Requirements \$	209,074	\$	209,074
	Less: Receipts \$	-	\$	-
	Net Appropriation \$	209,074	\$	209,074
	FTE	-		<u>-</u>
Financial Operations Division Fund Code: 1510	Requirements \$	9,653,250	\$	9,703,995
Fully Code. 1910	Less: Receipts \$	5,407,055	\$	5,457,800
	Net Appropriation \$	4,246,195	\$	4,246,195
	FTE	44.750		44.750
323 Personal Services Reductions Fund Code: 1510	Requirements \$ Less: Receipts \$	(273,899) F	₹ \$	(273,899) R
Reduces personal services funds for vacant positions (to be identified by the Department) in an amount commensurate to fund 2.0 new accounting positions in the Division.	Net Appropriation \$	(273,899)	\$	(273,899)

Conference Report on the Base, Capital and Expansion Budget			FY 2021-22		FY 2022-23
324 Accounting Positions Fund Code: 1510 Provides funds to establish additional positions to address excessive overtime on existing accounting staff. The positions are funded from vacant position eliminations within the Division.	Requirements Less: Receipts Net Appropriation FTE	\$ \$ \$	273,899 R 		\$ 273,899 R \$ - \$ 273,899 2.000
Financial Operations Division Revised Budget	Requirements Less: Receipts Net Appropriation	\$ \$	9,653,250 5,407,055 4,246,195	\$ \$	5,457,800
	FTE		46.750		46.750
Total Legislative Changes	Requirements Less: Receipts Net Appropriation	\$ \$	753,165 691,587 61,578	\$	2,484
	FTE		13.000		13.000
	Recurring Nonrecurring	\$ \$	56,609 4,969	\$	7,221
	Net Appropriation FTE	\$	61,578 13.000	\$	101,285
Revised Budget Revised Requirements Revised Receipts Revised Net Appropriation Revised FTE		\$ \$ \$	68,742,382 63,736,148 5,006,234 410,600	\$	63,097,790

Treasurer - Other Retirement Plans/Benefits Budget Code 13412

	FY 2021-22	FY 2022-23
Base Budget		
Requirements	\$33,220,423	\$33,220,423
Receipts	\$1,200,000	\$1,200,000
Net Appropriation	\$32,020,423	\$32,020,423
Legislative Changes		
Requirements	(\$315,000)	\$35,000
Receipts	(\$1,200,000)	(\$1,200,000)
Net Appropriation	\$885,000	\$1,235,000
Revised Budget		
Requirements	\$32,905,423	\$33,255,423
Receipts	-	
Net Appropriation	\$32,905,423	\$33,255,423

Base Budget

Revised Budget

Legislative Changes

Summary of General Fund Appropriations Fiscal Year 2021-22 2021 Legislative Session

Treas	urer - Other Retirement Plans/Benefits									
Budge	et Code 13412	Base Budget Legislative Changes			1	Revised Budget				
Fund Code		Requirements	Receipts	Net Appropriation	Requirements	Receipts	Net Appropriation	Requirements	Receipts	Net Appropriation
1414	NC National Guard Pension Fund	11,031,715	-	11,031,715	-	-	-	11,031,715		- 11,031,715
1415	Fire and Rescue Squad Pension Fund	19,002,208	-	19,002,208	350,000	-	350,000	19,352,208		- 19,352,208
1432	Line of Duty Death Benefits	3,186,500	1,200,000	1,986,500	(665,000)	(1,200,000)	535,000	2,521,500		- 2,521,500
XXXX	State Fiscal Recovery Fund	-	-	-	-	-	-	-		-
Total		\$33,220,423	\$1,200,000	\$32,020,423	(\$315,000)	(\$1,200,000)	\$885,000	\$32,905,423		- \$32,905,423

Treasurer - Other Retirement Plans/Benefits F 180

Summary of General Fund Appropriations Fiscal Year 2022-23 2021 Legislative Session

Budge	et Code 13412		Base Budget		<u>Le</u>	gislative Changes	<u>s</u>	j	Revised Budget		
Fund Code		Requirements	Receipts	Net Appropriation	Requirements	Receipts	Net Appropriation	Requirements	Receipts	Net Appropriation	
1414	NC National Guard Pension Fund	11,031,715	-	11,031,715	-	-	-	11,031,715		- 11,031,715	
1415	Fire and Rescue Squad Pension Fund	19,002,208	-	19,002,208	700,000	-	700,000	19,702,208		- 19,702,208	
1432	Line of Duty Death Benefits	3,186,500	1,200,000	1,986,500	(665,000)	(1,200,000)	535,000	2,521,500		- 2,521,500	
XXXX	State Fiscal Recovery Fund	-	-	-	-	-	-	-			
Total		\$33,220,423	\$1,200,000	\$32,020,423	\$35,000	(\$1,200,000)	\$1,235,000	\$33,255,423		- \$33,255,423	

Treasurer - Other Retirement Plans/Benefits F 181

Summary of General Fund Total Requirements FTE Fiscal Year 2021-22 2021 Legislative Session

Treasu	rer - Other Retirement Plans/Benefits				
Budget	Code 13412	Base Legislative Changes			
Fund Code	Fund Name	Total Requirements	Net Appropriation	Receipts	Total Requirements
1414	NC National Guard Pension Fund	-	-		
1415	Fire and Rescue Squad Pension Fund	-	-		-
1432	Line of Duty Death Benefits	-	-		-
XXXX	State Fiscal Recovery Fund	-	-		-
Total F	TE	-	-		-

Summary of General Fund Total Requirements FTE Fiscal Year 2022-23 2021 Legislative Session

Treasu	Treasurer - Other Retirement Plans/Benefits								
Budget	Code 13412	Code 13412 <u>Base</u> <u>Legislative Changes</u>							
Fund Code	Fund Name	Total Requirements	Net Appropriation	Receipts	Total Requirements				
1414	NC National Guard Pension Fund	-	-	-	-				
1415	Fire and Rescue Squad Pension Fund	-	-	-	-				
1432	Line of Duty Death Benefits	-	-	-	-				
xxxx	State Fiscal Recovery Fund	-	-	-	-				
Total F	TE	-	-	-	-				

13412-Treasurer - Other Retirement Plans/Benefits

Recommended Base Budget		FY 2021-22	FY 2022-23
Requirements	\$	33,220,423 \$	33,220,423
Less: Receipts	\$	1,200,000 \$	1,200,000
Net Appropriation	\$	32,020,423 \$	32,020,423
FTE		-	-
Legislative Changes			
325 Firefighters' and Rescue Squad Workers' Pension Fund Fund Code: 1415	Requirements \$ Less: Receipts \$	· ·	\$ 700,000R \$ -
Increases the State's contribution to the Firefighters' and Rescue Squad Workers' Pension Fund (FRSWPF) to match the actuarially determined contribution.	Net Appropriation \$		\$ 700,000
GF Contribution to Fire and Rescue Squad Fund Code: 1415	Requirements \$ Less: Receipts \$		19,002,208
	Net Appropriation \$	19,002,208 \$	19,002,208
	FTE	-	-
GF Contribution to Fire and Rescue Squad Revised Budget	Requirements \$ Less: Receipts \$		19,002,208
	Net Appropriation \$	19,002,208 \$	19,002,208
	FTE	-	-
Line of Duty Death Benefits Fund Code: 1432	Requirements \$ Less: Receipts \$		3,186,500 1,200,000
	Net Appropriation \$	1,986,500 \$	1,986,500
	FTE	-	-
326 Occupational Diseases Coverage Fund Code: 1432	Requirements \$ Less: Receipts \$	•	\$ 235,000R \$ -
Provides funds to expand the coverage of eligible diseases that are payable from the line-of-duty death benefit.	Net Appropriation \$ FTE	235,000	\$ 235,000
327 Base Budget Correction Fund Code: 1432	Requirements \$ Less: Receipts \$	(, , , ,	\$ (1,200,000) R \$ (1,200,000) R
Eliminates an increase included in the base budget for line-of- duty death benefits funded with nonrecurring funds pursuant to S.L. 2020-86. Base budget increases for this purpose are not allowed by the State Budget Act (G.S. 143C-1-1(d)(1c)).	Net Appropriation \$	(1,=00,000)	\$
328 Conner's Law Fund Code: 1432	Requirements \$ Less: Receipts \$	•	\$ 300,000R
Provides funds to meet the expected increase in enhanced benefits enacted in S.L. 2019-228.	Net Appropriation \$		\$ 300,000
Line of Duty Death Benefits Revised Budget	Requirements \$ Less: Receipts \$		2,521,500
	Net Appropriation \$	2,521,500 \$	2,521,500
	FTE	_	

Total Legislative Changes			
	Requirements \$	(315,000)	\$ 35,000
	Less: Receipts \$	(1,200,000)	\$ (1,200,000)
	Net Appropriation \$	885,000	\$ 1,235,000
	FTE	-	-
	Recurring \$	885,000	\$ 1,235,000
	Nonrecurring \$	-	\$ -
	Net Appropriation \$	885,000	\$ 1,235,000
	FTE	-	-
Revised Budget			
Revised Requirements	\$	32,905,423	\$ 33,255,423
Revised Receipts	\$	-	\$ -
Revised Net Appropriation	\$	32,905,423	\$ 33,255,423
Revised FTE		-	-

Conference Report on the Base, Capital and Expansion Budget

63412-Treasurer - Escheats

			FY 2021-22		FY 2022-23
Recommended Base Budget					
Requirements		\$	68,830,854		68,830,854
Receipts		\$_	193,296,363	\$_	193,296,363
Net Appropriation from (Increase to) Fund Balance		\$_	(124,465,509)	\$_	(124,465,509)
FTE			-		-
Legislative Changes					
Escheats Fund					
329 Scholarships for Children of Wartime Veterans	Requirements	\$	2,000,000R	\$	2,000,000R
Fund Code: 6101	Less: Receipts	\$	-	\$	-
Increases the transfer of funds to the Department of Military	Net Change	\$	2,000,000	\$	2,000,000
and Veterans Affairs Budget Code 23050 for scholarships for	FTE		_		_
children of wartime veterans as provided in G.S. 143B-1226. The additional \$2.0 million brings the total transfer from this					
fund to \$10.9 million recurring in each year of the biennium.					
Total Legislative Changes					
	Requirements	\$	2,000,000	\$	2,000,000
	Less: Receipts	\$	-	\$	-
	Net Change	\$	2,000,000	\$	2,000,000
	FTE		-		-
Revised Budget					
Revised Requirements		\$	70,830,854	\$	70,830,854
Revised Receipts		\$	193,296,363	\$	193,296,363
Revised Net Appropriation from (Increase to) Fund Balance		\$	(122,465,509)	\$	(122,465,509)
Revised FTE			-		
Fund Balance Availability Statement					
Estimated Beginning Fund Balance			779,139,802		901,605,311
Less: Net Appropriation from (Increase to) Fund Balance		\$	(122,465,509)	\$	(122,465,509)
Estimated Year-End Fund Balance		\$	901,605,311	\$	1,024,070,820

Treasurer - Escheats F 186

Information Technology Section G

Information Technology Budget Code 14660

Gene	ral Fund Budge	et
	FY 2021-22	FY 2022-23
Base Budget		
Requirements	\$55,156,933	\$55,156,933
Receipts	\$411,223	\$411,223
Net Appropriation	\$54,745,710	\$54,745,710
Legislative Changes		
Requirements	\$1,005,461,362	\$31,464,239
Receipts	\$970,772,912	\$16,284,347
Net Appropriation	\$34,688,450	\$15,179,892
Revised Budget		
Requirements	\$1,060,618,295	\$86,621,172
Receipts	\$971,184,135	\$16,695,570
Net Appropriation	\$89,434,160	\$69,925,602
Gen	eral Fund FTE	
Base Budget	107.750	107.750
Legislative Changes	4.000	4.000

Summary of General Fund Appropriations Fiscal Year 2021-22 2021 Legislative Session

Inform	nation Technology									
Budge	et Code 14660		Base Budget		<u>Le</u>	gislative Change	<u>s</u>]	Revised Budget	
Fund Code	Fund Name	Requirements	Receipts	Net Appropriation	Requirements	Receipts	Net Appropriation	Requirements	Receipts	Net Appropriation
1245	Health Information Exchange Network	9,002,822	-	9,002,822	4,250,000	-	4,250,000	13,252,822	-	13,252,822
1705	Criminal Justice Information Network	102,992	-	102,992	(102,992)	-	(102,992)	-	-	-
1715	Center for Geographic Info and Analysis	853,107	-	853,107	-	-	-	853,107	-	853,107
1720	Enterprise Security and Risk Management	1,141,625	-	1,141,625	7,500,000	-	7,500,000	8,641,625	-	8,641,625
1725	Staffing and Strategic Projects	9,099,952	231,223	8,868,729	-	-	-	9,099,952	231,223	8,868,729
1735	FirstNet	240,810	-	240,810	-	-	-	240,810	-	240,810
1740	Enterprise Project Management Office	1,716,086	-	1,716,086	-	-	-	1,716,086	-	1,716,086
1750	IT Strategy and Standards	347,047	-	347,047	-	-	-	347,047	-	347,047
1760	State Portal	565,074	-	565,074	-	-	-	565,074	-	565,074
1775	Process Management	242,624	-	242,624	-	-	-	242,624	-	242,624
1780	Broadband Rural Infastructure	197,529	-	197,529	-	-	-	197,529	-	197,529
1795	Government Data and Analytics Center	12,702,755	180,000	12,522,755	3,551,900	600,000	2,951,900	16,254,655	780,000	15,474,655
1990	IT Fund Reserves and Transfers	18,944,510	-	18,944,510	20,000,000	-	20,000,000	38,944,510	-	38,944,510
XXXX	State Fiscal Recovery Fund	-	-	-	970,172,912	970,172,912	-	970,172,912	970,172,912	-
Reser	ve for Salaries and Benefits									
N/A	Unfunded Liability Solvency Reserve	-	-	-	-	-	-	-	-	-
N/A	State Retirement Contributions	-	-	-	129,875	-	129,875	129,875	-	129,875
N/A	State Health Plan	-	=	-	71,899	=	71,899	71,899	-	71,899
N/A	Compensation Increase Reserve	-	-	-	347,038	-	347,038	347,038	-	347,038
Depar	tment Wide									
N/A	Vacant Position Cuts	-	-	-	(701,900)	-	(701,900)	(701,900)	-	(701,900)
N/A	Information Technology Rates	-	-	-	242,630	-	242,630	242,630	-	242,630
Total		\$55,156,933	\$411,223	\$54,745,710	\$1,005,461,362	\$970,772,912	\$34,688,450	\$1,060,618,295	\$971,184,135	\$89,434,160

Summary of General Fund Appropriations Fiscal Year 2022-23 2021 Legislative Session

Inforn	nation Technology	,						_		
Budge	et Code 14660		Base Budget		<u>Lec</u>	gislative Change	<u>s</u>	<u> </u>	Revised Budget	
Fund Code		Requirements	Receipts	Net Appropriation	Requirements	Receipts	Net Appropriation	Requirements	Receipts	Net Appropriation
1245	Health Information Exchange Network	9,002,822	-	9,002,822	4,250,000	-	4,250,000	13,252,822	-	13,252,822
1705	Criminal Justice Information Network	102,992	-	102,992	(102,992)	-	(102,992)	-	-	-
1715	Center for Geographic Info and Analysis	853,107	-	853,107	-	-	-	853,107	-	853,107
1720	Enterprise Security and Risk Management	1,141,625	-	1,141,625	7,500,000	-	7,500,000	8,641,625	-	8,641,625
1725	Staffing and Strategic Projects	9,099,952	231,223	8,868,729	-	-	-	9,099,952	231,223	8,868,729
1735	FirstNet	240,810	-	240,810	-	-	-	240,810	-	240,810
1740	Enterprise Project Management Office	1,716,086	-	1,716,086	-	=	-	1,716,086	-	1,716,086
1750	IT Strategy and Standards	347,047	-	347,047	-	=	=	347,047	-	347,047
1760	State Portal	565,074	-	565,074	-	=	=	565,074	-	565,074
1775	Process Management	242,624	-	242,624	-	=	=	242,624	-	242,624
1780	Broadband Rural Infastructure	197,529	-	197,529	-	=	=	197,529	-	197,529
1795	Government Data and Analytics Center	12,702,755	180,000	12,522,755	2,951,900	=	2,951,900	15,654,655	180,000	15,474,655
1990	IT Fund Reserves and Transfers	18,944,510	-	18,944,510	-	=	=	18,944,510	-	18,944,510
XXXX	State Fiscal Recovery Fund	-	-	-	16,250,000	16,250,000	-	16,250,000	16,250,000	-
Reser	ve for Salaries and Benefits									
N/A	Unfunded Liability Solvency Reserve	-	-	-	34,347	34,347	-	34,347	34,347	
N/A	State Retirement Contributions	-	-	-	235,062	-	235,062	235,062	-	235,062
N/A	State Health Plan	-	-	-	111,116	-	111,116	111,116	-	111,116
N/A	Compensation Increase Reserve	-	-	-	694,076	-	694,076	694,076	-	694,076
Depar	rtment Wide									
N/A	Vacant Position Cuts	-	-	-	(701,900)	-	(701,900)	(701,900)	-	(701,900)
N/A	Information Technology Rates	-	-	-	242,630	-	242,630	30 242,630		242,630
Total		\$55,156,933	\$411,223	\$54,745,710	\$31,464,239	\$16,284,347	\$15,179,892	\$86,621,172	\$16,695,570	\$69,925,602

Summary of General Fund Total Requirements FTE Fiscal Year 2021-22 2021 Legislative Session

Informa	tion Technology				
Budget	Code 14660	<u>Base</u>	Legislative	<u>Changes</u>	Revised
Fund Code	Fund Name	Total Requirements	Net Appropriation	Receipts	Total Requirements
1245	Health Information Exchange Network	10.500	-	-	10.500
1705	Criminal Justice Information Network	1.000	(1.000)	-	
1715	Center for Geographic Info and Analysis	5.750	-	-	5.750
1720	Enterprise Security and Risk Management	5.000	-	-	5.000
1725	Staffing and Strategic Projects	37.000	-	-	37.000
1735	FirstNet	2.000	-	-	2.000
1740	Enterprise Project Management Office	8.000	-	-	8.000
1750	IT Strategy and Standards	2.000	-	-	2.000
1760	State Portal	3.000	-	-	3.000
1775	Process Management	1.000	-	-	1.000
1780	Broadband Rural Infastructure	1.500	-	-	1.500
1795	Government Data and Analytics Center	31.000	5.000	-	36.000
1990	IT Fund Reserves and Transfers	-	-	-	
xxxx	State Fiscal Recovery Fund	-	-	-	
Total F	ΓE	107.750	4.000	-	111.750

Summary of General Fund Total Requirements FTE Fiscal Year 2022-23 2021 Legislative Session

Informa	ation Technology				
Budget	Code 14660	Base	Legislative	Changes	Revised
Fund Code	Fund Name	Total Requirements	Net Appropriation	Receipts	Total Requirements
1245	Health Information Exchange Network	10.500	-	-	10.500
1705	Criminal Justice Information Network	1.000	(1.000)	-	
1715	Center for Geographic Info and Analysis	5.750	-	-	5.750
1720	Enterprise Security and Risk Management	5.000	-	-	5.000
1725	Staffing and Strategic Projects	37.000	-	-	37.000
1735	FirstNet	2.000	-	-	2.000
1740	Enterprise Project Management Office	8.000	-	-	8.000
1750	IT Strategy and Standards	2.000	-	-	2.000
1760	State Portal	3.000	-	-	3.000
1775	Process Management	1.000	-	-	1.000
1780	Broadband Rural Infastructure	1.500	-	-	1.500
1795	Government Data and Analytics Center	31.000	5.000	-	36.000
1990	IT Fund Reserves and Transfers	-	-	-	
XXXX	State Fiscal Recovery Fund	-	-	-	
Total F	TE	107.750	4.000	-	111.750

Conference Report on the Base, Capital and Expansion Budget

14660-Information Technology

Re	commended Base Budget			FY 2021-22	<u>F)</u>	1 2022-23
Re	quirements		\$	55,156,933 \$		55,156,933
Le	ss: Receipts		\$_	411,223 \$		411,223
Ne	t Appropriation		\$_	54,745,710 \$		54,745,710
FT	E			107.750		107.750
Le	gislative Changes					
Re	serve for Salaries and Benefits					
1	Compensation Increase Reserve	Requirements	\$	347,038R	\$	694,076R
	Provides funding for an across-the-board salary increase of	Less: Receipts	\$	-	\$	-
	2.5% effective July 1, 2021, and an additional across-the-board salary increase of 2.5% effective July 1, 2022.	Net Appropriation FTE	\$	347,038	\$	694,076
2	State Retirement Contributions	Requirements	\$	61,181R	\$	135,241R
	Increases the State's contribution for members of the	. ,		68,694NR		99,821 NF
	Teachers' and State Employees' Retirement System (TSERS) supported by the General Fund to fund the actuarially	Less: Receipts	\$_	=	\$ _	_
	determined contribution and retiree medical premiums, and to provide one-time cost-of-living supplements to retirees of 2% in FY 2021-22 and 3% in FY 2022-23.	Net Appropriation FTE	\$	129,875 -	\$	235,062
3	State Health Plan	Requirements	\$	71,899R	\$	111,116R
	Provides additional funding to continue health benefit	Less: Receipts	\$	-	\$	-
	coverage for enrolled active employees supported by the General Fund for the 2021-23 fiscal biennium.	Net Appropriation FTE	\$	71,899 -	\$	111,116 -
4	Unfunded Liability Solvency Reserve	Requirements	\$	_	\$	34,347NF
	Allocates funds from the Unfunded Liability Solvency Reserve	Less: Receipts	\$	-	\$	34,347NF
	to pay additional contributions to the Teachers' and State Employees' Retirement System and Retiree Health Benefit Fund.	Net Appropriation FTE	\$	- -	\$	
	ate Fiscal Recovery Fund	Requirements	\$	- \$		-
Fu	nd Code: xxxx	Less: Receipts	\$	- \$		
		Net Appropriation	\$	- \$		-
		FTE		-		-
5	State Fiscal Recovery Fund - Premium Pay Bonuses	Requirements	\$	1,922,912NR	\$	-
	Fund Code: xxxx	Less: Receipts	\$	1,922,912NR	\$	-
	Provides a \$1,000 bonus for full-time State employees and local education employees, regardless of funding source. Also provides an additional \$500 bonus to employees in at least one of the following employee groups: 1) Employees with an annual salary of less than \$75,000, 2) Law enforcement officers, 3) Employees in the Department of Public Safety, Division of Adult Correction and Juvenile Justice, with job duties requiring frequent in-person contact, or 4) Employees of the Department of Health and Human Services in a position at a 24-hour residential or treatment facility.	Net Appropriation FTE	\$	-	\$	-

Со	nference Report on the Base, Capital and Expansion Budget			FY 2021-22	FY 2	022-23
6	NC GREAT Grant - Federal Broadband Funds Fund Code: xxxx	Requirements	\$	72,939,144NR		-
	Provides funds for competitive grants to providers to expand	Less: Receipts Net Appropriation	\$ \$	72,939,144NR	\$	<u>-</u>
	broadband availability in rural areas.	FTE	Ψ.	-	*	-
7	NC GREAT Grant - Coronavirus Capital Projects Fund	Requirements	\$	277,060,856NR	\$	-
	Fund Code: xxxx Provides funds from the Coronavirus Conite! Projects Fund for	Less: Receipts	\$	277,060,856NR		<u>-</u>
	Provides funds from the Coronavirus Capital Projects Fund for competitive grants to providers to expand broadband availability in rural areas.	Net Appropriation FTE	\$	-	\$	-
8	Completing Access to Broadband Fund Code: xxxx	Requirements	\$	400,000,000NR		-
	Provides fund for the Completing Access to Broadband Fund	Less: Receipts Net Appropriation	\$ \$	400,000,000 NR	\$ —	<u> </u>
	(CAB rund), a special revenue fund within the Department of	FTE		-	•	-
9	Stopgap Solutions - Federal Broadband Funds Fund Code: xxxx	Requirements	\$	90,000,000NR	\$	-
	Provides funds to issue targeted grants addressing local	Less: Receipts	\$	90,000,000NR	-	<u> </u>
	infrastructure needs and connecting unserved and	Net Appropriation FTE	\$	-	\$	-
	underserved households.	FIE		-		-
10	Broadband Make Ready Accelerator Fund Code: xxxx	Requirements	\$	100,000,000NR		-
	Provides funds for a faster review of pole attachment requests,	Less: Receipts Net Appropriation	\$	100,000,000 NR	\$ <u> </u>	
	dispute resolution timeframes and funds for "make ready" costs of purchase and placement of new utility poles and infrastructure to support rapid deployment of broadband in rural areas.	FTE	•	-	•	-
11	Awareness and Digital Literacy Fund Code: xxxx	Requirements	\$	12,500,000NR		12,500,000NR
	Provides funds for an awareness campaign with targeted	Less: Receipts Net Appropriation	\$ \$	12,500,000 NR	\$	12,500,000NR
	community-based efforts and digital literacy offerings. \$50M is authorized over 4 years.	FTE	•	-	•	-
12	Broadband Administration Fund Code: xxxx	Requirements	\$	3,750,000NR	\$	3,750,000NR
	Provides funds to the Department of Information Technology	Less: Receipts	\$_	3,750,000NR		3,750,000NR
	to supplement existing administrative capacity in support of high-speed internet efforts. \$15M is authorized over 4 years.	Net Appropriation FTE		- -	\$	-
13	Carolina Cyber Network	Requirements	\$	11,000,000NR	\$	-
	Fund Code: xxxx Provides funds for a comprehensive workforce development	Less: Receipts	\$	11,000,000NR		<u>-</u>
	network consisting of 2 and 4-year colleges and universities	Net Appropriation FTE	\$	-	\$	-
	working together to create a coordinated effort to meet the talent needs of North Carolina's public agencies and private businesses in North Carolina.	116		-		-
14	Broadband Mapping	Requirements	\$	1,000,000NR	\$	-
	Fund Code: xxxx Provides funds for the preparation of statewide broadhand	Less: Receipts Net Appropriation	\$	1,000,000NR		-
	Provides funds for the preparation of statewide broadband maps.		\$	-	\$	-
		FTE		-		-

Conference Report on the Base, Capital and Expansion Budget		FY 2021-22	<u>FY</u>	2022-23
State Fiscal Recovery Fund Revised Budget	Requirements	\$ 970,172,912	\$	16,250,000
	Less: Receipts	\$ 970,172,912	\$	16,250,000
	Net Appropriation	\$ 0	\$	0
	FTE	-		-
Department Wide				
15 Information Technology Rates	Requirements	\$ 242,630	R \$	242,630R
Adjusts funding based on the FY 2021-22 approved	Less: Receipts	\$ -	\$	
Department of Information Technology rates. This amount reflects the net impact of the change in subscription rates and the change in service delivery rates.	Net Appropriation FTE	\$ 242,630	\$	242,630
16 Vacant Position Cuts	Requirements	\$ (701,900)	R \$	(701,900)R
Eliminates vacant positions within the department.	Less: Receipts	\$ (701,900) \$ -	\$	(701,900)1
	Net Appropriation FTE	· 	\$	(701,900)
Health Information Exchange Network	Requirements	\$ 9,002,822	\$	9,002,822
Fund Code: 1245	Less: Receipts	\$ -	\$	-
	Net Appropriation	\$ 9,002,822	\$	9,002,822
	FTE	10.500		10.500
17 NC HealthConnex Fund Code: 1245	Requirements	\$ 4,250,000	R \$	4,250,000 F
Provides funding for the hardware and infrastructure costs	Less: Receipts	\$	\$_	<u> </u>
associated with the growth of the HealthConnex system.	Net Appropriation FTE	\$ 4,250,000	\$	4,250,000
Health Information Exchange Network Revised Budget	Requirements	\$ 13,252,822	\$	13,252,822
	Less: Receipts	\$ -	\$	-
	Net Appropriation	·		13,252,822
	FTE	10.500		10.500
Criminal Justice Information Network	Requirements	\$ 102,992	\$	102,992
Fund Code: 1705	Less: Receipts	\$ -	\$	<u>-</u>
	Net Appropriation	\$ 102,992	\$	102,992
	FTE	1.000		1.000
18 CJIN Relocation	Requirements	\$ (102,992)	R \$	(102,992) R
Fund Code: 1705	Less: Receipts	\$ -	\$	-
Reduces the amount appropriated to DIT by \$102,992 and 1 FTE and transfers the Criminal Justice Information Network to	Net Appropriation	\$ (102,992)	\$	(102,992)
the Department of Public Safety.	FTE	(1.000)		(1.000)
Criminal Justice Information Network Revised Budget	Requirements	\$ -	\$	
	Less: Receipts	<u>-</u>	\$	
	Net Appropriation	\$ -	\$	
	FTE	-		-

Conference Report on the Base, Capital and Expansion Budget	t .	FY 2021-22	FY 2022-23
Enterprise Security and Risk Management Fund Code: 1720	Requirements \$ Less: Receipts \$	1,141,625 -	\$ 1,141,625 \$ -
	Net Appropriation \$	1,141,625	\$ 1,141,625
	FTE	5.000	5.000
19 Cyber Security and Risk Management Fund Code: 1720 Provides funding to support and enhance the Department's cyber security initiatives across the state.	Requirements \$ Less: Receipts \$ Net Appropriation \$ FTE	7,500,000 R - 7,500,000	\$ 7,500,000 R \$ \$ 7,500,000
Enterprise Security and Bick Management Davised		0.044.005	* 0.044.005
Enterprise Security and Risk Management Revised Budget	Requirements \$ Less: Receipts \$	8,641,625 -	\$ 8,641,625 \$ -
	Net Appropriation \$	8,641,625	\$ 8,641,625
	FTE	5.000	5.000
Government Data Analytics Center Fund Code: 1795	Requirements \$ Less: Receipts \$	12,702,755 180,000	\$ 12,702,755 \$ 180,000
	Net Appropriation \$	12,522,755	\$ 12,522,755
	FTE	31.000	31.000
20 Advanced Analytics and Data Interpretation Positions Fund Code: 1795	Requirements \$ Less: Receipts \$	701,900R	
Provides funding for one analytics and data interpretation position to assist the following area subcommittees to build capacity across State government and manage resources more effectively: Agriculture, Natural, and Economic Resources; Education; General Government/DOT; Health & Human Services; Justice & Public Safety.	Net Appropriation \$ FTE	701,900 5.000	\$ 701,900 5.000
21 CJLEADS Infrastructure & Expansion Fund Code: 1795	Requirements \$	1,500,000R	\$ 1,500,000R
Provides funding for additional criminal justice and public safety projects, and to integrate CJLEADS into the Administrative Office of the Court's eCourts system.	Less: Receipts \$_ Net Appropriation \$ FTE	1,500,000	\$ <u>-</u> \$ 1,500,000
 DES Program Integrity Fund Code: 1795 Provides funding to improve and strengthen Division of Employment Security program integrity measures. 	Requirements \$ Less: Receipts \$ Net Appropriation \$	600,000N 600,000N -	
23 Educational Longitudinal Data System Fund Code: 1795 Provides funding to integrate, consolidate, and modernize	FTE Requirements \$ Less: Receipts \$	750,000R 	\$
three longitudinal data systems to effectively monitor cohorts of children through the educational system into the workforce.	Net Appropriation \$ FTE	750,000 -	\$ 750,000 -
Government Data Analytics Center Revised Budget	Requirements \$ Less: Receipts \$	16,254,655 780,000	\$ 15,654,655 \$ 180,000
	Net Appropriation \$	15,474,655	\$ 15,474,655
	FTE	36.000	36.000
IT Fund Reserves and Transfers Fund Code: 1990	Requirements \$ Less: Receipts \$	18,944,510 -	\$ 18,944,510 \$ -
	Net Appropriation \$	18,944,510	\$ 18,944,510
	FTE	-	-

Conference Report on the Base, Capital and Expansion Budge	t	FY 2021-22	<u>FY</u>	2022-23
24 IT Reserve Fund Repayment Fund Code: 1990	Requirements \$	20,000,000	NR \$	-
	Less: Receipts \$	-	\$_	-
Transfers \$20 million to the Department's reserve fund for repayment of funds previously appropriated.	Net Appropriation \$	20,000,000	\$	-
opaymon or tando promodely appropriated.	FTE	-		-
IT Fund Reserves and Transfers Revised Budget	Requirements \$	38,944,510	\$	18,944,510
	Less: Receipts \$	-	\$	
	Net Appropriation \$	38,944,510	\$	18,944,510
	FTE	-		-
Center for Geographic Info and Analysis	Requirements \$	853,107	\$	853,107
Fund Code: 1715	Less: Receipts \$	-	\$	-
	Net Appropriation \$	853,107	\$	853,107
	FTE	5.750		5.750
25 No direct change	Requirements \$	-	\$	-
Fund Code: 1715	Less: Receipts \$	=	\$	=
	Net Appropriation \$	-	\$	-
	FTE	-		-
Center for Geographic Info and Analysis Revised	Requirements \$	853,107	\$	853,107
Budget	Less: Receipts \$	-	\$	-
	Net Appropriation \$	853,107	\$	853,107
	FTE	5.750		5.750
Staffing and Strategic Projects	Requirements \$	9,099,952	\$	9,099,952
Fund Code: 1725	Less: Receipts \$	231,223	\$	231,223
	Net Appropriation \$	8,868,729	\$	8,868,729
	FTE	37.000		37.000
26 No direct change	Requirements \$	_	\$	-
Fund Code: 1725	Less: Receipts \$	-	\$	-
	Net Appropriation \$	-	\$	-
	FTE	-		=
Staffing and Strategic Projects Revised Budget	Requirements \$	9,099,952	\$	9,099,952
	Less: Receipts \$	231,223	\$	231,223
	Net Appropriation \$	8,868,729	\$	8,868,729
	FTE	37.000		37.000
FirstNet	Requirements \$	240,810	\$	240,810
Fund Code: 1735	Less: Receipts \$	-	\$	-
	Net Appropriation \$	240,810	\$	240,810
	FTE	2.000		2.000
27 No direct change Fund Code: 1735	Requirements \$	-	\$	-
Fullu Code. 1735	Less: Receipts \$		\$	-
	Net Appropriation \$	-	\$	=
	FTE	-		-

Conference Report on the Base, Capital and Expansion Budget		FY 2021-22	<u>FY</u>	2022-23
FirstNet Revised Budget	Requirements \$ Less: Receipts \$	·	\$ \$	240,810
	Net Appropriation \$		\$	240,810
	FTE	2.000		2.000
Enterprise Project Management Office Fund Code: 1740	Requirements \$ Less: Receipts \$		\$ \$	1,716,086
	Net Appropriation \$	1,716,086	\$	1,716,086
	FTE	8.000		8.000
28 No direct change Fund Code: 1740	Requirements \$ Less: Receipts \$ Net Appropriation \$ FTE		\$ \$_ \$	- - -
Enterprise Project Management Office Revised Budget	Requirements \$ Less: Receipts \$		\$ \$	1,716,086
	Net Appropriation \$	1,716,086	\$	1,716,086
	FTE	8.000		8.000
State Portal Fund Code: 1760	Requirements \$ Less: Receipts \$	•	\$ \$	565,074
	Net Appropriation \$	565,074	\$	565,074
	FTE	3.000		3.000
29 No direct change Fund Code: 1760	Requirements \$ Less: Receipts \$ Net Appropriation \$ FTE		\$ \$_ \$	
State Portal Revised Budget	Requirements \$ Less: Receipts \$		\$ \$	565,074 -
	Net Appropriation \$	565,074	\$	565,074
	FTE	3.000		3.000
Process Management Fund Code: 1775	Requirements \$ Less: Receipts \$		\$ \$	242,624 -
	Net Appropriation \$	242,624	\$	242,624
	FTE	1.000		1.000
30 No direct change Fund Code: 1775	Requirements \$ Less: Receipts \$ Net Appropriation \$ FTE		\$ \$_ \$	- - -
Process Management Revised Budget	Requirements \$ Less: Receipts \$		\$ \$	242,624
	Net Appropriation \$	242,624	\$	242,624
	FTE	1.000		1.000

Total Legislative Changes			
	Requirements \$	1,005,461,362	\$ 31,464,239
	Less: Receipts \$	970,772,912	\$ 16,284,347
	Net Appropriation \$	34,688,450	\$ 15,179,892
	FTE	4.000	4.000
	Recurring \$	14,619,756	\$ 15,080,071
	Nonrecurring \$	20,068,694	\$ 99,821
	Net Appropriation \$	34,688,450	\$ 15,179,892
	FTE	4.000	4.000
Revised Budget			
Revised Requirements	\$	1,060,618,295	\$ 86,621,172
Revised Receipts	\$	971,184,135	\$ 16,695,570
Revised Net Appropriation	\$	89,434,160	\$ 69,925,602
Revised FTE		111.750	111.750

24667-Information Technology - IT Reserve

			FY 2021-22		FY 2022-23
Recommended Base Budget					
Requirements		\$	33,939,927	\$	33,939,927
Receipts		\$_	33,939,927	\$_	33,939,927
Net Appropriation from (Increase to) Fund Balance		\$	-	\$	-
FTE			31.000		31.000
Legislative Changes					
Department Wide					
31 IT Reserve Fund Repayment	Requirements	\$	-	\$	
Transfers \$20 million from the General Fund for repayment of	Less: Receipts	\$	20,000,000NF	₹ \$	
funds previously appropriated.	Net Change	\$	(20,000,000)	\$	
	FTE		-		
Total Legislative Changes					
	Requirements	\$	-	\$	
	Less: Receipts	\$	20,000,000	\$	
	Net Change	\$	(20,000,000)	\$	
	FTE		-		
Revised Budget					
Revised Requirements		\$	33,939,927	\$	33,939,927
Revised Receipts		\$	53,939,927	\$	33,939,927
Revised Net Appropriation from (Increase to) Fund Balance		\$	(20,000,000)	\$	
Revised FTE			31.000		31.000
Fund Balance Availability Statement					
Estimated Beginning Fund Balance			28,174,167		48,174,167
Less: Net Appropriation from (Increase to) Fund Balance		\$	(20,000,000)	\$	
Estimated Year-End Fund Balance		\$	48,174,167	\$	48,174,167

Capital Section H

State Fiscal Recovery Fund - Capital Budget Code 19xxx

General Fund Budget

	FY 2021-22	FY 2022-23
Base Budget		
Requirements	-	-
Receipts	-	-
Net Appropriation	-	-
Legislative Changes		
Requirements	\$50,000,000	-
Receipts	\$50,000,000	-
Net Appropriation	-	-
Revised Budget		
Requirements	\$50,000,000	-
Receipts	\$50,000,000	-
Net Appropriation	\$0	\$0

General Fund FTE

Base Budget	-	-
Legislative Changes	-	-
Revised Budget	-	_

Summary of General Fund Appropriations Fiscal Year 2021-22 2021 Legislative Session

State	Fiscal Recovery Fund - Capital								-	
Budget Code 19xxx			Base Budget		<u>Le</u>	egislative Change	<u>s</u>		Revised Budget	
Fund				Net			Net			Net
Code	Fund Name	Requirements	Receipts	Appropriation	Requirements	Receipts	Appropriation	Requirements	Receipts	Appropriation
xxxx	State Fiscal Recovery Fund	-	-	-	50,000,000	50,000,000	-	50,000,000	50,000,000	-
Total		-	-	-	\$50,000,000	\$50,000,000	-	\$50,000,000	\$50,000,000	-

State Fiscal Recovery Fund - Capital

Summary of General Fund Appropriations Fiscal Year 2022-23 2021 Legislative Session

State	State Fiscal Recovery Fund - Capital											
Budget Code 19xxx		Base Budget		Legislative Changes			Revised Budget					
Fund				Net			Net			Net		
Code	Fund Name	Requirements	Receipts	Appropriation	Requirements	Receipts	Appropriation	Requirements	Receipts	Appropriation		
xxxx	State Fiscal Recovery Fund	-	-	-	-	-	-	-	-	-		
Total		-	-	-	-	-	-	-	-	-		

State Fiscal Recovery Fund - Capital

Summary of General Fund Total Requirements FTE Fiscal Year 2021-22 2021 Legislative Session

State F	iscal Recovery Fund - Capital				
Budget	Code 19xxx	Base	Legislative	<u>Changes</u>	Revised
Fund Code	Fund Name	Total Requirements	Net Appropriation	Receipts	Total Requirements
XXXX	State Fiscal Recovery Fund	-	-		-
Total F	TE	-	-		

Summary of General Fund Total Requirements FTE Fiscal Year 2022-23 2021 Legislative Session

State F	iscal Recovery Fund - Capital				
Budget	Code 19xxx	Base	Legislative	<u>Changes</u>	Revised
Fund Code	Fund Name	Total Requirements	Net Appropriation	Receipts	Total Requirements
XXXX	State Fiscal Recovery Fund	-	-		-
Total F	TE	-	-		

19xxx-State Fiscal Recovery Fund - Capital

Re	commended Base Budget			FY 2021-22	FY 2022-23
Re	quirements	\$	\$	- \$	
Le	Less: Receipts			- \$	
Ne	t Appropriation	\$	\$	- \$	
FΤ	E			_	
Le	egislative Changes				
St	ate Fiscal Recovery Fund	Requirements	\$	- \$	
	nd Code: xxxx	Less: Receipts	\$	- \$	
		Net Appropriation	\$	- \$	
		FTE		<u> </u>	
1	DPS HVAC for State Facilities		•	00.000.000115	•
•	Fund Code: xxxx	•	\$ ¢	30,000,000NR	
	Appropriates funds for HVAC upgrades for DPS State	Less: Receipts Net Appropriation	\$_ \$	30,000,000NR	\$
	facilities.	FTE Repropriation	Ψ	- -	Ψ
		1 IL		-	
2	DHHS HVAC for State Facilities Fund Code: xxxx	Requirements	\$	20,000,000NR	\$
		Less: Receipts	\$_	20,000,000 NR	\$
	Appropriates funds for HVAC upgrades at Cherry Hospital, Central Regional Hospital, Broughton Hospital, Caswell	Net Appropriation	\$	-	\$
	Developmental Center, Murdoch Developmental Center, J.	FTE		-	
	Iverson Riddle Developmental Center, Black Mountain Neuro-				
	Medical Center, Longleaf Neuro-Medical Center, O'Berry Neuro-Medical Center, R.J. Blackley Treatment Center, Julian				
	F. Keith Treatment Center, and/or Walter B. Jones Treatment				
	Center.				
St	ate Fiscal Recovery Fund Revised Budget	Requirements	\$	50,000,000 \$	
	,	•	\$	50,000,000 \$	
		Net Appropriation	÷	0 \$	
			_	- +	
		FTE		<u>-</u>	
To	tal Legislative Changes				
		Requirements	\$	50,000,000 \$	
		Less: Receipts	\$	50,000,000 \$	
		Net Appropriation	\$	0 \$	
		FTE		-	
		Recurring	\$	- \$	
		Nonrecurring	\$	\$	
		Net Appropriation	\$	- \$	
		FTE		-	
Re	vised Budget				
	vised Requirements		\$	50,000,000 \$	
	vised Receipts		\$	50,000,000 \$	
	vised Net Appropriation		\$	0 \$	
Re	vised FTE			-	

24001-State Capital and Infrastructure Fund

_	announded Base Budget			FY 2021-22		FY 2022-23
Red	commended Base Budget quirements ceipts		\$ \$	15,000,000 15,000,000	\$ \$	15,000,000 15,000,000
Net	Appropriation from (Increase to) Fund Balance		\$		\$_	
FT	:			-		-
Le	gislative Changes					
sc	F Availability					
3	Beginning of Year Transfer	Requirements	\$	-	\$	-
	Budgets receipts for the statutorily required transfer of \$1.3 billion growing at 3.5% per year per G.S. 143C-4-3.1(b)(2), as amended in a special provision.	Less: Receipts Net Change FTE	\$ \$	1,300,000,000 R (1,300,000,000)		1,345,500,000 R (1,345,500,000)
4	State Capital and Infrastructure Fund Infusion	Requirements	\$	-	\$	-
	Provides an additional cash infusion into the State Capital and Infrastructure Fund (SCIF) in each year of the biennium.	Less: Receipts Net Change FTE	\$ \$	2,349,334,999N (2,349,334,999)		1,039,500,000 NR (1,039,500,000)
Del	ot Service					
5	General Debt Service	Requirements	\$	679,250,070R	\$	678,350,492R
	Transfers funds to the Department of State Treasurer to meet	Less: Receipts	\$_		\$	
	the net debt service obligations to the State as required by G.S. 143C-4-3.1(e).	Net Change FTE	\$	679,250,070	\$	678,350,492
6	Falls Lake Recreation Debt	Requirements	\$	29,675,130N	R \$	<u> </u>
	Provides funds to the Office of State Budget and Management	Less: Receipts	\$_	_	\$	
	to pay off the remaining principal balance owed to the federal government for Falls Lake Recreation Area.	Net Change FTE	\$	29,675,130 -	\$	-
7	Connect NC Debt	Requirements	\$	200,000,000 N	R \$	58,000,000NR
	Provides funds for Connect NC bond projects in lieu of issuing debt.	Less: Receipts Net Change FTE	\$_ \$	200,000,000	\$ \$	
8	Connect NC Debt Service	Requirements	\$	(17,666,667) N	R \$	(40,508,333)NR
	Adjusts debt service to reflect use of funds for Connect NC	Less: Receipts	\$	-	\$	
	bond projects in lieu of issuing debt.	Net Change FTE	\$	(17,666,667)	\$	(40,508,333)
Rej	pairs and Renovations					
9	Repairs and Renovations - State Agencies	Requirements	\$	200,000,000N		
	Provides funding for repairs and renovations of State-owned facilities of State agencies, excluding UNC.	Less: Receipts Net Change	\$ \$	- 200,000,000	\$ \$	
	identified of Glade agonolog, oxerating Gree.	FTE	Ψ	200,000,000	φ	200,000,000
10	Repairs and Renovations - UNC	Requirements	\$	250,000,000N	R \$	250,000,000NR
	Provides funding for repairs and renovations of State-owned	Less: Receipts	\$_	_	\$	
	university facilities.	Net Change FTE	\$	250,000,000	\$	250,000,000
Sta	te Capital Improvements					
11	OSBM - Flexibility Funds	Requirements	\$	-	\$	
	Provides funding that OSBM may allocate to supplement funds allocated to other State agency projects up to 10% of the authorized amount for those projects.	Less: Receipts Net Change FTE	\$ \$	- - -	\$	

Co	nference Report on the Base, Capital and Expansion Budget			FY 2021-22	<u>FY</u>	<u>′ 2022-23</u>
12	Personnel Increase Provides funding for increases in staff capacity to complete construction projects. The following agencies are authorized to increase staffing: Office of State Budget and Management (4 positions), State Property Office (2 engineer technician positions), UNC System Office (2 positions), Community College System (2 positions), State Construction Office (\$1,000,000).	Requirements Less: Receipts Net Change FTE	\$ \$_ \$	2,000,000R - 2,000,000	\$ \$ \$	2,000,000R - 2,000,000
13	AOC - Lexan Windows at NC Supreme Court/Court of Appeals Provides funding for the installation of Lexan safety windows at the NC Supreme Court/Court of Appeals.	Requirements Less: Receipts Net Change FTE	\$ \$_ \$	135,000NR - 135,000	\$ _ \$	- - - -
14	DACS - Eaddy Building Renovation and Addition Provides funding to renovate and add workspace to the Eaddy Building.	Requirements Less: Receipts Net Change FTE	\$ \$_ \$	1,632,000NR - 1,632,000	\$ \$	- - - -
15	DACS - Mountain Island Improvements Provides funding for various capital improvements at Mountain Island State Forest.	Requirements Less: Receipts Net Change FTE	\$ \$_ \$	1,500,000NR - 1,500,000	\$ \$_ \$	- - - -
16	DACS - NCFS County Offices Provides funding to construct county forest service headquarters. Locations to be selected by the agency.	Requirements Less: Receipts Net Change FTE	\$ \$ \$	4,000,000NR - 4,000,000	\$ _ \$	- - - -
17	DACS - NCFS Region 1 Headquarters Provides funding to construct a new Region 1 headquarters for the North Carolina Forest Service in Duplin County.	Requirements Less: Receipts Net Change FTE	\$ \$_ \$	4,000,000NR - 4,000,000	\$ _ \$	- - - -
18	DACS - Tidewater Research Station Swine Building Provides funding to construct a new hog research facility at the Tidewater Research Station.	Requirements Less: Receipts Net Change FTE	\$ \$_ \$	3,518,000NR - 3,518,000	\$ \$	- - - -
19	DACS - Troxler Agricultural Sciences Center Chiller Provides funding for a required chiller at the new Steve Troxler Agricultural Sciences Center.	Requirements Less: Receipts Net Change FTE	\$ \$_ \$	2,400,000NR - 2,400,000	\$ 	- - - -
20	DEQ - Reedy Creek Laboratory Replacement Provides funding to construct a new environmental research facility, storage buildings, and a workshop. The total amount authorized for the project is \$55 million.	Requirements Less: Receipts Net Change FTE	\$ \$_ \$	5,500,000NR - 5,500,000	\$ \$ \$	13,750,000NR - 13,750,000
21	DHHS - New Broughton Hospital Maintenance Facility Provides funding to construct a new maintenance facility at New Broughton Hospital.	Requirements Less: Receipts Net Change FTE	\$ \$_ \$	1,600,000NR - 1,600,000	\$ \$	- - - -
22	DEQ- Stream Debris Removal Provides funding for comprehensive river basin cleanup.	Requirements Less: Receipts Net Change FTE	\$ \$_ \$	96,142,500NR - 96,142,500	\$ \$ \$	- - - -
23	DNCR - Art Museum Amphitheater Restoration Provides funding to repair and update life and safety accessibility structures at the NC Museum of Art Amphitheater.	Requirements Less: Receipts Net Change FTE	\$ \$_ \$	4,000,000NR - 4,000,000	\$ _ \$	- - - -

Со	nference Report on the Base, Capital and Expansion Budget			FY 2021-22	FY	2022-23
24	DNCR - Art Museum Community Arts and Education Center	Requirements Less: Receipts	\$ \$	3,000,000NR	\$ \$	-
	Provides funding for renovation of a storage facility into a family art center.	Net Change FTE	\$	3,000,000	\$	- -
25	DNCR - Art Museum Community Venue and Park Entrance	Requirements Less: Receipts	\$ \$_	5,000,000NR	\$	- -
	Provides funding for The Porch, a family friendly community venue and new park entrance.	Net Change FTE	\$	5,000,000	\$	-
26	DNCR - Art Museum Conservation Science Laboratory	Requirements	\$ \$	6,500,000NR	\$ \$	-
	Provides funding for a new state-of-the-art conservation laboratory. State funding of \$6.5M will allow the museum to solicit \$6.5M in matching funds from donations.	Less: Receipts Net Change FTE	\$_ \$	6,500,000	\$	
27	DNCR - Art Museum Light Control	Requirements	\$	1,000,000NR	\$	-
	Provides funding to replace light control mechanisms at the NC Museum of Art.	Less: Receipts Net Change FTE	\$_ \$	1,000,000	\$ \$	<u>-</u> - -
28	DNCR - Fort Fisher Aquarium Expansion	Requirements	\$	5,000,000NR	\$	5,000,000NR
	Provides funding for the renovation and expansion of the	Less: Receipts	\$_	<u> </u>	\$	
	aquarium at Fort Fisher.	Net Change FTE	\$	5,000,000	\$	5,000,000
29	DNCR - Fort Fisher Historical Visitor Center	Requirements	\$	5,000,000NR		5,000,000NR
	Provides additional funding for a new Visitor Center at the Fort Fisher Historical Site. The total amount of net appropriations over time for the Visitor Center is \$22.9 million, including \$12.9 million in prior fiscal years.	Less: Receipts Net Change FTE	\$_ \$	5,000,000	\$ \$	5,000,000
30	DNCR - Graveyard of the Atlantic	Requirements	\$	4,200,000NR	\$	-
	Provides funding for the construction of new exhibit space at	Less: Receipts	\$ _	<u>-</u>	\$	<u>-</u>
	the Graveyard of the Atlantic Museum in Dare County.	Net Change FTE	\$	4,200,000 -	\$	-
31	DNCR - Museum of History Renovation and Expansion	Requirements	\$	8,000,000NR		15,000,000NR
	Provides funding to renovate and expand the NC Museum of History. The total amount authorized for the project is \$60 million.	Less: Receipts Net Change FTE	\$_ \$	8,000,000	\$ \$	15,000,000
32	DNCR - NC Museum of Natural Sciences Dueling Dinosaurs Lab	Requirements Less: Receipts	\$ \$	2,500,000NR -	\$ \$	- -
	Provides funding for the renovation of existing space to accommodate the new Dueling Dinosaurs Lab at the NC Museum of Natural Sciences.	Net Change FTE	\$	2,500,000	\$	-
33	DNCR - Pisgah View State Park	Requirements	\$	9,000,000NR		3,200,000NR
	Provides funding to complete the purchase of Pisgah View Ranch to create Pisgah View State Park. Additional funds are provided in the second year for repairs and renovations at the property.	Less: Receipts Net Change FTE	\$_ \$	9,000,000	\$ \$	3,200,000
24	DNCR - Thomas Day House	Paguiromento	¢	800 000NB	¢	
34	Provides funding to develop a new Thomas Day House	Requirements Less: Receipts	\$ \$	800,000NR -	\$	- -
	historic site.	Net Change FTE	\$	800,000	\$	- -
35	DNCR - Transportation Museum Power House	Requirements	\$	4,000,000NR	\$	-
	Provides funding for the renovation of the Power House at the Transportation Museum.	Less: Receipts	\$ _	4 000 000	\$	<u> </u>
	mansportation museum.	Net Change FTE	\$	4,000,000	\$	-

Co	nference Report on the Base, Capital and Expansion Budget			FY 2021-22	FY	2022-23
36	DNCR - Transportation Museum Train Shed Provides funding for the renovation of the historic car shed and cars.	Requirements Less: Receipts Net Change FTE	\$ \$_ \$	6,000,000NR - 6,000,000	\$ \$	- - - -
37	DNCR - Zoo Asia/Australia Exhibits Provides funding to supplement prior appropriations for a new Asia continent exhibit and Australia continent exhibit at the NC Zoo.	Requirements Less: Receipts Net Change FTE	\$ \$_ \$	41,233,563NR - 41,233,563	\$ \$	33,766,437NR - 33,766,437
38	DNCR - Zoo Parking/Trams Provides funding to increase parking capacity, replace existing trams, and construct a new tramway.	Requirements Less: Receipts Net Change FTE	\$ \$_ \$	5,000,000NR - 5,000,000	\$ \$	- - - -
39	DOA - Chiller Plant Provides funding to upgrade and renovate the chiller and steam plants that service the Raleigh government complex.	Requirements Less: Receipts Net Change FTE	\$ \$_ \$	10,286,748NR - 10,286,748	\$ \$	11,588,252NR - 11,588,252
40	DOA - Dix Relocation Provides funding to construct a new administrative facility for the Department of Health and Human Services employees currently located at the Dorothea Dix location. The total amount authorized for this project, including the \$15 Million appropriated in S.L. 2020-88, is \$244 Million.	Requirements Less: Receipts Net Change FTE	\$ \$_ \$	50,000,000NR - 50,000,000	\$ \$ \$	60,500,000NR - 60,500,000
41	DOA - Dix Relocation Utilities/Textbook Warehouse Provides funding to sever and restore all utilities to the NC Motor Fleet Management facility due to the needed demolition of the Textbook Warehouse at Reedy Creek Road.	Requirements Less: Receipts Net Change FTE	\$ \$_ \$	13,700,000NR - 13,700,000	\$ \$ *	- - - -
42	DOA - Dix Relocation Utility Infrastructure Support Provides funding for utility infrastructure support of Phase 1 of the Dix campus relocation project.	Requirements Less: Receipts Net Change FTE	\$ \$_ \$	5,000,000NR - 5,000,000 -	\$ \$ *	- - - -
43	DOA - Whiteville Drivers License Office/Troop B District V Provides funding for capital improvements to the Whiteville Drivers License Office/NCSHP Troop B, District V headquarters.	Requirements Less: Receipts Net Change FTE	\$ \$_ \$	1,200,000NR - 1,200,000 -	\$ \$	- - - -
44	DOI - OSFM Land Development & Training Center Provides funding to the Department of Insurance for the Office of State Fire Marshal land development and construction of a new training center.	Requirements Less: Receipts Net Change FTE	\$ \$_ \$	3,500,000NR - 3,500,000 -	\$ \$	- - - -
45	DPI - Center for Advancement of Teaching Provides funding for the renovation and expansion of the Professional Development Center at the North Carolina Center for the Advancement of Teaching in Cullowhee.	Requirements Less: Receipts Net Change FTE	\$ \$_ \$	19,482,815NR - 19,482,815 -	\$ \$	3,934,137NR - 3,934,137 -
46	DPS - National Guard Burke County Regional Readiness Center Provides funding for equipment and paving at the Burke County Regional Readiness Center.	Requirements Less: Receipts Net Change FTE	\$ \$_ \$	150,000NR - 150,000	\$ \$	3,100,000NR - 3,100,000
47	DPS - National Guard Edgecombe County Provides funding for site planning, demolition, and preparation at the Fountain Correctional facility in Edgecombe County.	Requirements Less: Receipts Net Change FTE	\$ \$_ \$	500,000NR - 500,000 -	\$ \$	9,000,000NR - 9,000,000

- - - - - -
- - - -
<u>-</u>
-
-
-
-
<u>-</u>
-
_
-
- -
-
-
- -
408,190NR
-
408,190 -
922,967NR
-
922,967
_
_
-
-
<u>-</u>
-
000,000NR
· -
000,000
-
-
- -
,,,,,,,,,,,,,,,,,,,,,,,,,,,,,,,,,,,,,,,

Со	nference Report on the Base, Capital and Expansion Budget			FY 2021-22	FY 2	2022-23
60	NCGA - UNC System Office Relocation Provides funding for the full planning and design for the location of the UNC System Office in the downtown government complex. The total amount authorized for the	Requirements Less: Receipts Net Change	\$ \$_ \$	- - -	\$ \$	11,391,316NR - 11,391,316
61	project is \$100 million. UNC - ASU Innovation District Project	Requirements	\$	54,000,000NR	\$	-
	Provides funding for the Innovation District Project.	Less: Receipts Net Change FTE	\$_ \$	54,000,000	\$ \$	
62	UNC - ASU Peacock Hall	Requirements	\$	12,500,000NR		12,500,000NR
	Provides funding for the Walker College of Business renovations. The total amount authorized for the project is \$25 million.	Less: Receipts Net Change FTE	\$_ \$	12,500,000	\$ \$	12,500,000
63	UNC - CH Business School	Requirements	\$	10,000,000NR	\$	18,750,000NR
	Provides funding to match \$75 million in receipts to construct a new facility. The General Assembly appropriated \$7 million for planning purposes in S.L. 2020- 81. The total amount authorized for the project including the match is \$150 million.	Less: Receipts Net Change FTE	\$_ \$	10,000,000	\$ \$	18,750,000 -
64	UNC - CH Nursing School	Requirements	\$	21,250,000NR	\$	25,500,000NR
	Provides funding for the renovation of Carrington Hall Nursing School. The General Assembly appropriated \$2.5 million for planning purposes in S.L. 2020-81. The total amount authorized for the project including the match is \$60 million.	Less: Receipts Net Change FTE	\$_ \$	21,250,000	\$ \$	25,500,000 -
65	UNC - ECSU Flight School	Requirements	\$	4,000,000NR	\$	10,000,000NR
	Provides funding for the construction of a new aviation	Less: Receipts	\$_	<u>-</u>	\$	<u>-</u>
	instruction building at Elizabeth City State University. The total amount authorized for the project is \$34 million.	Net Change FTE	\$	4,000,000	\$	10,000,000
66	UNC - ECSU New Dining Facility	Requirements	\$	7,500,000NR	\$	-
	Provides funding for the construction of a new dining facility.	Less: Receipts Net Change FTE	\$_ \$	7,500,000	\$ \$	<u>-</u> - -
67	UNC - ECSU New Residence Hall	Requirements	\$	10,000,000NR	\$	30,000,000NR
	Provides funding for the construction of a new residence hall.	Less: Receipts Net Change FTE	\$_ \$	10,000,000	\$ \$	30,000,000
68	UNC - ECSU Sky Bridge	Requirements	\$	2,500,000NR	\$	-
	Provides funding for the construction of a sky bridge for student safety.	Less: Receipts Net Change FTE	\$_ \$	2,500,000	\$ \$	<u>-</u> - -
69	UNC - ECU Brody School of Medicine	Requirements	\$	21,500,000NR	\$	53,750,000NR
	Provides funding for the construction of a new Brody School of Medicine. The total amount authorized for the project is \$215 million.	Less: Receipts Net Change FTE	\$_ \$	21,500,000	\$ \$	53,750,000
70	UNC - Engineering NC's Future	Requirements	\$	45,000,000NR	\$	45,000,000NR
	Provides funding for the expansion of the engineering programs at NC State, UNC Charlotte, and NC A&T. The total amount authorized for the project is \$90 million.	Less: Receipts Net Change FTE	\$_ \$	45,000,000	\$ \$	45,000,000 -
71	UNC - FSU College of Education	Requirements	\$	6,300,000NR	\$	13,750,000NR
	Provides funding for the college of education. The total amount authorized for the project is \$63 million.	Less: Receipts Net Change	\$_ \$	6,300,000	\$ \$	13,750,000

FTE

Co	nference Report on the Base, Capital and Expansion Budget	:		FY 2021-22	FY	2022-23
72	UNC - FSU New Residence Hall	Requirements	\$	4,000,000NR	\$	10,000,000NR
	Provides funding for the construction of a new residence hall. The total amount authorized for the project is \$40 million.	Less: Receipts Net Change FTE	\$ \$	4,000,000	\$ \$	10,000,000
73	UNC - FSU Parking Deck Provides funding for a new parking deck.	Requirements Less: Receipts Net Change	\$ \$_ \$	10,000,000 NR - 10,000,000	\$ \$ \$	- - -
74	UNC - NCCU Lab Equipment Provides funding for the acquisition of new science lab equipment.	Requirements Less: Receipts Net Change FTE	\$ \$_ \$		\$ \$ \$	- - - -
75	UNC - NCSSM Morganton Wellness Center / R&R Provides funding for the NC School of Science and Math in Morganton for the construction of a wellness center and repairs and renovations to other campus facilities.	Requirements Less: Receipts Net Change FTE	\$ \$ \$		\$ \$ \$	- - - -
76	UNC - NCSU Apiculture Facility Provides funding to construct a new apicultural research facility.	Requirements Less: Receipts Net Change FTE	\$ \$_ \$	4,000,000NR - 4,000,000	\$ \$	- - -
77	UNC - NCSU Esports Facility Provides funding for the construction of a Esports facility.	Requirements Less: Receipts Net Change FTE	\$ \$_ \$		\$ \$	6,000,000NR - 6,000,000
78	UNC - NCSU Esports Truck Provides funding for a new Esports mobile arena truck.	Requirements Less: Receipts Net Change FTE	\$ \$_ \$		\$ \$	- - - -
79	UNC - NCSU STEM Building Provides funding to match \$80 million in receipts to construct a new facility. The General Assembly appropriated \$7 million for planning purposes in S.L. 2020- 81. The total amount authorized for the project including the match is \$160 million.	Requirements Less: Receipts Net Change FTE	\$ \$_ \$	18,250,000NR - 18,250,000	\$ \$ \$	36,500,000NR - 36,500,000
80	UNC - UNC System Office Lease Provides funding to the UNC Board of Governors for the UNC System Office to enter into a lease agreement for staff and operation relocation to the City of Raleigh.	Requirements Less: Receipts Net Change FTE	\$ \$	<u>-</u>	\$ \$ \$	3,750,000NR - 3,750,000
81	UNC - UNCP Health Sciences Center Provides funding for the construction of a health science center. The total amount authorized for the project is \$91 million.	Requirements Less: Receipts Net Change FTE	\$ \$_ \$	9,100,000NR - 9,100,000	\$ \$ \$	22,750,000NR - 22,750,000
82	UNC - WCU Moore Building Provides funding for the upper campus infrastructure of the Moore building at Western Carolina.	Requirements Less: Receipts Net Change FTE	\$ \$_ \$	9,200,000NR - 9,200,000	\$ \$ \$	- - - -
83	UNC - WSSU K.R. Williams Auditorium Provides funding for renovations of K.R. Williams Auditorium at Winston-Salem State University. The total amount authorized for the project is \$57 million.	Requirements Less: Receipts Net Change FTE	\$ \$_ \$	5,700,000NR - 5,700,000	\$ \$	14,250,000NR - 14,250,000

Co	nference Report on the Base, Capital and Expansion Budget		ļ	FY 2021-22	<u>FY</u>	<u>′ 2022-23</u>
84	DEQ - Water Resources Development Projects Transfers funds to match federal funds for Water Resources Development Projects. The projects include navigation, water	Requirements Less: Receipts Net Change	\$ \$	44,469,664NR - 44,469,664	\$ \$_ \$	35,231,560NR - 35,231,560
0.5	management, flood mitigation, and beach renourishment.	FTE		-		-
85	DNCR - Land and Water Trust	Requirements	\$	37,500,000NR		37,500,000NR
	Transfers funds to the Land and Water Trust Fund.	Less: Receipts Net Change FTE	\$ \$	37,500,000	\$ \$	37,500,000
86	DNCR - PARTF Transfers funds to the Parks and Recreation Trust Fund.	Requirements Less: Receipts	\$ \$	37,500,000NR	\$ \$	37,500,000NR
	Transiers failed to the Failes and recreation frast Faile.	Net Change FTE	\$	37,500,000	\$	37,500,000
87	DOT - Transportation Capital	Requirements	\$	3,601,344NR	\$	6,865,784NR
	Transfers funds to the Highway Fund for capital	Less: Receipts	\$	<u>-</u>	\$	<u>-</u>
	improvements. The projects are listed in a provision within the Transportation section.	Net Change FTE	\$	3,601,344	\$	6,865,784 -
Air	ports					
88	Albert J. Ellis Airport	Requirements	\$	29,000,000NR	\$	-
	Provides funding to the Department of Transportation for	Less: Receipts	\$	-	<u></u> *_	<u>-</u>
	capital improvements at Albert J. Ellis Airport.	Net Change FTE	\$	29,000,000	\$	-
89	Burlington Airport	Requirements	\$	1,000,000NR	\$	-
	Provides funding to the Department of Transportation for	Less: Receipts	\$		\$	_
	capital improvements at Burlington Airport.	Net Change FTE	\$	1,000,000	\$	-
90	Cape Fear Regional Jetport	Requirements	\$	3,500,000NR	\$	-
	Provides funding to the Department of Transportation for	Less: Receipts	\$	<u>-</u>	\$	<u>-</u>
	capital improvements at Cape Fear Regional Jetport.	Net Change FTE	\$	3,500,000	\$	-
91	Columbus County Municipal Airport	Requirements	\$	7,000,000NR	\$	-
	Provides funding to the Department of Transportation for	Less: Receipts	\$	<u>-</u>	\$	<u>-</u>
	capital improvements at Columbus County Municipal Airport.	Net Change FTE	\$	7,000,000	\$	- -
92	Gastonia Airport	Requirements	\$	250,000NR	\$	-
	Provides funding to the Department of Transportation for	Less: Receipts	\$	<u>-</u>	\$	
	capital improvements at Gastonia Airport.	Net Change FTE	\$	250,000	\$	-
93	Harnett Regional Jetport	Requirements	\$	6,000,000NR	\$	-
	Provides funding to the Department of Transportation for	Less: Receipts	\$	<u>-</u>	\$	<u> </u>
	capital improvements at Harnett Regional Jetport.	Net Change FTE	\$	6,000,000	\$	-
94	Johnston County Airport	Requirements	\$	7,500,000NR	\$	-
	Provides funding to the Department of Transportation for	Less: Receipts	\$	<u>-</u>	\$	<u>-</u>
	capital improvements at Johnston County Airport.	Net Change FTE	\$	7,500,000 -	\$	-
95	Lincolnton Airport	Requirements	\$	500,000NR	\$	-
	Provides funding to the Department of Transportation for	Less: Receipts	\$	<u> </u>	\$_	<u>-</u>
	capital improvements at Lincolnton Airport.	Net Change	\$	500,000	\$	-
		FTE		-		-

Conference Report on the Base, Capital and Expansion Budge	t	FY 2021-22	FY 2022-23
96 Mid-Carolina Regional Airport Provides funding to the Department of Transportation for capital improvements at Mid-Carolina Regional Airport.	Requirements Less: Receipts Net Change FTE	\$ 5,000,000 NF \$ - \$ 5,000,000	\$ \$ - \$ <u>-</u> \$ -
97 Mt. Airy/Surry County Airport Provides funding to the Department of Transportation for capital improvements at Mount Airy/Surry County airport.	Requirements Less: Receipts Net Change FTE	\$ 2,900,000 NF \$	\$ \$ - \$ <u>-</u> \$ -
98 Person County Airport Provides funding to the Department of Transportation for capital improvements at Person County Airport.	Requirements Less: Receipts Net Change FTE	\$ 12,000,000 NF \$ \$ 12,000,000	\$ \$ - \$ <u>-</u> \$ -
99 Piedmont Triad International Airport Provides funding to the Department of Transportation for capital improvements at Piedmont Triad International Airport.	Requirements Less: Receipts Net Change FTE	\$ 10,000,000 NF \$ - \$ 10,000,000	\$ \$ - \$ <u>-</u> \$ -
100 Pitt County Airport Provides funding to the Department of Transportation for capital improvements at Pitt County Airport.	Requirements Less: Receipts Net Change FTE	\$ 2,061,494NF \$ - \$ 2,061,494	\$ \$ - \$ <u>-</u> \$ -
101 Raleigh Executive Jetport at Sanford-Lee County Provides funding to the Department of Transportation for capital improvements at Raleigh Executive Jetport at Sanford-Lee County.	Requirements Less: Receipts Net Change FTE	\$ 9,000,000 NF \$ - \$ 9,000,000	\$ \$ - \$ <u>-</u> \$ -
102 Rockingham County - Shiloh Airport Provides funding to the Department of Transportation for capital improvements at Rockingham County-Shiloh Airport.	Requirements Less: Receipts Net Change FTE	\$ 7,000,000 NF \$ - \$ 7,000,000	\$ \$ - \$ <u>-</u> \$ -
103 Smith Reynolds Airport Provides funding to the Department of Transportation for capital improvements at Smith Reynolds Airport.	Requirements Less: Receipts Net Change FTE	\$ 11,500,000 NF \$ - \$ 11,500,000	\$ 11,500,000NR \$
104 Statesville Regional Airport Provides funding to the Department of Transportation for capital improvements at Statesville Regional Airport.	Requirements Less: Receipts Net Change FTE	\$ 500,000 NF \$ - \$ 500,000	\$ \$ - \$ <u>-</u> \$ -
105 Tri-County Airport Provides funding to the Department of Transportation for capital improvements at Tri-County Airport.	Requirements Less: Receipts Net Change FTE	\$ 400,000 NF \$ - \$ 400,000	\$ \$ - \$ <u>-</u> \$ -
Community Colleges 106 Community Colleges Provides funding for new construction and repairs and renovations of community college facilities.	Requirements Less: Receipts Net Change FTE	\$ 100,000,000 NF \$ - \$ 100,000,000	\$ 100,000,000NR \$ - \$ 100,000,000
107 AB Tech - Pratt Whitney Provides a grant to AB Tech for the completion of a workforce training building.	Requirements Less: Receipts Net Change FTE	\$ 5,000,000 NF \$ - \$ 5,000,000	\$ \$ - \$ <u>-</u> \$ -

Conference Report on the Base, Capital and Expansion Budget		FY 2021-22 FY 2022-23
108 Alamance Community College Lab Equipment Provides a grant to Alamance Community College for new lab equipment.	Requirements Less: Receipts Net Change FTE	\$ 3,651,550NR \$ - \$ - \$ 3,651,550 \$ -
109 Beaufort County Community College Satellite Campus Provides a grant to Beaufort County Community College to establish a satellite campus in Aurora.	Requirements Less: Receipts Net Change FTE	\$ 1,250,000 NR \$ 1,250,000 NF \$ - \$ \$ 1,250,000 \$ 1,250,000
110 Brunswick Community College Provides a grant to Brunswick Community College for capital improvements.	Requirements Less: Receipts Net Change FTE	\$ 15,000,000NR \$ - \$ - \$ 15,000,000 \$ -
111 Caldwell Community College Equipment Provides a grant to Caldwell Community College for equipment.	Requirements Less: Receipts Net Change FTE	\$ 1,632,725 NR \$ - \$ - \$ - \$ 1,632,725 \$ -
112 Caldwell Community College Health Science Building Provides a grant to Caldwell Community College for a new Health Science building.	Requirements Less: Receipts Net Change FTE	\$ 11,500,000 NR \$ 11,500,000 NF \$ - \$ - \$ - \$ - \$ - \$ - \$ - \$ - \$ - \$
113 Caldwell Community College Occupational Training Facility Provides a grant to Caldwell Community College for the construction of a new occupational training facility.	Requirements Less: Receipts Net Change FTE	\$ 5,000,000NR \$ - \$ - \$ - \$ 5,000,000 \$ -
114 Carteret Community College Culinary Program Provides a grant to Carteret Community College for the culinary program.	Requirements Less: Receipts Net Change FTE	\$ 1,000,000NR \$ - \$ - \$ - \$ 1,000,000 \$ -
115 Carteret Community College Training Tower Provides a grant to Carteret Community College for a new training tower.	Requirements Less: Receipts Net Change FTE	\$ 900,000NR \$ - \$ - \$ - \$ 900,000 \$ -
116 Catawba Valley Community College Regional Building Provides a grant to Catawba Valley Community College for the construction of a new regional advising center and flexible use space for educational training.	Requirements Less: Receipts Net Change FTE	\$ 7,500,000 NR \$ 7,500,000 NF \$ - \$ - \$ \$ 7,500,000 \$ 7,500,000
117 Cleveland Community College Law Enforcement Training Center Provides a grant to Cleveland Community College for a new Law Enforcement Training Center.	Requirements Less: Receipts Net Change FTE	\$ 450,000NR \$ - \$ - \$ - \$ 450,000 \$ -
118 Cleveland Community College R&R Provides a grant to Cleveland Community College for repairs and renovation of the old prison site and new equipment.	Requirements Less: Receipts Net Change FTE	\$ 1,500,000 NR \$ - \$ - \$ - \$ 1,500,000 \$ -
119 Davidson-Davie Community College Regional Crisis Center Provides a grant to Davidson-Davie Community College for the construction of a regional crisis center.	Requirements Less: Receipts Net Change FTE	\$ 2,000,000NR \$ - \$ - \$ - \$ 2,000,000 \$ -

Conference Report on the Base, Capital and Expansion Budget		FY 2021-22	FY 2022-23
120 Davidson-Davie Community College Training Center Provides a grant to Davidson-Davie Community College for a new training center.	Requirements Less: Receipts Net Change	<u> </u>	\$ - \$ <u>-</u> \$ -
121 Edgecombe Community College Training Center Provides a grant to Edgecombe Community College for a new training center.	Requirements Less: Receipts Net Change FTE	\$ <u>-</u>	\$ - \$ - \$ -
122 Fayetteville Tech Community College Regional Fire Training Center Provides a grant to Fayetteville Tech Community College for a new regional fire training center.		10,000,000 NR - 10,000,000	\$ 10,000,000NR \$ - \$ 10,000,000
123 Fayetteville Technical Community College Nursing Building Provides a grant to Fayetteville Technical Community College to renovate and convert an existing facility into a nursing school.		4,000,000NR 4,000,000	\$ - \$ - \$ -
124 Fayetteville Technical Community College Regional Truck Driver Training Center Provides a grant to Fayetteville Technical Community College for a regional truck driver training center.		10,000,000NR - 10,000,000	\$ - \$ - \$ -
125 Gaston College Cybersecurity Provides a grant to Gaston College for a new cybersecurity facility.	Requirements Less: Receipts Net Change FTE	<u> </u>	\$ - \$ - \$ -
126 Gaston College PPE Provides a grant to Gaston College to support the PPE-NC extrusion project to include a fiber innovation center.	Requirements Less: Receipts Net Change FTE		\$ - \$ - \$ -
 127 Guilford Technical Community College Aviation Training Center Provides a grant to Guilford Technical Community College for an aviation training center. 	Requirements Less: Receipts Net Change FTE	\$ <u>-</u>	\$ 13,000,000NR \$ - \$ 13,000,000
128 Guilford Technical Community College R&R Provides a grant to Guilford Technical Community College for repairs and renovations.	Requirements Less: Receipts Net Change FTE	<u> </u>	\$ - \$ - \$ -
129 Halifax Community College Manufacturing Center Provides a grant to Halifax Community College for a new manufacturing training center.	Requirements Less: Receipts Net Change FTE		\$ - \$ - \$ -
130 Halifax Community College R&R Provides a grant to Halifax Community College for repairs and renovations.	Less: Receipts	5,441,624NR 55 5,441,624	\$ - \$ - \$ -
131 James Sprunt Community College Provides a grant to James Sprunt Community College for capital improvements.	Requirements Less: Receipts Net Change FTE		\$

Conference Report on the Base, Capital and Expansion Budget	:	FY 2021-22 FY 2022-23
132 Johnston Community College Capital Improvements Provides a grant to Johnston Community College for capital improvements.	Requirements Less: Receipts Net Change FTE	\$ 5,000,000 NR \$ - \$ - \$ - \$ 5,000,000 \$ -
133 Lenoir Community College Hangar Provides a grant to Lenoir Community College to construct a new hangar.	Requirements Less: Receipts Net Change FTE	\$ 12,500,000 NR \$ 12,500,000 NR \$
134 Mayland Community College Foundation Provides a grant to Mayland Community College of Avery County for improvements to Three Peaks Enrichment Center.	Requirements Less: Receipts Net Change FTE	\$ 4,000,000 NR \$ - \$ - \$ - \$ 4,000,000 \$ -
135 McDowell Technical Community College Public Safety Training Provides a grant to McDowell Technical Community College for public safety training upgrades.	Requirements Less: Receipts Net Change FTE	\$ 1,000,000 NR \$ - \$ - \$ 1,000,000 \$ -
136 Richmond Community College Automotive Program Provides a grant to Richmond Community College for the automotive program.	Requirements Less: Receipts Net Change FTE	\$ 1,500,000 NR \$ - \$ - \$ 1,500,000 \$ -
137 Richmond Community College Truck Driver Training Project Provides a grant to Richmond Community College for the construction of a truck driver training course.	Requirements Less: Receipts Net Change FTE	\$ 1,500,000 NR \$ - \$ - \$ - \$ 1,500,000 \$ -
138 Robeson Community College Generator Provides a grant to Robeson Community College to purchase a new generator.	Requirements Less: Receipts Net Change FTE	\$ 1,406,250 NR \$ - \$ - \$ - \$ 1,406,250 \$ -
139 Robeson Community College Workforce Development Building Provides a grant to Robeson Community College for a new workforce development building.	Requirements Less: Receipts Net Change FTE	\$ 9,500,000NR \$ 9,500,000NR \$ - \$ - \$ \$ 9,500,000 \$ 9,500,000
140 Rockingham Community College Driving Pad Provides a grant to Rockingham Community College for a emergency situation driving course.	Requirements Less: Receipts Net Change FTE	\$ 2,000,000NR \$ - \$ - \$ 2,000,000 \$ -
141 Sampson Community College Truck Driver Training Project Provides a grant to Sampson Community College for the construction of a truck driver training course.	Requirements Less: Receipts Net Change FTE	\$ 1,500,000 NR \$ - \$ - \$ 1,500,000 \$ -
142 South Piedmont Community College Aseptic Training Facility Provides a grant to South Piedmont Community College for the construction of a new aseptic training facility and facility upfit.	Requirements Less: Receipts Net Change FTE	\$ 15,000,000 NR \$ - \$ - \$ - \$ 15,000,000 \$ -
143 Southeastern Community College STEM Building Provides a grant to Southeastern Community College for a new STEM building.	Requirements Less: Receipts Net Change FTE	\$ 14,000,000NR \$ - \$ - \$ - \$ 14,000,000 \$ -

Conference Report on the Base, Capital and Expansion Budget		<u> </u>	Y 2021-22	FY	<u>2022-23</u>
144 Southwestern Community College Fire/Rescue Training Facility	Requirements Less: Receipts	\$ \$	500,000NR -	\$ \$	- -
Provides a grant to Southwestern Community College for a new fire/rescue training facility.	Net Change FTE	\$	500,000	\$	- -
145 Southwestern Community College	Requirements	\$	1,100,000NR	\$	-
Provides a grant to Southwestern Community College for the	Less: Receipts	\$	<u>-</u>	\$	<u>-</u>
expansion of the Macon County Campus facility and the addition of a new science classroom	Net Change FTE	\$	1,100,000	\$	-
146 Tri-County Community College Cultural and Historical Engagement Center	Requirements Less: Receipts	\$ \$	4,750,000NR	\$ \$	5,000,000NR
Provides a grant to Tri-County Community College for a new cultural and historical engagement center.	Net Change FTE	\$	4,750,000	\$	5,000,000
147 Tri-County Community College Dental Assisting Equipment	Requirements Less: Receipts	\$ \$	450,000NR	\$ \$	-
Provides a grant to Tri-County Community College for equipment for the dental assisting program.	Net Change FTE	\$	450,000	\$	-
148 Tri-County Community College Public Safety	Requirements	\$	575,000NR	\$	-
Administration Equipment	Less: Receipts	\$	<u>-</u>	\$ <u></u>	
Provides a grant to Tri-County Community College for equipment for the public safety administration training	Net Change	\$	575,000	\$	-
program.	FTE		-		-
149 Tri-County Community College Truck Driver Training	Requirements	\$	700,000NR		-
Equipment Provides a grant to Tri-County Community College for	Less: Receipts	<u>*</u> _	700,000	<u>\$</u> _	<u>-</u>
equipment for the truck driver training program.	Net Change FTE	\$	700,000	\$	-
150 Tri-County Community College Workforce Education Center	Requirements Less: Receipts	\$ \$	8,700,000NR -	\$ \$	-
150 Tri-County Community College Workforce Education Center Provides a grant to Tri-County Community College for a new workforce solutions education center.	•		8,700,000NR - 8,700,000 -	\$ \$	- - - -
Center Provides a grant to Tri-County Community College for a new	Less: Receipts Net Change	\$	<u> </u>	\$ \$	7,500,000NR
Center Provides a grant to Tri-County Community College for a new workforce solutions education center. 151 Western Piedmont Community College Regional	Less: Receipts Net Change FTE Requirements	\$ \$	8,700,000	\$ \$	7,500,000NR - 7,500,000
Provides a grant to Tri-County Community College for a new workforce solutions education center. 151 Western Piedmont Community College Regional Emergency Services Training Center Provides a grant to Western Piedmont Community College to construct a state-of-the-art fire emergency services training	Less: Receipts Net Change FTE Requirements Less: Receipts Net Change	\$ \$ \$ \$	8,700,000 - 7,500,000NR	\$ \$ \$, ,
Center Provides a grant to Tri-County Community College for a new workforce solutions education center. 151 Western Piedmont Community College Regional Emergency Services Training Center Provides a grant to Western Piedmont Community College to construct a state-of-the-art fire emergency services training center on the Catawba River. Courthouses 152 Alleghany County Courthouse	Less: Receipts Net Change FTE Requirements Less: Receipts Net Change FTE Requirements	\$\$ \$ \$ \$	8,700,000 - 7,500,000NR	\$ \$ \$ \$, ,
Center Provides a grant to Tri-County Community College for a new workforce solutions education center. 151 Western Piedmont Community College Regional Emergency Services Training Center Provides a grant to Western Piedmont Community College to construct a state-of-the-art fire emergency services training center on the Catawba River. Courthouses	Less: Receipts Net Change FTE Requirements Less: Receipts Net Change FTE Requirements Less: Receipts	\$ \$ \$ \$	8,700,000 - 7,500,000NR - 7,500,000	\$ \$ \$ \$, ,
Center Provides a grant to Tri-County Community College for a new workforce solutions education center. 151 Western Piedmont Community College Regional Emergency Services Training Center Provides a grant to Western Piedmont Community College to construct a state-of-the-art fire emergency services training center on the Catawba River. Courthouses 152 Alleghany County Courthouse Provides a grant to Alleghany County for repairs and	Less: Receipts Net Change FTE Requirements Less: Receipts Net Change FTE Requirements	\$ \$ \$ \$ \$ \$ \$ \$ \$ \$ \$ \$	8,700,000 - 7,500,000NR - 7,500,000 - 2,000,000NR	\$ \$ \$ \$ \$ \$ \$, ,
Center Provides a grant to Tri-County Community College for a new workforce solutions education center. 151 Western Piedmont Community College Regional Emergency Services Training Center Provides a grant to Western Piedmont Community College to construct a state-of-the-art fire emergency services training center on the Catawba River. Courthouses 152 Alleghany County Courthouse Provides a grant to Alleghany County for repairs and	Less: Receipts Net Change FTE Requirements Less: Receipts Net Change FTE Requirements Less: Receipts Net Change	\$ \$ \$ \$ \$ \$ \$ \$ \$ \$ \$ \$	8,700,000 - 7,500,000NR - 7,500,000 - 2,000,000NR	\$ \$ \$ \$ \$ \$, ,
Center Provides a grant to Tri-County Community College for a new workforce solutions education center. 151 Western Piedmont Community College Regional Emergency Services Training Center Provides a grant to Western Piedmont Community College to construct a state-of-the-art fire emergency services training center on the Catawba River. Courthouses 152 Alleghany County Courthouse Provides a grant to Alleghany County for repairs and renovation of the courthouse. 153 Burke County Courthouse Provides a grant to Burke County for repairs and renovation of	Less: Receipts Net Change FTE Requirements Less: Receipts Net Change FTE Requirements Less: Receipts Net Change FTE Requirements Less: Receipts Net Change FTE Requirements Less: Receipts	\$ \$ \$ \$ \$ \$ \$ \$ \$ \$ \$ \$ \$ \$	8,700,000 7,500,000 NR - 7,500,000 2,000,000 NR - 2,000,000	\$ \$ \$ \$ \$ \$ \$ \$ \$, ,
Center Provides a grant to Tri-County Community College for a new workforce solutions education center. 151 Western Piedmont Community College Regional Emergency Services Training Center Provides a grant to Western Piedmont Community College to construct a state-of-the-art fire emergency services training center on the Catawba River. Courthouses 152 Alleghany County Courthouse Provides a grant to Alleghany County for repairs and renovation of the courthouse.	Less: Receipts Net Change FTE Requirements Less: Receipts Net Change FTE Requirements Less: Receipts Net Change FTE Requirements Less: Receipts Net Change FTE Requirements	\$ \$ \$ \$ \$ \$ \$ \$ \$ \$ \$ \$ \$	8,700,000 7,500,000 NR - 7,500,000 2,000,000 NR - 2,000,000	\$ \$ \$ \$ \$ \$ \$ \$ \$, ,
Center Provides a grant to Tri-County Community College for a new workforce solutions education center. 151 Western Piedmont Community College Regional Emergency Services Training Center Provides a grant to Western Piedmont Community College to construct a state-of-the-art fire emergency services training center on the Catawba River. Courthouses 152 Alleghany County Courthouse Provides a grant to Alleghany County for repairs and renovation of the courthouse. 153 Burke County Courthouse Provides a grant to Burke County for repairs and renovation of the courthouse.	Less: Receipts Net Change FTE Requirements Less: Receipts Net Change FTE Requirements Less: Receipts Net Change FTE Requirements Less: Receipts Net Change FTE Requirements Less: Receipts Net Change FTE Requirements Requirements	* * * * * * * * * * * * * * * * * * *	8,700,000 - 7,500,000NR - 7,500,000 - 2,000,000NR - 2,000,000 - 1,000,000NR	\$ \$ \$ \$ \$ \$ \$ \$ \$ \$ \$ \$ \$, ,
Center Provides a grant to Tri-County Community College for a new workforce solutions education center. 151 Western Piedmont Community College Regional Emergency Services Training Center Provides a grant to Western Piedmont Community College to construct a state-of-the-art fire emergency services training center on the Catawba River. Courthouses 152 Alleghany County Courthouse Provides a grant to Alleghany County for repairs and renovation of the courthouse. 153 Burke County Courthouse Provides a grant to Burke County for repairs and renovation of the courthouse.	Less: Receipts Net Change FTE Requirements Less: Receipts Net Change FTE Requirements Less: Receipts Net Change FTE Requirements Less: Receipts Net Change FTE Requirements Less: Receipts Net Change FTE Requirements Less: Receipts Net Change FTE Requirements Less: Receipts	* * * * * * * * * * * * * * * * * * * *	8,700,000 - 7,500,000NR - 7,500,000 - 2,000,000NR - 2,000,000 - 1,000,000NR - 1,000,000 - 7,500,000NR	\$ \$ \$ \$ \$ \$ \$ \$ \$ \$ \$ \$ \$ \$ \$ \$ \$ \$, ,
Center Provides a grant to Tri-County Community College for a new workforce solutions education center. 151 Western Piedmont Community College Regional Emergency Services Training Center Provides a grant to Western Piedmont Community College to construct a state-of-the-art fire emergency services training center on the Catawba River. Courthouses 152 Alleghany County Courthouse Provides a grant to Alleghany County for repairs and renovation of the courthouse. 153 Burke County Courthouse Provides a grant to Burke County for repairs and renovation of the courthouse.	Less: Receipts Net Change FTE Requirements Less: Receipts Net Change FTE Requirements Less: Receipts Net Change FTE Requirements Less: Receipts Net Change FTE Requirements Less: Receipts Net Change FTE Requirements Requirements	* * * * * * * * * * * * * * * * * * *	8,700,000 - 7,500,000 NR - 7,500,000 - 2,000,000 NR - 2,000,000 - 1,000,000 NR - 1,000,000	\$ \$ \$ \$ \$ \$ \$ \$ \$ \$ \$ \$ \$, ,
Center Provides a grant to Tri-County Community College for a new workforce solutions education center. 151 Western Piedmont Community College Regional Emergency Services Training Center Provides a grant to Western Piedmont Community College to construct a state-of-the-art fire emergency services training center on the Catawba River. Courthouses 152 Alleghany County Courthouse Provides a grant to Alleghany County for repairs and renovation of the courthouse. 153 Burke County Courthouse Provides a grant to Burke County for repairs and renovation of the courthouse.	Less: Receipts Net Change FTE Requirements Less: Receipts Net Change FTE Requirements Less: Receipts Net Change FTE Requirements Less: Receipts Net Change FTE Requirements Less: Receipts Net Change FTE Requirements Less: Receipts Net Change FTE Requirements Less: Receipts Net Change	* * * * * * * * * * * * * * * * * * * *	8,700,000 - 7,500,000NR - 7,500,000 - 2,000,000NR - 2,000,000 - 1,000,000NR - 1,000,000 - 7,500,000NR	\$ \$ \$ \$ \$ \$ \$ \$ \$ \$ \$ \$ \$ \$ \$ \$ \$ \$ \$, ,
Center Provides a grant to Tri-County Community College for a new workforce solutions education center. 151 Western Piedmont Community College Regional Emergency Services Training Center Provides a grant to Western Piedmont Community College to construct a state-of-the-art fire emergency services training center on the Catawba River. Courthouses 152 Alleghany County Courthouse Provides a grant to Alleghany County for repairs and renovation of the courthouse. 153 Burke County Courthouse Provides a grant to Burke County for repairs and renovation of the courthouse. 154 Cabarrus County Courthouse Provides a grant to Cabarrus County for repairs and renovations of the courthouse.	Less: Receipts Net Change FTE Requirements Less: Receipts Net Change FTE Requirements Less: Receipts Net Change FTE Requirements Less: Receipts Net Change FTE Requirements Less: Receipts Net Change FTE Requirements Less: Receipts Net Change FTE Requirements Less: Receipts Net Change FTE	* * * * * * * * * * * * * * * * * * * *	8,700,000 - 7,500,000 NR - 7,500,000 - 2,000,000 NR - 2,000,000 - 1,000,000 - 1,000,000 - 7,500,000 NR - 7,500,000 - 7,500,000	\$ \$ \$ \$ \$ \$ \$ \$ \$ \$ \$ \$ \$ \$ \$ \$ \$ \$ \$, ,
Center Provides a grant to Tri-County Community College for a new workforce solutions education center. 151 Western Piedmont Community College Regional Emergency Services Training Center Provides a grant to Western Piedmont Community College to construct a state-of-the-art fire emergency services training center on the Catawba River. Courthouses 152 Alleghany County Courthouse Provides a grant to Alleghany County for repairs and renovation of the courthouse. 153 Burke County Courthouse Provides a grant to Burke County for repairs and renovation of the courthouse. 154 Cabarrus County Courthouse Provides a grant to Cabarrus County for repairs and renovations of the courthouse.	Less: Receipts Net Change FTE Requirements Less: Receipts Net Change FTE Requirements Less: Receipts Net Change FTE Requirements Less: Receipts Net Change FTE Requirements Less: Receipts Net Change FTE Requirements Less: Receipts Net Change FTE Requirements Less: Receipts Net Change FTE Requirements	* * * * * * * * * * * * * * * * * * * *	8,700,000 - 7,500,000 NR - 7,500,000 - 2,000,000 NR - 2,000,000 - 1,000,000 - 1,000,000 - 7,500,000 NR - 7,500,000 - 7,500,000	\$ \$ \$ \$ \$ \$ \$ \$ \$ \$ \$ \$ \$ \$ \$ \$ \$ \$ \$, ,

Conference Report on the Base, Capital and Expansion Budget	:	FY 2021-22 FY 2022-23
156 Cleveland County Courthouse Provides a grant to Cleveland County for a new courthouse.	Requirements Less: Receipts Net Change FTE	\$ 59,000,000NR \$ - \$ - \$ - \$ 59,000,000 \$ -
157 Columbus County Courthouse Provides a grant to Columbus County for repairs and renovation of the courthouse.	Requirements Less: Receipts Net Change FTE	\$ 4,000,000 NR \$ - \$ - \$ - \$ 4,000,000 \$ -
158 Craven County Courthouse Provides a grant to Craven County for repairs and renovation of the courthouse.	Requirements Less: Receipts Net Change FTE	\$ 5,000,000 NR \$ - \$ - \$ 5,000,000 \$ -
159 Davie County Courthouse Provides a grant to Davie County for repairs and renovation of the courthouse.	Requirements Less: Receipts Net Change FTE	\$ 1,000,000NR \$ - \$ - \$ - \$ 1,000,000 \$ -
160 Graham County Courthouse Provides a grant to Graham County for repairs and renovation of the courthouse.	Requirements Less: Receipts Net Change FTE	\$ 5,000,000NR \$ - \$ - \$ - \$ 5,000,000 \$ -
161 Hoke County Courthouse Provides a grant to Hoke County for a new courthouse.	Requirements Less: Receipts Net Change FTE	\$ 15,500,000NR \$ 15,500,000NR \$ -
162 Jones County Courthouse Provides a grant to Jones County for repairs and renovation of the courthouse.	Requirements Less: Receipts Net Change FTE	\$ 250,000NR \$ - \$ - \$ - \$ 250,000 \$ -
163 Lenoir County Courthouse Provides a grant to Lenoir County for repairs and renovation of the courthouse.	Requirements Less: Receipts Net Change FTE	\$ 550,000NR \$ - \$ - \$ - \$ 550,000 \$ -
164 Lincoln County Courthouse Provides a grant to Lincoln County for repairs and renovation of the courthouse.	Requirements Less: Receipts Net Change FTE	\$ 4,500,000NR \$ - \$ - \$ - \$ 4,500,000 \$ -
165 Madison County Courthouse Provides a grant to Madison County for repairs and renovation of the courthouse or a new courthouse.	Requirements Less: Receipts Net Change FTE	\$ 3,800,000NR \$ - \$ - \$ - \$ 3,800,000 \$ -
166 Northampton County Courthouse Provides a grant to Northampton County for the construction of a new courthouse.	Requirements Less: Receipts Net Change FTE	\$ 14,000,000NR \$ - \$ - \$ - \$ 14,000,000 \$ -
167 Pender County Courthouse Provides a grant to Pender County for repairs and renovation of the courthouse.	Requirements Less: Receipts Net Change FTE	\$ 250,000NR \$ - \$ - \$ - \$ 250,000 \$ -

Conference Report on the Base, Capital and Expansion Budge	t		FY 2021-22	FY 2022-23
168 Rutherford County Courthouse	Requirements	\$	3,107,500NR	\$
Provides a grant to Rutherford County for repairs and	Less: Receipts	\$_	<u>-</u>	\$
renovation of the courthouse.	Net Change	\$	3,107,500	\$
	FTE		-	
169 Stokes County Courthouse	Requirements	\$	2,000,000NR	\$
Provides a grant to Stokes County for repairs and renovation	Less: Receipts	\$_	-	\$
of the courthouse.	Net Change	\$	2,000,000	\$
	FTE		-	
Dams				
70 Big Hungry Dam	Requirements	\$	7,500,000NR	\$
Provides funding to the NC Wildlife Resources Commission	Less: Receipts	\$_	-	\$
for the removal of the Big Hungry Dam.	Net Change	\$	7,500,000	\$
	FTE		-	
71 Boiling Springs Dam	Requirements	\$	14,000,000NR	\$
Provides a grant to the City of Boiling Spring Lakes for repairs	Less: Receipts	\$_	-	\$
to the Boiling Springs Dam.	Net Change	\$	14,000,000	\$
	FTE		-	
172 Fairs Lake Dam	Requirements	\$	100,000NR	\$
Provides a grant to Scotland County for repairs of the Fairs Lake dam.	Less: Receipts	\$_	-	\$
	Net Change	\$	100,000	\$
	FTE		-	
173 Lake Adger Dam	Requirements	\$	6,500,000NR	\$
Provides a grant to Polk County for repairs to Lake Adger Dam.	Less: Receipts	\$_		\$
Dani.	Net Change FTE	\$	6,500,000	\$
TAL de Les Bern		•	40 500 000 10	•
ike Lure Dam	Requirements	\$ \$	16,500,000NR	\$ e
Provides a grant to the Town of Lake Lure for repairs to the Lake Lure Dam.	Less: Receipts Net Change	φ_ \$	16,500,000	\$
	FTE	۳	-	Y
175 Rhodes Pond Dam	Requirements	\$	8,819,350NR	\$
Provides funds to the NC Wildlife Resources Commission for	Less: Receipts	\$	-	\$
repairs to the Rhodes Pond Dam.	Net Change	\$	8,819,350	\$
	FTE		-	
76 Ward's Mill Dam Removal	Requirements	\$	100,000NR	\$
Provides a grant to the Blue Ridge Resource Conservation	Less: Receipts	\$		\$
and Development Council for the Ward's Mill Dam removal.	Net Change	\$	100,000	\$
	FTE		-	
177 Woodlake Dam	Requirements	\$	9,600,000NR	\$
Provides a grant to Atlantic National Capital for repairs to	Less: Receipts	\$_		\$
Woodlake Dam.	Net Change	\$	9,600,000	\$
	FTE		<u> </u>	
Hospitals				
178 Alleghany Memorial Hospital	Requirements	\$	350,000NR	\$
Provides a grant to the Alleghany Memorial Hospital	Less: Receipts	\$_	<u>-</u>	\$
Foundation for capital improvements at Alleghany Memorial	Net Change	\$	350,000	\$
Hospital.	FTE		-	

Conference Report on the Base, Capital and Expansion Budget	•	FY 2021-22	FY 2022-23
179 Cape Fear Valley Health System	Requirements	\$ 15,000,000NR	\$
Provides a grant to the Cape Fear Valley Health System in Fayetteville to address rural health disparities through development of the Medical Education & Research Center.	Less: Receipts Net Change FTE	\$ S \$ 15,000,000	\$\$
180 Good Hope Hospital Provides a grant to Good Hope Hospital in Harnett County for the construction of mental health treatment beds. The total funding for the project is \$2.55 million, with the remaining \$1,420,481 provided by the Dorothea Dix Property Fund.	Requirements Less: Receipts Net Change FTE	-	\$
181 Granville Health Center	Requirements	\$ 10,000,000NR	\$
Provides a grant to Granville Health Center for capital improvements.	Less: Receipts Net Change FTE	\$ 10,000,000	\$ \$
182 Harnett Health System	Requirements	\$ 6,579,519NR	\$
Provides a grant to Harnett Health System, Inc. a nonprofit healthcare organization, for the construction of mental health treatment beds at Betsy Johnson Hospital. The total funding for the project is \$8 million, with the remaining \$1,420,481 provided by the Dorothea Dix Property Fund.	Less: Receipts Net Change FTE	\$ 6,579,519 · ·	\$
183 Holly Hill Hospital	Requirements	\$ 3,000,000NR	\$
Provides a grant to Holly Hill hospital for capital	Less: Receipts	\$	\$
improvements.	Net Change FTE	\$ 3,000,000	\$
184 Stokes County Hospital Renovations	Requirements	\$ 10,000,000NR	\$
Provides a grant to Stokes County for capital improvements to the hospital.	Less: Receipts Net Change FTE	\$ 5 \$ 10,000,000	\$ \$
185 Randolph County Hospital Psychiatric Unit	Requirements	\$ 4,000,000NR	\$
Provides a grant to American Healthcare Systems Foundation, Inc. for the construction of mental health treatment beds.	Less: Receipts Net Change FTE	\$ <u>-</u> 4,000,000	\$ \$
186 UNC Rockingham Healthcare	Requirements	\$ 300,000NR	\$
Provides a grant UNC Rockingham Healthcare for capital	Less: Receipts	\$	\$
improvements.	Net Change FTE	\$ 300,000	\$
187 WakeBrook UNC Healthcare	Requirements	\$ 3,000,000NR	\$
Provides a grant WakeBrook UNC Healthcare for capital	Less: Receipts	\$	\$
improvements.	Net Change FTE	\$ 3,000,000	\$
Historic Sites			
188 DNCR - State Historic Sites	Requirements	\$ 1,175,040NR	\$
Provides funding to the Department of Natural and Cultural	Less: Receipts	\$	\$
Resources (DNCR) to be used for historic sites.	Net Change FTE	\$ 1,175,040 S	\$
189 DOA - Andrew Jackson School Site	Requirements	\$ 50,000NR	\$
Provides funding to the Department of Administration for the acquisition of property adjacent to the visitor's center of the Halifax State Historic Site.	Less: Receipts Net Change	\$ <u>-</u> 50,000	\$\$
Halliax State Historic Site.	FTE	-	

Conference Report on the Base, Capital and Expansion Budget	:	FY 2021-22 FY 2022-23
190 Bentonville Battlefield	Requirements	\$ 1,020,000NR \$ -
Provides a grant to the American Battlefield Trust for the purchase of six tracts situated in Johnston and Wayne Counties related to the Bentonville Battlefield as a match for the federal Battlefield Land Acquisition Grant funds.	Less: Receipts Net Change FTE	\$ \$ \$ 1,020,000 \$ -
191 DNCR - Andrew Jackson School Site	Requirements	\$ 150,000NR \$ -
Provides funding to the Department of Natural and Cultural Resources (DNCR) to secure and initiate development of the site in a manner complementary of the existing historic site.	Less: Receipts Net Change FTE	\$ - \$ - \$ 150,000 \$ -
192 Averasboro Battlefield	Requirements	\$ 488,325NR \$ -
Provides funding to the American Battlefield Trust for the purchase of conservation easements to be held by the state of North Carolina for two tracts situated in Harnett and Cumberland Counties as a match for federal Battlefield Land Acquisition Grant funds.	Less: Receipts Net Change FTE	\$ - \$ - \$ - \$ \$ \$ \$ \$ \$ - \$ - \$ - \$ - \$ - \$ - \$ - \$ - \$ - \$ - \$ - \$ - \$ - \$ - \$ - \$ - \$ - \$ - \$ - \$ - \$ - \$ - \$ - \$ - \$ - \$ - \$ - \$ - \$ - \$ - \$ - \$ - \$ - \$ - \$ - \$ - \$ - \$ - \$ - \$ - \$ - \$ - \$ - \$ - \$ - \$ - \$ - \$ - \$ - \$ - \$ - \$ - \$ - \$ - \$ - \$ - \$ - \$ - \$ - \$ - \$ - \$ - \$ - \$ - \$ - \$ - \$ - \$ - \$ - \$ - \$ - \$ - \$ - \$ - \$ - \$ - \$ - \$ - \$ - \$ - \$ - \$ - \$ - \$ - \$ - \$ - \$ - \$ - \$ - \$ - \$ - \$ - \$ - \$ - \$ - \$ - \$ - \$ - \$ - \$ - \$ - \$ - \$ - \$ - \$ - \$ - \$ - \$ - \$ - \$ - \$ - \$ - \$ - \$ - \$ - \$ - \$ - \$ - \$ - \$ - \$ - \$ - \$ - \$ - \$ - \$ - \$ - \$ - \$ - \$ - \$ - \$ - \$ - \$ - \$ - \$ - \$ - \$ - \$ - \$ - \$ - \$ - \$ - \$ - \$ - \$ - \$ - \$ - \$ - \$ - \$ - \$ - \$ - \$ - \$ - \$ - \$ - \$ - \$ - \$ - \$ - \$ - \$ - \$ - \$ - \$ - \$ - \$ - \$ - \$ - \$ - \$ - \$ - \$ - \$ - \$ - \$ - \$ - \$ - \$ - \$ - \$ - \$ - \$ - \$ - \$ - \$ - \$ - \$ - \$ - \$ - \$ - \$ - \$ - \$ - \$ - \$ - \$ - \$ - \$ - \$ - \$ - \$ - \$ - \$ - \$ - \$ - \$ - \$ - \$ - \$ - \$ - \$ - \$ - \$ - \$ - \$ - \$ - \$ - \$ - \$ - \$ - \$ - \$ - \$ - \$ - \$ - \$ - \$ - \$ - \$ - \$ - \$ - \$ - \$ - \$ - \$ - \$ - \$ - \$ - \$ - \$ - \$ - \$ - \$ - \$ - \$ - \$ - \$ - \$ - \$ - \$ - \$ - \$ - \$ - \$ - \$ - \$ - \$ - \$ - \$ - \$ - \$ - \$ - \$ - \$ - \$ - \$ - \$ - \$ - \$ - \$ - \$ - \$ - \$ - \$ - \$ - \$ - \$ - \$ - \$ - \$ - \$ - \$ - \$ - \$ - \$ - \$ - \$ - \$ - \$ - \$ - \$ - \$ - \$ - \$ - \$ - \$ - \$ - \$ - \$ - \$ - \$ - \$ - \$ - \$ - \$ - \$ - \$ - \$ - \$ - \$ - \$ - \$ - \$ - \$ - \$ - \$ - \$ - \$ - \$ - \$ - \$ - \$ - \$ - \$ - \$ - \$ - \$ - \$ - \$ - \$ - \$ - \$ - \$ - \$ - \$ - \$ - \$ - \$ - \$ - \$ - \$ - \$ - \$ - \$ - \$ - \$ - \$ - \$ - \$ - \$ - \$ - \$ - \$ - \$ - \$ - \$ - \$ - \$ - \$ - \$ - \$ - \$ - \$ - \$ - \$ - \$ - \$ - \$ - \$ - \$ - \$ - \$ - \$ - \$ - \$ - \$ - \$ - \$ - \$ - \$ - \$ - \$ - \$ - \$ - \$ - \$ - \$ - \$ - \$ - \$ - \$ - \$ - \$ - \$ - \$ - \$ - \$ - \$ - \$ - \$ - \$ - \$ - \$ - \$ - \$ - \$ - \$ - \$ - \$ - \$ - \$ - \$ - \$ - \$ - \$ - \$ - \$ - \$ - \$ - \$ - \$ - \$ - \$ - \$ - \$ - \$ - \$ - \$ - \$ - \$ - \$ - \$ - \$ - \$ - \$ - \$ - \$ - \$ - \$ - \$ - \$ - \$ - \$ - \$ - \$ - \$ - \$ - \$ - \$ - \$ - \$ - \$ - \$ - \$ - \$ - \$ - \$ - \$ - \$ - \$ - \$ - \$ - \$ - \$ - \$ - \$ - \$ - \$ - \$ - \$ - \$ - \$ - \$ - \$ - \$ - \$ - \$ - \$ - \$ - \$ - \$ - \$ - \$ - \$ - \$ - \$ - \$ - \$ - \$ - \$ - \$ - \$ - \$ - \$ - \$ - \$ - \$ - \$ - \$ -
193 DNCR - Charlotte Hawkins Brown	Requirements	\$ 1,000,000NR \$ -
Provides funding to DNCR for the purchase of approximately	Less: Receipts	\$ <u>-</u>
100 acres adjacent to the Charlotte Hawkins Brown State Historic Site in Guilford County, to be added to the Historic site.	Net Change FTE	\$ 1,000,000 \$ - -
194 DNCR - Chowan Farm Heritage	Requirements	\$ 320,000NR \$ -
Provides funding to DNCR for the purchase of 9 acres at the	Less: Receipts	\$
Chowan Farm Heritage.	Net Change FTE	\$ 320,000 \$ - -
195 Freedom Trail	Requirements	\$ 50,000NR \$ -
Provides a grant to Halifax County to be used for a grant-in-	Less: Receipts	\$
aid to Halifax Underground Railroad, a nonprofit organization, to supplement the Freedom Trail, a part of the National Park Service's designated Network to Freedom Program.	Net Change FTE	\$ 50,000 \$ - -
196 Hayes Manor/Samuel Johnston Historic Farm	Requirements	\$ 6,100,000NR \$ -
Provides funding for the purchase of approximately 194 acres	Less: Receipts	\$ <u>-</u>
containing Hayes Manor and the Samuel Johnston Historic Farm in Chowan County, to be added to the Edenton State Historic Site.	Net Change FTE	\$ 6,100,000 \$ - -
197 Historic Hope David Stone House	Requirements	\$ 250,000NR \$ -
Provides a grant to Historic Hope Foundation, Inc., a non-	Less: Receipts	\$\$
profit organization, for the repair and renovation of the David Stone House in Bertie County.	Net Change FTE	\$ 250,000 \$ - -
198 Historic Hoyle House	Requirements	\$ 65,000NR \$ -
Provides a grant to the Hoyle Historic Homestead, Inc., a non-	Less: Receipts	\$
profit organization, for the preservation of Historic Hoyle House in Gaston County.	Net Change FTE	\$ 65,000 \$ - -
199 Horne Creek Historic Farm	Requirements	\$ 1,300,000NR \$ -
Provides a grant to the NC Living Historical Farm Committee	Less: Receipts	\$ <u>-</u>
for the Horne Creek Historic Farm.	Net Change FTE	\$ 1,300,000 \$ - -
200 Massey Hill Heritage Preservation Project	Requirements	\$ 200,000NR \$ -
Provides a grant to the Massey Hill Heritage Preservation Project, a non-profit organization, for the restoration of the old puritan mill water town and millhouse.	Less: Receipts Net Change FTE	\$ \$ \$ 200,000 \$

Conference Report on the Base, Capital and Expansion Budget		FY 2021-22	FY 2022-23
201 DNCR - Moore's Creek National Battlefield	Requirements	\$ 125,000NR	\$ -
Provides funding to DNCR for the purchase of approximately 48 acres adjacent to the Moore's Creek National Battlefield in Pender County. The Department shall seek to enter into a Memorandum of Agreement with the National Park Service to manage the site.	Less: Receipts Net Change FTE	\$ \$ 125,000 -	\$ <u>-</u> \$ -
202 DNCR - Moore's Creek/Cherokee Settlement Stewardship Funds Provides funding to DNCR to be placed into the stewardship endowment to cover the cost of stewardship for the Moore's Creek National Battlefield in Pender County and the Cherokee settlements of Watauga Town in Macon County and Nikwasi Town in the Town of Franklin in Macon County.	Requirements Less: Receipts Net Change FTE	\$ 78,235NR \$ \$ 78,235	\$ - \$ - \$ -
203 DNCR - Nikwasi Town Cherokee Settlement	Requirements	\$ 713,400NR	\$ -
Provides funding to DNCR for the purchase of two sites totaling approximately 2.6 acres and of a conservation and preservation easement at a third site of approximately 0.7 acres at the site of the Cherokee settlement of Nikwasi Town in the Town of Franklin in Macon County.	Less: Receipts Net Change FTE	\$ - \$ 713,400 -	\$
204 North Carolina Road to Freedom Program	Requirements	\$ 50,000NR	\$ -
Provides a grant to the American Battlefield Trust to be used for the North Carolina Road to Freedom Program.	Less: Receipts Net Change FTE	\$ <u>-</u> \$ 50,000	\$ <u>-</u> \$ -
205 DNCR - Shallow Ford	Requirements	\$ 1,800,000NR	\$ -
Provides funding to DNCR for the purchase of approximately 245 acres at the Shallow Ford of the Yadkin in Forsyth County, to be managed in conjunction with other nearby	Less: Receipts Net Change FTE	\$ \$ 1,800,000	\$ <u>-</u> \$ -
206 DNCR - Shallow Ford Parking Lot	Requirements	\$ 425,000NR	\$ -
Provides funding to DNCR for the construction of a parking lot at the Shallow Ford of the Yadkin in Forsyth County.	Less: Receipts Net Change FTE	\$ <u>-</u> \$ 425,000	\$ <u>-</u> \$ -
207 DNCR - Watauga Town Cherokee Settlement	Requirements	\$ 100,000NR	\$ -
Provides funding to DNCR for the purchase of a conservation and preservation easement for an approximately 40-acre tract at the site of the Cherokee settlement of Watauga Town in Macon County.	Less: Receipts Net Change FTE	\$ - \$ 100,000	\$ <u>-</u> \$ -
208 DNCR - William R. Davie House & Visitor Center Renovation	Requirements Less: Receipts	\$ 5,200,000NR \$	\$ - \$
Provides funding to DNCR for repairs and renovations of the William R. Davie house and visitor center.	Net Change FTE	\$ 5,200,000 -	\$ - -
209 Wyse Fork Battlefield	Requirements	\$ 90,000NR	\$ -
Provides a grant to the American Battlefield Trust for the purchase of Wyse Fork Battlefield, consisting of approximately 46.65 acres known as the McQuiston Tract at Wyse Fork, as a match to the federal Battlefield Land Acquisition Grant funds. The site is to be maintained by the Historical Preservation Group of Wyse Fork.	Less: Receipts Net Change FTE	\$ <u>-</u> \$ 90,000 -	\$ - \$ -
K-12 Athletic Facilities			
210 DPI K-12 Athletic Facility Grants	Requirements	\$ 12,624,000NR	\$ -
Provides funding to DPI for grants to K-12 Athletic Facilities for repairs and renovations.	Less: Receipts Net Change FTE	\$ <u>-</u> \$ 12,624,000	\$

Conference Report on the Base, Capital and Expansion Budget		FY 2021-22	FY 2022-23
211 Alexander Central High Tennis Court	Requirements	\$ 330,000NR	\$ -
Provides a grant to the Alexander County School System for repairs and renovations of the tennis courts at Alexander Central High School.	Less: Receipts Net Change FTE	\$ <u>-</u> \$ 330,000	\$ <u>-</u> \$ -
212 Alexander Central High Track	Requirements	\$ 300,000NR	\$ -
Provides a grant to the Alexander County School System for repairs and renovations of the track at Alexander Central High School.	Less: Receipts Net Change FTE	\$ <u>-</u> \$ 300,000	\$ <u>-</u> \$ -
213 Alleghany County Schools - Athletic Facilities	Requirements	\$ 2,250,000NR	\$ -
Provides a grant to the Alleghany County School System for repairs and renovations of school athletic facilities.	Less: Receipts Net Change FTE	\$ <u>-</u> \$ 2,250,000	\$ <u>-</u> \$ -
214 Bethel Middle School Sports Field	Requirements	\$ 1,500,000NR	\$ -
Provides a grant to the Haywood County School System for	Less: Receipts	\$	\$
repairs and renovations of the sports field at Bethel Middle School.	Net Change FTE	\$ 1,500,000	\$ - -
215 Cleveland County Schools Athletic Facilities	Requirements	\$ 4,900,000NR	\$ -
Provides a grant to the Cleveland County School System for repairs and renovations of the following facilities: lighting	Less: Receipts	\$	\$
upgrades at all four county high schools; stadium press box upgrades at Burns, Crest and Kings Mountain High Schools; HVAC at Shelby High School; track and field house renovations at Shelby High School; restroom renovations at Crest and Burns High Schools.	Net Change FTE	\$ 4,900,000	-
216 Harnett County Schools Athletic Facilities	Requirements	\$ 325,000NR	\$ -
Provides a grant to the Harnett County School System for	Less: Receipts	\$	\$
repairs and renovations of school athletic facilities.	Net Change FTE	\$ 325,000	\$ -
217 Hertford County Middle School Football Field	Requirements	\$ 150,000NR	\$ -
Provides a grant to the Hertford County Public Schools for the football field at Hertford County Middle School.	Less: Receipts Net Change FTE	\$ <u>-</u> \$ 150,000	\$ <u>-</u> \$ -
218 Lincoln County Rescue Park Soccer Fields	Requirements	\$ 1,100,000NR	\$ -
Provides a grant to Lincoln County for repairs and renovations of the Lincoln County Rescue Park soccer fields.	Less: Receipts Net Change	\$ <u>-</u> \$ 1,100,000	\$
	FTE	-	-
219 Madison High School Athletic Facilities	Requirements	\$ 2,500,000NR	\$ -
Provides a grant to the Madison County School System for repairs and renovations of athletic facilities at Madison High	Less: Receipts Net Change	\$ <u>-</u> \$ 2,500,000	\$
School.	FTE	- 2,300,000	<u> </u>
220 Mitchell High School Field Turf	Requirements	\$ 1,100,000NR	\$ -
Provides a grant to the Mitchell County School System for a	Less: Receipts	\$	\$
new field turf at Mitchell High School.	Net Change FTE	\$ 1,100,000	\$ - -
221 Mountain Heritage High School Field Turf	Requirements	\$ 1,100,000NR	\$ -
Provides a grant to the Yancey County School System for a new field turf at Mountain Heritage High School.	Less: Receipts Net Change FTE	\$ <u>-</u> \$ 1,100,000	\$
222 North Lincoln High School Field Turf		\$ 1,000,000NR	•
Provides a grant to the Lincoln County School System for a	Requirements Less: Receipts	\$ 1,000,000NR \$ -	\$ -
new field turf at North Lincoln High School.	Net Change FTE	\$ 1,000,000	\$ -

Conference Report on the Base, Capital and Expansion Budget		FY 2021-22 FY 2022-23
223 Piedmont High School Athletic Facilities	Requirements	\$ 1,200,000NR \$
Provides a grant to the Union County School System for repairs and renovations of the athletic facilities at Piedmont High School.	Less: Receipts Net Change FTE	\$ - \$ - \$ \$
224 Parkland High School Athletic Fields and Stadium	Requirements	\$ 2,500,000NR \$
Provides a grant to the Winston-Salem/Forsyth County School System for repairs and renovations of the athletic fields and stadium at Parkland Magnet High School.	Less: Receipts Net Change FTE	\$
225 Stokes County Athletic Facilities	Requirements	\$ 1,750,000NR \$
Provides a grant to the Stokes County School System for repairs and renovations of athletic facilities in the county.	Less: Receipts Net Change FTE	\$ \$ \$ 1,750,000 \$
226 Surry County Athletic Facilities	Requirements	\$ 1,750,000NR \$
Provides a grant to the Surry County School System for repairs and renovations of athletic facilities in the county.	Less: Receipts Net Change FTE	\$ \$ \$ 1,750,000 \$
227 Washington High School Soccer Field	Requirements	\$ 121,000 NR \$
Provides a grant to the Beaufort County School System for repairs and renovations of the soccer field at Washington High School.	Less: Receipts Net Change FTE	\$ <u> </u>
228 Wilkes Central High School Athletic Facilities	Requirements	\$ 5,000,000NR \$
Provides a grant to the Wilkes County School System for repairs and renovations of the athletic facilities at Wilkes Central High School.	Less: Receipts Net Change FTE	\$ <u> </u>
229 Wilkes County High School Athletic Facilities	Requirements	\$ 2,500,000NR \$
Provides a grant to the Wilkes County School System for repairs and renovations of high school athletic facilities in the county.	Less: Receipts Net Change FTE	\$ \$ \$ 2,500,000 \$
Parks & Recreation		
230 Complete the Trails Fund Provides funding for trails through the Complete the Trails Fund.	Requirements Less: Receipts Net Change FTE	\$ 29,250,000NR \$ \$ \$ 29,250,000 \$ \$ -
231 DNCR - Dupont State Forest	Requirements	\$ 750,000NR \$
Provides funding for Dupont State Forest.	Less: Receipts	\$\$
	Net Change FTE	\$ 750,000 \$
232 PARTF - Equipment and Facilities for the Disabled	Requirements	\$ 10,000,000NR \$
Provides funding for facilities and equipment in parks for the disabled.	Less: Receipts Net Change FTE	\$ - \$ \$ 10,000,000 \$
233 Ball's Creek Camp Ground	Requirements	\$ 300,000NR \$
Provides a grant to Ball's Creek Camp Ground for repairs and	Less: Receipts	\$ - \$
renovations.	Net Change FTE	\$ 300,000 \$

Conference Report on the Base, Capital and Expansion Budget	:	FY 2021-22	FY 2022-23
234 Belews Lake Park Land Development Provides a grant to Forsyth County for land development at	Requirements Less: Receipts	\$ 3,000,000NR \$ \$ - \$	
Belews Lake Park.	Net Change FTE	\$ 3,000,000 \$	
235 Blue Ridge Conservancy Watauga River Paddle Trail	Requirements	\$ 150,000NR \$	
Provides a grant to Blue Ridge Conservancy for the Watauga River Paddle Trail.	Less: Receipts Net Change FTE	\$ \$ \$ 150,000 \$	
236 Brandy Myers Memorial Park	Requirements	\$ 1,000,000NR \$	-
Provides a grant to New Hanover County for cultivation of an all-inclusive playground to be named Brandy Myer's Memorial Park.	Less: Receipts Net Change FTE	\$ \$ \$ 1,000,000 \$	-
237 City of Archdale Greenway Expansion	Requirements	\$ 300,000NR \$	-
Provides a grant to the City of Archdale for greenway	Less: Receipts	\$\$	
expansion.	Net Change FTE	\$ 300,000 \$	- -
238 City of Archdale Greenway Maintenance	Requirements	\$ 150,000NR \$	-
Provides a grant to the City of Archdale for greenway	Less: Receipts	\$\$	
maintenance.	Net Change FTE	\$ 150,000 \$ -	- -
239 City of Cherryville Westgate Park	Requirements	\$ 350,000NR \$	-
Provides a grant to the City of Cherryville for Westgate Park.	Less: Receipts	\$\$	
	Net Change FTE	\$ 350,000 \$	- -
240 City of Fayetteville Trail Upgrades	Requirements	\$ 1,700,000NR \$	-
Provides to the City of Fayetteville for trail upgrades.	Less: Receipts	\$	
	Net Change FTE	\$ 1,700,000 \$ -	·
241 City of Gastonia Catawba Creek Greenway	Requirements	\$ 1,850,000NR \$	-
Provides a grant to the City of Gastonia for the Catawba Creek	Less: Receipts	\$	
Greenway.	Net Change FTE	\$ 1,850,000 \$ -	·
242 City of Havelock Playground Equipment	Requirements	\$ 120,000NR \$	-
Provides a grant to the City of Havelock for playground	Less: Receipts	\$\$	
equipment.	Net Change FTE	\$ 120,000 \$ -	-
243 City of Kings Mountain - Kings Mountain Gateway Trail	Requirements	\$ 50,000NR \$	-
Provides a grant to the City of Kings Mountain for the Kings	Less: Receipts	\$ <u> </u>	
Mountain Gateway Trail.	Net Change FTE	\$ 50,000 \$ -	- -
244 City of Lincolnton - Playground	Requirements	\$ 242,650NR \$	-
Provides a grant to the City of Lincolnton for equipment at the	Less: Receipts	\$\$	-
main children's playground.	Net Change FTE	\$ 242,650 \$ -	- -
245 City of Lincolnton Rail Trail	Requirements	\$ 91,300NR \$	-
Provides a grant to the City of Lincolnton for a rail trail.	Less: Receipts	\$\$	
	Net Change FTE	\$ 91,300 \$ -	- -

Conference Report on the Base, Capital and Expansion Budget	:	FY 2021-22	FY 2022-23
246 City of Salisbury Bell Tower Park Provides a grant to the City of Salisbury for Bell Tower Park.	Requirements Less: Receipts Net Change FTE	· 	\$ \$ \$
247 City of Shelby Recreation Provides a grant to the City of Shelby for recreation equipment.	Requirements Less: Receipts Net Change FTE	· 	\$ \$ \$
248 Ecusta Trail Greenway Provides a grant to the Friends of the Ecusta Trail, Inc. for improvements to the Ecusta Trail Greenway.	Requirements Less: Receipts Net Change FTE	·	\$ \$ \$
249 Friends of the Valdese Recreation McGalliard Creek Bridge Provides a grant to the Friends of the Valdese Recreation for the McGalliard Creek Bridge.	Requirements Less: Receipts Net Change FTE	· 	\$ \$ \$
250 Granite Falls Recreation Center & Sidewalks Provides a grant to the Town of Granite Falls for recreation center improvements and sidewalks.	Requirements Less: Receipts Net Change FTE	· 	\$ \$ \$
251 Gray's Creek Ruritan Club Recreation Field Expansion Provides a grant to the Gray's Creek Ruritan Club for expansion of the recreation field.	Requirements Less: Receipts Net Change FTE	\$ 30,000NR \$ - \$ 30,000	\$ \$ \$
252 Green River Access Inc. Gamelands Provides a grant to Green River Access Inc. for gameland improvements.	Requirements Less: Receipts Net Change FTE	· 	\$ \$ \$
253 Hanging Rock State Park Vade Mecum Provides funding for the Vade Mecum at Hanging Rock State Park.	Requirements Less: Receipts Net Change FTE	· ———	\$ \$ \$
254 Lansing Creeper Trail Renovations Provides a grant to the Town of Lansing for paving of the Lansing Creeper Trail.	Requirements Less: Receipts Net Change FTE	\$ 40,000 NR \$ - \$ 40,000	\$ \$ \$
255 Harnett County Playground Equipment Provides a grant to Harnett County for playground equipment.	Requirements Less: Receipts Net Change FTE	\$ 100,325NR \$ - \$ 100,325	\$ \$ \$
256 Macon County Greenway Provides a grant to Macon County for greenway improvements.	Requirements Less: Receipts Net Change FTE	\$ 250,000NR \$ - \$ 250,000	\$ \$ \$
257 Mayo River State Park Land Purchase Provides funding to Mayo River State Park for land purchase.	Requirements Less: Receipts Net Change FTE	· · · · · · · · · · · · · · · · · · ·	\$ \$ \$

Conference Report on the Base, Capital and Expansion Budget		FY 2021-22	FY 2022-23
258 Middle Fork Greenway Provides a grant to the Blue Ridge Conservancy for the Middle	Requirements Less: Receipts	\$ 500,000NR \$	\$
Fork Greenway project.	Net Change FTE	\$ 500,000	\$
259 Northern Peaks State Trail	Requirements	\$ 50,000NR	\$
Provides a grant to the Blue Ridge Conservancy for the	Less: Receipts	\$ <u>-</u>	\$
Natural Heritage Program Study for trail alignment of the Northern Peaks State Trail.	Net Change FTE	\$ 50,000 -	\$
260 Pilot Mountain Bean Shoals Trail	Requirements	\$ 4,000,000NR	\$
Provides a grant to the Town of Pilot Mountain for	Less: Receipts	\$	\$
improvements to Bean Shoals Trail.	Net Change FTE	\$ 4,000,000	\$
261 Rendezvous Mountain Park	Requirements	\$ 3,110,134NR	\$
Provides funding for the Rendezvous Mountain Park, a	Less: Receipts	\$ <u> </u>	\$
satellite annex of Stone Mountain State Park.	Net Change FTE	\$ 3,110,134 -	\$
262 Ryley's Ranch Playground	Requirements	\$ 1,000,000NR	\$
Provides a grant to Brunswick County for an all-inclusive	Less: Receipts	\$	\$
playground to be named Ryley's Ranch Playground.	Net Change FTE	\$ 1,000,000	\$
263 Rutherford County Forest City Soccer Complex	Requirements	\$ 2,500,000NR	\$
Provides a grant to Rutherford County for improvements to the	Less: Receipts	\$	\$
Forest City soccer complex.	Net Change FTE	\$ 2,500,000 -	\$
264 Town of Andrews Valley River Fishing and Canoeing	Requirements	\$ 125,000NR	\$ -
Provides a grant to the Town of Andrews Valley for Valley	Less: Receipts	\$ <u>-</u>	\$
River fishing and canoeing.	Net Change FTE	\$ 125,000 -	\$ -
265 Town of Belmont Skate Park	Requirements	\$ 150,000NR	\$
Provides a grant to the Town of Belmont for a skate park.	Less: Receipts	\$ <u>-</u>	\$
	Net Change FTE	\$ 150,000 -	\$ -
266 Town of Biscoe City Park Revitalization	Requirements	\$ 50,000NR	\$ -
Provides a grant to the Town of Biscoe for city park	Less: Receipts	\$	\$
revitalization.	Net Change FTE	\$ 50,000 -	\$ -
267 Town of Bryson City Tuckasegee River Outdoor	Requirements	\$ 200,000NR	\$ -
Recreation	Less: Receipts	\$	\$
Provides a grant to the Town of Bryson City for Tuckasegee River outdoor recreation.	Net Change FTE	\$ 200,000 -	\$ -
268 Town of Candor Park Revitalization	Requirements	\$ 75,000NR	\$ -
Provides a grant to the Town of Candor for park revitalization.	Less: Receipts	\$	\$
	Net Change FTE	\$ 75,000	\$
269 Town of Canton Sorrell Street Park Renovations	Requirements	\$ 100,000NR	\$
Provides a grant to the Town of Canton for Sorrell Street Park	Less: Receipts	\$ <u> </u>	\$
renovations.	Net Change FTE	\$ 100,000	\$

Conference Report on the Base, Capital and Expansion Budget	:	FY 2021-22 FY 20	22-23
270 Town of Cape Carteret Trail	Requirements	\$ 500,000NR \$	
Provides a grant to the Town of Cape Carteret for trail improvements.	Less: Receipts Net Change FTE	\$ <u>-</u> \$ <u>-</u> \$ 500,000 \$	
271 Town of Connelly Springs/Drexel/Glen Alpine/Longview/Rutherford College Parks and Recreation	Requirements Less: Receipts Net Change	\$ 110,000NR \$ \$ - \$ - \$ 110,000 \$	
Provides grants to the Towns of Connelly Springs, Drexel, Glen Alpine, and Rutherford College in the amount of \$25,000 each for developing trails, connecting trails, and parks and recreation purposes Additionally provides a grant to the Town of Long View in the amount of \$10,000 for developing trails, connecting trails, and parks and recreation purposes.	FTE	- -	
272 Town of Dunn Volleyball/Basketball Improvements	Requirements	\$ 150,000NR \$	
Provides a grant to the Town of Dunn for volleyball and	Less: Receipts	\$\$	
basketball court improvements.	Net Change FTE	\$ 150,000 \$	
273 Town of East Bend Community Park	Requirements	\$ 150,000NR \$	
Provides a grant to the Town of East Bend for a community	Less: Receipts	\$ <u> </u>	
park.	Net Change FTE	\$ 150,000 \$	
274 Town of Eastover Ballpark Expansion	Requirements	\$ 450,000NR \$	
Provides a grant to the Town of Eastover for expansions to the	Less: Receipts	\$ <u> </u>	
baseball park.	Net Change FTE	\$ 450,000 \$	
275 Town of Fairview	Requirements	\$ 250,000NR \$	
Provides a grant to the Town of Fairview for park	Less: Receipts	\$ - \$	
development.	Net Change FTE	\$ 250,000 \$	
276 Town of Hope Mills Outdoor Park Improvement	Requirements	\$ 680,000NR \$	
Provides a grant to the Town of Hope Mills for improvements	Less: Receipts	\$ - \$	
to their outdoor parks.	Net Change FTE	\$ 680,000 \$	
277 Town of Indian Trail Parks	Requirements	\$ 250,000NR \$	
Provides a grant to the Town of Indian Trail for park	Less: Receipts	\$ - \$	
improvements.	Net Change FTE	\$ 250,000 \$	
278 Town of Kernersville Land Acquisition	Requirements	\$ 1,000,000NR \$	
Provides a grant to the Town of Kernersville for land	Less: Receipts	\$ - \$	
acquisition.	Net Change FTE	\$ 1,000,000 \$	
279 Town of Lansing Playground/Restrooms	Requirements	\$ 250,000NR \$	
Provides a grant to the Town of Lansing for repairs and	Less: Receipts	\$ - \$	
renovations to public playgrounds and restrooms.	Net Change FTE	\$ 250,000 \$	
280 Town of Lillington Soccer Complex	Requirements	\$ 150,000NR \$	
Provides a grant to the Town of Lillington for soccer complex	Less: Receipts	\$ - \$	
repairs and renovations.	Net Change FTE	\$ 150,000 \$	

Conference Report on the Base, Capital and Expansion Budget	:	FY 2021-22 FY 2022-23
281 Town of Madison Lindsey Bridge River Park Provides a grant to the Town of Madison for the Lindsey Bridge River Park.	Requirements Less: Receipts Net Change	\$ 3,500,000 NR \$ \$ \$ \$ 3,500,000 \$
 282 Town of Midway Park Provides a grant to the Town of Midway for improvements to the town park. 283 Town of Pilot Mountain Streambank Restoration 	Requirements Less: Receipts Net Change FTE Requirements	\$ 250,000 NR \$ \$ \$ 250,000 \$ \$ \$ \$ 325,000 NR \$
Provides a grant to the Town of Pilot Mountain for streambank restoration.	Less: Receipts Net Change FTE	\$ \$ \$ \$
284 Town of Ramseur Deep River Trail Provides a grant to the Town of Ramseur for the creation of the Deep River Trail.	Requirements Less: Receipts Net Change FTE	\$ 50,000NR \$ \$ \$ 50,000 \$ \$ 50,000
285 Town of Spruce Pine Brad Regan Park Provides a grant to the Town of Spruce Pine for the Brad Regan Park.	Requirements Less: Receipts Net Change FTE	\$ 350,000NR \$ \$ - \$ \$ 350,000 \$
286 Town of Star Park Revitalization Provides a grant to the Town of Star for park revitalization.	Requirements Less: Receipts Net Change FTE	\$ 40,000 NR \$ \$ - \$ \$ 40,000 \$
287 Town of Sylva Playground Equipment Provides a grant to the Town of Sylva for playground equipment.	Requirements Less: Receipts Net Change FTE	\$ 3,000,000 NR \$ \$ - \$ \$ 3,000,000 \$
288 Town of Troy Main Street/Community Park Provides a grant to the Town of Troy for main street and community park improvements.	Requirements Less: Receipts Net Change FTE	\$ 220,000NR \$ \$ - \$ \$ 220,000 \$
289 Town of Wade Multipurpose Field Provides a grant to the Town of Wade for multipurpose field improvements.	Requirements Less: Receipts Net Change FTE	\$ 50,000 NR \$ \$ \$ 50,000 \$ \$ 50,000 \$
290 Town of Wallburg - Park and Playground Provides a grant to the Town of Wallburg for park and playground improvements.	Requirements Less: Receipts Net Change FTE	\$ 150,000NR \$ \$ \$ \$ \$ \$ \$ \$ \$ \$ \$ \$ \$ \$ \$ \$ \$ \$ \$
291 Town of Wingate Economic Development Park Provides a grant to the Town of Wingate for infrastructure costs identified in the executive summary of the Town of Wingate Development Project Impact Analysis.	Requirements Less: Receipts Net Change FTE	\$ 5,100,000NR \$ \$ \$ 5,100,000 \$ \$ 5,100,000 \$

Conference Report on the Base, Capital and Expansion Budget	:		FY 2021-22	FY 2022-23
292 Western Piedmont Council - Trail Development	Requirements	\$	465,000NR	\$
Provides a grant to the Western Piedmont Council of Governments with funds allocated as follows: \$325,000 for the development, planning, and construction of a proposed trail along the south side of the Catawba River connecting the eastern terminus of the Fonta Flora Trail near the western terminus of the Hickory Trail, including connecting trails and spurs to local communities and tourist attractions; \$60,000 for development of a trail connecting the Town of Rhodhiss the trail described in subdivision (a) of Section 14.8A of the bill text; \$80,000 to assist the Town of Hildebran in planning and development of one or more trails connecting the Town to the trail to be developed connecting the eastern terminus of the Fonta Flora Trail near the western terminus of the Hickory Trail , or the future route of the Wilderness Gateway Trail authorized by Section 2 of S.L. 2019-20.	Less: Receipts Net Change FTE	\$ \$	465,000	\$ \$
293 Wilderness Gateway State Trail	Requirements	\$	3,000,000NR	\$
Provides funding for the Wilderness Gateway State Trail in	Less: Receipts	\$	<u>-</u>	\$
Catawba County.	Net Change FTE	\$	3,000,000	\$
Other Projects				
294 A Time for Science Funds	Requirements	\$	500,000NR	\$
Provides a grant to the Bray Hollow Foundation, Inc. for	Less: Receipts	\$	_	\$
capital improvements at A Time for Science.	Net Change FTE	\$	500,000	\$
295 Absher Flowers VFW Post 9337 Renovations	Requirements	\$	40,000NR	\$
Provides a grant to Absher Flowers VFW Post 9337, Veterans	Less: Receipts	\$	<u>-</u>	\$
of Foreign Wars of The United States, Incorporated for renovations.	Net Change FTE	\$	40,000 -	\$
296 Acme-McCrary Textile Mill	Requirements	\$	1,500,000NR	\$
Provides a grant to the City of Asheboro for renovation of the historic Acme-McCrary Textile Mill.	Less: Receipts Net Change FTE	\$ \$	1,500,000	\$ \$
297 Adult and Teen Challenge of the Sandhills	Requirements	\$	200,000NR	\$
Provides a grant to Adult and Teen Challenge of the Sandhills,	Less: Receipts	\$	-	\$
NC for capital improvements.	Net Change FTE	\$	200,000	\$
298 Adult and Teen Challenge of the Smokies	Requirements	\$	300,000NR	\$
Provides a grant to Adult and Teen Challenge of the Smokies	Less: Receipts	\$	<u>-</u>	\$
Men's Center for capital improvements.	Net Change FTE	\$	300,000	\$
299 Alamance County EMS Facility	Requirements	\$	15,000,000NR	\$
Provides a grant to Alamance County for a new consolidated	Less: Receipts	\$ <u>_</u>	<u>-</u>	\$
EMS facility.	Net Change FTE	\$	15,000,000	\$
300 Alarka Community Center Renovation	Requirements	\$	50,000NR	\$
Provides a grant to the Alarka Community, Inc. for renovation of the community center.	Less: Receipts	\$ _	-	\$
,	Net Change FTE	\$	50,000	\$
301 Altamahaw-Ossipee Fire Department Parking Lot	Requirements	\$	50,000NR	\$
Provides a grant to the Altamahaw-Ossipee Volunteer Fire Department for parking lot paving.	Less: Receipts	\$ _	-	\$
Department for parking for paying.	Net Change FTE	\$	50,000	\$

Conference Report on the Base, Capital and Expansion Budget		FY 2021-22	FY 2022-23
302 American Legion Wayne Post 11 Repairs/Renovation	Requirements	\$ 250,000NR \$	5
Provides a grant to American Legion Wayne Post 11 for repairs and renovation.	Less: Receipts Net Change FTE	\$ \$ 250,000 \$	·
303 Amy's House Provides a grant to the Lincoln County Coalition Against Domestic Violence for Amy's House, a new domestic violence shelter.	Requirements Less: Receipts Net Change FTE	\$ 2,000,000NR \$ \$ \$ \$ 2,000,000 \$ \$	<u> </u>
304 Anson County Economic Development Facilities	Requirements	\$ 8,000,000NR \$	\$
Provides a grant to Anson County for economic development of county facilities.	Less: Receipts Net Change FTE	\$ <u>-</u> \$ \$ \$ \$ \$ \$ \$ \$ \$ \$ \$ \$ \$ \$ \$ \$ \$ \$ \$	·
305 Ansonville Volunteer Fire Department	Requirements	\$ 30,000NR \$	5
Provides a grant to Ansonville Volunteer Fire Department, Inc. for equipment.	Less: Receipts Net Change FTE	\$ <u>-</u> \$ \$ 30,000 \$	·
306 Ashe County Agriculture Center Provides a grant to Ashe County for the construction of a new agriculture center.	Requirements Less: Receipts Net Change	\$ 2,500,000NR \$ \$ \$ \$ 2,500,000	<u> </u>
	FTE	-	
307 Asheboro Fire Station	Requirements	\$ 1,900,000NR \$	3
Provides a grant to the City of Asheboro for a new fire station.	Less: Receipts Net Change FTE	\$ \$ 1,900,000	
308 Autryville Paving	Requirements	\$ 205,430NR \$	5
Provides a grant to the Town of Autryville for paving of town roadways.	Less: Receipts Net Change FTE	\$ \$ 205,430	·
309 Avery County DSS	Requirements	\$ 800,000NR \$	3
Provides a grant to Avery County for the renovation of the DSS facility.	Less: Receipts Net Change FTE	\$ <u>-</u> \$ 800,000	·
310 Avery County Parole & Probation	Requirements	\$ 600,000NR \$	5
Provides a grant to Avery County for the renovation of the	Less: Receipts	\$	s
parole and probation offices.	Net Change FTE	\$ 600,000	<u> </u>
311 Be Pro Be Proud	Requirements	\$ 5,000,000NR \$	
Provides funding to the Department of Labor for the Be Pro Be Proud workforce development pilot program.	Less: Receipts Net Change FTE	\$ <u>-</u> \$ \$ 5,000,000	
312 Belmont Community Recreation Center Provides a grant to the City of Belmont for a new recreation center.	Requirements Less: Receipts Net Change FTE	\$ 1,500,000 NR \$ \$ - \$ \$ \$ 1,500,000 \$	<u> </u>
313 Benson American Legion	Requirements	\$ 175,000NR \$	5
Provides a grant to the Benson American Legion for paving.	Less: Receipts Net Change FTE	\$ <u>-</u> \$ \$ 175,000 \$	<u> </u>

Conference Report on the Base, Capital and Expansion Budget	t		FY 2021-22	FY	2022-23
314 Benson Health Paving Provides a grant to Benson Health for parking lot paving.	Requirements Less: Receipts Net Change FTE	\$ \$	100,000 NR - 100,000	\$ \$ \$	- - - -
315 Bladen County Sheriff's Office Training Facility Provides a grant to the Bladen County Sheriff's Office for repairs and renovation of a training facility.	Requirements Less: Receipts Net Change FTE	\$ 	250,000NR - 250,000	\$ \$ \$	- - - -
316 Bridge to Recovery Provides a grant to Bridge to Recovery, Inc. for a new treatment facility.	Requirements Less: Receipts Net Change FTE	\$ \$	1,300,000NR - 1,300,000	\$ \$ \$	- - - -
317 Brunswick Christian Recovery Center Provides a grant to Christian Recovery Centers, Inc. for a new treatment facility at Brunswick Christian Recovery Center.	Requirements Less: Receipts Net Change FTE	\$ \$	1,100,000NR - 1,100,000	\$ \$ \$	- - -
318 Buladean Community Foundation Provides a grant to the Buladean Community Foundation for capital improvements.	Requirements Less: Receipts Net Change FTE	\$ \$	250,000NR - 250,000	\$ \$ \$	- - - -
319 Burke County Arts Council Provides a grant to the Burke County Arts Council for capital improvements.	Requirements Less: Receipts Net Change FTE	\$ \$	20,000NR - 20,000 -	\$ \$ \$	- - -
320 Burke County EMS Station Provides a grant to Burke County for the construction of a new EMS station.	Requirements Less: Receipts Net Change FTE	\$ \$	650,000 NR - 650,000	\$ \$ \$	- - - -
321 Burke County Regional Substance Abuse Treatment Facility Provides a grant to Burke County for the construction of a new substance abuse treatment facility.	Requirements Less: Receipts Net Change FTE	\$ 	3,250,000NR - 3,250,000	\$ \$	- - - -
322 Burke County Veterans Memorial Provides a grant to Burke County for a memorial commemorating those killed in action overseas.	Requirements Less: Receipts Net Change FTE	\$ _ \$	15,000NR - 15,000	\$ \$	- - - -
323 Burnsville Volunteer Fire Department Provides a grant to Burnsville Volunteer Fire and Rescue, Inc. for equipment.	Requirements Less: Receipts Net Change FTE	\$ \$	30,000NR - 30,000	\$ \$ \$	- - - -
324 Business High Point Provides a grant to the Business High Point, Inc. for repairs and renovations.	Requirements Less: Receipts Net Change FTE	\$ _ \$	500,000NR - 500,000 -	\$ \$ \$	- - - -
325 Cabarrus County Regional Behavioral Health Crisis Service Center Provides a grant to Cabarrus County for a new regional behavioral health crisis service center.	Requirements Less: Receipts Net Change FTE	\$ \$\$	17,000,000NR - 17,000,000	\$ \$ \$	13,000,000NR - 13,000,000

Conference Report on the Base, Capital and Expansion Budget	İ		FY 2021-22	FY 2	2022-23
326 Cain Center for the Arts Provides a grant to the Cain Center for the Arts for a new performing arts center.	Requirements Less: Receipts Net Change FTE	\$ 	2,500,000NR - 2,500,000 -	\$ \$	- - -
327 Caldwell County 911 Center Provides a grant to Caldwell County for a new 911 center.	Requirements Less: Receipts Net Change FTE	\$ \$	8,500,000NR - 8,500,000	\$ \$	- - -
328 Caldwell County Ambulance Provides a grant to Caldwell County for a new ambulance.	Requirements Less: Receipts Net Change FTE	\$ 	275,000NR - 275,000 -	\$ \$	- - -
329 Caldwell County Animal Shelter Provides a grant to Caldwell County for the construction of a new animal shelter.	Requirements Less: Receipts Net Change FTE	\$ \$	5,000,000NR - 5,000,000	\$ \$ 	- - - -
330 Caldwell County R&R Provides a grant to Caldwell County for repairs and renovations of county facilities.	Requirements Less: Receipts Net Change FTE	\$ \$	3,000,000NR - 3,000,000	\$ \$	- - - -
331 Caldwell County Sheriff's Office Bearcat Provides a grant to the Caldwell County Sheriff's Office for a Bearcat tactical response unit.	Requirements Less: Receipts Net Change FTE	\$ \$	350,000NR - 350,000	\$ \$	- - - -
332 Camden County Boat Ramps Provides a grant to Camden County for repairs and replacement of boat ramps.	Requirements Less: Receipts Net Change FTE	\$ \$	100,000 NR - 100,000	\$ \$	- - - -
333 Cape Fear Regional Theatre Provides a grant to the Cape Fear Regional Theatre at Fayetteville, Inc. for the renovation and transformation of the theatre.	Requirements Less: Receipts Net Change FTE	\$ 	5,000,000NR - 5,000,000	\$ \$ 	- - - -
334 Carolina Civic Center Foundation Provides a grant to the Carolina Civic Center Foundation for the annexation of the historic theater.	Requirements Less: Receipts Net Change FTE	\$ 	150,000NR - 150,000	\$ \$ *	- - - -
335 Carolina Land and Lakes Warehouse Provides a grant to Carolina Land and Lakes Research Conservation & Development for a new warehouse.	Requirements Less: Receipts Net Change FTE	\$ _ \$	1,500,000NR - 1,500,000	\$ \$	- - - -
336 Carolina Museum of the Marine Provides a grant to the Carolina Museum of the Marine nonprofit for the construction of a museum near Camp Lejeune commemorating the legacy of Marines and Sailors who served in the Carolinas. The total authorized for the project is \$26 million.	Requirements Less: Receipts Net Change FTE	\$ \$	13,000,000NR - 13,000,000 -	\$ \$	13,000,000NR - 13,000,000
337 Carteret County Boat Ramp Provides a grant to Carteret County for the completion of boat ramps.	Requirements Less: Receipts Net Change FTE	\$ \$	2,500,000NR - 2,500,000 -	\$ \$	- - - -

Conference Report on the Base, Capital and Expansion Budget	:	FY 2021-22 FY 2022-23	<u>3</u>
338 Cherokee County Main EMS Station	Requirements	\$ 1,200,000NR \$	-
Provides a grant to Cherokee County for the construction of a main EMS station.	Less: Receipts Net Change FTE	\$ - \$ - \$ - \$ \$ \$ \$ \$ \$ \$ \$ \$ \$ \$ \$ \$ \$ \$ \$ \$ \$ \$ \$ \$ \$ \$ \$ \$ \$ \$ \$ \$ \$ \$ \$ \$ \$ \$ \$ \$ \$ \$ \$ \$ \$ \$ \$ \$ \$ \$ \$ \$ \$	<u>-</u> -
339 Cherokee County West EMS Station	Requirements	\$ 500,000NR \$	
Provides a grant to Cherokee County for the construction of a new EMS station for the western portion of the county.	Less: Receipts Net Change FTE	\$ 500,000 \$ -	<u>-</u> -
340 City of Asheboro Downtown Facilities	Requirements	\$ 1,500,000NR \$	-
Provides a grant to the City of Asheboro for repairs and renovations of downtown facilities.	Less: Receipts Net Change FTE	\$ \$ \$ 1,500,000 \$	<u>-</u> -
341 City of Cherryville Recreation Department Storage	Requirements	\$ 22,800NR \$	-
Provides a grant to the City of Cherryville for a storage facility at the recreation department.	Less: Receipts Net Change FTE	\$ \$ \$ 22,800 \$	 -
342 City of Fayetteville Old City Hall	Requirements	\$ 250,000NR \$	
Provides a grant to the City of Fayetteville for rehabilitation of	Less: Receipts	\$\$	-
the old City Hall.	Net Change FTE	\$ 250,000 \$	-
343 City of Lowell Public Works Facility	Requirements	\$ 2,000,000NR \$	-
Provides a grant to the City of Lowell for a new public works	Less: Receipts	\$\$	
facility.	Net Change FTE	\$ 2,000,000 \$	-
344 City of Monroe Downtown Facilities	Requirements	\$ 250,000NR \$	-
Provides a grant to the City of Monroe for repairs and renovations of downtown facilities.	Less: Receipts Net Change FTE	\$ <u>-</u> \$ <u>-</u> \$ 250,000 \$	
345 City of Rockingham Downtown Improvements	Requirements	\$ 300,000NR \$	
Provides a grant to the City of Rockingham for capital	Less: Receipts	\$\$	
improvements of downtown.	Net Change FTE	\$ 300,000 \$	-
346 City of Rutherfordton Downtown Facilities	Requirements	\$ 200,000NR \$	-
Provides a grant to the City of Rutherfordton for repairs and renovations of downtown facilities.	Less: Receipts	\$\$	
removations of downtown facilities.	Net Change FTE	\$ 200,000 \$	-
347 City of Winston-Salem Senior Services Building	Requirements	\$ 5,000,000NR \$	
Provides a grant to the City of Winston-Salem for the construction of a new senior services building.	Less: Receipts	\$\$	
construction of a new senior services building.	Net Change FTE	\$ 5,000,000 \$ -	-
348 Clay County 911 Center	Requirements	\$ 2,000,000NR \$	-
Provides a grant to Clay County for a new 911 Call Center.	Less: Receipts Net Change	\$ <u>-</u> \$ <u>-</u> \$	
	FTE	Ψ ∠,000,000 Φ -	-
349 Clemmons Fire Department Equipment	Requirements	\$ 821,330NR \$	-
Provides a grant to the Clemmons Fire Department, Inc. for equipment.	Less: Receipts	\$ - \$	
очиршен.	Net Change FTE	\$ 821,330 \$	-

Conference Report on the Base, Capital and Expansion Budget	İ	FY 2021-22 FY 2022-23
350 Cleveland County Sheriff Mobile Command Unit Provides a grant to Cleveland County for a new mobile command unit for the Sheriff's Office.	Requirements Less: Receipts Net Change FTE	\$ 450,000 NR \$ - \$ - \$ - \$ 450,000 \$ -
351 Cleveland County Student Center Provides a grant to Cleveland County for a new student center.	Requirements Less: Receipts Net Change FTE	\$ 11,000,000NR \$ - \$ - \$ 11,000,000 \$ -
352 Columbus County EMS and 911 Center Provides a grant to Columbus County for a new EMS and 911 center.	Requirements Less: Receipts Net Change FTE	\$ 5,000,000 NR \$ - \$ - \$ 5,000,000 \$ -
353 Columbus County Garage Provides a grant to Columbus County for a new county garage.	Requirements Less: Receipts Net Change FTE	\$ 250,000 NR \$ - \$ - \$ 250,000 \$ -
354 Columbus County Sheriff's Office Provides a grant to Columbus County for a new sheriff's office.	Requirements Less: Receipts Net Change FTE	\$ 10,000,000NR \$ - \$ - \$ 10,000,000 \$ -
355 Cooleemee RiverPark Bridge Provides a grant to the Town of Cooleemee for a new pedestrian bridge at Cooleemee RiverPark.	Requirements Less: Receipts Net Change FTE	\$ 250,000 NR \$ - \$ - \$ - \$ 250,000 \$ -
356 Coordinated Development Grant - City of Washington Provides a grant to the City of Washington for disbursement to the Washington-Warren Airport Advisory Board for the purpose of modernizing the Washington-Warren Airport.	Requirements Less: Receipts Net Change FTE	\$ 10,000,000NR \$ 10,000,000NR \$ <u>-</u> \$ <u>-</u> \$ 10,000,000 \$ 10,000,000
 357 Crossroads of America - Dunn/Four Oaks Job Training Facilities Provides a grant to I-95/I-40 Crossroads of America Economic Development Alliance, Inc. for new training facilities. 	Requirements Less: Receipts Net Change FTE	\$ 1,200,000NR \$ - \$ - \$ - \$ 1,200,000 \$ -
358 Cumberland County Fire Chiefs' Association Provides a grant to Cumberland County Fire Chiefs' Association, Inc. for capital expansion for volunteer fire departments.	Requirements Less: Receipts Net Change FTE	\$ 1,000,000 NR \$ - \$ - \$ 1,000,000 \$ -
359 Davie County Industrial Park Infrastructure Provides a grant to Davie County for infrastructure improvements at the Farmington Road Industrial Park.	Requirements Less: Receipts Net Change FTE	\$ 1,125,000NR \$ - \$ - \$ 1,125,000 \$ -
360 Digital Engineering Provides funding to the UNC System Office for the Center for Digital Engineering.	Requirements Less: Receipts Net Change FTE	\$ 5,000,000 NR \$ - \$ - \$ - \$ 5,000,000 \$ -
361 Duplin County Emergency Management Facility Provides a grant to Duplin County for the construction of an emergency services management facility.	Requirements Less: Receipts Net Change FTE	\$ 7,000,000NR \$ - \$ - \$ - \$ 7,000,000 \$ -

Conference Report on the Base, Capital and Expansion Budget	:	FY 2021-22	FY 2022-23
362 Duplin County Services for the Aged Provides a grant to Duplin County Services for the Aged to construct a new facility for seniors and veterans.	Requirements Less: Receipts Net Change FTE		\$ \$ \$
363 Duplin County Sheriff's Office Detention Facility Expansion Provides a grant to Duplin County to expand the Sheriff's Office detention facility.	•	21,300,000NR - 21,300,000	\$ \$ \$
364 Duplin County Veterans Museum Elevator Provides a grant to the Duplin County Veterans Museum for a new elevator.	Less: Receipts	37,500NR 5 = 37,500	\$ \$ \$
365 Duplin County Veterans Museum Mural Provides a grant to the Duplin County Veterans Museum for a mural.	Less: Receipts	25,000NR - 25,000	\$ \$
366 East Burke Christian Ministries Provides a grant to East Burke Christian Ministries for capital improvements.	Less: Receipts	25,000NR - 25,000	\$ \$
367 East Lincoln Fire Department/EMS/Sheriff Emergency Center Provides a grant to the East Lincoln Fire Department, Inc. for a new consolidated emergency center.	Less: Receipts	5,700,000 NR 5 - 5,700,000	\$ \$ \$
368 Eastern NC Food Commercialization Center Provides a grant to the Eastern NC Food Commercialization Center for a new food center.	Less: Receipts	4,000,000NR 4,000,000	\$ \$ \$
369 Edenton Historical Commission - Kadesh Church Provides a grant to the Edenton Historical Commission for repairs and renovation of the Kadesh Church.		2,000,000NR 2,000,000	\$ \$ \$
370 Eli Whitney Community Recreation Center R&R Provides a grant to the Eli Whitney Recreation Center for repairs and renovation of the center.	Less: Receipts	75,000NR - 75,000	\$ \$ \$
371 Elizabeth City Sidewalks Provides a grant to the City of Elizabeth City for sidewalk improvements.	Less: Receipts	250,000 NR 5	\$ \$ \$
372 Ellerbe Demolition Provides a grant to the Town of Ellerbe for demolition projects.	Less: Receipts	500,000NR 5 500,000	\$ \$ \$
373 Falcon Children's Home and Family Services Equipment Provides a grant to Falcon Children's Home and Family Services for equipment.	Less: Receipts	45,000NR - 45,000	\$ \$ \$

Conference Report on the Base, Capital and Expansion Budget	:		FY 2021-22	FY 2022-23
374 Farm, Food, and Family Education Center	Requirements	\$ \$	16,000,000NR	
Provides a grant to Randolph County for the Farm, Food, and Family Education Center.	Less: Receipts Net Change FTE	\$_ \$	16,000,000	\$
375 Fascinate-U Children's Museum Provides a grant to the Fascinate-U Children's Museum for capital expansion planning.	Requirements Less: Receipts Net Change FTE	\$ \$_ \$	250,000NR - 250,000 -	\$ - \$ - \$ -
376 Fayetteville Historic Building Renovation Provides a grant to the City of Fayetteville for repairs and renovation of a historic building.	Requirements Less: Receipts Net Change FTE	\$ \$_ \$	2,700,000NR - 2,700,000 -	\$ - \$ - \$ -
377 Fayetteville Homeless Center Provides a grant to the City of Fayetteville for a homeless center.	Requirements Less: Receipts Net Change FTE	\$ _ \$	1,000,000NR - 1,000,000	\$ - \$ <u>-</u> \$ -
378 Fayetteville MLK Park Provides a grant to the Fayetteville/Cumberland County Dr. Martin Luther King, Jr. Committee to complete the development of the Martin Luther King, Jr. park.	Requirements Less: Receipts Net Change FTE	\$ \$_ \$	2,500,000NR - 2,500,000	\$ - \$ <u>-</u> \$ -
379 FeedNC Provides a grant to FeedNC for food bank expansion in Mooresville.	Requirements Less: Receipts Net Change FTE	\$ _ \$	2,000,000NR - 2,000,000	\$ - \$ \$ -
380 First Contact Ministries Provides a grant to First Contact Ministries, Inc. for the construction of a new substance abuse treatment facility.	Requirements Less: Receipts Net Change FTE	\$ \$_ \$	- - - -	\$ 1,500,000NR \$ - \$ 1,500,000
381 Florence Crittenton Services, Inc. Relocation Provides a grant to Florence Crittenton Services, Inc., a nonprofit organization that provides support for young women in need, for facilities and equipment.	Requirements Less: Receipts Net Change FTE	\$ \$_ \$	2,200,000NR - 2,200,000	\$ - \$ - \$ -
382 Food Bank of Central and Eastern North Carolina Provides a grant to the Food Bank of Central and Eastern North Carolina for a new food bank.	Requirements Less: Receipts Net Change FTE	\$ \$_ \$	750,000NR - 750,000 -	\$ - \$ - \$ -
383 Food for Families Provides a grant to Food for Families of Union County for the construction of a storage building.	Requirements Less: Receipts Net Change FTE	\$ \$_ \$	1,500,000NR - 1,500,000 -	\$ \$ \$
384 Foothills Conservancy Provides a grant to Foothills Conservancy of North Carolina, Inc. for planning and development of Oak Hill Community Park.	Requirements Less: Receipts Net Change FTE	\$ \$_ \$	200,000NR - 200,000	\$ - \$ <u>-</u> \$ -
385 Gaston Aquatics Provides a grant to the Gaston Aquatics for pool construction with a 3:1 match requirement in FY 2021-22 and a 1:1 match requirement in FY 2022-23.	Requirements Less: Receipts Net Change FTE	\$ _ \$	3,000,000NR - 3,000,000	\$ 1,000,000NR \$ - \$ 1,000,000

Conference Report on the Base, Capital and Expansion Budget		ļ	FY 2021-22	FY	2022-23
386 Gaston Community Foundation	Requirements	\$	1,000,000NR	\$	1,000,000NR
Provides a grant to the Gaston Community Foundation for the construction of a new business center with a 1:1 match requirement.	Less: Receipts Net Change FTE	\$ \$	1,000,000	\$ \$	1,000,000
387 Gaston County Family YMCA Provides a grant to Gaston County Family YMCA for capital expenditures, repairs and renovations, and youth programming. Of the \$1.5 million grant, Warlick Family YMCA is to receive \$500,000 with a 1:1 match requirement.	Requirements Less: Receipts Net Change FTE	\$ \$ \$	1,500,000NR - - 1,500,000 -	\$ \$	- - - -
388 Gates County Community Center Upgrades	Requirements	\$	250,000NR	\$	-
Provides a grant to Gates County for upgrades to the community center.	Less: Receipts Net Change FTE	\$ \$	250,000	\$ \$	<u>-</u> - -
389 Gateway of Hope Addiction Recovery Center	Requirements	\$	1,000,000NR	\$	-
Provides a grant to Gateway of Hope Addiction Recovery Center for a new treatment facility.	Less: Receipts Net Change FTE	\$ \$	1,000,000	\$ \$	<u>-</u> - -
390 Grady-Outlaw Library	Requirements	\$	25,000NR	\$	-
Provides a grant to Grady-Outlaw Library and Historical Association Incorporated for renovations of the public library.	Less: Receipts Net Change FTE	\$ \$	25,000 -	\$ \$	<u>-</u> - -
391 Granite Falls Recreation Center Parking Lot	Requirements	\$	180,000NR	\$	-
Provides a grant to the Town of Granite Falls for paving of the recreation center parking lot.	Less: Receipts Net Change	\$ \$	180,000	\$ \$	- <u>-</u>
	FTE		-		-
392 Greene County EMS	Requirements Less: Receipts	\$ \$	400,000NR	\$ \$	-
Provides a grant to Greene County for a new EMS station.	Net Change FTE	\$	400,000	\$	
393 Gulledge Volunteer Fire Department	Requirements	\$	30,000NR	\$	-
Provides a grant to Gulledge Volunteer Fire Department, Inc. for equipment.	Less: Receipts Net Change	\$ \$	30,000	\$ \$	-
394 Harrisburg Family YMCA	FTE Requirements	\$	1,000,000NR	¢	-
Provides a grant to the Harrisburg Family YMCA for the	Less: Receipts	\$	-	\$	-
construction of a new center.	Net Change FTE	\$	1,000,000	\$	- -
395 Haywood County Event Center	Requirements	\$	200,000NR		-
Provides a grant to Haywood County for lighting and parking lot improvements.	Less: Receipts	\$	200,000	\$	<u>-</u>
ot improvements.	Net Change FTE	Ą	200,000	Þ	-
396 Haywood County Pedestrian Walkway Provides a grant to Haywood County for a new pedestrian walkway.	Requirements Less: Receipts Net Change FTE	\$ \$	1,900,000NR - 1,900,000 -	\$ \$ \$	- - - -
397 Healing Transitions	Requirements	\$	5,000,000NR	\$	-
Provides a grant to Healing Transitions for the construction of a recovery center and purchase of recovery beds.	Less: Receipts Net Change FTE	\$ \$	5,000,000	\$ \$	

Conference Report on the Base, Capital and Expansion Budget			FY 2021-22	FY	2022-23
398 HELP Women and Child Resource Center Provides a grant H.E.L.P. Center, Inc. for renovations and equipment at the Women and Child Resource Center in Monroe.	Requirements Less: Receipts Net Change FTE	\$ \$_ \$	2,500,000NR - 2,500,000	\$ \$	- - -
399 Heroes Center Veteran Support Camp Provides a grant to the Heroes Center, a non-profit organization, for capital improvements.	Requirements Less: Receipts Net Change FTE	\$ \$_ \$	10,000NR - 10,000 -	\$ \$ \$	- - - -
400 High Point Sensory Garden Provides a grant to High Point Sensory Garden for capital improvements.	Requirements Less: Receipts Net Change FTE	\$ \$_ \$	150,000NR - 150,000	\$ \$ \$	- - - -
401 Holocaust Monument Provides a grant to the City of Greensboro for a memorial of the Holocaust.	Requirements Less: Receipts Net Change FTE	\$ \$_ \$	250,000NR - 250,000 -	\$ \$	- - - -
402 Holy Angels Provides a grant to Holy Angels to construct 3 homes that will house the patients served by the organization.	Requirements Less: Receipts Net Change FTE	\$ \$_ \$	5,000,000NR - 5,000,000 -	\$ \$ *	5,000,000NR - 5,000,000
403 Hope Alive, Inc. Provides a grant to Hope Alive, Inc. for the construction of a new treatment facility.	Requirements Less: Receipts Net Change FTE	\$ \$_ \$	- - - -	\$ \$	1,500,000NR - 1,500,000
404 Hugo Fire Department Provides a grant to Hugo Volunteer Fire Department and Rescue, Inc. for capital improvements.	Requirements Less: Receipts Net Change FTE	\$ \$_ \$	125,000NR - 125,000	\$ \$	- - -
405 I. Ellis Johnson Community Resource Center Provides a grant to Scotland County for repairs and renovations of the I. Ellis Johnson community resource center.	Requirements Less: Receipts Net Change FTE	\$ \$_ \$	500,000NR - 500,000	\$ \$	- - - -
406 Iredell County EMS Provides a grant to Iredell County EMS for new radio equipment.	Requirements Less: Receipts Net Change FTE	\$ \$_ \$	150,000NR - 150,000	\$ \$ 	- - -
407 Iredell County Fairgrounds Provides a grant to the Kiwanis Club of Statesville, Inc. for capital improves of the Iredell County fairgrounds.	Requirements Less: Receipts Net Change FTE	\$ \$_ \$	5,000,000NR - 5,000,000 -	\$ \$ 	- - - -
408 Iredell County Sheriff's Office Boat Provides a grant to Iredell County for a new boat for the Sheriff's Office.	Requirements Less: Receipts Net Change FTE	\$ \$_ \$	250,000NR - 250,000	\$ \$	- - - -
409 Iredell County Water Rescue Team Provides a grant to Iredell County for a water rescue team.	Requirements Less: Receipts Net Change FTE	\$ \$_ \$	556,994NR - 556,994 -	\$ \$ *	- - - -

Conference Report on the Base, Capital and Expansion Budget		FY 2021-22 FY 2	022-23
410 Johnston Health Enterprises	Requirements	\$ 1,679,519NR \$	
Provides a grant to Johnston Health Enterprises, Inc. a nonprofit healthcare organization, for the construction of mental health treatment beds. The total funding for the project is \$3.1 million, with the remaining \$1,420,482 provided by the Dorothea Dix Property Fund.	Less: Receipts Net Change FTE	\$ - \$ - \$	<u>-</u> - -
411 Jones County Library	Requirements	\$ 100,000NR \$	-
Provides a grant to Jones County for the renovation of the	Less: Receipts	\$ <u> </u>	-
public library.	Net Change FTE	\$ 100,000 \$ -	-
412 Kaleideum Museum	Requirements	\$ 3,800,000NR \$	-
Provides a grant to the Kaleideum Museum for exhibit design	Less: Receipts	\$ <u> </u>	-
and construction.	Net Change FTE	\$ 3,800,000 \$ -	-
413 Kernersville Fire Department Equipment	Requirements	\$ 200,000NR \$	-
Provides a grant to the Town of Kernersville for fire	Less: Receipts	\$	-
department equipment.	Net Change FTE	\$ 200,000 \$ -	- -
414 Laurinburg Fire Station	Requirements	\$ 920,000NR \$	-
Provides a grant to the City of Laurinburg for a new fire	Less: Receipts	\$	-
station.	Net Change FTE	\$ 920,000 \$	-
415 Lenoir-Rhyne University	Requirements	\$ 3,000,000NR \$	-
Provides a grant to Lenoir-Rhyne University for capital	Less: Receipts	\$	-
improvements.	Net Change FTE	\$ 3,000,000 \$ -	-
416 Lewisville Volunteer Fire Department Fire Engine	Requirements	\$ 650,000NR \$	-
Provides a grant to the Lewisville Volunteer Fire Department,	Less: Receipts	\$	-
Inc. for a new fire engine.	Net Change FTE	\$ 650,000 \$ -	-
417 Lilesville Volunteer Fire Department	Requirements	\$ 30,000NR \$	-
Provides a grant to Lilesville Volunteer Fire Department, Inc.	Less: Receipts	\$ <u> </u>	-
for equipment.	Net Change FTE	\$ 30,000 \$ -	-
418 Lincoln County Landfill	Requirements	\$ 1,750,000NR \$	-
Provides a grant to Lincoln County for landfill capital needs.	Less: Receipts	\$ <u> </u>	-
	Net Change FTE	\$ 1,750,000 \$ -	-
419 Lincoln County Sheriff Equipment	Requirements	\$ 200,000NR \$	-
Provides a grant to the Lincoln County Sheriff's Office for	Less: Receipts	\$	-
equipment.	Net Change FTE	\$ 200,000 \$ -	-
420 Lincoln Heights Community Center	Requirements	\$ 500,000NR \$	-
Provides a grant to Lincoln Heights Community Development	Less: Receipts	\$\$	-
Foundation for a new community center in Halifax County.	Net Change FTE	\$ 500,000 \$ -	-
421 Lumberton Gas Lines	Requirements	\$ 1,500,000NR \$	-
Provides a grant the City of Lumberton for new gas lines.	Less: Receipts	\$\$	-
	Net Change FTE	\$ 1,500,000 \$	-

Conference Report on the Base, Capital and Expansion Budget		FY 2021-22 FY 2022-23
422 Mable Smith Park Provides a grant to the City of Fayetteville for repairs and renovation of the Gilmore Therapeutic Center at Mable Smith Park.	Requirements Less: Receipts Net Change FTE	\$ 2,000,000NR \$ - \$ - \$ - \$ 2,000,000 \$ -
423 Maritime Museum Provides a grant to the Maritime Heritage Foundation to begin advance planning for a new Maritime Museum	Requirements Less: Receipts Net Change FTE	\$ 3,000,000NR \$ - \$ - \$ 3,000,000 \$ -
424 Martin/Edgecombe Counties Mobile Medical Unit Provides a grant to Martin & Edgecombe Counties for a mobile medical unit.	Requirements Less: Receipts Net Change FTE	\$ 500,000 NR \$ - \$ - \$ - \$ 500,000 \$ -
425 McDowell County Local Food Advisory Council Provides a grant to the McDowell County Local Food Advisory Council for completion of a food hub.	Requirements Less: Receipts Net Change FTE	\$ 75,000NR \$ - \$ - \$ - \$ 75,000 \$ -
426 McDowell County Recreation Center Provides a grant to McDowell County for repairs and renovations of the recreation center.	Requirements Less: Receipts Net Change FTE	\$ 4,500,000NR \$ - \$ - \$ - \$ 4,500,000 \$ -
427 Miracle League of the Triangle Provides a grant to Miracle League of the Triangle for the construction of a ballfield in Durham.	Requirements Less: Receipts Net Change FTE	\$ 950,000NR \$ - \$ - \$ - \$ 950,000 \$ -
428 Mitchell County Law Enforcement Center Provides a grant to Mitchell County for a new law enforcement center.	Requirements Less: Receipts Net Change FTE	\$ 5,000,000 NR \$ - \$ - \$ - \$ 5,000,000 \$ -
429 Montreat Cybersecurity Provides a grant to Montreat College for cybersecurity programs. The total amount authorized for the grant is \$30 million.	Requirements Less: Receipts Net Change FTE	\$ 15,000,000 NR \$ 15,000,000 NR \$ - \$ - 5 \$ 15,000,000 \$ 15,000,000
430 Morven Volunteer Fire Department Provides a grant to Morven Volunteer Fire Department, Inc. for equipment.	Requirements Less: Receipts Net Change FTE	\$ 30,000NR \$ - \$ - \$ - \$ 30,000 \$ -
431 Mount Holly Police Department Provides a grant to the Town of Mount Holly for the construction of a memorial plaza.	Requirements Less: Receipts Net Change FTE	\$ 800,000NR \$ - \$ - \$ - \$ 800,000 \$ -
432 Mountain Area Health Education Center Provides a grant to Mountain Area Health Education Center for the construction of a new parking deck.	Requirements Less: Receipts Net Change FTE	\$ 10,500,000 NR \$ - \$ - \$ 10,500,000 \$ -
433 Museum of Coastal Carolina and Ingram Planetarium Provides a grant to the Museum of Coastal Carolina and the Ingram Planetarium for repairs and renovations.	Requirements Less: Receipts Net Change FTE	\$ 392,000NR \$ - \$ - \$ - \$ 392,000 \$ -

Conference Report on the Base, Capital and Expansion Budge	t		FY 2021-22	FY	2022-23
434 My Kid's Club Provides a great to My Kid's Club for conital people	Requirements Less: Receipts	\$ \$	1,000,000NR	\$ \$	-
Provides a grant to My Kid's Club for capital needs.	Net Change FTE	\$	1,000,000	\$	
435 Myrover-Reese Fellowship Homes, Inc.	Requirements	\$	1,000,000NR	\$	-
Provides a grant to Myrover-Reese Fellowship Homes, Inc. for repairs and expansion of facilities.	Less: Receipts Net Change FTE	\$ \$	1,000,000	\$ \$	<u>-</u> - -
436 NC Civil War & Reconstruction History Center	Requirements	\$	29,800,000NR	\$	29,800,000NR
Provides a grant to the North Carolina Civil War & Reconstruction History Center Foundation for construction of the North Carolina Civil War History Center.	Less: Receipts Net Change FTE	\$ \$	29,800,000	\$ \$	29,800,000
437 NC Lions Club Vans	Requirements	\$	194,604NR	\$	_
Provides a grant to North Carolina Lions, Inc. for new eye and	Less: Receipts	\$	<u> </u>	\$	<u> </u>
hearing screening vans.	Net Change FTE	\$	194,604	\$	-
438 NC FFA Center		\$	1,500,000NR	¢	<u>-</u>
Provides a grant to the NC FFA to renovate the NC FFA	Requirements Less: Receipts	\$ \$	1,500,000NR	φ \$	- -
Center.	Net Change	\$	1,500,000	\$	-
	FTE		-		-
439 NC Marine Industrial Park	Requirements	\$	22,000NR	\$	-
Provides a grant to the NC Marine Industrial Park Authority for capital improvements at the Wanchese Marine Industrial Park.	Less: Receipts	<u>*</u> _	-	<u></u> *	<u>-</u>
capital improvements at the wanthese Manne industrial Fark.	Net Change FTE	\$	22,000	\$	-
440 Nine Mile Fire Department	Requirements	\$	30,000NR	\$	-
Provides a grant to Nine Mile Fire Department, Inc. for fire	Less: Receipts	\$	<u> </u>	\$	<u> </u>
safety equipment.	Net Change FTE	\$	30,000 -	\$	-
441 NC WWI Memorial	Requirements	\$	30,000NR	\$	-
Provides funding to the Department of Natural and Cultural Resources for a WWI veterans memorial by the North Carolina	Less: Receipts	\$ <u> </u>	-	<u></u> *_	<u> </u>
National Guard Museum Foundation.	Net Change FTE	\$	30,000	\$	-
442 Neighbors Feeding Neighbors Kitchen	Requirements	\$	75,000NR	\$	-
Provides a grant Neighbors Feeding Neighbors Food Ministry	Less: Receipts	\$	<u>-</u>	\$	<u> </u>
for a commercial kitchen.	Net Change	\$	75,000	\$	-
	FTE	_	<u>-</u>		-
443 North Carolina Troopers Association Mobile Commissary Provides a grant to the North Carolina Troopers Association	Requirements Less: Receipts	\$ \$	750,000NR	\$ \$	-
for an emergency mobile commissary.	Net Change	\$ <u></u>	750,000	*—	<u>-</u>
	FTE	·	-	•	-
444 North Carolina's Southeast Economic Development	Requirements	\$	5,000,000NR	\$	-
Provides a grant to North Carolina's Southeast Economic Development for capital improvements.	Less: Receipts	\$ <u> </u>	-	<u></u> *	<u>-</u>
Development for capital improvements.	Net Change FTE	\$	5,000,000	\$	-
445 North Wilkesboro Farmers Market	Requirements	\$	50,000NR	\$	_
Provides a grant to the Town of North Wilkesboro for capital	Less: Receipts	\$	-	\$	- -
improvements at the farmers market.	Net Change	\$	50,000	\$	-
	FTE		-		-

Conference Report on the Base, Capital and Expansion Budget		FY 2021-22	FY 2022-23
446 Northeast Regional School of Biotechnology and Agriscience	Requirements Less: Receipts	\$ 400,000NR \$	\$ \$
Provides funding to DPI for the Northeast Regional School of Biotechnology and Agriscience for capital improvements.	Net Change FTE	\$ 400,000	\$
447 Oak Hill Ruritan Club	Requirements	\$ 175,000NR	\$
Provides a grant to the Oak Hill Ruritan Club for capital	Less: Receipts	\$	\$
improvement to athletic facilities.	Net Change FTE	\$ 175,000	\$
448 One Place Multipurpose Facility	Requirements	\$ 8,000,000NR	\$
Provides a grant to One Place, a nonprofit organization, for a	Less: Receipts	\$	\$
multipurpose facility for children and families with space that is sensitive to those with trauma and special needs and that will serve as a staging area and shelter in times of disaster.	Net Change FTE	\$ 8,000,000 -	\$
449 Outer Banks DARE Challenge Treatment Facility	Requirements	\$ 900,000NR	\$
Expansion	Less: Receipts	\$	\$
Provides a grant to the Outer Banks DARE Challenge, Inc. for expansion of treatment facility.	Net Change FTE	\$ 900,000	\$
450 Pamlico County Library	Requirements	\$ 333,333NR	\$
Provides a grant to Friends of the Pamlico Library for capital	Less: Receipts	\$	\$
purposes at the Pamlico County Library.	Net Change FTE	\$ 333,333	\$
451 Partners in Learning	Requirements	\$ 4,752,992NR	\$
Provides a grant to Partners in Learning Child Development	Less: Receipts	\$	\$
and Family Resource Center for capital improvements.	Net Change FTE	\$ 4,752,992	\$
452 Peachland Volunteer Fire Department	Requirements	\$ 30,000NR	\$
Provides a grant to Peachland Volunteer Fire Department, Inc.	Less: Receipts	\$	\$
for equipment.	Net Change FTE	\$ 30,000	\$
453 Pender County Equipment	Requirements	\$ 130,000NR	\$
Provides a grant to Pender County for equipment.	Less: Receipts	\$	\$
	Net Change FTE	\$ 130,000	\$
454 Pender Adult Services	Requirements	\$ 200,000NR	\$
Provides a grant to Pender Adult Services, Inc. for capital	Less: Receipts	\$	\$
improvements.	Net Change FTE	\$ 200,000	\$
455 Perquimans Marine Industrial Park	Requirements	\$ 4,000,000NR	\$
Provides a grant to Perquimans County for the expansion of	Less: Receipts	\$	\$
the Perquimans Marine Industrial Park Basin.	Net Change FTE	\$ 4,000,000	\$
456 Piedmont Rescue Mission	Requirements	\$ 80,000NR	\$
Provides a grant to Piedmont Rescue Mission, Inc. for	Less: Receipts	\$	\$
construction of new family shelters.	Net Change FTE	\$ 80,000	\$
457 Polkton Volunteer Fire Department	Requirements	\$ 30,000NR	\$
Provides a grant to Polkton Volunteer Fire Department, Inc. for	Less: Receipts	\$	\$
equipment.	Net Change FTE	\$ 30,000	\$

Conference Report on the Base, Capital and Expansion Budget		FY 2021-22	FY 2022-23
458 POW Flags for State Capitol Grounds	Requirements \$	150,000NR	\$ -
Provides funding to the Department of Administration for the purchase of new flag poles, related equipment, and POW flags to be flown at the 20 downtown State Capitol locations.	Less: Receipts Net Change FTE		\$ <u>-</u> \$ -
459 Project Healing Waters	Requirements	70,000NR	\$ -
Provides a grant to Project Healing Waters Fly Fishing, Inc. for equipment.	Less: Receipts \$ Net Change \$ FTE		\$ <u>-</u> \$ -
460 Public Schools of Robeson County Planetarium and Science Center	Requirements Less: Receipts	* *	\$ - \$ -
Provides a grant to the Public Schools of Robeson County for the Southeastern North Carolina Planetarium and Science Center.	Net Change \$	5,000,000	\$ -
461 Railroad House	Requirements \$	100,000NR	\$ -
Provides a grant to the Railroad House Historical Association, Inc. for capital improvements to the Railroad House in Sanford.	Less: Receipts Net Change FTE		\$ <u>-</u> \$ -
462 Randolph Heritage Conservancy - NC Textile Museum	Requirements \$	1,000,000NR	\$ -
Provides a grant to Randolph Heritage Conservancy for the establishment of the NC Textile Museum.	Less: Receipts \$ Net Change \$ FTE	<u> </u>	\$ <u>-</u> \$ -
463 Richmond County Volunteer Fire Departments	Requirements \$	100,000NR	\$ -
Provides \$10,000 grants to each volunteer fire department in Richmond County for equipment.	Less: Receipts \$ Net Change \$ FTE	<u> </u>	\$ <u>-</u> \$ -
464 Robeson RCORP Consortium	Requirements \$	2,200,000NR	\$ -
Provides a grant to the Robeson RCORP Consortium for a	Less: Receipts		\$ -
new treatment facility.	Net Change \$	2,200,000	\$ -
465 Rosewood Fire Department	Requirements	100,000NR	\$ -
Provides a grant to Rosewood Fire Department, Inc. for capital improvements.	Less: Receipts Net Change FTE		\$ \$
466 Rowan Museum		20.000NR	e e
Provides a grant to the Rowan Museum for repairs and	Requirements Less: Receipts	-,	\$
renovation of the China Grove Roller Mill.	Net Change \$	20,000	\$ - -
467 Rutherfordton Fire/EMS Station	Requirements \$	500,000NR	\$ -
Provides a grant to the Town of Rutherfordton for a new	Less: Receipts		\$
fire/EMS station.	Net Change \$	500,000	\$ -
468 Salem Pregnancy Support Center	Requirements	,	\$ -
Provides a grant to the Salem Pregnancy Support Center, Inc. for renovations and equipment.	Less: Receipts		\$
ion romovationo and oquipmont.	Net Change \$	5 255,000 -	\$ - -
469 Salvation Army Picture Hope Campaign	Requirements	1,000,000NR	\$ -
Provides a grant to the Salvation Army for the construction of	Less: Receipts		\$
a crisis shelter to serve the populations of Cabarrus and Stanly counties.	Net Change \$	3 1,000,000 -	\$ - -

Conference Report on the Base, Capital and Expansion Budget	:	FY 2021-22	FY 2022-23
470 Sam F. Keziah American Legion Post 535 Community Center	Requirements Less: Receipts	\$ 250,000NR \$ -	\$ \$
Provides a grant to Sam F. Keziah American Legion Post 535 for a new facility.	Net Change FTE	\$ 250,000	\$
471 Samaritan Colony	Requirements	\$ 500,000NR	\$
Provides a grant to Samaritan Colony for the construction of a women's recovery center.	Less: Receipts Net Change FTE	\$ <u>-</u> \$ 500,000	\$ \$
472 Sampson County Disaster Relief Facility	Requirements	\$ 2,000,000NR	\$ -
Provides a grant to Sampson County for the construction of a new disaster relief facility.	Less: Receipts Net Change FTE	\$ \$ 2,000,000	\$ \$
473 Sampson County Emergency Management Facility	Requirements	\$ 3,500,000NR	\$ -
Provides a grant to Sampson County for the construction of	Less: Receipts	\$	\$
an emergency services management facility.	Net Change FTE	\$ 3,500,000	\$ - -
474 Sampson County History Museum	Requirements	\$ 50,000NR	\$ -
Provides a grant to the Sampson County History Museum for	Less: Receipts	\$	\$
capital improvements.	Net Change FTE	\$ 50,000	\$ -
475 Sampson County Sheriff's Office Storage	Requirements	\$ 1,000,000NR	\$ -
Provides a grant to the Sampson County Sheriff's Office for a	Less: Receipts	\$	\$
storage facility.	Net Change FTE	\$ 1,000,000 -	\$ -
476 Sampson County Water and Sewer	Requirements	\$ 9,000,000NR	\$ -
Provides a grant to Sampson County for water and sewer	Less: Receipts	\$	\$
infrastructure needs.	Net Change FTE	\$ 9,000,000	\$ -
477 Schiele Museum of Natural History	Requirements	\$ 1,000,000NR	\$ -
Provides a grant to the Schiele Museum of Natural History and	Less: Receipts	\$	\$
Planetarium for capital improvements.	Net Change FTE	\$ 1,000,000 -	\$ -
478 Scotland County - Laurel Hill Community	Requirements	\$ 500,000NR	\$ -
Provides a grant to Scotland County for a new multi-	Less: Receipts	\$	\$
generational facility in the Laurel Hill community.	Net Change FTE	\$ 500,000	\$ -
479 Scotland Neck Senior Center	Requirements	\$ 250,000NR	\$ -
Provides a grant to the Scotland Neck Business Association,	Less: Receipts	\$ <u>-</u>	\$
Inc. for repairs and renovation of the senior center.	Net Change FTE	\$ 250,000	\$ -
480 SEATech	Requirements	\$ 4,000,000NR	\$ -
Provides a grant to New Hanover County for capital	Less: Receipts	\$	\$
improvements at Southeast Area Technical High School.	Net Change FTE	\$ 4,000,000	\$ -
481 Senior Resources of Guilford Meal Delivery Van	Requirements	\$ 100,000NR	\$
Provides a grant to the Senior Resources of Guilford for a new	Less: Receipts	\$	\$
meal delivery van.	Net Change FTE	\$ 100,000	\$ - -

Conference Report on the Base, Capital and Expansion Budget	t		FY 2021-22	FY	2022-23
482 Severn Fire Department Provides a grant to Severn Volunteer Fire Department, Inc. for capital improvements.	Requirements Less: Receipts Net Change FTE	\$ \$_ \$	350,000NR - 350,000	\$ \$	- - -
483 Snow Camp Fire Department Provides a grant to Snow Camp Fire Department, Inc. for a new fire station.	Requirements Less: Receipts Net Change FTE	\$ \$_ \$	2,000,000NR - 2,000,000	\$ \$ \$	- - - -
484 Southeast Drainage Office Provides a grant to the Southeast Drainage Office, Inc. for capital improvements.	Requirements Less: Receipts Net Change FTE	\$ \$_ \$	300,000NR - 300,000	\$ \$ \$	- - - -
485 Spring Lake Civic Center Renovation Provides a grant to the Sandhills Family Heritage Foundation for renovation of the Spring Lake Civic Center.	Requirements Less: Receipts Net Change FTE	\$ \$_ \$	250,000NR - 250,000	\$ \$ \$	- - - -
486 Stanly County Agri-Civic Center Provides a grant to the Friends of the Agri-Civic Center for repairs and renovations.	Requirements Less: Receipts Net Change FTE	\$ _ \$	125,000NR - 125,000	\$ \$	- - - -
487 Sustainable Alamance Equipment Provides a grant to Sustainable Alamance, a nonprofit organization, for equipment.	Requirements Less: Receipts Net Change FTE	\$ \$_ \$	20,000NR - 20,000	\$ \$	- - - -
488 Swain County Fairground Improvements Provides a grant to Swain County for fairground capital improvements.	Requirements Less: Receipts Net Change FTE	\$ \$_ \$	250,000NR - 250,000	\$ \$ \$	- - - -
489 Swain County Recreation Center HVAC Provides a grant tot Swain County for HVAC upgrade at the recreation center.	Requirements Less: Receipts Net Change FTE	\$ \$_ \$	100,000NR - 100,000	\$ \$	- - - -
490 Stanly County Airport Provides a grant to Stanly County for the construction of a State Emergency Training Center at Stanly County Airport.	Requirements Less: Receipts Net Change FTE	\$ \$_ \$	14,000,000NR - 14,000,000	\$ \$	14,000,000NR - 14,000,000
491 Swain County Street Lighting and Sidewalk Improvements Provides a grant to Swain County for improvements to street lighting and sidewalks.	Requirements Less: Receipts Net Change FTE	\$ \$_ \$	200,000NR - 200,000	\$ \$ \$	- - - -
492 Sylva Public Restrooms Provides a grant to the Town of Sylva to construct public restrooms.	Requirements Less: Receipts Net Change FTE	\$ _ \$	250,000NR - 250,000	\$ \$ \$	- - - -
493 The Generator at Congdon Yards Provides a grant to Business High Point, Inc. for renovation of The Generator at Congdon Yards.	Requirements Less: Receipts Net Change FTE	\$ \$_ \$	2,802,000NR - 2,802,000	\$ \$	- - - -

Conference Report on the Base, Capital and Expansion Budge	et	FY 2021-22 FY 202	<u>2-23</u>
494 The Phoenix Center Provides a grant to Rape Crisis Volunteers of Cumberland County line for repairs and repositions of the The Phoenix	Requirements Less: Receipts	\$ 50,000NR \$ \$ \$	
County, Inc. for repairs and renovations of the The Phoenix Center in Fayetteville.	Net Change FTE	\$ 50,000 \$ -	
495 Tobacco Farm Life Museum	Requirements	\$ 50,000NR \$	
Provides a grant to Tobacco Farm Life Museum, Inc. for capital improvements.	Less: Receipts Net Change FTE	\$ 50,000 \$ -	
496 Town of Aberdeen Sportsplex Facility	Requirements	\$ 200,000NR \$	
Provides a grant to the Town of Aberdeen for a new sportsplex facility.	Less: Receipts Net Change FTE	\$ <u>-</u> \$ <u>-</u> \$ 200,000 \$	
497 Town of Archer Lodge Park Facilities	Requirements	\$ 850,000NR \$	
Provides a grant to the Town of Archer Lodge for capital	Less: Receipts	\$\$	
improvements of park facilities and land.	Net Change FTE	\$ 850,000 \$	
498 Town of Badin Marina Improvements	Requirements	\$ 1,000,000NR \$	
Provides a grant to the Town of Badin for marina improvements.	Less: Receipts Net Change	\$ <u>-</u> \$ <u>-</u> \$	
inprovemente.	FTE	- 1,000,000 -	
499 Town of Broadway Veteran Memorial	Requirements	\$ 50,000NR \$	
Provides a grant to the Town of Broadway for a veteran	Less: Receipts	\$ <u>-</u>	
memorial.	Net Change FTE	\$ 50,000 \$	
500 Town of Bryson City ATV	Requirements	\$ 12,000NR \$	
Provides a grant to the Town of Bryson City for an ATV.	Less: Receipts Net Change	\$\$ \$\$	
501 Town of Candor Downtown Facilities	FTE Requirements	\$ 300,000NR \$	
Provides a grant to the Town of Candor for repairs and	Less: Receipts	\$ - \$	
renovations of downtown facilities.	Net Change FTE	\$ 300,000 \$	
502 Town of Carthage R&R	Requirements	\$ 600,000NR \$	
Provides a grant to the Town of Carthage for repairs and	Less: Receipts	\$\$	
renovations of town facilities.	Net Change FTE	\$ 600,000 \$	
503 Town of Catawba Bridge Restoration	Requirements	\$ 400,000NR \$	
Provides a grant to the Town of Catawba for bridge	Less: Receipts	\$	
restoration.	Net Change FTE	\$ 400,000 \$ -	
504 Town of Catawba Sidewalks	Requirements	\$ 300,000NR \$	
Provides a grant to the Town of Catawba for sidewalk improvements.	Less: Receipts Net Change FTE	\$ \$ 300,000 \$	
505 Town of Chadhourn DS P		- 200 000 ND &	
505 Town of Chadbourn R&R Provides a grant to the Town of Chadbourn for repairs and	Requirements Less: Receipts	\$ 200,000NR \$ \$ - \$	
renovations of town facilities.	Net Change FTE	\$ 200,000 \$	

Conference Report on the Base, Capital and Expansion Budget	:	FY 2021-22	FY 2022-23
506 Town of Chocowinity Emergency Vehicle Provides a grant to the Town of Chocowinity for a new	Requirements Less: Receipts	\$ 360,212NR \$ -	\$ \$
emergency vehicle.	Net Change FTE	· —	\$
507 Town of Coats Community Building Renovation	Requirements	\$ 70,000NR	\$
Provides a grant to the Town of Coats for renovation of the community building.	Less: Receipts Net Change FTE	\$ <u>-</u> \$ 70,000	\$ \$
508 Town of Dallas Downtown Facilities	Requirements	\$ 100,000NR	\$ -
Provides a grant to the Town of Dallas for repairs and renovation of downtown facilities.	Less: Receipts Net Change FTE	\$ <u>-</u> \$ 100,000	\$ \$ -
509 Town of Dobbin Heights Community Center Renovation	Requirements	\$ 50,000NR	\$ -
Provides a grant to the Town of Dobbin Heights for renovation	Less: Receipts	\$	\$
of the community center.	Net Change FTE	\$ 50,000 -	\$ -
510 Town of Dover Community Center Upgrades	Requirements	\$ 135,000NR	\$ -
Provides a grant to the Town of Dover for community center	Less: Receipts	\$	\$
upgrades.	Net Change FTE	\$ 135,000 -	\$ -
511 Town of Drexel Grading and Site Prep	Requirements	\$ 2,000,000NR	\$ -
Provides a grant to the Town of Drexel for grading and site	Less: Receipts	\$	\$
preparation of an old brownfield site for business/ and industrial purposes.	Net Change FTE	\$ 2,000,000	\$ -
512 Town of Dunn Fuel System Relocation	Requirements	\$ 500,000NR	
Provides a grant to the Town of Dunn for relocation of an existing fuel system and new equipment.	Less: Receipts	· -	\$
existing fuel system and new equipment.	Net Change FTE	\$ 500,000 -	\$ -
513 Town of Erwin Community Building Renovation	Requirements	\$ 100,000NR	\$ -
Provides a grant to the Town of Erwin for renovation of the community building.	Less: Receipts	\$	\$
community building.	Net Change FTE	\$ 100,000 -	\$ -
514 Town of Fairfield Fire/EMS Expansion	Requirements	\$ 75,000NR	\$ -
Provides a grant to the Town of Fairfield for expansion of the	Less: Receipts	\$	\$
fire/EMS facility.	Net Change FTE	\$ 75,000	\$ -
515 Town of Falcon Town Hall Renovation	Requirements	\$ 55,000NR	\$ -
Provides a grant to the Town of Falcon for repairs and	Less: Receipts	\$ <u>-</u>	\$
renovation of town hall.	Net Change FTE	\$ 55,000 -	\$ -
516 Town of Four Oaks R&R	Requirements	\$ 1,500,000NR	\$ -
Provides a grant to the Town of Four Oaks for repairs and	Less: Receipts	\$	\$
renovation of downtown facilities.	Net Change FTE	\$ 1,500,000 -	\$ -
517 Town of Gibsonville Façade Removal	Requirements	\$ 750,000NR	\$
Provides a grant to the Town of Gibsonville to remove an	Less: Receipts	\$ <u>-</u>	\$
existing façade.	Net Change FTE	\$ 750,000	\$ -

Conference Report on the Base, Capital and Expansion Budge	et	FY 2021-22	FY 2022-23
518 Town of Green Level Community Center Provides a grant to the Town of Green Level for repairs and	Requirements Less: Receipts	\$ 90,000NR \$ -	\$ \$
renovation of the community center.	Net Change FTE	\$ 90,000	\$
519 Town of Hamlet Downtown Facilities	Requirements	\$ 250,000NR	\$
Provides a grant to the Town of Hamlet for repairs and renovation of downtown facilities.	Less: Receipts Net Change FTE	\$ <u>-</u> \$ 250,000	\$
520 Town of Haw River R&R	Requirements	\$ 50,000NR	\$
Provides a grant to the Town Haw River for repairs and renovation of town facilities.	Less: Receipts Net Change FTE	\$ <u>-</u> \$ 50,000	\$
521 Town of Hobgood Downtown Facilities	Requirements	\$ 250,000NR	\$
Provides a grant to the Town of Hobgood for repairs and	Less: Receipts	\$	\$
renovation of downtown facilities.	Net Change FTE	\$ 250,000 -	\$
522 Town of Hoffman Downtown Facilities	Requirements	\$ 10,000NR	\$
Provides a grant to the Town of Hoffman for repairs and	Less: Receipts	\$	\$
renovation of downtown facilities.	Net Change FTE	\$ 10,000 -	\$
523 Town of Kenly Fire Hydrants	Requirements	\$ 728,000NR	\$
Provides a grant to the Town of Kenly to replace 140 fire	Less: Receipts	\$	\$
hydrants.	Net Change FTE	\$ 728,000	\$
524 Town of Lansing Sidewalks and Public Space	Requirements	\$ 45,000NR	\$
Provides a grant to the Town of Lansing for sidewalk and public space improvements.	Less: Receipts Net Change	\$ <u>-</u> \$ 45,000	\$
525 Town of Liberty Downtown Excilities	FTE	* 75.000ND	¢
525 Town of Liberty Downtown Facilities Provides a grant to the Town of Liberty for renovation of	Requirements Less: Receipts	\$ 75,000NR \$ -	\$ \$
downtown facilities.	Net Change FTE	\$ 75,000	\$
526 Town of Liberty Museum	Requirements	\$ 50,000NR	\$
Provides a grant to the Town of Liberty for a new museum.	Less: Receipts	\$ -	\$
Ç	Net Change FTE	\$ 50,000	\$
527 Town of Lillington Downtown Facilities	Requirements	\$ 275,000NR	\$
Provides a grant to the Town of Lillington for repairs and	Less: Receipts	\$	\$
renovation of downtown facilities.	Net Change FTE	\$ 275,000	\$
528 Town of Linden Equipment	Requirements	\$ 30,000NR	\$
Provides a grant to the Town of Linden for equipment.	Less: Receipts	\$	\$
	Net Change FTE	\$ 30,000	\$
529 Town of Louisburg Civic Center Renovation	Requirements	\$ 750,000NR	\$
Provides a grant to the Town of Louisburg for repairs and	Less: Receipts	\$	\$
renovation of the civic center.	Net Change FTE	\$ 750,000	\$

Conference Report on the Base, Capital and Expansion Budget	:	FY 2021-22	FY 2022-23
530 Town of Mebane Transload Facility	Requirements	\$ 2,600,000NR	\$ -
Provides a grant to the Town of Mebane for a new transload facility.	Less: Receipts Net Change FTE	\$ <u>-</u> \$ 2,600,000	\$
531 Town of Micro Community Center	Requirements	\$ 350,000NR	\$ -
Provides a grant to the Town of Micro for a new community center.	Less: Receipts Net Change FTE	\$ <u>-</u> \$ 350,000	\$ <u>-</u>
532 Town of Middlesex Police Department Renovation	Requirements	\$ 15,000NR	\$ -
Provides a grant to the Town of Middlesex Police Department for renovation of the police station.	Less: Receipts Net Change FTE	\$ <u>-</u> \$ 15,000	\$ \$
533 Town of Newport Sidewalks	Requirements	\$ 250,000NR	\$ -
Provides a grant to the Town of Newport for sidewalk	Less: Receipts	\$	\$
improvements.	Net Change FTE	\$ 250,000 -	\$ - -
534 Town of Norman Downtown Facilities	Requirements	\$ 10,000NR	\$ -
Provides a grant to the Town of Norman for repairs and renovation of downtown facilities.	Less: Receipts	\$	\$
renovation of downtown facilities.	Net Change FTE	\$ 10,000 -	\$ - -
535 Town of Oak Ridge - Heritage Farm Park	Requirements	\$ 50,000NR	\$ -
Provides a grant to the Town of Oak Ridge to develop the new Heritage Park to honor veterans.	Less: Receipts	\$	\$
Hemage Fair to honor veterans.	Net Change FTE	\$ 50,000 -	-
536 Town of Pembroke Fire Engine	Requirements	\$ 600,000NR	\$ -
Provides a grant to the Town of Pembroke for a new fire	Less: Receipts	\$	\$
engine.	Net Change FTE	\$ 600,000	\$ -
537 Town of Pilot Mountain Infrastructure	Requirements	\$ 1,000,000NR	\$ -
Provides a grant to the Town of Pilot Mountain for infrastructure improvements.	Less: Receipts	\$	\$
illiastructure improvements.	Net Change FTE	\$ 1,000,000	\$ -
538 Town of Pine Level Ballfield Bathrooms	Requirements	\$ 75,000NR	\$ -
Provides a grant to the Town of Pine Level for renovation and additions to ballfield bathrooms.	Less: Receipts	\$	\$
additions to bailled bathlooms.	Net Change FTE	\$ 75,000	\$ - -
539 Town of Princeton Community Center	Requirements	\$ 500,000NR	\$ -
Provides a grant to the Town of Princeton for a new community center.	Less: Receipts	\$	\$
community center.	Net Change FTE	\$ 500,000 -	\$ -
540 Town of Ranlo Infrastructure Improvements	Requirements	\$ 3,592,750NR	
Provides a grant to the Town of Ranlo for ADA accessibility upgrades of sidewalks and infrastructure improvements.	Less: Receipts	\$	\$
	Net Change FTE	\$ 3,592,750 -	\$ -
541 Town of Rowland Train Depot	Requirements	\$ 300,000NR	\$ -
Provides a grant to the Town of Rowland for repairs and renovation of the train depot.	Less: Receipts Net Change	\$ <u>-</u> \$ 300,000	\$
·	FTE	-	-

Conference Report on the Base, Capital and Expansion Budget	t	FY 2021-22	FY 2022-23
542 Town of Sanford Depot Park	Requirements	\$ 500,000NR	\$
Provides a grant to the Town of Sanford for capital	Less: Receipts	\$ <u> </u>	\$
improvements at depot park.	Net Change	\$ 500,000	\$
	FTE	-	
543 Town of Sanford Mural Project	Requirements	\$ 10,000NR	\$
Provides a grant to the Town of Sanford for a mural project.	Less: Receipts Net Change	\$ \$ 10,000	\$ \$
	FTE	5 10,000	Ф
544 Town of Seagrove Renovation of Lucks Cannery	Requirements	\$ 1,300,000NR	¢
Provides a grant to the Town of Seagrove to renovate the	Less: Receipts	\$ 1,500,0001410	\$
Lucks Cannery.	Net Change	\$ 1,300,000	\$
	FTE	-	
545 Town of Shelby Trails	Requirements	\$ 2,000,000NR	\$
Provides a grant to the Town of Shelby for trail improvements.	Less: Receipts	\$	\$
	Net Change	\$ 2,000,000	\$
	FTE	-	
546 Town of Smithfield Amphitheatre Restoration	Requirements	\$ 989,500NR	
Provides a grant to the Town of Smithfield for repairs and renovation of the amphitheater.	Less: Receipts	\$	\$
renovation of the amphitheater.	Net Change FTE	\$ 989,500	\$
547 Tayun of Creithfield Calcale Dad Improvements/Darking		- 500 000 ND	•
547 Town of Smithfield Splash Pad Improvements/Parking	Requirements	\$ 536,330NR \$ -	\$ ¢
Provides a grant to the Town of Smithfield for improvements to the splash pad and parking lot paving.	Less: Receipts Net Change	\$ 536,330	\$
	FTE	-	•
548 Town of Spindale EMS Base Expansion	Requirements	\$ 500,000NR	\$
Provides a grant to the Town of Spindale for expansion of the	Less: Receipts	\$ -	\$
EMS base.	Net Change	\$ 500,000	\$
	FTE	-	
549 Town of Spring Lake Parks and Recreation	Requirements	\$ 200,000NR	\$
Provides a grant to the Town of Spring Lake for parks and	Less: Receipts	\$	\$
recreation improvements and repairs.	Net Change	\$ 200,000	\$
	FTE	-	
			_
550 Town of Spring Lake Veteran Memorial Park	Requirements	\$ 110,000NR	\$
Provides a grant to the Town of Spring Lake for repairs and completion of the Spring Lake Veteran Memorial Park.	Less: Receipts Net Change	\$ \$ 110,000	\$
	FTE	₩ 110,000	Ψ
551 Town of Stanley Downtown Facilities	Requirements	\$ 100,000NR	\$
Provides a grant to the Town of Stanley for repairs and	Less: Receipts	\$ 100,000NR	\$
renovation of downtown facilities.	Net Change	\$ 100,000	\$
	FTE	-	
552 Town of Swansboro Emergency Management Center	Requirements	\$ 6,000,000NR	\$
Provides a grant to the Town of Swansboro for a new	Less: Receipts	\$	\$
emergency management center.	Net Change	\$ 6,000,000	\$
	FTE	-	
553 Town of Swansboro Sidewalks	Requirements	\$ 100,000NR	\$
Provides a grant to the Town of Swansboro for sidewalk	Less: Receipts	\$	\$
improvements.	Net Change	\$ 100,000	\$
	FTE	-	

Conference Report on the Base, Capital and Expansion Budget	:		FY 2021-22	FY 2	2022-23
554 Town of Topsail Beach Equipment Provides a grant to the Town of Topsail Beach for equipment.	Requirements Less: Receipts Net Change FTE	\$ 	100,000NR - 100,000	\$ \$ \$	- - - -
555 Town of Valdese Public Safety Building Provides a grant to the Town of Valdese for a new public safety building.	Requirements Less: Receipts Net Change FTE	\$ \$	500,000NR - 500,000	\$ \$ *	- - - -
556 Town of Vass Sidewalks Provides a grant to the Town of Vass for sidewalk improvements.	Requirements Less: Receipts Net Change FTE	\$ 	50,000NR 50,000 -	\$ \$ \$	- - - -
557 Town of Wilkesboro Bridge Repairs Provides a grant to the Town of Wilkesboro for repairs to damaged bridges.	Requirements Less: Receipts Net Change FTE	\$ \$	400,000NR - 400,000 -	\$ \$ \$	- - - -
558 Town of Wilkesboro Community Common Bathrooms Provides a grant to the Town of Wilkesboro for new public bathrooms.	Requirements Less: Receipts Net Change FTE	\$ \$ \$	350,000NR - 350,000	\$ \$ \$	- - - -
559 Town of Wilson Mills Town Hall Provides a grant to the Town of Wilson Mills for a new town hall.	Requirements Less: Receipts Net Change FTE	\$ 	2,000,000NR - 2,000,000	\$ \$ \$	- - - -
560 TROSA Expansion Provides a grant to TROSA to expand into the Triad area.	Requirements Less: Receipts Net Change FTE	\$ 	11,000,000NR - 11,000,000	\$ \$ \$	- - - -
561 Unionville Fire Department Equipment Provides a grant to Unionville Fire Department, Inc. for equipment.	Requirements Less: Receipts Net Change FTE	\$ 	100,000NR - 100,000	\$ \$ \$	- - - -
562 University of Mount Olive Provides a grant to University of Mount Olive for agricultural capital requests.	Requirements Less: Receipts Net Change FTE	\$ 	1,750,000NR - 1,750,000	\$ \$ \$	- - - -
563 US Army Airborne and Special Operations Museum Provides a grant to Airborne and Special Operations Museum Foundation for necessary updates and additions to the US Army Airborne and Special Operations Museum.	Requirements Less: Receipts Net Change FTE	\$ _ \$	3,000,000 NR - 3,000,000	\$ \$ \$	- - - -
564 US Performance Center Provides a grant to the US Performance Center in Kannapolis for capital needs.	Requirements Less: Receipts Net Change FTE	\$ \$	12,500,000NR - 12,500,000	\$ \$	12,500,000NR - 12,500,000
565 Vienna Fire Department Fire Engine Provides a grant to Vienna Fire Department, Inc. for a new fire engine.	Requirements Less: Receipts Net Change FTE	\$ _ \$	821,330NR - 821,330 -	\$ \$ \$	- - - -

Conference Report on the Base, Capital and Expansion Budget		FY 202	21-22	FY	2022-23
566 Virtual Clerk Assistant Provides funding to the Administrative Office of the Courts for the virtual clerk assistant program.	Requirements Less: Receipts Net Change FTE	\$	000,000NR - 000,000 -	\$ \$	- - - -
567 Wadesboro Volunteer Fire Department Provides a grant to Wadesboro Volunteer Fire Department, Inc. for equipment.	Requirements Less: Receipts Net Change FTE	\$ \$ \$	30,000NR - 30,000	\$ \$	- - -
568 Wake Forest Baptist Health Regional Autopsy Center Provides a grant to Wake Forest Baptist Health for a new regional autopsy center.	Requirements Less: Receipts Net Change FTE	\$	160,048NR <u>-</u> 160,048 -	\$ \$ *	19,440,433NR - 19,440,433
569 Wake Forest University Reynolda House and Gardens Provides a grant to Wake Forest University for repairs and renovations to the Reynolda House and Reynolda Gardens.	Requirements Less: Receipts Net Change FTE	\$	900,000NR <u>-</u> 900,000 -	\$ \$ *	- - - -
570 Walkertown Fire Department Fire Engine Provides a grant to Walkertown Fire Department, Inc. for a new fire engine.	Requirements Less: Receipts Net Change FTE	\$	639,000NR <u>-</u> 639,000 -	\$ \$ *	- - - -
571 Warren County Community Center Provides a grant to Warren County Community Center, Inc. for capital improvements.	Requirements Less: Receipts Net Change FTE	\$	300,000NR - 300,000 -	\$ \$	- - - -
572 Washington County EMS Facility Provides a grant to Washington County for the construction of a new EMS facility.	Requirements Less: Receipts Net Change FTE	\$	000,000NR - 000,000	\$ \$	- - -
573 Watauga County Parking Facility Provides a grant to Watauga County for renovation of a parking facility.	Requirements Less: Receipts Net Change FTE	\$	200,000NR 200,000 _	\$ \$ \$	- - -
574 Watauga County Roof Repairs Provides a grant to Watauga County for roof repairs of county facilities.	Requirements Less: Receipts Net Change FTE	\$	100,000NR - 100,000	\$ \$ \$	- - - -
575 Water and Sewer Authority of Cabarrus County Provides a grant to the Water and Sewer Authority of Cabarrus County for capital improvements.	Requirements Less: Receipts Net Change FTE	\$	585,000NR <u>-</u> 585,000 -	\$ \$ *	- - - -
576 Wayne County Sheriff Mobile Command Unit Provides a grant to Wayne County for a new mobile command unit for the Sheriff's Office.	Requirements Less: Receipts Net Change FTE	\$	500,000NR <u>-</u> 500,000 -	\$ \$	- - - -
577 Williams YMCA of Avery County Provides a grant to the Williams YMCA of Avery County for a new center in Mitchell County.	Requirements Less: Receipts Net Change FTE	\$	500,000NR - 500,000 -	\$ \$ \$	- - - -

Conference Report on the Base, Capital and Expansion Budge	t	į	Y 2021-22	FY 2022-23
578 Will's Place	Requirements	\$	1,500,000NR	\$
Provides a grant to Will's Place, Inc. for a new treatment	Less: Receipts	\$		\$
facility.	Net Change FTE	\$	1,500,000	\$
579 Winnabow Fire Department	Requirements	\$	1,400,000NR	\$
Provides a grant to Winnabow Volunteer Fire Department, Inc.	Less: Receipts	\$	-	\$
for capital improvements and new fire engine.	Net Change FTE	\$	1,400,000	\$
580 Winterville Concerned Citizens and Development	Requirements	\$	50,000NR	\$
Provides a grant to Winterville Concerned Citizens and	Less: Receipts	\$, -	\$
Development, Inc. for capital improvements.	Net Change FTE	\$	50,000	\$
594 WSSII Simon Groon Atkins Community Dayalanment		¢	250 000NB	¢
81 WSSU-Simon Green Atkins Community Development Corporation	Requirements Less: Receipts	\$ \$	250,000NR	\$
Provides a grant to Winston Salem State University and the	Net Change	<u> </u>	250,000	\$
Simon Green Atkins Community Development Corporation for capital improvements.	FTE	Ť	-	•
82 Wyndham Championship	Requirements	\$	500,000NR	\$
Provides a grant to the Piedmont Triad Charitable Foundation	Less: Receipts	\$	· -	\$
for renovation of facilities associated with the Wyndham Championship.	Net Change FTE	\$	500,000	\$
83 Yadkin County Detention Center Sally Port Elevator	Requirements	\$	1,500,000NR	\$
Provides a grant to Yadkin County for a new sally port elevator		\$	-	\$
at the Yadkin County Detention Center.	Net Change	\$	1,500,000	\$
	FTE		-	
84 Yancey County Fire Training Facility	Requirements	\$	800,000NR	\$
Provides a grant to Yancey County Fire Association, Inc. for a	Less: Receipts	\$, -	\$
new fire training facility.	Net Change	\$	800,000	\$
	FTE		-	
85 Yancey County Sheriff's Office and Dispatch Center	Requirements	\$	5,000,000NR	\$
Provides a grant to Yancey County for the purchase of land	Less: Receipts	\$		\$
and construction of a new sheriff's office and dispatch center.	Net Change	\$	5,000,000	\$
	FTE		-	
ocal Government Infrastructure Grants				
86 Alamance County	Requirements	\$	800,000NR	\$
Provides a grant to Alamance County for capital	Less: Receipts	\$		\$
improvements as directed in the related bill text provision.	Net Change	\$	800,000	\$
10TAU 1 0 1	FTE	_	-	•
87 Alleghany County	Requirements	\$	200,000NR	\$
Provides a grant to Alleghany County for capital improvements as directed in the related bill text provision.	Less: Receipts	\$ <u></u> _	200.000	\$
improvemente de directed in the related bill text provision.	Net Change FTE	Φ	200,000	Ψ
88 Ashe County	Requirements	\$	362,500NR	\$
Provides a grant to Ashe County for capital improvements as	Less: Receipts	\$		\$
directed in the related bill text provision.	Net Change	\$	362,500	\$
	FTE		-	
89 Avery County	Requirements	\$	450,000NR	\$
Provides a grant to Avery County for capital improvements as	Less: Receipts	\$	<u>-</u>	\$
directed in the related bill text provision.	Net Change	\$	450,000	\$
	FTE		-	

Conference Report on the Base, Capital and Expansion Budget	:	FY 2021-22	FY 2022-23
590 Cabarrus County	Requirements	\$ 700,000NR	\$
Provides a grant to Cabarrus County for capital improvements as directed in the related bill text provision.	Less: Receipts Net Change FTE	\$ <u>-</u> \$ 700,000	\$ \$
591 Caldwell County Provides a grant to Caldwell County for capital improvements as directed in the related bill text provision.	Requirements Less: Receipts Net Change FTE	\$ 250,000 NR \$ \$ 250,000	\$ \$\$
592 Carteret County Provides a grant to Cabarrus County for capital improvements as directed in the related bill text provision.	Requirements Less: Receipts Net Change FTE	\$ 783,333NR \$ \$ 783,333	\$ \$\$
593 City of Archdale Provides a grant to the City of Archdale for capital improvements as directed in the related bill text provision.	Requirements Less: Receipts Net Change FTE	\$ 200,000 NR \$ \$ 200,000	\$\$
594 City of Asheboro Provides a grant to the City of Asheboro for capital improvements as directed in the related bill text provision.	Requirements Less: Receipts Net Change FTE	\$ 200,000NR \$ - \$ 200,000	\$ \$
595 City of Belmont Provides a grant to the City of Belmont for capital improvements as directed in the related bill text provision.	Requirements Less: Receipts Net Change FTE	\$ 1,000,000 NR \$ - \$ 1,000,000	\$ \$ \$
596 City of Claremont Provides a grant to the City of Claremont for capital improvements as directed in the related bill text provision.	Requirements Less: Receipts Net Change FTE	\$ 250,000 NR \$ \$ 250,000	\$ \$ \$
597 City of Conover Provides a grant to the City of Conover for capital improvements as directed in the related bill text provision.	Requirements Less: Receipts Net Change FTE	\$ 250,000 NR \$ - \$ 250,000	\$ \$ \$
598 City of Eden Provides a grant to the City of Eden for capital improvements as directed in the related bill text provision.	Requirements Less: Receipts Net Change FTE	\$ 500,000 NR \$ - \$ 500,000	\$ \$\$
599 City of Hendersonville Provides a grant to the City of Hendersonville for capital improvements as directed in the related bill text provision.	Requirements Less: Receipts Net Change FTE	\$ 250,000 NR \$ \$ 250,000	\$ \$ \$
600 City of Hickory Provides a grant to the City of Hickory for capital improvements as directed in the related bill text provision.	Requirements Less: Receipts Net Change FTE	\$ 500,000 NR \$ - \$ 500,000	\$ \$\$
601 City of Jacksonville Provides a grant to the City of Jacksonville for capital improvements as directed in the related bill text provision.	Requirements Less: Receipts Net Change FTE	\$ 1,000,000 NR \$ - \$ 1,000,000	\$ \$\$

Conference Report on the Base, Capital and Expansion Budge	t	FY 2021-22 FY 2022-23
602 City of King Provides a grant to the City of King for capital improvements as directed in the related bill text provision.	Requirements Less: Receipts Net Change	\$ 1,000,000 NR \$ \$
603 City of Kinston Provides a grant to the City of Kinston for capital improvements as directed in the related bill text provision.	FTE Requirements Less: Receipts Net Change FTE	\$ 100,000 NR \$ \$ \$ \$ 100,000 \$ \$ \$ \$ \$ \$ \$ \$ \$ \$ \$ \$ \$ \$ \$ \$ \$
604 City of Lincolnton Provides a grant to the City of Lincolnton for capital improvements as directed in the related bill text provision.	Requirements Less: Receipts Net Change FTE	\$ 100,000 NR \$ \$ \$ \$ 100,000 \$ \$ \$ \$ \$ \$ \$ \$ \$ \$ \$ \$ \$ \$ \$ \$ \$
605 City of Lumberton Provides a grant to the City of Lumberton for capital improvements as directed in the related bill text provision.	Requirements Less: Receipts Net Change FTE	\$ 2,755,000 NR \$ \$ \$ 2,755,000 \$ \$ -
606 City of Mebane Provides a grant to the City of Mebane for capital improvements as directed in the related bill text provision.	Requirements Less: Receipts Net Change FTE	\$ 150,000 NR \$ \$ \$ \$ 150,000 \$
607 City of Newton Provides a grant to the City of Newton for capital improvements as directed in the related bill text provision.	Requirements Less: Receipts Net Change FTE	\$ 250,000 NR \$ \$ - \$ \$ 250,000 \$
608 City of Raeford Provides a grant to the City of Raeford for capital improvements as directed in the related bill text provision.	Requirements Less: Receipts Net Change FTE	\$ 250,000 NR \$ \$ - \$ \$ 250,000 \$
609 City of Randleman Provides a grant to the City of Randleman for capital improvements as directed in the related bill text provision.	Requirements Less: Receipts Net Change FTE	\$ 200,000NR \$ \$ - \$ \$ 200,000 \$
610 City of Shelby Provides a grant to the City of Shelby for capital improvements as directed in the related bill text provision.	Requirements Less: Receipts Net Change FTE	\$ 100,000NR \$ \$
611 City of Southport Provides a grant to the City of Southport for capital improvements as directed in the related bill text provision.	Requirements Less: Receipts Net Change FTE	\$ 350,000 NR \$ \$ \$ \$ 350,000 \$
612 City of Statesville Provides a grant to the City of Statesville for capital improvements as directed in the related bill text provision.	Requirements Less: Receipts Net Change FTE	\$ 3,250,000 NR \$ \$ \$ \$ 3,250,000 \$ \$ -
613 City of Taylorsville Provides a grant to the City of Taylorsville for capital improvements as directed in the related bill text provision.	Requirements Less: Receipts Net Change FTE	\$ 250,000 NR \$ \$ - \$ \$ 250,000 \$

Conference Report on the Base, Capital and Expansion Budget	:	FY 2021-22	FY 2022-23
614 City of Whiteville	Requirements	\$ 2,000,000NR \$	
Provides a grant to the City of Whiteville for capital improvements as directed in the related bill text provision.	Less: Receipts Net Change FTE	\$ 2,000,000 \$	
615 City of Wilmington Provides a grant to the City of Wilmington for capital improvements as directed in the related bill text provision.	Requirements Less: Receipts Net Change FTE	\$ 250,000NR \$ \$ \$ \$ 250,000 \$	
616 City of Winston-Salem Provides a grant to the City of Winston-Salem for capital	Requirements Less: Receipts	\$ 900,000NR \$ \$ - \$	
improvements as directed in the related bill text provision.	Net Change FTE	\$ 900,000 \$	-
617 Cleveland County	Requirements	\$ 400,000NR \$	-
Provides a grant to Cleveland County for capital improvements as directed in the related bill text provision.	Less: Receipts Net Change FTE	\$ <u>-</u> \$ \$ 400,000 \$	
618 Community of Ash	Requirements Less: Receipts	\$ 300,000NR \$ \$ - \$	
Provides a grant to Ash, an unincorporated community in Brunswick County, for capital improvements as directed in the related bill text provision.	Net Change FTE	\$ 300,000 \$	•
619 Craven County	Requirements	\$ 783,333NR \$	-
Provides a grant to the Craven County for capital improvements as directed in the related bill text provision.	Less: Receipts Net Change FTE	\$ - \$ \$ 783,333 \$	<u> </u>
620 Cumberland County	Requirements	\$ 1,000,000NR \$; -
Provides a grant to Cumberland County for capital improvements as directed in the related bill text provision.	Less: Receipts Net Change FTE	\$ - \$ \$ 1,000,000 \$	
621 Davidson County	Requirements	\$ 500,000NR \$	-
Provides a grant to Davidson County for capital improvements as directed in the related bill text provision.	Less: Receipts Net Change	\$ <u>-</u> \$ \$ 500,000 \$	
622 Davie County	FTE Requirements	\$ 350,000NR \$	- :
Provides a grant to Davie County for capital improvements as	Less: Receipts	\$\$	
directed in the related bill text provision.	Net Change FTE	\$ 350,000 \$	·
623 Fairview	Requirements	\$ 200,000NR \$	-
Provides a grant to Fairview, a census-designated suburb in Buncombe County, for capital improvements as directed in	Less: Receipts	\$	-
the related bill text provision.	Net Change FTE	\$ 200,000 \$ -	·
624 Gates County	Requirements	\$ 250,000NR \$	-
Provides a grant to Gates County for capital improvements as directed in the related bill text provision.	Less: Receipts	\$\$	-
unecteu in the relateu bili text provision.	Net Change FTE	\$ 250,000 \$ -	·
625 Greene County	Requirements	\$ 650,000NR \$	-
Provides a grant to Greene County for capital improvements	Less: Receipts	\$ \$	•
as directed in the related bill text provision.	Net Change FTE	\$ 650,000 \$ -	·

Conference Report on the Base, Capital and Expansion Budget		FY 2021-22	FY 2022-23
626 Harnett County	Requirements \$	630,000NR	\$
Provides a grant to Harnett County for capital improvements as directed in the related bill text provision.	Less: Receipts \$ Net Change \$ FTE	630,000	\$ \$
627 Henderson County	Requirements \$	500,000NR	\$ -
Provides a grant to the Henderson County for capital improvements as directed in the related bill text provision.	Less: Receipts \$ Net Change \$ FTE	500,000	\$ <u>-</u> \$ -
628 Hoke County	Requirements \$	750,000NR	\$ -
Provides a grant to the Hoke County for capital improvements as directed in the related bill text provision.	Less: Receipts \$ Net Change \$ FTE	750,000 -	\$ \$
629 Hyde County	Requirements \$	250,000NR	\$ -
Provides a grant to Hyde County for capital improvements as directed in the related bill text provision.	Less: Receipts \$ Net Change \$ FTE	250,000	\$ \$
630 Iredell County	Requirements \$	1,000,000NR	\$ -
Provides a grant to Iredell County for capital improvements as	Less: Receipts \$	<u> </u>	\$
directed in the related bill text provision.	Net Change \$ FTE	1,000,000	\$ - -
631 Johnston County	Requirements \$	290,000NR	\$ -
Provides a grant to Johnston County for capital improvements as directed in the related bill text provision.	Less: Receipts \$ Net Change \$ FTE	290,000	\$
632 Lee County	Requirements \$	80,000NR	\$ -
Provides a grant to Lee County for capital improvements as directed in the related bill text provision.	Less: Receipts \$ Net Change \$ FTE	80,000	\$ \$
633 Lenoir County	Requirements \$	900,000NR	\$ -
Provides a grant to Lenoir County for capital improvements as	Less: Receipts \$	-	\$ -
directed in the related bill text provision.	Net Change \$ FTE	900,000	\$ -
634 Lewisville Township	Requirements \$	100,000NR	\$ -
Provides a grant to Lewisville Township for capital	Less: Receipts \$	<u> </u>	\$
improvements as directed in the related bill text provision.	Net Change \$ FTE	100,000	\$ - -
635 Lincoln County	Requirements \$	2,700,000NR	\$ -
Provides a grant to Lincoln County for capital improvements as directed in the related bill text provision.	Less: Receipts \$	2 700 000	\$
as directed in the related bill text provision.	Net Change \$ FTE	2,700,000	\$ - -
636 McDowell County	Requirements \$	350,000NR	\$ -
Provides a grant to McDowell County for capital improvements as directed in the related bill text provision.	Less: Receipts \$ Net Change \$ FTE	350,000	\$
637 Nash County		1 000 000 ND	•
Provides a grant to Nash County for capital improvements as directed in the related bill text provision.	Requirements \$ Less: Receipts \$	1,000,000NR	\$
and the initial of the control of th	Net Change \$ FTE	1,000,000	\$ - -

Conference Report on the Base, Capital and Expansion Budget		FY 2021-22	FY 2022-23
638 Pitt County	Requirements	\$ 375,000NR	\$
Provides a grant to Pitt County for capital improvements as directed in the related bill text provision.	Less: Receipts Net Change FTE	\$ <u>-</u> \$ 375,000	\$\$
639 Randolph County Provides a grant to Randolph County for capital improvements as directed in the related bill text provision.	Requirements Less: Receipts Net Change FTE	\$ 400,000 NR \$ - \$ 400,000	\$ \$ \$
640 Robeson County Provides a grant to Robeson County for capital improvements as directed in the related bill text provision.	Requirements Less: Receipts Net Change FTE	\$ 550,000 NR \$ \$ 550,000	\$ \$\$
Provides a grant to Rockingham County for capital improvements as directed in the related bill text provision.	Requirements Less: Receipts Net Change FTE	\$ 250,000 NR \$ - \$ 250,000	\$\$
Provides a grant to Rowan County for capital improvements as directed in the related bill text provision.	Requirements Less: Receipts Net Change FTE	\$ 500,000 NR \$ - \$ 500,000	\$ \$ \$
643 Sampson County Provides a grant to Sampson County for capital improvements as directed in the related bill text provision.	Requirements Less: Receipts Net Change FTE	\$ 1,100,000 NR \$ - \$ 1,100,000	\$ \$ \$
644 Scotland County Provides a grant to Scotland County for capital improvements as directed in the related bill text provision.	Requirements Less: Receipts Net Change FTE	\$ 550,000 NR \$ - \$ 550,000	\$ \$ \$
645 Southwestern Commission Provides a grant to the Southwestern North Carolina Planning and Economic Development Commission for capital improvements as directed in the related bill text provision.	Requirements Less: Receipts Net Change FTE	\$ 1,000,000NR \$ - \$ 1,000,000	\$ \$\$
646 Stanly County Provides a grant to Stanly County for capital improvements as directed in the related bill text provision.	Requirements Less: Receipts Net Change FTE	\$ 500,000 NR \$ - \$ 500,000	\$ \$ \$
647 Stokes County Provides a grant to Stokes County for capital improvements as directed in the related bill text provision.	Requirements Less: Receipts Net Change FTE	\$ 250,000 NR \$ \$ 250,000	\$ \$\$
648 Surry County Provides a grant to Surry County for capital improvements as directed in the related bill text provision.	Requirements Less: Receipts Net Change FTE	\$ 362,500 NR \$ - \$ 362,500	\$ \$ \$
649 Town of Belville Provides a grant to the Town of Belville for capital improvements as directed in the related bill text provision.	Requirements Less: Receipts Net Change FTE	\$ 1,200,000NR \$ - \$ 1,200,000	\$ \$ \$

Conference Report on the Base, Capital and Expansion Budge	t	FY 2021-22 FY 2022-23
650 Town of Bethel Provides a grant to the Town of Bethel for capital improvements as directed in the related bill text provision.	Requirements Less: Receipts Net Change FTE	\$ 500,000 NR \$ \$ - \$ \$ 500,000 \$
651 Town of Cameron Provides a grant to the Town of Cameron for capital improvements as directed in the related bill text provision.	Requirements Less: Receipts Net Change FTE	\$ 100,000NR \$ \$ \$ \$ 100,000 \$ \$ -
652 Town of Brevard Provides a grant to the Town of Brevard for capital improvements as directed in the related bill text provision.	Requirements Less: Receipts Net Change FTE	\$ 125,000 NR \$ \$ - \$ \$ 125,000 \$
653 Town of Carolina Beach Provides a grant to the Town of Carolina Beach for capital improvements as directed in the related bill text provision.	Requirements Less: Receipts Net Change FTE	\$ 900,000 NR \$ \$ - \$ \$ 900,000 \$
654 Town of Carthage Provides a grant to the Town of Carthage for capital improvements as directed in the related bill text provision.	Requirements Less: Receipts Net Change FTE	\$ 300,000NR \$ \$ - \$ \$ 300,000 \$
655 Town of Caswell Beach Provides a grant to the Town of Caswell Beach for capital improvements as directed in the related bill text provision.	Requirements Less: Receipts Net Change FTE	\$ 200,000 NR \$ \$ \$ 200,000 \$ \$ -
656 Town of Columbus Provides a grant to the Town of Columbus for capital improvements as directed in the related bill text provision.	Requirements Less: Receipts Net Change FTE	\$ 9,500,000 NR \$ \$ - \$ \$ 9,500,000 \$
Provides a grant to the Town of Cove City for capital improvements as directed in the related bill text provision.	Requirements Less: Receipts Net Change FTE	\$ 100,000 NR \$ \$ - \$ \$ 100,000 \$
658 Town of Denton Provides a grant to the Town of Denton for capital improvements as directed in the related bill text provision.	Requirements Less: Receipts Net Change FTE	\$ 250,000NR \$ \$ - \$ \$ 250,000 \$
659 Town of Edenton Provides a grant to the Town of Edenton for capital improvements as directed in the related bill text provision.	Requirements Less: Receipts Net Change FTE	\$ 5,000,000 NR \$ \$ \$ \$ 5,000,000 \$
660 Town of Fair Bluff Provides a grant to the Town of Fair Bluff for capital improvements as directed in the related bill text provision.	Requirements Less: Receipts Net Change FTE	\$ 2,550,000NR \$ \$ \$ 2,550,000 \$ \$ \$ \$ \$ \$ \$ \$ \$ \$ \$ \$ \$ \$ \$ \$ \$
661 Town of Fairmont Provides a grant to the Town of Fairmont for capital improvements as directed in the related bill text provision.	Requirements Less: Receipts Net Change FTE	\$ 50,000NR \$ \$ \$ 50,000 \$ \$ 50,000

Conference Report on the Base, Capital and Expansion Budge	t	FY 2021-22 FY 2022-23
Provides a grant to the Town of Farmville for capital improvements as directed in the related bill text provision.	Requirements Less: Receipts Net Change	\$ 300,000NR \$ \$ - \$ \$ 300,000 \$
663 Town of Fuquay-Varina Provides a grant to the Town of Fuquay-Varina for capital improvements as directed in the related bill text provision.	FTE Requirements Less: Receipts Net Change FTE	\$ 10,000,000NR \$ \$ \$ \$ 10,000,000 \$
664 Town of Green Level Provides a grant to the Town of Green Level for capital improvements as directed in the related bill text provision.	Requirements Less: Receipts Net Change FTE	\$ 50,000 NR \$ \$ - \$ \$ 50,000 \$
Provides a grant to the Town of Harmony for capital improvements as directed in the related bill text provision.	Requirements Less: Receipts Net Change FTE	\$ 200,000 NR \$ \$ - \$ \$ 200,000 \$
Provides a grant to the Town of Hemby Bridge for capital improvements as directed in the related bill text provision.	Requirements Less: Receipts Net Change FTE	\$ 200,000 NR \$ \$ \$ \$ 200,000 \$ \$ -
667 Town of Hildebran Provides a grant to the Town of Hildebran for capital improvements as directed in the related bill text provision.	Requirements Less: Receipts Net Change FTE	\$ 150,000 NR \$ \$ - \$ \$ 150,000 \$
Provides a grant to the Town of Holly Springs for capital improvements as directed in the related bill text provision.	Requirements Less: Receipts Net Change FTE	\$ 2,500,000NR \$ \$ - \$ \$ 2,500,000 \$
669 Town of Hookerton Provides a grant to the Town of Hookerton for capital improvements as directed in the related bill text provision.	Requirements Less: Receipts Net Change FTE	\$ 100,000 NR \$ \$ - \$ \$ 100,000 \$
670 Town of Indian Trail Provides a grant to the Town of Indian Trail for capital improvements as directed in the related bill text provision.	Requirements Less: Receipts Net Change FTE	\$ 10,000,000NR \$ \$ \$ \$ 10,000,000 \$
671 Town of Kernersville Provides a grant to the Town of Kernersville for capital improvements as directed in the related bill text provision.	Requirements Less: Receipts Net Change FTE	\$ 400,000NR \$ \$ \$ \$ \$ 400,000 \$ \$
672 Town of Kure Beach Provides a grant to the Town of Kure Beach for capital improvements as directed in the related bill text provision.	Requirements Less: Receipts Net Change FTE	\$ 250,000NR \$ \$ \$ \$ \$ 250,000 \$ \$ \$ \$ \$ \$ \$ \$ \$ \$ \$ \$ \$ \$ \$ \$ \$
673 Town of Lake Waccamaw Provides a grant to the Town of Lake Waccamaw for capital improvements as directed in the related bill text provision.	Requirements Less: Receipts Net Change FTE	\$ 2,500,000NR \$ \$ - \$ \$ 2,500,000 \$

Conference Report on the Base, Capital and Expansion Budge	t	FY 2021-22 FY 2022-23
674 Town of Leland Provides a grant to the Town of Leland for capital improvements as directed in the related bill text provision.	Requirements Less: Receipts Net Change FTE	\$ 250,000 NR \$ \$ \$ \$ 250,000 \$
Provides a grant to the Town of Longview for capital improvements as directed in the related bill text provision.	Requirements Less: Receipts Net Change FTE	\$ 250,000 NR \$ - \$ - \$ 250,000 \$ -
676 Town of Maiden Provides a grant to the Town of Maiden for capital improvements as directed in the related bill text provision.	Requirements Less: Receipts Net Change FTE	\$ 250,000NR \$
677 Town of Mayodan Provides a grant to the Town of Mayodan for capital improvements as directed in the related bill text provision.	Requirements Less: Receipts Net Change FTE	\$ 1,000,000NR \$ 5 5 5 5 5 5 5 5 5 5 5 5 5 5 5 5 5 5
678 Town of Midway Provides a grant to the Town of Midway for capital improvements as directed in the related bill text provision.	Requirements Less: Receipts Net Change FTE	\$ 100,000NR \$ - \$ - \$ - \$ 100,000 \$ -
679 Town of Mooresville Provides a grant to the Town of Mooresville for capital improvements as directed in the related bill text provision.	Requirements Less: Receipts Net Change FTE	\$ 5,300,000NR \$ - \$ - \$ - \$ - \$ - \$ - \$ - \$ - \$ - \$
680 Town of Mount Pleasant Provides a grant to the Town of Mount Pleasant for capital improvements as directed in the related bill text provision.	Requirements Less: Receipts Net Change FTE	\$ 300,000NR \$ - \$ - \$ - \$ - \$ - \$ - \$ - \$ - \$ - \$
681 Town of Robbinsville Provides a grant to the Town of Robbinsville for capital improvements as directed in the related bill text provision.	Requirements Less: Receipts Net Change FTE	\$ 1,100,000NR \$ \$ \$ \$ \$ \$ \$ \$ \$ \$ \$ \$ \$ \$ \$ \$ \$ \$ \$
682 Town of Rutherford College Provides a grant to the Town of Rutherford College for capital improvements as directed in the related bill text provision.	Requirements	\$ 150,000NR \$ - \$ - \$ - \$ - \$ - \$ - \$ - \$ - \$ - \$
683 Town of Shallotte Provides a grant to the Town of Shallotte for capital improvements as directed in the related bill text provision.	Requirements Less: Receipts Net Change FTE	\$ 1,200,000NR \$ - \$ - \$ - \$ 1,200,000 \$ -
684 Town of Snow Hill Provides a grant to the Town of Snow Hill for capital improvements as directed in the related bill text provision.	Requirements Less: Receipts Net Change FTE	\$ 300,000NR \$
685 Town of Sparta Provides a grant to the Town of Sparta for capital improvements as directed in the related bill text provision.	Requirements Less: Receipts Net Change FTE	\$ 7,000,000NR \$

Conference Report on the Base, Capital and Expansion Budget	:	FY 2021-22 FY	2022-23
686 Town of Spruce Pine Provides a grant to the Town of Spruce Pine for capital improvements as directed in the related bill text provision.	Requirements Less: Receipts Net Change	\$ 300,000NR \$ \$ \$ \$ 300,000 \$	- - -
687 Town of Stallings Provides a grant to the Town of Stallings for capital improvements as directed in the related bill text provision.	FTE Requirements Less: Receipts Net Change	\$ 1,600,000NR \$ \$ \$ \$ 1,600,000 \$	- - -
688 Town of Stoneville Provides a grant to the Town of Stoneville for capital improvements as directed in the related bill text provision.	Requirements Less: Receipts Net Change	\$ 250,000NR \$ \$ \$ \$ \$ \$ \$ \$ \$ \$	- - -
689 Town of Tabor City Provides a grant to the Town of Tabor City for capital improvements as directed in the related bill text provision.	FTE Requirements Less: Receipts Net Change FTE	\$ 2,700,000 NR \$ \$ \$ \$ 2,700,000 \$	- - - -
690 Town of Troutman Provides a grant to the Town of Troutman for capital improvements as directed in the related bill text provision.	Requirements Less: Receipts Net Change FTE	\$ 250,000NR \$ \$ - \$ \$ 250,000 \$	- - - -
691 Town of Unionville Provides a grant to the Town of Unionville for capital improvements as directed in the related bill text provision.	Requirements Less: Receipts Net Change FTE	\$ 250,000NR \$ \$ - \$ \$ 250,000 \$	- - -
692 Town of Vass Provides a grant to the Town of Vass for capital improvements as directed in the related bill text provision.	Requirements Less: Receipts Net Change FTE	\$ 50,000NR \$ \$ - \$ \$ 50,000 \$	- - -
693 Town of Walkerton Provides a grant to the Town of Walkerton for capital improvements as directed in the related bill text provision.	Requirements Less: Receipts Net Change FTE	\$ 250,000 NR \$ \$ - \$ \$ 250,000 \$	- - - -
694 Town of Wallburg Provides a grant to the Town of Wallburg for capital improvements as directed in the related bill text provision.	Requirements Less: Receipts Net Change FTE	\$ 150,000 NR \$ \$ \$ \$ 150,000 \$	- - - -
695 Town of Walnut Cove Provides a grant to the Town of Walnut Cove for capital improvements as directed in the related bill text provision.	Requirements Less: Receipts Net Change FTE	\$ 250,000NR \$ \$ \$ \$ \$ \$ \$ \$ 250,000 \$ \$ \$ \$ \$ \$ \$ \$ \$ \$ \$ \$ \$ \$ \$ \$ \$	- - - -
696 Town of Weddington Provides a grant to the Town of Weddington for capital improvements as directed in the related bill text provision.	Requirements Less: Receipts Net Change FTE	\$ 850,000 NR \$ \$ \$ \$ \$ \$ \$ \$ \$ \$ \$ \$ \$ \$ \$ \$ \$ \$	- - - -
697 Town of Weldon Provides a grant to the Town of Weldon for capital improvements as directed in the related bill text provision.	Requirements Less: Receipts Net Change FTE	\$ 750,000NR \$ \$ - \$\$ \$ 750,000 \$	- - - -

Conference Report on the Base, Capital and Expansion Budget	t	FY 2021-22	FY 2022-23
698 Town of Wentworth	Requirements	\$ 250,000NR	\$
Provides a grant to the Town of Wentworth for capital improvements as directed in the related bill text provision.	Less: Receipts Net Change FTE	\$ <u>-</u> \$ 250,000	\$ \$
699 Town of Wrightsville Beach Provides a grant to the Town of Wrightsville Beach for capital improvements as directed in the related bill text provision.	Requirements Less: Receipts Net Change FTE	\$ 250,000 NR \$ - \$ 250,000	\$ \$\$
700 Town of Yanceyville Provides a grant to the Town of Yanceyville for capital improvements as directed in the related bill text provision.	Requirements Less: Receipts Net Change FTE	\$ 350,000 NR \$ - \$ 350,000	\$ \$ \$
701 Town of Youngsville Provides a grant to the Town of Youngsville for capital improvements as directed in the related bill text provision.	Requirements Less: Receipts Net Change FTE	\$ 1,000,000 NR \$ - \$ 1,000,000	\$ \$ \$
702 Transylvania County Provides a grant to Transylvania County for capital improvements as directed in the related bill text provision.	Requirements Less: Receipts Net Change FTE	\$ 125,000 NR \$ \$ 125,000	\$ \$\$
703 Tyrell County Provides a grant to Tyrell County for capital improvements as directed in the related bill text provision.	Requirements Less: Receipts Net Change FTE	\$ 250,000 NR \$ \$ 250,000	\$ \$\$
704 Village of Simpson Provides a grant to the Village of Simpson for capital improvements as directed in the related bill text provision.	Requirements Less: Receipts Net Change FTE	\$ 300,000 NR \$ - \$ 300,000	\$ \$ \$
705 Washington County Provides a grant to Washington County for capital improvements as directed in the related bill text provision.	Requirements Less: Receipts Net Change FTE	\$ 250,000 NR \$ - \$ 250,000	\$ \$ \$
706 Watauga County Provides a grant to Watauga County for capital improvements as directed in the related bill text provision.	Requirements Less: Receipts Net Change FTE	\$ 362,500 NR \$ - \$ 362,500	\$ \$\$
707 Western Piedmont Council of Governments Provides a grant to the Western Piedmont Council of Governments for capital improvements as directed in the related bill text provision.	Requirements Less: Receipts Net Change FTE	\$ 4,500,000 NR \$ - \$ 4,500,000	\$ \$ \$
708 Wilkes County Provides a grant to Wilkes County for capital improvements as directed in the related bill text provision.	Requirements Less: Receipts Net Change FTE	\$ 362,500NR \$ - \$ 362,500	\$ \$\$
709 Yancey County Provides a grant to Yancey County for capital improvements as directed in the related bill text provision.	Requirements Less: Receipts Net Change FTE	\$ 350,000 NR \$ - \$ 350,000	\$ \$\$

Total Legislative Changes			
	Requirements	\$ 3,636,787,898	\$ 2,144,491,235
	Less: Receipts	\$ 3,649,334,999	\$ 2,385,000,000
	Net Change	\$ (12,547,101)	\$ (240,508,765)
	FTE	-	-
Revised Budget			
Revised Requirements		\$ 3,651,787,898	\$ 2,159,491,235
Revised Receipts		\$ 3,664,334,999	\$ 2,400,000,000
Revised Net Appropriation from (Increase to) Fund Balance		\$ (12,547,101)	\$ (240,508,765)
Revised FTE		-	-
Fund Balance Availability Statement			
Estimated Beginning Fund Balance		15,000,000	27,547,101
Less: Net Appropriation from (Increase to) Fund Balance		\$ (12,547,101)	\$ (240,508,765)
Estimated Year-End Fund Balance		\$ 27,547,101	\$ 268,055,866

Reserves, Debt, and Other Budgets Section I

Statewide Reserves

General Fund Budget

	FY 2021-22	FY 2022-23
Base Budget		
Requirements	\$756,210,128	\$756,210,128
Receipts	\$18,653,595	\$18,653,595
Net Appropriation	\$737,556,533	\$737,556,533
Legislative Change		
Requirements	\$43,414,080	(\$17,297,747)
Receipts	\$780,970,613	\$655,612,116
Net Appropriation	(\$737,556,533)	(\$672,909,863)
Revised Budget		
Requirements	\$799,624,208	\$738,912,381
Receipts	\$799,624,208	\$674,265,711
Net Appropriation	\$0	\$64,646,670

General Fund FTE

Base Budget	-	-
Legislative Change	-	-
Revised Budget	-	-

Statew	ride Reserves		Base Budget Legislative Cha			gislative Chang	<u>es</u>	Revised Budget				
Bdgt Code		Requirements	Receipts	Net Appropriation	Requirements	Receipts	Net Appropriation	Requirements	Receipts	Net Appropriation		
19000	Statewide Reserves	-	-		- 101,000,000	101,000,000	-	101,000,000	101,000,000	-		
19084	Statewide Enterprise Resource Planning	-	-		25,000,000	25,000,000	-	25,000,000	25,000,000	-		
19086	State Capital & Infrastructure Gen. Fund	15,000,000	-	15,000,000	(15,000,000)	-	(15,000,000)	-	-	-		
19420	State Treasurer - General Debt Service	739,593,748	18,653,595	720,940,153	(65,969,540)	654,970,613	(720,940,153)	673,624,208	673,624,208	-		
19425	State Treasurer - Debt Service - Federal	1,616,380	-	1,616,380	(1,616,380)	-	(1,616,380)	-	-	-		
Total		\$756,210,128	\$18,653,595	\$737,556,533	\$43,414,080	\$780,970,613	(737,556,533)	\$799,624,208	\$799,624,208	-		

Statew	ride Reserves		Base Budget		<u>Le</u>	gislative Chang	<u>es</u>		Revised Budget	
Bdgt Code	Budget Name	Requirements	Receipts	Net Appropriation	Requirements	Receipts	Net Appropriation	Requirements	Receipts	Net Appropriation
19000	Statewide Reserves	-	-		64,646,670	-	64,646,670	64,646,670	=	64,646,670
19084	Statewide Enterprise Resource Planning	-	-		25,000,000	25,000,000	-	25,000,000	25,000,000	-
19086	State Capital & Infrastructure Gen. Fund	15,000,000	-	15,000,000	(15,000,000)	-	(15,000,000)	-	=	-
19420	State Treasurer - General Debt Service	739,593,748	18,653,595	720,940,153	(90,328,037)	630,612,116	(720,940,153)	649,265,711	649,265,711	-
19425	State Treasurer - Debt Service - Federal	1,616,380	-	1,616,380	(1,616,380)	-	(1,616,380)	-	=	-
Total		\$756,210,128	\$18,653,595	\$737,556,533	(\$17,297,747)	\$655,612,116	(\$672,909,863)	\$738,912,381	\$674,265,711	\$64,646,670

Summary of General Fund Total Requirements FTE Fiscal Year 2021-22 2021 Legislative Session

Statewi	de Reserves	Base	Legislative	Revised	
Bdgt Code	Budget Name	Total Requirements	Net Appropriation	Receipts	Total Requirements
19000	Statewide Reserves	-	-	-	-
19084	Statewide Enterprise Resource Planning	-	-	-	-
19086	State Capital & Infrastructure Gen. Fund Approp.	-	-	-	-
19420	State Treasurer - General Debt Service	-	-	-	-
19425	State Treasurer - Debt Service - Federal	-	-	-	-
	·			·	_
Total F	ΓE	-	-	-	-

Summary of General Fund Total Requirements FTE Fiscal Year 2022-23 2021 Legislative Session

Statewi	de Reserves	<u>Base</u>	Legislative	Revised	
Bdgt Code	Budget Name	Total Requirements	Net Appropriation	Receipts	Total Requirements
19000	Statewide Reserves	-	-	-	-
19084	Statewide Enterprise Resource Planning	-	-	-	-
19086	State Capital & Infrastructure Gen. Fund Approp.	-	-	-	-
19420	State Treasurer - General Debt Service	-	-	-	-
19425	State Treasurer - Debt Service - Federal	-	-	-	-
Total F	ТЕ	-	-	-	-

19000-Statewide Reserves

Recommended Base Budget		FY 2021-22	<u>F</u> `	Y 2022-23
Requirements	\$; .	\$	-
Less: Receipts	\$		\$	-
Net Appropriation	\$		\$	
FTE		-		-
Legislative Changes				
4. Education Front Brown Brown				_
1 Education Enrollment Reserve	•	\$ -	\$	64,646,670F
Reserves funds for enrollment changes in FY 2022-23 at the University of North Carolina System and the Community		\$	\$_	-
College System as well as for changes in allotted average daily membership (ADM) in the public schools.	Net Appropriation FTE	5 -	\$	64,646,670
State Fiscal Recovery Fund	Requirements	\$ -	\$	-
Fund Code: xxxx	Less: Receipts	<u>-</u>	\$	<u>-</u>
	Net Appropriation	-	\$	-
	FTE	-		-
2 State Health Plan	Requirements	\$ 101,000,0001	NR \$	-
Fund Code: xxxx		\$ 101,000,0001		-
Provides funds to reimburse the State Health Plan for COVID-19 testing, treatment, and vaccine administration.	Net Appropriation	\$	\$	-
00 1.2 10 toomig, assument, and tacomo administration	FTE	-		-
State Fiscal Recovery Fund Revised Budget	Requirements	\$ 101,000,000	\$	_
	Less: Receipts	\$ 101,000,000	\$	<u>-</u>
	Net Appropriation	\$ 0	\$	-
	FTE	-		-
Total Legislative Changes				
	•	\$ 101,000,000 \$ 101,000,000		64,646,670
		\$ 101,000,000		-
	Net Appropriation	\$ 0 	\$	64,646,670
	FTE			_
	-		\$	64,646,670
	Nonrecurring	\$ -	\$	-
	Net Appropriation	\$	\$	64,646,670
	FTE	-		<u>-</u>
Revised Budget Revised Requirements		\$ 101,000,000	\$	64,646,670
Revised Receipts		\$ 101,000,000 \$ 101,000,000		-
Revised Net Appropriation		\$ 0		64,646,670
Revised FTE		-		-

19084-Statewide Enterprise Resource Planning

Re	commended Base Budget			FY 2021-22	<u>F`</u>	Y 2022-23
Re	equirements		\$	- \$	i	-
Le	ss: Receipts		\$	- \$	i	-
Ne	et Appropriation		\$	- \$		-
FΤ	E		-	-		-
Le	egislative Changes					
3	Enterprise Resource Planning	Requirements	\$	25,000,000NF	. \$	25,000,000N
	Budgets receipts transferred from the IT Reserve to complete	Less: Receipts	\$	25,000,000 NF		25,000,000N
	the development of the Office of the State Controller's Enterprise Resources Planning (ERP) system.	Net Appropriatio	n \$	- -	\$	-
_						
<u> 1 C</u>	tal Legislative Changes	Requirements	\$	25,000,000	\$	25,000,000
		Less: Receipts	\$	25,000,000		25,000,000
		Net Appropriatio	n \$	0	\$	0
		FTE		-		-
		Recurring	\$	- :	\$	-
		Nonrecurring	\$	-	\$	_
		Net Appropriatio	n \$	= :	\$	-
		FTE		-		-
	evised Budget					
	evised Requirements		\$, ,	\$	25,000,000
	evised Receipts		\$	25,000,000		25,000,000
	evised Net Appropriation evised FTE		Þ	0	\$	0

19086-State Capital & Infrastructure Gen. Fund Approp.

<u>R</u>	ecommended Base Budget			FY 2021-22	<u>F</u>	Y 2022-23	
Re	equirements		\$	15,000,000	\$	15,000,000	
Le	ess: Receipts		\$	- \$		-	
Ne	et Appropriation		\$	15,000,000	\$ 	15,000,000	
F	re			-		-	
L	egislative Changes						
4	Base Budget Technical Adjustment Removes funding from Statewide Reserves for the GREAT	Requirements Less: Receipts	\$ \$	(15,000,000)R	\$ \$	(15,000,000)F	
	Program. This item is funded in the State Capital and Infrastructure Fund.	Net Appropriation) \$	(15,000,000)	\$	(15,000,000)	
To	otal Legislative Changes	Requirements	\$	(15,000,000)	\$	(15,000,000)	
		Less: Receipts	\$	-	\$	-	
		Net Appropriation) \$	(15,000,000)	\$	(15,000,000)	
		FTE		-			
		Recurring Nonrecurring	\$ \$	(15,000,000) -	\$ \$	(15,000,000)	
		Net Appropriation	\$	(15,000,000)	\$	(15,000,000)	
		FTE		-		-	
	evised Budget						
	evised Requirements		\$	-	\$	-	
	evised Receipts		\$	-	ф e	-	
	evised Net Appropriation evised FTE		Ф		Ф	-	

19420-State Treasurer - General Debt Service

Re	commended Base Budget		FY 2021-22	<u>F</u>	Y 2022-23
Re	equirements	\$	739,593,748 \$;	739,593,748
Le	ss: Receipts	\$	18,653,595 \$;	18,653,595
Ne	et Appropriation	\$	720,940,153 \$; —	720,940,153
FΤ	E				_
Le	egislative Changes				
5	Debt Service Adjustment	Requirements \$	(48,302,873)R	\$	(49,819,704)F
	Adjusts budgeted requirements and receipts to more	Less: Receipts \$	(-,,	\$	(7,230,043) F
	accurately reflect debt service projections.	Net Appropriation \$ FTE		\$	(42,589,661)
6	Connect NC Debt	Requirements \$	(17,666,667)R	\$	(40,508,333)F
	Adjusts debt service to reflect use of State Capital and	Less: Receipts \$	· · · · /	\$	-
	Infrastructure Funds in lieu of issuing remaining \$400 million of authorized Connect NC bonds.	Net Appropriation \$ FTE	(17,666,667)	\$	(40,508,333)
7	State Capital and Infrastructure Fund Transfer	Requirements \$	<u> </u>	\$	_
	Budgets receipts from the State Capital and Infrastructure	Less: Receipts \$		\$	637,842,159
	Fund to support existing debt service.	Net Appropriation \$ FTE	(661,583,403)	\$	(637,842,159)
To	tal Legislative Changes	Requirements \$	(65,969,540)	\$	(90,328,037)
		Less: Receipts \$	654,970,613	\$	630,612,116
		Net Appropriation \$	(720,940,153)	\$	(720,940,153)
		FTE	-		-
		Recurring \$, , , ,		(720,940,153)
		Nonrecurring \$	- :	\$	
		Net Appropriation \$	(720,940,153)	\$	(720,940,153)
		FTE	-		-
	evised Budget				
	evised Requirements	\$			649,265,711
	evised Receipts evised Net Appropriation	\$		\$ \$	649,265,711 0
	evised Net Appropriation	4		Ψ	U

19425-State Treasurer - Debt Service - Federal

Re	ecommended Base Budget			FY 2021-22	<u>F</u>	Y 2022-23
Re	equirements		\$	1,616,380	\$	1,616,380
Le	ess: Receipts		\$	-	\$	-
Ne	et Appropriation		\$	1,616,380	\$	1,616,380
F٦	E			-	· ·	-
L	egislative Changes					
8	Falls Lake Debt Payoff	Requirements	\$	(1,616,380)R	\$	(1,616,380)F
	Adjusts budgeted requirements to reflect payoff of Falls Lake Recreation Debt from State Capital and Infrastructure Fund.	Less: Receipts	\$_		\$_	<u>-</u>
	reordation post from diate daptar and fill addition from a	Net Appropriation FTE	า \$	(1,616,380)	\$	(1,616,380)
_	As II a signature Observer					
10	otal Legislative Changes	Requirements	\$	(1,616,380)	\$	(1,616,380)
		Less: Receipts	\$	(1,010,000)	\$	-
		Net Appropriation	1 \$	(1,616,380)	\$	(1,616,380)
		FTE		-		-
		Recurring	\$	(1,616,380)	\$	(1,616,380)
		Nonrecurring	\$	-	\$	<u>-</u>
		Net Appropriation	\$	(1,616,380)	\$	(1,616,380)
		FTE		-		-
	evised Budget					
	evised Requirements		\$	-	\$ •	-
	evised Receipts evised Net Appropriation		Ф \$	-	Ф \$	-
	evised FTE		Ψ	_	Ψ	-

23003-Education Lottery Fund

				FY 2021-22	FY 2022-23		
Re Re	commended Base Budget quirements ceipts t Appropriation from (Increase to) Fund Balance E		\$ \$ \$	701,747,388 701,747,388 -		701,747,388 701,747,388 -	
Le	gislative Changes						
9	Education Lottery Fund - Additional Receipts Budgets additional projected receipts from the State Lottery Fund.	Requirements Less: Receipts Net Change FTE	\$ \$_ \$	100,252,612R (100,252,612)	\$ \$_ \$	128,252,612F (128,252,612)	
	ogram Transfers nd Code: 2001, 2003, 2005						
10	Education Lottery Fund - Base Budget Technical Adjustment Fund Code: 2001 Eliminates budgeted receipts from the Education Lottery Reserve.	Requirements Less: Receipts Net Change FTE	\$ \$_ \$	(34,219,376)R 34,219,376	\$ \$_ \$	(34,219,376) 34,219,376	
11	Education Lottery Fund - Investment Income Fund Code: 2001 Eliminates budgeted receipts from investment income.	Requirements Less: Receipts Net Change FTE	\$ \$_ \$	(200,000) R 200,000	\$ \$_ \$	(200,000)F 200,000	
12	Education Lottery Fund - Base Budget Technical Adjustment Fund Code: 2001 Increases the budgeted receipts from the State Lottery Fund to offset the reduction in budgeted receipts from the Lottery Reserve Fund and investment income.	Requirements Less: Receipts Net Change FTE	\$ \$_ \$	34,419,376R (34,419,376)	\$ \$_ \$	34,419,376F (34,419,376) -	
13	Education Lottery Fund - Needs-Based Public School Capital Fund Fund Code: 2001 Provides additional funding to the Department of Public Instruction for the Needs-Based Public School Capital Fund.	Requirements Less: Receipts Net Change FTE	\$ \$_ \$	70,252,612R - - 70,252,612	\$ \$_ \$	78,252,612R - - 78,252,612	
14	Education Lottery Fund - Public School R&R Fund Code: 2001 Transfers funding to the Department of Public Instruction for repairs and renovations of public school facilities. Each county shall receive \$300,000 from the fund in FY 2021-22 and \$500,000 in FY 2022-23.	Requirements Less: Receipts Net Change FTE	\$ \$_ \$	30,000,000R - 30,000,000 -	\$ \$_ \$	50,000,000R - 50,000,000	

Education Lottery Fund

Total Legislative Changes			
	Requirements	\$ 100,252,612	\$ 128,252,612
	Less: Receipts	\$ 100,252,612	\$ 128,252,612
	Net Change	\$ -	\$ -
	FTE	-	-
Revised Budget			
Revised Requirements		\$ 802,000,000	\$ 830,000,000
Revised Receipts		\$ 802,000,000	\$ 830,000,000
Revised Net Appropriation from (Increase to) Fund Balance		\$ -	\$ _
Revised FTE		-	-
Fund Balance Availability Statement			
Estimated Beginning Fund Balance		152,087	152,087
Less: Net Appropriation from (Increase to) Fund Balance		\$ -	\$ -
Estimated Year-End Fund Balance		\$ 152,087	\$ 152,087

Education Lottery Fund

23004-Education Lottery Reserve

			FY 2021-22		FY 2022-23
Recommended Base Budget Requirements		\$	2,594,265 \$;	2,594,265
Receipts		\$_	112,172,577	· _	112,172,577
Net Appropriation from (Increase to) Fund Balance		\$_	(109,578,312)	· _	(109,578,312)
FTE			-		-
Legislative Changes					
15 Lottery Reserve - Base Budget Technical Adjustment	Requirements	\$	(2,594,265)R	\$	(2,594,265)R
Realigns the budget for the Reserve by making technical adjustments to align the fund balance to the anticipated fund	Less: Receipts	\$	(109,578,312)R (110,000,000)NR	\$	(109,578,312)R
balance.	Net Change FTE	\$	216,984,047	\$	106,984,047
16 Lottery Reserve - Investment Income	Requirements	\$	-	\$	-
Eliminates budgeted receipts from investment income.	Less: Receipts	\$_	(2,594,265) R	\$_	(2,594,265) R
	Net Change FTE	\$	2,594,265	\$	2,594,265
Total Legislative Changes					
	Requirements	\$, ,		(2,594,265)
	Less: Receipts	\$	(222,172,577)	\$	(112,172,577)
	Net Change	\$	219,578,312	\$	109,578,312
	FTE		-		-
Revised Budget		•		•	
Revised Requirements Revised Receipts		\$ \$		\$ \$	-
Revised Net Appropriation from (Increase to) Fund Balance		\$	110,000,000	т.	
Revised FTE			-		-
Fund Balance Availability Statement					
Estimated Beginning Fund Balance			154,992,140		44,992,140
Less: Net Appropriation from (Increase to) Fund Balance		\$	110,000,000	_	<u>-</u>
Estimated Year-End Fund Balance		\$	44,992,140	¢	44,992,140

Education Lottery Reserve I 13

54641-NC Education Lottery Proceeds

			FY 2021-22		FY 2022-23
Recommended Base Budget Requirements Receipts Net Appropriation from (Increase to) Fund Balance FTE		\$ \$_ \$_	2,727,493,788 2,727,493,788 -	\$ \$_ \$_	2,727,493,788 2,727,493,788 -
Legislative Changes					
17 Lottery Proceeds Increases the budgeted transfer to the Education Lottery Fund and increases the budgeted lottery receipts consistent with the revenue forecast and projected additional net revenue from an increase in permitted advertising.	Requirements Less: Receipts Net Change FTE	\$ \$_ \$	100,252,612R 100,252,612R - -		128,252,612F
Total Legislative Changes					
	Requirements Less: Receipts	\$ \$	100,252,612 100,252,612		128,252,612 128,252,612
	Net Change	\$	-	\$	-
	FTE		-		
Revised Budget Revised Requirements Revised Receipts		\$ \$	2,827,746,400 2,827,746,400		2,855,746,400 2,855,746,400
Revised Net Appropriation from (Increase to) Fund Balance Revised FTE		\$	-	\$	<u> </u>
Fund Balance Availability Statement					
Estimated Beginning Fund Balance Less: Net Appropriation from (Increase to) Fund Balance		\$	36,364,564 -	\$	36,364,564 -
Estimated Year-End Fund Balance		\$	36,364,564	<u> </u>	36,364,564

Transportation Section J

Transportation - Highway Fund Budget Code 84210

	FY 2021-22	FY 2022-23
Base Budget		
Requirements	\$3,970,462,679	\$3,890,041,084
Receipts	\$1,609,614,221	\$1,529,180,245
Net Appropriation	\$2,360,848,458	\$2,360,860,839
Legislative Changes		
Requirements	\$331,324,964	\$261,904,945
Receipts	\$65,773,422	\$19,365,784
Net Appropriation	\$265,551,542	\$242,539,161
Revised Budget		
Requirements	\$4,301,787,643	\$4,151,946,029
Receipts	\$1,675,387,643	\$1,548,546,029
Net Appropriation	\$2,626,400,000	\$2,603,400,000
High	nway Fund FTE	
Base Budget	11,345.000	11,345.000
Legislative Changes	(199.000)	(199.000)
Revised Budget	11,146.000	11,146.000
	•	•

Transportation - Highway Fund											
Budget Code 84210		Base Budget		<u>Le</u>	gislative Change	<u>s</u>	J	Revised Budget			
Fund			Net			Net			Net		
Code Fund Name	Requirements	Receipts	Appropriation	Requirements	Receipts	Appropriation	Requirements	Receipts	Appropriation		
0001 Board of Transportation	80,676	-	80,676	-	-	-	80,676	-	80,676		
0002 Communications	2,320,721	-	2,320,721	-	-	-	2,320,721	-	2,320,721		
0005 Security	1,763,286	-	1,763,286	-	-	-	1,763,286	-	1,763,286		
0006 Legal - Attorney General Staff	1,771,113	-	1,771,113	-	-	-	1,771,113	-	1,771,113		
0007 Administration - Secretary	4,144,577	203,721	3,940,856	-	-	-	4,144,577	203,721	3,940,856		
0035 Bicycle Program	790,106	-	790,106	2,000,000	-	2,000,000	2,790,106	-	2,790,106		
0036 Public Transportation	391,125	-	391,125	-	-	-	391,125	-	391,125		
0037 Rail Division	608,477	-	608,477	-	-	-	608,477	-	608,477		
0041 Aeronautics	2,348,062	203,717	2,144,345	1,702,313	-	1,702,313	4,050,375	203,717	3,846,658		
0042 Governor's Highway Safety Program	611,092	305,546	305,546	-	-	-	611,092	305,546	305,546		
0049 Driver Licensing	54,964,824	309,531	54,655,293	3,000,000	3,000,000	-	57,964,824	3,309,531	54,655,293		
0054 Motor Vehicle Exhaust Emissions	9,662,403	=	9,662,403	-	-	-	9,662,403	-	9,662,403		
0055 Chief Engineer	1,173,626	=	1,173,626	-	-	-	1,173,626	-	1,173,626		
0056 Deputy Chief Engineer of Operations	726,614	-	726,614	-	-	-	726,614	-	726,614		
0149 Transportation Mobility and Safety	6,229,353	6,229,353	-	-	-	-	6,229,353	6,229,353	-		
0177 Computer Systems	426,047	426,047	-	-	-	-	426,047	426,047	-		
0178 Environmental Analysis	463,371	463,371	-	-	-	-	463,371	463,371	-		
0704 Legal - Field	-	-	-	-	-	-	-	-	-		
0714 Engineer Trainee Program	-	-	-	-	-	-	-	-	-		
0720 Governor's Highway Safety Program	-	-	-	-	-	-	-	-	-		
0852 DOR - International Registration Plan	260,523	=	260,523	-	-	-	260,523	-	260,523		
0862 DOAg - Gasoline Inspection Fee	5,977,526	=	5,977,526	-	-	-	5,977,526	-	5,977,526		
0864 DOR - Gasoline Tax Collections	5,831,338	=	5,831,338	-	-	-	5,831,338	-	5,831,338		
0865 DHHS - Chemical Testing	674,363	=	674,363	-	-	-	674,363	-	674,363		
0869 Reserve - Global TransPark	862,833	=	862,833	8,000,000	-	8,000,000	8,862,833	-	8,862,833		
0871 Employer's Contribution - Retirement	7,563,605	-	7,563,605	(7,334,010)	-	(7,334,010)	229,595	-	229,595		
0873 Legislative Salary Increases	2,450,522	=	2,450,522	(2,126,734)	-	(2,126,734)	323,788	-	323,788		
0874 Salary Adjustment Fund	-	-	-	2,300,000	-	2,300,000	2,300,000	-	2,300,000		
0877 Stormwater Management	500,000	-	500,000	-	-	-	500,000	-	500,000		
0878 State Fire Protection Grant Fund	158,000	-	158,000	-	-	-	158,000	-	158,000		

Trans	Transportation - Highway Fund											
Budge	et Code 84210		Base Budget		<u>Le</u>	gislative Change	<u>es</u>		Revised Budget			
Fund				Net			Net			Net		
Code	Fund Name	Requirements	Receipts	Appropriation	Requirements	Receipts	Appropriation	Requirements	Receipts	Appropriation		
0881	Consolidated Call Center	556,074	-	556,074	-			556,074	-	556,074		
0882	Reserve - Visitor Center	400,000	400,000	-	-			400,000	400,000	-		
0885	Reserve - State Employee Medical Plan	1,069,936	-	1,069,936	(1,066,295)		- (1,066,295)	3,641	-	3,641		
0889	OSBM - Civil Penalty	69,218,760	69,218,760	-	-		-	69,218,760	69,218,760	-		
0892	GARVEE Bond Redemption	87,840,000	87,840,000	-	-		-	87,840,000	87,840,000	-		
0893	OSC - Best Shared Services	557,395	-	557,395	-		-	557,395	-	557,395		
0933	Reserve - Minority Contractor Development	150,000	-	150,000	-		-	150,000	-	150,000		
0934	Reserve - General Maintenance	471,771,123	-	471,771,123	70,136,525		- 70,136,525	541,907,648	-	541,907,648		
0937	Reserve - Administration Reduction	(581,441)	-	(581,441)	-			(581,441)	-	(581,441)		
1018	Chief Engineer DOH Special Projects	437,087	437,087	-	-			437,087	437,087	-		
1020	Utilities Unit - Engineering and Encroach	-	-	-	-			-	-	-		
1065	Utilities Unit - Administration	306,872	306,872	-	-			306,872	306,872	-		
1066	Utilities Unit - Field	-	-	-	-			-	-	-		
1067	Materials and Tests Unit	1,030,645	1,030,645	-	-			1,030,645	1,030,645	-		
1068	Materials and Tests - Field	-	-	-	-		-	-	-	-		
1069	Roadside Environmental Unit	2,822,306	-	2,822,306	-		-	2,822,306	-	2,822,306		
1070	Construction Unit	746,242	746,242	-	-		-	746,242	746,242	-		
1071	Construction Unit - Field	-	-	-	-		-	-	-	-		
1078	Office of Civil Rights Admin (Title VI)	540,049	540,049	-	-		-	540,049	540,049	-		
1080	Roadside Environmental Unit - SW Field	-	-	-	-			-	-	-		
1081	OCR - Field (Finance, BOWD, OJT, Cert)	-	-	-	-			-	-	-		
1087	Safe Routes to School - Field	-	-	-	-			-	-	-		
1088	Public Information - Field	-	-	-	-			-	-	-		
1097	SPOT - Field	-	-	-	-			-	-	-		
1098	HR Talent Management - Field	-	-	-	-			-	-	-		
1099	Governance Office - Field	-	-	-	-			-	-	-		
1104	Governance Office - Admin	628,836	-	628,836	-			628,836	-	628,836		
1112	State Road Maintenance - Field	-	-	-	-			-	-	-		
1129	Office of Civil Rights Administration	385,701	385,701	-	-			385,701	385,701	-		
1130	Office of Civil Rights ADA & EEO	796,639	-	796,639	150,000		- 150,000	946,639	-	946,639		

Transportation - Highway Fund												
Budget Code 84210		Base Budget		<u>Le</u>	gislative Chang	<u>es</u>	<u> </u>	Revised Budget				
Fund			Net			Net			Net			
Code Fund Name	Requirements	Receipts	Appropriation	Requirements	Receipts	Appropriation	Requirements	Receipts	Appropriation			
1136 State Road Maintenance - Field	-	-	-	-		-	-	-	-			
1186 Structures Management	546,230	546,230	-	-		-	546,230	546,230	-			
1201 Division 1 - Right of Way Administration	64,718	64,718	-	-			64,718	64,718	-			
1202 Division 2 - Right of Way Administration	63,469	63,469	-	-			63,469	63,469	-			
1203 Division 3 - Right of Way Administration	70,667	70,667	-	-			70,667	70,667	-			
1204 Division 4 - Right of Way Administration	63,477	63,477	-	-			63,477	63,477	-			
1205 Division 5 - Right of Way Administration	92,613	92,613	-	-			92,613	92,613	-			
1206 Division 6 - Right of Way Administration	62,220	62,220	-	-			62,220	62,220	-			
1208 Division 8 - Right of Way Administration	64,182	64,182	-	-		-	64,182	64,182	_			
1209 Division 9 - Right of Way Administration	125,194	125,194	-	-		-	125,194	125,194	_			
1210 Division 10 - Right of Way Administration	63,975	63,975	-	-		-	63,975	63,975	-			
1211 Division 11 - Right of Way Administration	65,306	65,306	-	-		-	65,306	65,306	-			
1212 Division 12 - Right of Way Administration	55,314	55,314	-	-		-	55,314	55,314	-			
1213 Division 13 - Right of Way Administration	60,238	60,238	-	-		-	60,238	60,238	-			
1214 Division 14 - Right of Way Administration	62,221	62,221	-	-		-	62,221	62,221	-			
1255 Performance Metrics Management	-	-	-	-		-	-	-	_			
1256 Planning and Programming - Administration	1,538,101	1,538,101	-	-		-	1,538,101	1,538,101	_			
1258 Planning and Programming - Field	-	-	-	-		-	-	-	_			
1260 State Ethics Commission	56,816	-	56,816	-		-	56,816	-	56,816			
1272 Planning and Programming - HF Admin	87,377	-	87,377	-		-	87,377	-	87,377			
1288 North Carolina State Ports Authority	-	-	-	-		-	-	-	-			
1304 DMV Hearings	1,518,875	1,518,875	-	-		-	1,518,875	1,518,875	-			
1309 Schedule Management Admin	483,400	483,400	-	-		-	483,400	483,400	-			
1310 Schedule Management Field	-	-	-	-		-	-	-	-			
1313 Contract Professional Services Admin	61,959	61,959	-	-		-	61,959	61,959	-			
1314 Contract Svcs Professional Svcs Field	-	-	-	-		-	-	-	-			
1315 Contract Services Standards Admin	1,091,446	1,091,446	-	-		-	1,091,446	1,091,446	-			
1316 Contract Svcs Contract Standards Field	-	-	-	-		-	-	-	-			
1319 Contract Svcs Design-Build Field	-	-	-	-		-	-	-	-			
1320 Contract Svcs Design-Build Admin	177,965	177,965	-	-		-	177,965	177,965	_			

Transportation - Highway Fund											
Budget Code 84210		Base Budget		Lec	gislative Change	<u>es</u>	J	Revised Budget			
Fund			Net			Net			Net		
Code Fund Name	Requirements	Receipts	Appropriation	Requirements	Receipts	Appropriation	Requirements	Receipts	Appropriation		
1328 OSBM- Transportation Oversight Manager	163,384	-	163,384	-			163,384	-	163,384		
7011 Inspector General	2,097,972	278,325	1,819,647	-			2,097,972	278,325	1,819,647		
7015 Human Resources	6,623,078	-	6,623,078	-			6,623,078	-	6,623,078		
7020 Financial	11,844,878	5,428,418	6,416,460	-			11,844,878	5,428,418	6,416,460		
7025 Information Technology	61,772,451	6,233,856	55,538,595	1,882,602		- 1,882,602	63,655,053	6,233,856	57,421,197		
7030 Administrative Support Services	12,562,534	-	12,562,534	2,500,000		- 2,500,000	15,062,534	-	15,062,534		
7031 Facilities Management	8,692,486	1,621,175	7,071,311	500,000		- 500,000	9,192,486	1,621,175	7,571,311		
7040 Ferry Administration	1,250,392	-	1,250,392	(1,250,392)		- (1,250,392)	-	-	-		
7050 DMV - Commissioner's Office	17,289,419	1,000	17,288,419	360,349		- 360,349	17,649,768	1,000	17,648,768		
7055 DMV Vehicle Services	66,206,427	19,738,540	46,467,887	-		-	66,206,427	19,738,540	46,467,887		
7056 DMV Processing Services	7,369,669	1,497,092	5,872,577	-		-	7,369,669	1,497,092	5,872,577		
7060 License and Theft Bureau	18,980,245	836,603	18,143,642	-		-	18,980,245	836,603	18,143,642		
7070 Transportation Planning Program	830,832	80,832	750,000	-		-	830,832	80,832	750,000		
7080 Division 1	1,859,692	-	1,859,692	-			1,859,692	-	1,859,692		
7085 Division 2	1,781,726	-	1,781,726	-		-	1,781,726	-	1,781,726		
7090 Division 3	2,068,097	-	2,068,097	-		-	2,068,097	-	2,068,097		
7095 Division 4	1,936,362	-	1,936,362	-		-	1,936,362	-	1,936,362		
7100 Division 5	2,250,567	-	2,250,567	-		-	2,250,567	-	2,250,567		
7105 Division 6	2,030,060	=	2,030,060	-		-	2,030,060	=	2,030,060		
7110 Division 7	2,107,002	-	2,107,002	-			2,107,002	-	2,107,002		
7115 Division 8	1,601,570	=	1,601,570	-		-	1,601,570	=	1,601,570		
7120 Division 9	1,880,449	=	1,880,449	-		-	1,880,449	=	1,880,449		
7125 Division 10	2,439,853	-	2,439,853	-		-	2,439,853	-	2,439,853		
7130 Division 11	1,695,571	=	1,695,571	-			1,695,571	=	1,695,571		
7135 Division 12	1,931,733	=	1,931,733	-			1,931,733	=	1,931,733		
7140 Division 13	1,587,848	-	1,587,848	-			1,587,848	-	1,587,848		
7145 Division 14	1,822,616		1,822,616	-			1,822,616	-	1,822,616		
7150 Preconstruction Design Administration	1,397,867	1,397,867	-	-		-	1,397,867	1,397,867	_		
7153 Technical Services - Administration	4,391,002	4,073,365	317,637	-		-	4,391,002	4,073,365	317,637		
7175 Field Operations Support	1,546,045	-	1,546,045	-			1,546,045	-	1,546,045		

Trans	portation - Highway Fund									
Budge	et Code 84210		Base Budget		Le	gislative Change	<u>es</u>		Revised Budget	
Fund				Net			Net			Net
Code	Fund Name	Requirements	Receipts	Appropriation	Requirements	Receipts	Appropriation	Requirements	Receipts	Appropriation
	State Asset Management	1,486,933	40,000	1,446,933	-		-	1,486,933	40,000	1,446,933
7185	•	2,006,499	649,415	1,357,084	-		_	2,006,499	649,415	1,357,084
	Right of Way - Administration	2,806,062	2,806,062	-	-		-	2,806,062	2,806,062	
	01 Field	-	-	-	-		-	-	-	
	02 Field	-	-	-	-		-	-	-	
	03 Field	-		<u>-</u>	-		-	-	-	
	04 Field	-	-	-	-		-	-	-	
	05 Field	-			-		_	-	-	
	06 Field	-		-	-		-	-	-	
	07 Field	-		-	-		-	-	-	
7415	08 Field	-	-	-	-	-	-	-	-	
7445	09 Field	-	-	-	-	-	-	-	-	
7470	10 Field	-	-	-	-		-	-	-	
7500	11 Field	-	-	-	-		-	-	-	
7530	12 Field	-	-	-	-		-	-	-	
7555	13 Field	-	-	-	-	-	-	-	-	
7580	14 Field	-	-	-	-	-	-	-	-	
7615	Ferry	-	-	-	-	-	-	-	-	
7620	Facilities Mgmt and Ops Support	-	-	-	-	-	-	-	-	
7625	Preconstruction Design - Field	-	-	-	-		-	-	-	
7626	Technical Services - Field	-	-	-	-			-	-	
7627	Structures Management - Field	-	-	-	-			-	-	
7665	Construction Materials - Field	-	-	=	-		-	-	-	
7671	Traffic Mobility and Safety	-	-	-	-	•	-		-	
7675	Right of Way - Field	-	=	-	-		-	-	-	
7685	Transportation Planning Program - Field	-			-		-	-	-	
7695	Environmental Analysis - Field	-	-	-	-		-	-	-	
7700	Construction and Maintenance - Field	-	-	-	-		-	-	-	
7705	Grants - Field	-	-	-	-		-	-	-	
7710	Equipment and Inventory Unit	-	-	-	-		-	-	-	

Transportation - Highway Fund												
Budget Code 84210		Base Budget		<u>Le</u>	gislative Change	<u>s</u>		Revised Budget				
Fund			Net			Net			Net			
Code Fund Name	Requirements	Receipts	Appropriation	Requirements	Receipts	Appropriation	Requirements	Receipts	Appropriation			
7812 Construction - Secondary	12,000,000	-	12,000,000	827,500	827,500	-	12,827,500	827,500	12,000,000			
7817 Spot Safety	12,100,000	-	12,100,000	-	-	-	12,100,000	-	12,100,000			
7818 Construction - Contingency	12,000,000	-	12,000,000	50,000,000	-	50,000,000	62,000,000	-	62,000,000			
7824 Contract Resurfacing	520,599,527	-	520,599,527	50,000,000	-	50,000,000	570,599,527	-	570,599,527			
7825 Ferry Operations	50,725,247	2,500,000	48,225,247	5,526,851	(2,500,000)	8,026,851	56,252,098	-	56,252,098			
7826 Capital Improvements	-	-	-	7,461,344	3,601,344	3,860,000	7,461,344	3,601,344	3,860,000			
7827 FHWA Construction	1,200,160,000	1,200,160,000	-	-	-	-	1,200,160,000	1,200,160,000	-			
7828 Governor's Highway Safety Program	13,500,000	13,500,000	-	-	-	-	13,500,000	13,500,000	-			
7829 Railroad Program	152,827,115	112,022,254	40,804,861	3,900,000	1,900,000	2,000,000	156,727,115	113,922,254	42,804,861			
7830 Airports Program	146,325,930	19,000,000	127,325,930	6,471,000	7,471,000	(1,000,000)	152,796,930	26,471,000	126,325,930			
7831 Public Transportation - Highway Fund	133,655,357	42,371,205	91,284,152	21,964,462	19,008,013	2,956,449	155,619,819	61,379,218	94,240,601			
7832 OSHA Program	358,030	-	358,030	-	-	-	358,030	-	358,030			
7834 Motor Carrier Safety	2,196,571	-	2,196,571	-	-	-	2,196,571	-	2,196,571			
7836 State Aid - Highway Fund for WBS	143,102,801	-	143,102,801	16,091,549	-	16,091,549	159,194,350	-	159,194,350			
7838 Economic Development	-	-	-	15,000,000	15,000,000	-	15,000,000	15,000,000	-			
7839 Bridge Program	265,324,607	-	265,324,607	8,643,223	-	8,643,223	273,967,830	-	273,967,830			
7841 Pavement Preservation	82,708,490	-	82,708,490	2,649,858	-	2,649,858	85,358,348	-	85,358,348			
7842 Bridge Preservation	67,710,543	-	67,710,543	2,189,008	-	2,189,008	69,899,551	-	69,899,551			
7843 Roadside Environmental	98,307,892	-	98,307,892	18,869,802	-	18,869,802	117,177,694	-	117,177,694			
7844 Mobility Modernization	41,443,078	-	41,443,078	-	-	-	41,443,078	-	41,443,078			
7845 Rail Equipment Overhaul	1,200,000	-	1,200,000	-	-	-	1,200,000	-	1,200,000			
Department Wide												
N/A Compensation Increase Reserve	-	-	-	10,903,195	-	10,903,195	10,903,195	-	10,903,195			
N/A State Retirement Contributions	-	-	-	4,186,601	-	4,186,601	4,186,601	-	4,186,601			
N/A State Health Plan	-	_	-	3,920,648	-	3,920,648	3,920,648	-	3,920,648			
N/A State Fiscal Recovery Fund - Premium Pay	-	-	-	17,465,565	17,465,565	-	17,465,565	17,465,565	-			
N/A Data Analytics	-	-	-	4,500,000	-	4,500,000	4,500,000	-	4,500,000			
Total	\$3,970,462,679	\$1,609,614,221	\$2,360,848,458	\$331,324,964	\$65,773,422	\$265,551,542	\$4,301,787,643	\$1,675,387,643	\$2,626,400,000			

Transportation - Highway Fund									
Budget Code 84210		Base Budget		<u>Le</u>	gislative Chang	<u>es</u>	<u>F</u>	Revised Budget	
Fund			Net			Net			Net
Code Fund Name	Requirements	Receipts	Appropriation	Requirements	Receipts	Appropriation	Requirements	Receipts	Appropriation
0001 Board of Transportation	80,676	-	80,676	-		-	80,676	-	80,676
0002 Communications	2,320,721	-	2,320,721	-			2,320,721		2,320,721
0005 Security	1,763,286	-	1,763,286	-			1,763,286	-	1,763,286
0006 Legal - Attorney General Staff	1,771,113	-	1,771,113	-			1,771,113	-	1,771,113
0007 Administration - Secretary	4,144,577	203,721	3,940,856	-		-	4,144,577	203,721	3,940,856
0035 Bicycle Program	790,106	-	790,106	-			790,106	-	790,106
0036 Public Transportation	391,125	-	391,125	-		-	391,125	-	391,125
0037 Rail Division	608,477	-	608,477	-		-	608,477	-	608,477
0041 Aeronautics	2,348,062	203,717	2,144,345	1,702,313		- 1,702,313	4,050,375	203,717	3,846,658
0042 Governor's Highway Safety Program	611,092	305,546	305,546	-			611,092	305,546	305,546
0049 Driver Licensing	54,965,281	309,531	54,655,750	-		-	54,965,281	309,531	54,655,750
0054 Motor Vehicle Exhaust Emissions	9,662,403	=	9,662,403	-			9,662,403	-	9,662,403
0055 Chief Engineer	1,173,626	-	1,173,626	-		-	1,173,626	-	1,173,626
0056 Deputy Chief Engineer of Operations	726,614	-	726,614	-			726,614	-	726,614
0149 Transportation Mobility and Safety	6,229,353	6,229,353	-	-		-	6,229,353	6,229,353	-
0177 Computer Systems	426,047	426,047	-	-		-	426,047	426,047	-
0178 Environmental Analysis	463,371	463,371	-	-		-	463,371	463,371	-
0704 Legal - Field	-	-	-	-		-	-	-	-
0714 Engineer Trainee Program	-	=	-	-			-	-	-
0720 Governor's Highway Safety Program	-	=	-	-			-	-	-
0852 DOR - International Registration Plan	260,523	-	260,523	-		-	260,523	-	260,523
0862 DOAg - Gasoline Inspection Fee	5,977,526	-	5,977,526	-		-	5,977,526	-	5,977,526
0864 DOR - Gasoline Tax Collections	5,831,338	-	5,831,338	-		-	5,831,338	-	5,831,338
0865 DHHS - Chemical Testing	674,363	-	674,363	-		-	674,363	-	674,363
0869 Reserve - Global TransPark	862,833	-	862,833	8,000,000		- 8,000,000	8,862,833	-	8,862,833
0871 Employer's Contribution - Retirement	7,563,605	-	7,563,605	(7,334,010)		- (7,334,010)	229,595		229,595
0873 Legislative Salary Increases	2,450,522	-	2,450,522	(2,126,734)		- (2,126,734)	323,788	-	323,788
0874 Salary Adjustment Fund	-	-	-	2,300,000		- 2,300,000	2,300,000	-	2,300,000
0877 Stormwater Management	500,000	-	500,000	-		-	500,000	-	500,000
0878 State Fire Protection Grant Fund	158,000	-	158,000	-			158,000		158,000

Trans	portation - Highway Fund							,		
Budge	et Code 84210		Base Budget		<u>Le</u>	gislative Chang	<u>es</u>		<u>Revised Budget</u>	
Fund				Net			Net			Net
Code	Fund Name	Requirements	Receipts	Appropriation	Requirements	Receipts	Appropriation	Requirements	Receipts	Appropriation
0881	Consolidated Call Center	556,074		556,074	-		-	556,074		556,074
0882	Reserve - Visitor Center	400,000	400,000	-	-			400,000	400,000	
0885	Reserve - State Employee Medical Plan	1,069,936	-	1,069,936	(1,066,295)		- (1,066,295)	3,641	-	3,641
0889	OSBM - Civil Penalty	69,218,760	69,218,760	-	-			69,218,760	69,218,760	
	GARVEE Bond Redemption	92,235,000	92,235,000	-	-			92,235,000	92,235,000	
0893	OSC - Best Shared Services	557,395	-	557,395	-			557,395	-	557,395
0933	Reserve - Minority Contractor Development	150,000	-	150,000	-		-	150,000	-	150,000
0934	Reserve - General Maintenance	471,771,123	-	471,771,123	110,786,694		- 110,786,694	582,557,817	-	582,557,817
0937	Reserve - Administration Reduction	(581,441)	-	(581,441)	-		-	(581,441)	-	(581,441)
1018	Chief Engineer DOH Special Projects	437,087	437,087	-	-		-	437,087	437,087	
1020	Utilities Unit - Engineering and Encroach	-	-	-	-			-	-	
1065	Utilities Unit - Administration	306,872	306,872	=	-		-	306,872	306,872	
1066	Utilities Unit - Field	-	-	=	-		-	-	-	
1067	Materials and Tests Unit	1,030,645	1,030,645	=	-		-	1,030,645	1,030,645	
1068	Materials and Tests - Field	-	-	-	-		-	-	-	
1069	Roadside Environmental Unit	2,822,306	-	2,822,306	-		-	2,822,306	-	2,822,306
1070	Construction Unit	746,242	746,242	-	-		-	746,242	746,242	
1071	Construction Unit - Field	-	-	-	-			-	-	
1078	Office of Civil Rights Admin (Title VI)	540,049	540,049	=	-		-	540,049	540,049	
1080	Roadside Environmental Unit - SW Field	-	-	=	-		-	-	-	
1081	OCR - Field (Finance, BOWD, OJT, Cert)	-	-	-	-		-	-	-	
1087	Safe Routes to School - Field	-	-	-	-			-	-	
1088	Public Information - Field	-	-	-	-			-	-	
1097	SPOT - Field	-	-	-	-			-	-	
1098	HR Talent Management - Field	-	-	-	-			-	-	
1099	Governance Office - Field	-	-	-	-			-	-	
1104	Governance Office - Admin	628,836	-	628,836	-			628,836	-	628,836
1112	State Road Maintenance - Field	-	-	-	-			-	-	
1129	Office of Civil Rights Administration	385,701	385,701	-	-			385,701	385,701	
	Office of Civil Rights ADA & EEO	796,639	-	796,639	-			796,639	-	796,639

Transportation - Highway Fund									
Budget Code 84210		Base Budget		<u>Le</u>	gislative Chang	<u>es</u>	<u> </u>	Revised Budget	
Fund			Net			Net			Net
Code Fund Name	Requirements	Receipts	Appropriation	Requirements	Receipts	Appropriation	Requirements	Receipts	Appropriation
1136 State Road Maintenance - Field	-	-	-	-		-	-	-	-
1186 Structures Management	546,230	546,230	-	-		-	546,230	546,230	-
1201 Division 1 - Right of Way Administration	64,718	64,718	-	-		-	64,718	64,718	-
1202 Division 2 - Right of Way Administration	63,469	63,469	-	-		-	63,469	63,469	-
1203 Division 3 - Right of Way Administration	70,667	70,667	-	-		-	70,667	70,667	-
1204 Division 4 - Right of Way Administration	63,477	63,477	-	-		-	63,477	63,477	-
1205 Division 5 - Right of Way Administration	92,613	92,613	-	-		-	92,613	92,613	-
1206 Division 6 - Right of Way Administration	62,220	62,220	-	-		-	62,220	62,220	-
1208 Division 8 - Right of Way Administration	64,182	64,182	-	-		-	64,182	64,182	-
1209 Division 9 - Right of Way Administration	125,194	125,194	-	-		-	125,194	125,194	-
1210 Division 10 - Right of Way Administration	63,975	63,975	-	-		-	63,975	63,975	-
1211 Division 11 - Right of Way Administration	65,306	65,306	-	-		-	65,306	65,306	-
1212 Division 12 - Right of Way Administration	55,314	55,314	-	-		-	55,314	55,314	-
1213 Division 13 - Right of Way Administration	60,238	60,238	-	-		-	60,238	60,238	-
1214 Division 14 - Right of Way Administration	62,221	62,221	-	-		-	62,221	62,221	-
1255 Performance Metrics Management	-	-	-	-		-	-	-	-
1256 Planning and Programming - Administration	1,538,101	1,538,101	-	-		-	1,538,101	1,538,101	-
1258 Planning and Programming - Field	-	-	-	-		-	-	-	-
1260 State Ethics Commission	56,816	-	56,816	-		-	56,816	-	56,816
1272 Planning and Programming - HF Admin	87,377	-	87,377	-		-	87,377	-	87,377
1288 North Carolina State Ports Authority	-	-	-	-		-	-	-	-
1304 DMV Hearings	1,518,875	1,518,875	-	-			1,518,875	1,518,875	-
1309 Schedule Management Admin	483,400	483,400	-	-			483,400	483,400	-
1310 Schedule Management Field	-	-	-	-		-	-	-	-
1313 Contract Professional Services Admin	61,959	61,959	-	-		-	61,959	61,959	-
1314 Contract Svcs Professional Svcs Field	-	-	-	-		-	-	-	-
1315 Contract Services Standards Admin	1,091,446	1,091,446	-	-			1,091,446	1,091,446	-
1316 Contract Svcs Contract Standards Field	-	-	-	-			-	-	-
1319 Contract Svcs Design-Build Field	-	-	-	-			-	-	-
1320 Contract Svcs Design-Build Admin	177,965	177,965	-				177,965	177,965	-

Transportation - Highway Fund									
Budget Code 84210		Base Budget		<u>Le</u>	gislative Change	<u>es</u>	<u> </u>	Revised Budget	
Fund			Net			Net			Net
Code Fund Name	Requirements	Receipts	Appropriation	Requirements	Receipts	Appropriation	Requirements	Receipts	Appropriation
1328 OSBM- Transportation Oversight Manager	163,384	-	163,384	-		_	163,384	-	163,384
7011 Inspector General	2,097,972	278,325	1,819,647	-		-	2,097,972	278,325	1,819,647
7015 Human Resources	6,623,078		6,623,078	-		-	6,623,078		6,623,078
7020 Financial	11,844,878	5,428,418	6,416,460	-		-	11,844,878	5,428,418	6,416,460
7025 Information Technology	61,773,037	6,233,856	55,539,181	1,882,602		1,882,602	63,655,639	6,233,856	57,421,783
7030 Administrative Support Services	12,562,534		12,562,534	2,500,000		2,500,000	15,062,534		15,062,534
7031 Facilities Management	8,692,486	1,621,175	7,071,311	500,000		500,000	9,192,486	1,621,175	7,571,311
7040 Ferry Administration	1,250,392	-	1,250,392	(1,250,392)		(1,250,392)	-	-	-
7050 DMV - Commissioner's Office	17,289,419	1,000	17,288,419	337,959		- 337,959	17,627,378	1,000	17,626,378
7055 DMV Vehicle Services	66,206,427	19,738,540	46,467,887	-		-	66,206,427	19,738,540	46,467,887
7056 DMV Processing Services	7,369,669	1,497,092	5,872,577	-		-	7,369,669	1,497,092	5,872,577
7060 License and Theft Bureau	18,980,245	836,603	18,143,642	-		-	18,980,245	836,603	18,143,642
7070 Transportation Planning Program	830,832	80,832	750,000	-		-	830,832	80,832	750,000
7080 Division 1	1,859,692	-	1,859,692	-		-	1,859,692	-	1,859,692
7085 Division 2	1,781,726	-	1,781,726	-		-	1,781,726	-	1,781,726
7090 Division 3	2,068,097	-	2,068,097	-		-	2,068,097	-	2,068,097
7095 Division 4	1,936,362	-	1,936,362	-		-	1,936,362	-	1,936,362
7100 Division 5	2,250,567	-	2,250,567	-		-	2,250,567	-	2,250,567
7105 Division 6	2,030,060	=	2,030,060	-		-	2,030,060	=	2,030,060
7110 Division 7	2,107,002	-	2,107,002	-		-	2,107,002	-	2,107,002
7115 Division 8	1,601,570	=	1,601,570	-		-	1,601,570	=	1,601,570
7120 Division 9	1,880,449	-	1,880,449	-		_	1,880,449	-	1,880,449
7125 Division 10	2,439,853	-	2,439,853	-		_	2,439,853	-	2,439,853
7130 Division 11	1,695,571	=	1,695,571	-		-	1,695,571	-	1,695,571
7135 Division 12	1,943,071	-	1,943,071	-		_	1,943,071	-	1,943,071
7140 Division 13	1,587,848	-	1,587,848	-		-	1,587,848	-	1,587,848
7145 Division 14	1,822,616	-	1,822,616	-		-	1,822,616	-	1,822,616
7150 Preconstruction Design Administration	1,397,867	1,397,867	-	-		-	1,397,867	1,397,867	-
7153 Technical Services - Administration	4,391,002	4,073,365	317,637	-		-	4,391,002	4,073,365	317,637
7175 Field Operations Support	1,546,045	=	1,546,045	-		-	1,546,045	-	1,546,045

Trans	portation - Highway Fund									
Budge	et Code 84210		Base Budget		<u>Le</u>	egislative Change	<u>es</u>		Revised Budget	
Fund				Net			Net			Net
Code		Requirements	Receipts	Appropriation	Requirements	Receipts	Appropriation	Requirements	Receipts	Appropriation
7176	State Asset Management	1,486,933	40,000	1,446,933	-		-	1,486,933	40,000	1,446,933
7185	Safety	2,006,499	649,415	1,357,084	-		-	2,006,499	649,415	1,357,084
_	Right of Way - Administration	2,806,062	2,806,062	-	-		-	2,806,062	2,806,062	-
	01 Field	-	-	-	-		-	-	-	-
	02 Field	-	-	-	-		-	-	-	-
	03 Field	-	-	-	-		-	-	-	-
_	04 Field	-	-	-	-		-	-	-	
	05 Field	-	-	-	-		-	-	-	
	06 Field	-	-	-	-		-	-	-	
7385	07 Field	-	-	-	-		-	-	-	-
7415	08 Field	-	-	-	-		-	-	-	-
7445	09 Field	-	-	-	-		-	-	-	-
7470	10 Field	-	-	-	-		-	-	-	-
7500	11 Field	-	-	-	-		-	-	-	-
7530	12 Field	-	-	-	-		-	-	-	-
7555	13 Field	-	_	-	-		-	-	-	_
	14 Field	-	_	-	-		-	-	-	_
7615	Ferry	-	-	-	-		-	-	-	-
7620	Facilities Mgmt and Ops Support	-	-	-	-		-	-	-	-
7625	Preconstruction Design - Field	-	-	-	-		-	-	-	-
7626	Technical Services - Field	-	-	-	-		-	-	-	-
7627	Structures Management - Field	-	-	-	-		-	-	-	-
7665	Construction Materials - Field	-	-	-	-		-	-	-	-
7671	Traffic Mobility and Safety	-	-	-	-		-	-	-	-
7675	Right of Way - Field	-	-	-	-		-	-	-	-
7685	Transportation Planning Program - Field	-	-	-	-		-	-	-	-
7695	Environmental Analysis - Field	-		-	-		-	-	-	
	Construction and Maintenance - Field	-		-			-	-	-	
7705	Grants - Field	-		-			-	-	-	-
7710	Equipment and Inventory Unit	-	-	-	-		-	-	-	-

	portation - Highway Fund									
Budge	et Code 84210		Base Budget		<u>Le</u>	gislative Change	<u>s</u>		Revised Budget	
Fund				Net			Net			Net
Code		Requirements	Receipts	Appropriation	Requirements	Receipts	Appropriation	Requirements	Receipts	Appropriation
7812	Construction - Secondary	12,000,000	-	12,000,000	-	-	-	12,000,000	-	12,000,000
7817	Spot Safety	12,100,000	-	12,100,000	-	-	-	12,100,000	-	12,100,000
7818	Construction - Contingency	12,000,000	-	12,000,000	-	-	-	12,000,000	-	12,000,000
7824	Contract Resurfacing	520,599,527	-	520,599,527	50,000,000	-	50,000,000	570,599,527	-	570,599,527
7825	Ferry Operations	50,725,247	2,500,000	48,225,247	6,510,735	(2,500,000)	9,010,735	57,235,982	-	57,235,982
7826	Capital Improvements	-	-	-	10,409,756	6,865,784	3,543,972	10,409,756	6,865,784	3,543,972
7827	FHWA Construction	1,195,764,700	1,195,764,700	-	-	-	-	1,195,764,700	1,195,764,700	-
7828	Governor's Highway Safety Program	13,500,000	13,500,000	=	-	=	-	13,500,000	13,500,000	-
7829	Railroad Program	68,306,379	27,501,518	40,804,861	2,000,000	-	2,000,000	70,306,379	27,501,518	42,804,861
7830	Airports Program	148,325,930	21,000,000	127,325,930	600,000	=	600,000	148,925,930	21,000,000	127,925,930
7831	Public Transportation - Highway Fund	135,742,417	44,458,265	91,284,152	(23,070,648)	-	(23,070,648)	112,671,769	44,458,265	68,213,504
7832	OSHA Program	358,030	-	358,030	-	-	-	358,030	-	358,030
7834	Motor Carrier Safety	2,196,571	-	2,196,571	-	-	-	2,196,571	-	2,196,571
7836	State Aid - Highway Fund for WBS	143,102,801	-	143,102,801	11,772,199	-	11,772,199	154,875,000	-	154,875,000
7838	Economic Development	-	-	-	15,000,000	15,000,000	-	15,000,000	15,000,000	
7839	Bridge Program	265,324,607	-	265,324,607	8,843,223	-	8,843,223	274,167,830	-	274,167,830
7841	Pavement Preservation	82,708,490	-	82,708,490	2,649,858	-	2,649,858	85,358,348	-	85,358,348
7842	Bridge Preservation	67,710,543	-	67,710,543	2,189,008	-	2,189,008	69,899,551	-	69,899,551
7843	Roadside Environmental	98,307,892	-	98,307,892	18,869,802	-	18,869,802	117,177,694	-	117,177,694
7844	Mobility Modernization	41,443,078	-	41,443,078	-	-	-	41,443,078	-	41,443,078
7845	Rail Equipment Overhaul	1,200,000	-	1,200,000	-	-	-	1,200,000	-	1,200,000
Depar	rtment Wide									
N/A	Compensation Increase Reserve	-	-	-	21,790,251	-	21,790,251	21,790,251	-	21,790,251
N/A	State Retirement Contributions	-	-	-	7,549,441	-	7,549,441	7,549,441	-	7,549,441
N/A	State Health Plan	-	_	-	6,059,183	-	6,059,183	6,059,183	-	6,059,183
N/A	State Fiscal Recovery Fund - Premium Pay	-	-	-	-	-	-	-	-	-
	Data Analytics	-	-	-	4,500,000	-	4,500,000	4,500,000	-	4,500,000
T - 4 - •		*** *********************************	\$4 F00 400 04F	*** *** ***	0004 004 045	\$40.00E =0.4	***	** 454 040 000	#4 F40 F40 CCC	*** *** ***
Total		\$5,890,041,084	\$1,529,180,245	\$2,360,860,839	\$261,904,945	\$19,365,784	\$242,539,161	\$4,151,946,029	\$1,548,546,029	⊅∠,603,400,000

Budget	Code 84210	Base	<u>Legislative</u>	Legislative Changes			
Fund Code	Fund Name	Total Requirements	Net Appropriation	Receipts	Total Requirements		
0001	Board of Transportation	-	-	-			
0002	Communications	19.000	-	-	19.000		
0005	Security	2.000	-	-	2.000		
0006	Legal - Attorney General Staff	18.000	-	-	18.000		
0007	Administration - Secretary	24.000	-	-	24.000		
0035	Bicycle Program	3.000	-	-	3.000		
0036	Public Transportation	3.000	-		3.000		
0037	Rail Division	6.000	-	-	6.000		
0041	Aeronautics	14.000	13.000	-	27.000		
0042	Governor's Highway Safety Program	5.000	_	-	5.000		
0049	Driver Licensing	638.000	-		638.000		
0054	Motor Vehicle Exhaust Emissions	71.000	-		71.000		
0055	Chief Engineer	5.000	_	_	5.000		
0056	Deputy Chief Engineer of Operations	2.000	-		2.000		
0149	Transportation Mobility and Safety	41.000	_	-	41.000		
0177	Computer Systems	-	-	-			
0178	Environmental Analysis	3.000	-	-	3.00		
0704	Legal - Field	45.000	-	-	45.00		
0714	Engineer Trainee Program	72.000	-	-	72.000		
0720	Governor's Highway Safety Program	8.000	-	-	8.00		
0852	DOR - International Registration Plan	-	-	-			
0862	DOAg - Gasoline Inspection Fee	-	-	-			
0864	DOR - Gasoline Tax Collections	-	-	-			
0865	DHHS - Chemical Testing	-	-	-			
0869	Reserve - Global TransPark	-	-	-			
0871	Employer's Contribution - Retirement	-	-	-			
0873	Legislative Salary Increases	-	-	-			
0874	Salary Adjustment Fund	-	-	-			
0877	Stormwater Management	-	-	-			
0878	State Fire Protection Grant Fund	-	-	-			
0881	Consolidated Call Center	-	-	-			
0882	Reserve - Visitor Center	-	-	-			
0885	Reserve - State Employee Medical Plan	-	-	-			
0889	OSBM - Civil Penalty	-	-	-			
0892	GARVEE Bond Redemption	-	-	-			
0893	OSC - Best Shared Services	-	-	-			
0933	Reserve - Minority Contractor Development	-	-	-			
0934	Reserve - General Maintenance	-	-	-			
0937	Reserve - Administration Reduction	-	-	-			
1018	Chief Engineer DOH Special Projects	3.000	-	-	3.000		
1020	Utilities Unit - Engineering and Encroachmen	17.000	-	-	17.000		
1065	Utilities Unit - Administration	3.000	-	-	3.000		
1066	Utilities Unit - Field	14.000	_	_	14.000		

Budget	Code 84210	Base	Legislative	<u>Changes</u>	Revised
Fund Code	Fund Name	Total Requirements	Net Appropriation	Receipts	Total Requirements
1067	Materials and Tests Unit	12.000	-		12.000
1068	Materials and Tests - Field	148.000	-		148.000
1069	Roadside Environmental Unit	19.000	-		19.000
1070	Construction Unit	5.000	-		5.000
1071	Construction Unit - Field	19.000	-		19.000
1078	Office of Civil Rights Admin (Title VI)	4.000	-		4.000
1080	Roadside Environmental Unit - SW Field	31.000	-		- 31.000
1081	OCR - Field (Finance, BOWD, OJT, Cert)	23.000	-		- 23.000
1087	Safe Routes to School - Field	1.000	-		1.000
1088	Public Information - Field	9.000	-		9.000
1097	SPOT - Field	4.000	-		4.000
1098	HR Talent Management - Field	2.000	-		2.000
1099	Governance Office - Field	5.000	-		5.000
1104	Governance Office - Admin	5.000	-		5.000
1112	State Road Maintenance - Field	14.000	-		14.000
1129	Office of Civil Rights Administration	3.000	-		3.000
1130	Office of Civil Rights ADA & EEO	7.000	-		7.000
1136	State Road Maintenance - Field	3.000	-		3.000
1186	Structures Management	4.000	-		4.000
1201	Division 1 - Right of Way Administration	1.000	-		1.000
1202	Division 2 - Right of Way Administration	1.000	-		1.000
1203	Division 3 - Right of Way Administration	1.000	-		1.000
1204	Division 4 - Right of Way Administration	1.000	-		1.000
1205	Division 5 - Right of Way Administration	1.000	-		1.000
1206	Division 6 - Right of Way Administration	1.000	-		1.000
1208	Division 8 - Right of Way Administration	1.000	-		1.000
1209	Division 9 - Right of Way Administration	2.000	-		2.000
1210	Division 10 - Right of Way Administration	1.000	-		1.000
1211	Division 11 - Right of Way Administration	1.000	-		1.000
1212	Division 12 - Right of Way Administration	1.000	-		1.000
1213	Division 13 - Right of Way Administration	1.000	-		1.000
1214	Division 14 - Right of Way Administration	1.000	-		1.000
1255	Performance Metrics Management	2.000	-		2.000
1256	Planning and Programming - Administration	11.000	-		11.000
1258	Planning and Programming - Field	37.000	-		37.000
1260	State Ethics Commission	-	-		_
1272	Planning and Programming - HF Admin	1.000	-		1.000
1288	North Carolina State Ports Authority	-	-		_
1304	DMV Hearings	15.000	-		15.000
1309	Schedule Management Admin	3.000	-		3.000
1310	Schedule Management Field	4.000	-		4.000
1313	Contract Professional Services Admin	1.000	-		1.000
1314	Contract Svcs Professional Svcs Field	8.000	_		8.000

ransportation - Highway Fund										
Budget	Code 84210	Base	Legislative	<u>Changes</u>	Revised					
Fund Code	Fund Name	Total Requirements	Net Appropriation	Receipts	Total Requirements					
1315	Contract Services Standards Admin	11.000	-	-	11.000					
1316	Contract Svcs Contract Standards Field	32.000	-	-	32.000					
1319	Contract Svcs Design-Build Field	13.000	-	-	13.000					
1320	Contract Svcs Design-Build Admin	1.000	-	-	1.000					
1328	OSBM- Transportation Oversight Manager	-	-	-						
7011	Inspector General	17.000	-	-	17.000					
7015	Human Resources	65.000	-	-	65.000					
7020	Financial	108.000	-	-	108.000					
7025	Information Technology	-	-	-						
7030	Administrative Support Services	13.000	-	-	13.000					
7031	Facilities Management	25.000	-	-	25.000					
7040	Ferry Administration	10.000	(10.000)	-						
7050	DMV - Commissioner's Office	192.000	-	-	192.000					
7055	DMV Vehicle Services	356.000	-	-	356.000					
7056	DMV Processing Services	97.000	-	-	97.000					
7060	License and Theft Bureau	190.000	-	-	190.000					
7070	Transportation Planning Program	1.000	-	-	1.000					
7080	Division 1	15.000	-	-	15.000					
7085	Division 2	13.000	-	-	13.000					
7090	Division 3	18.000	-	-	18.000					
7095	Division 4	14.000	-	-	14.000					
7100	Division 5	19.000	-	-	19.000					
7105	Division 6	17.000	-	-	17.000					
7110	Division 7	17.000	-	-	17.000					
7115	Division 8	12.000	-	-	12.000					
7120	Division 9	17.000	-	-	17.000					
7125	Division 10	21.000	-	-	21.000					
7130	Division 11	12.000	-	-	12.000					
7135	Division 12	14.000	-	-	14.000					
7140	Division 13	12.000	-	-	12.000					
7145	Division 14	14.000	-	-	14.000					
7150	Preconstruction Design Administration	9.000	-	-	9.000					
7153	Technical Services - Administration	30.000	-	-	30.000					
7175	Field Operations Support	10.000	-	-	10.000					
7176	State Asset Management	13.000	-	-	13.000					
7185	Safety	15.000	-	-	15.000					
7190	Right of Way - Administration	23.000	-	-	23.000					
7200	01 Field	388.000	-	-	388.000					
7235	02 Field	332.000	-	-	332.000					
7265	03 Field	332.000	-	-	332.000					
7295	04 Field	393.000	_	-	393.000					
7325	05 Field	426.000	-	-	426.000					
	06 Field	351.000	_	-	351.000					

Budget	Code 84210	Base	Legislative	Changes	Revised
Fund Code	Fund Name	Total Requirements	Net Appropriation	Receipts	Total Requirements
7385	07 Field	331.000	-		331.000
7415	08 Field	371.000	-		371.000
7445	09 Field	307.000	-		307.000
7470	10 Field	352.000	-		352.000
7500	11 Field	429.000	-		429.000
7530	12 Field	331.000	-		331.000
7555	13 Field	389.000	-		389.000
7580	14 Field	430.000	-		430.000
7615	Ferry	493.000	(493.000)		-
7620	Facilities Mgmt and Ops Support	7.000	-		7.000
7625	Preconstruction Design - Field	146.000	-		146.000
7626	Technical Services - Field	237.000	-		237.000
7627	Structures Management - Field	153.000	-		153.000
7665	Construction Materials - Field	2.000	-		2.000
7671	Traffic Mobility and Safety	135.000	-		135.000
7675	Right of Way - Field	54.000	-		54.000
7685	Transportation Planning Program - Field	92.000	-		92.000
7695	Environmental Analysis - Field	57.000	-		57.000
7700	Construction and Maintenance - Field	959.000	-		959.000
7705	Grants - Field	79.000	(16.000)		- 63.000
7710	Equipment and Inventory Unit	893.000	-		- 893.000
7812	Construction - Secondary	-	-		
7817	Spot Safety	-	-		
7818	Construction - Contingency	_	-		-
7824	Contract Resurfacing	_	-		-
	Ferry Operations	_	500.000		500.000
7826	Capital Improvements	_	-		-
7827	FHWA Construction	_	-		-
7828	Governor's Highway Safety Program	_	-		-
	Railroad Program	_	-		-
	Airports Program	-	-		
	Public Transportation - Highway Fund	-	-		
	OSHA Program	-	-		
	Motor Carrier Safety	-	-		
7836	State Aid - Highway Fund for WBS	=	-		
	Economic Development	=	-		
	Bridge Program	-	-		-
	Pavement Preservation	-	-		-
	Bridge Preservation	-	-		-
7843	Roadside Environmental	-	-		-
	Mobility Modernization	-	_		_
	Rail Equipment Overhaul	_	_		_

Transp	ortation - Highway Fund					
Budget	Code 84210	Base	Legislative	Legislative Changes		
Fund Code	Fund Name	Total Requirements	Net Appropriation	Receipts	Total Requirements	
N/A	Vacant Position Eliminations	-	(193.000)		- (193.000)	
Total F	TE	11,345.000	(199.000)		- 11,146.000	

Budget	Code 84210	Base	Legislative	<u>Changes</u>	Revised
Fund Code	Fund Name	Total Requirements	Net Appropriation	Receipts	Total Requirements
0001	Board of Transportation	-	-		
0002	Communications	19.000	-		19.000
0005	Security	2.000	-		2.000
0006	Legal - Attorney General Staff	18.000	-		18.000
0007	Administration - Secretary	24.000	-		24.000
0035	Bicycle Program	3.000	-		3.000
0036	Public Transportation	3.000	-		3.000
0037	Rail Division	6.000	-		6.000
0041	Aeronautics	14.000	13.000		27.000
0042	Governor's Highway Safety Program	5.000	-		5.000
0049	Driver Licensing	638.000	-		638.000
0054	Motor Vehicle Exhaust Emissions	71.000	-		71.000
0055	Chief Engineer	5.000	-		5.000
0056	Deputy Chief Engineer of Operations	2.000	-		2.000
0149	Transportation Mobility and Safety	41.000	-		41.000
0177	Computer Systems	-	-		_
0178	Environmental Analysis	3.000	-		3.000
0704	Legal - Field	45.000	-		45.000
0714	Engineer Trainee Program	72.000	-		72.000
0720	Governor's Highway Safety Program	8.000	-		8.000
0852	DOR - International Registration Plan	-	-		
0862	DOAg - Gasoline Inspection Fee	-	-	,	
0864	DOR - Gasoline Tax Collections	-	-		
0865	DHHS - Chemical Testing	-	-		-
0869	Reserve - Global TransPark	-	-		-
0871	Employer's Contribution - Retirement	-	-		-
0873	Legislative Salary Increases	-	-		-
0874	Salary Adjustment Fund	-	-		-
0877	Stormwater Management	-	-		-
0878	State Fire Protection Grant Fund	-	-		-
0881	Consolidated Call Center	-	-		-
0882	Reserve - Visitor Center	-	-		-
0885	Reserve - State Employee Medical Plan	-	-		-
0889	OSBM - Civil Penalty	-	-		-
0892	GARVEE Bond Redemption	-	_		-
0893	OSC - Best Shared Services	-	_		-
0933	Reserve - Minority Contractor Development	-	_		-
0934	Reserve - General Maintenance	-	-		-
0937	Reserve - Administration Reduction	-	_		-
1018	Chief Engineer DOH Special Projects	3.000	_		3.000
1020	Utilities Unit - Engineering and Encroachmen	17.000	_		17.000
1065	Utilities Unit - Administration	3.000	_		3.000
1066	Utilities Unit - Field	14.000	_		14.000

Transportation - Highway Fund											
Budget	Code 84210	4210 <u>Base</u> <u>Legislat</u>			Revised						
Fund Code	Fund Name	Total Requirements	Net Appropriation	Receipts	Total Requirements						
1067	Materials and Tests Unit	12.000	-	-	12.000						
1068	Materials and Tests - Field	148.000	-	-	148.000						
1069	Roadside Environmental Unit	19.000	-	-	19.000						
1070	Construction Unit	5.000	-	-	5.000						
1071	Construction Unit - Field	19.000	-	-	19.000						
1078	Office of Civil Rights Admin (Title VI)	4.000	_	-	4.000						
1080	Roadside Environmental Unit - SW Field	31.000	_	-	31.000						
1081	OCR - Field (Finance, BOWD, OJT, Cert)	23.000	_	-	23.000						
1087	Safe Routes to School - Field	1.000	-	-	1.000						
1088	Public Information - Field	9.000	_	-	9.000						
1097	SPOT - Field	4.000	_	-	4.000						
1098	HR Talent Management - Field	2.000	-	-	2.000						
1099	Governance Office - Field	5.000	-	-	5.000						
1104	Governance Office - Admin	5.000	-	-	5.000						
1112	State Road Maintenance - Field	14.000	-	-	14.000						
1129	Office of Civil Rights Administration	3.000	-	-	3.000						
1130	Office of Civil Rights ADA & EEO	7.000	-	-	7.000						
1136	State Road Maintenance - Field	3.000	-	-	3.000						
1186	Structures Management	4.000	-	-	4.000						
1201	Division 1 - Right of Way Administration	1.000	-	-	1.000						
1202	Division 2 - Right of Way Administration	1.000	-	-	1.000						
1203	Division 3 - Right of Way Administration	1.000	_	-	1.000						
1204	Division 4 - Right of Way Administration	1.000	_	-	1.000						
1205	Division 5 - Right of Way Administration	1.000	-	-	1.000						
1206	Division 6 - Right of Way Administration	1.000	-	-	1.000						
1208	Division 8 - Right of Way Administration	1.000	-	-	1.000						
1209	Division 9 - Right of Way Administration	2.000	-	-	2.000						
1210	Division 10 - Right of Way Administration	1.000	-	-	1.000						
1211	Division 11 - Right of Way Administration	1.000	-	-	1.000						
1212	Division 12 - Right of Way Administration	1.000	-	-	1.000						
1213	Division 13 - Right of Way Administration	1.000	-	-	1.000						
1214	Division 14 - Right of Way Administration	1.000	-	-	1.000						
1255	Performance Metrics Management	2.000	-	-	2.000						
1256	Planning and Programming - Administration	11.000	-	-	11.000						
1258	Planning and Programming - Field	37.000	-	-	37.000						
1260	State Ethics Commission	-	-	-							
1272	Planning and Programming - HF Admin	1.000	-	-	1.000						
1288	North Carolina State Ports Authority	-	_	-							
1304	DMV Hearings	15.000	_	-	15.000						
1309	Schedule Management Admin	3.000	-	-	3.000						
1310	Schedule Management Field	4.000	_	-	4.000						
1313	Contract Professional Services Admin	1.000	_	-	1.000						
1314	Contract Svcs Professional Svcs Field	8.000			8.000						

Budget	Code 84210	10 <u>Base</u> <u>Legislativ</u>			
Fund Code	Fund Name	Total Requirements	Net Appropriation	Receipts	Total Requirements
1315	Contract Services Standards Admin	11.000	-	-	11.000
1316	Contract Svcs Contract Standards Field	32.000	-	-	32.000
1319	Contract Svcs Design-Build Field	13.000	-	-	13.000
1320	Contract Svcs Design-Build Admin	1.000	-	-	1.000
1328	OSBM- Transportation Oversight Manager	-	-	-	
7011	Inspector General	17.000	-	-	17.000
7015	Human Resources	65.000	-	-	65.000
7020	Financial	108.000	-	-	108.000
7025	Information Technology	-	-	-	
7030	Administrative Support Services	13.000	-	-	13.000
7031	Facilities Management	25.000	-	_	25.000
7040	Ferry Administration	10.000	(10.000)	-	
7050	DMV - Commissioner's Office	192.000	-	-	192.000
7055	DMV Vehicle Services	356.000	-	-	356.000
7056	DMV Processing Services	97.000	-	-	97.000
7060	License and Theft Bureau	190.000	-	-	190.000
7070	Transportation Planning Program	1.000	-	-	1.000
7080	Division 1	15.000	-	-	15.000
7085	Division 2	13.000	-	-	13.000
7090	Division 3	18.000	-	-	18.000
7095	Division 4	14.000	-	-	14.000
7100	Division 5	19.000	-	-	19.000
7105	Division 6	17.000	-	-	17.000
7110	Division 7	17.000	-	_	17.000
7115	Division 8	12.000	-	_	12.000
7120	Division 9	17.000	-	-	17.000
7125	Division 10	21.000	-	_	21.000
7130	Division 11	12.000	-	-	12.000
7135	Division 12	14.000	-	-	14.000
7140	Division 13	12.000	-	_	12.000
7145	Division 14	14.000	-	-	14.000
7150	Preconstruction Design Administration	9.000	-	_	9.000
7153	Technical Services - Administration	30.000	_	-	30.000
7175	Field Operations Support	10.000	_	-	10.000
7176	State Asset Management	13.000	-	-	13.000
7185	Safety	15.000	-	-	15.000
7190	Right of Way - Administration	23.000	-	-	23.000
7200	01 Field	388.000	-	-	388.000
7235	02 Field	332.000	_	-	332.000
7265	03 Field	332.000	_	-	332.000
7295	04 Field	393.000	_	-	393.000
7325	05 Field	426.000	_	-	426.000
	06 Field	351.000	_		351.000

Budget	Code 84210	Base	Legislative	Changes	Revised
Fund Code Fund Name		Total Requirements	Net Appropriation	Receipts	Total Requirements
7385	07 Field	331.000	-		331.000
7415	08 Field	371.000	-		371.000
7445	09 Field	307.000	-		307.000
7470	10 Field	352.000	-		352.000
7500	11 Field	429.000	-		429.000
7530	12 Field	331.000	-		331.000
7555	13 Field	389.000	-		389.000
7580	14 Field	430.000	-		430.000
7615	Ferry	493.000	(493.000)		-
7620	Facilities Mgmt and Ops Support	7.000	-		7.000
7625	Preconstruction Design - Field	146.000	-		146.000
7626	Technical Services - Field	237.000	-		237.000
7627	Structures Management - Field	153.000	-		153.000
7665	Construction Materials - Field	2.000	-		2.000
7671	Traffic Mobility and Safety	135.000	-		135.000
7675	Right of Way - Field	54.000	-		54.000
7685	Transportation Planning Program - Field	92.000	-		92.000
7695	Environmental Analysis - Field	57.000	-		57.000
7700	Construction and Maintenance - Field	959.000	-		959.000
7705	Grants - Field	79.000	(16.000)		- 63.000
7710	Equipment and Inventory Unit	893.000	-		- 893.000
7812	Construction - Secondary	-	-		
7817	Spot Safety	-	-		
7818	Construction - Contingency	_	-		-
7824	Contract Resurfacing	_	-		-
	Ferry Operations	_	500.000		500.000
7826	Capital Improvements	_	-		-
7827	FHWA Construction	_	-		-
7828	Governor's Highway Safety Program	_	-		-
	Railroad Program	_	-		-
	Airports Program	-	-		
	Public Transportation - Highway Fund	-	-		
	OSHA Program	-	-		
	Motor Carrier Safety	-	-		
7836	State Aid - Highway Fund for WBS	=	-		
	Economic Development	=	-		
	Bridge Program	-	-		-
	Pavement Preservation	-	-		-
	Bridge Preservation	-	-		-
7843	Roadside Environmental	-	-		-
	Mobility Modernization	-	_		_
	Rail Equipment Overhaul	_	_		_

Transp	ortation - Highway Fund				
Budget Code 84210		<u>Base</u>	Changes	Revised	
Fund Code	Fund Name	Total Requirements	Net Appropriation	Receipts	Total Requirements
N/A	Vacant Position Eliminations	-	(193.000)		- (193.000)
Total F	TE	11,345.000	(199.000)		- 11,146.000

Recommended Base Budget		FY 2021-22	FY 2022-23		
Requirements	\$	3,970,462,679 \$	3,890,041,084		
Less: Receipts	\$.	1,609,614,221 \$	1,529,180,245		
Net Appropriation	\$	2,360,848,458 \$	2,360,860,839		
FTE		11,345.000	11,345.000		
Legislative Changes					
Department Wide					
1 Compensation Increase Reserve	Requirements \$	10,903,195R	\$ 21,790,251R		
Provides funding for an across-the-board salary increase of 2.5% in FY 2021-22, and an additional across-the-board salary increase of 2.5% in FY 2022-23.	Less: Receipts \$ Net Appropriation \$ FTE	10,903,195	\$		
2 State Fiscal Recovery Fund - Premium Pay Bonuses	Requirements \$	17,465,565NR	\$ -		
Provides a \$1,000 bonus for full-time State employees and	Less: Receipts \$	17,465,565NR			
local education employees, regardless of funding source. Also provides an additional \$500 bonus to employees in at least one of the following employee groups: 1) Employees with an annual salary of less than \$75,000, 2) Law enforcement officers, 3) Employees in the Department of Public Safety, Division of Adult Correction and Juvenile Justice, with job duties requiring frequent in-person contact, or 4) Employees of the Department of Health and Human Services in a position at a 24-hour residential or treatment facility.	Net Appropriation \$	-	\$ - -		
3 State Retirement Contributions	Requirements \$	1,903,441R	\$ 4,231,724R		
Increases the State's contribution for members of the	·	2,283,160NR	3,317,717NF		
Teachers' and State Employees' Retirement System (TSERS) supported by the Highway Fund to fund the actuarially determined contribution and retiree medical premiums, and to provide one-time cost-of-living supplements to retirees of 2% in FY 2021-22 and 3% in FY 2022-23.	Less: Receipts \$ Net Appropriation \$ FTE	4,186,601 -	\$		
4 State Health Plan	Requirements \$	3,920,648R	\$ 6,059,183R		
Provides additional funding to continue health benefit	Less: Receipts \$	-	\$ -		
coverage for enrolled active employees supported by the Highway Fund for the 2021-23 fiscal biennium.	Net Appropriation \$ FTE	3,920,648 -	\$ 6,059,183		
5 Data Analytics	Requirements \$	4,500,000NR	\$ 4,500,000NF		
Provides funds to maintain DOT's existing contract for	Less: Receipts \$	<u>-</u>	\$		
transportation analytics services. The revised net appropriation for data analytics is \$5.8 million in each year of the biennium.	Net Appropriation \$ FTE	4,500,000	\$ 4,500,000 -		
Highways Maintenance Fund Code: 0934, 7821, 7822, 7824, 7839, 7841, 7842, 7843, 7844	Requirements \$ Less: Receipts \$	1,547,865,260 \$,- ,,		
,	Net Appropriation \$	1,547,865,260 \$	1,547,865,260		

Conference Report on the Base, Capital and Expansion Budget		FY 2021-22	<u> </u>	Y 2022-23
6 Bridge Program - Statutory Adjustment Fund Code: 7839	'	\$ (1,217,000 \$)R \$	(1,017,000)R
Decreases expenditures for the Bridge Program due to a projected decrease in the revenue forecast, per G.S. 119-18.	Less: Receipts Net Appropriation FTE	·	<u>-</u> \$) \$ -	(1,017,000)
7 Bridge Program Fund Code: 7839	•	\$ 9,860,22 \$	3R \$ - \$	* *
Provides additional funds for the Bridge Program. The revised net appropriation is \$274.0 million in FY 2021-22 and \$274.2 million in FY 2022-23.	Net Appropriation FTE	\$ 9,860,22	3 \$	9,860,223
8 Bridge Preservation Fund Code: 7842	•	\$ 2,189,00 \$	8R \$ - \$	
Provides additional funds for increased bridge maintenance to extend the lifespan of bridges. The revised net appropriation for bridge preservation is \$69.9 million in each year of the biennium.	Net Appropriation FTE	`-	- :	
9 Pavement Preservation Fund Code: 7841	•	\$ 2,649,85 \$	8R \$ - \$,,
Provides funds for road pavement maintenance. The revised net appropriation for pavement preservation is \$85.4 million in each year of the biennium.	Net Appropriation FTE	`	_	
10 General Maintenance Fund Code: 0934	•	\$ 70,136,52	5R \$ - \$	-,,
Increases funds available for the Statewide maintenance program, to be expended by the local highway divisions. The revised net appropriation for the General Maintenance Reserve account is \$541.9 million in FY 2021-22 and \$582.6 million in FY 2022-23.	Less: Receipts Net Appropriation FTE	·	_	
11 Contract Resurfacing Fund Code: 7824	•	\$ 50,000,00 \$	OR \$, ,
Provides funds for contract resurfacing projects. These funds are administered by the local highway divisions to improve road surfaces. The revised net appropriation for contract resurfacing projects is \$570.6 million in each year of the biennium.	Net Appropriation FTE		_	
12 Department of Public Safety Transfer Fund Code: 7843	'	\$ 1,000,00		
Transfers funds to the Department of Public Safety, Prisons Section, to enhance inmate litter removal services within the Misdemeanant Inmate Litter Crew Pilot Project.	Less: Receipts Net Appropriation FTE	\$\$ \$ 1,000,00	<u>-</u> \$ 0 \$ -	
13 Roadside Environmental Fund Code: 7843	•	\$ 17,869,80 \$	2R \$	18,869,802R
Provides funds for roadside environmental activities including litter removal, vegetation management, rest area operations and maintenance, and other roadside activities. The revised net appropriation for roadside environmental activities is \$120.0 million in each year of the biennium.	Net Appropriation FTE	·	_ ¥ 2 \$	18,869,802
Highways Maintenance Revised Budget		\$ 1,700,353,67 \$	6 \$	1,741,203,845
	Net Appropriation		•	1,741,203,845
	FTE		-	-

Со	nference Report on the Base, Capital and Expansion Budget			FY 2021-22	<u>FY</u>	2022-23
	ghways Construction nd Code: 7812, 7814, 7817, 7818, 7837, 7838	Requirements Less: Receipts	\$ \$	36,100,000	\$ \$	36,100,000
		Net Appropriation	\$	36,100,000	\$	36,100,000
		FTE		-		-
14	Contingency Fund Fund Code: 7818	Requirements Less: Receipts	\$ \$	50,000,000 N	R \$	-
	Provides additional funds for the Contingency Fund. The revised net appropriation for FY 2021-22 is \$62.0 million and \$12.0 million for FY 2022-23.	Net Appropriation	٠,	50,000,000	\$	- - -
15	Interchange Project - Economic Development Fund Code: 7838	Requirements	\$	15,000,000 N		15,000,000NF
	Provides funds from the Department of Commerce for an interchange project in Buncombe County for economic development.	Less: Receipts Net Appropriation FTE	\$ \$	15,000,000N - -	R \$_ \$	15,000,000NF - -
16	Town of Princeton Fund Code: 7812	Requirements Less: Receipts	\$ \$	750,000 N 750,000 N		-
	Budgets receipts from the State Emergency Response and Disaster Relief Fund (SERDRF) for drainage pipe replacement at Princeton High School.	Net Appropriation			\$	- - -
17	Moore County Fund Code: 7812	Requirements	\$	50,000 N		-
	Budgets receipts from the SERDRF to address new waterflow issues from roadwork upstream from the Town of Aberdeen and to repair the dam in front of Bethesda Presbyterian Church.	Less: Receipts Net Appropriation FTE	\$ \$	50,000N - -	к » _ \$	<u>-</u>
18	Duplin County Fund Code: 7812	Requirements	\$	27,500N		-
	Budgets receipts from the SERDRF for the Rattlesnake Branch project in Duplin County.	Less: Receipts Net Appropriation FTE	\$ \$	27,500 N - -	к » _ \$	- -
Hiç	ghways Construction Revised Budget	Requirements	\$	101,927,500	\$	51,100,000
		Less: Receipts	\$	15,827,500	\$	15,000,000
		Net Appropriation	\$	86,100,000	\$	36,100,000
		FTE		-		-
	well Bill nd Code: 7836	Requirements Less: Receipts	\$ \$	143,102,801	\$ \$	143,102,801
		Net Appropriation	\$	143,102,801	\$	143,102,801
		FTE		-		-
19	Powell Bill Program Fund Code: 7836	Requirements	\$	11,772,199R		11,772,199R
	Increases funds for the Powell Bill program. The revised net appropriation for the Powell Bill program is \$154.9 million in each year of the biennium.	Less: Receipts Net Appropriation FTE	\$ 1 \$	11,772,199 -	\$_ \$	11,772,199
20	City of Fayetteville Safety Improvements Fund Code: 7836	Requirements	\$	4,319,350N	R \$	-
	Provides funds to the City of Fayetteville for road and safety improvements.	Less: Receipts Net Appropriation FTE	\$ \$	4,319,350	\$_ \$	<u>-</u> -

Со	nference Report on the Base, Capital and Expansion Budget			FY 2021-22	<u> </u>	Y 2022-23
Po	well Bill Revised Budget	Requirements	\$	159,194,350	\$	154,875,000
		Less: Receipts	\$	-	\$	<u>-</u>
		Net Appropriation	\$	159,194,350	\$	154,875,000
		FTE		-		-
	pital Improvements	Requirements	\$	-	\$	-
Fu	nd Code: 7826	Less: Receipts	\$	-	\$	<u>-</u>
		Net Appropriation) Þ	-	\$	-
		FTE		-		-
21	Capital, Repairs, and Renovations Fund Code: 7826	Requirements	\$	7,461,344N	R \$	10,409,756NR
		Less: Receipts	\$	3,601,344 _N	R \$	6,865,784NR
Provides funds for facility replacements and renovations for Highway Division offices and Ferry Division capital projects. Some of these projects are supported by receipts from the General Fund's State Capital and Infrastructure Fund. The revised net appropriation for capital projects from the Highway Fund is \$3.9 million in FY 2021-22 and \$3.5 million in FY 2022-23.	Net Appropriation FTE		3,860,000	\$	3,543,972 -	
Ca	tal Improvements Revised Budget	Requirements	\$	7,461,344	\$	10,409,756
		Less: Receipts	\$	3,601,344	\$	6,865,784
		Net Appropriation) \$	3,860,000	\$	3,543,972
		FTE		-		-
	ministration	Requirements	\$	106,036,169	\$	106,036,755
	nd Code: 0001, 0002, 0005, 0006, 0007, 0177, 0179, 74, 1096, 1104, 7011, 7015, 7020, 7025, 7030	Less: Receipts	\$	12,570,367	\$	12,570,367
	, , , , , , , , , , , , , , , , , , , ,	Net Appropriation	\$	93,465,802	\$	93,466,388
		FTE		271.000		271.000
22	Base Budget Correction Fund Code: 7025	Requirements Less: Receipts	\$ \$	(860,715)R	\$ \$	(860,715)R
	Eliminates an increase included in the base budget for phone, computers, and data services. Base budget increases for this purpose are not allowed by the State Budget Act (G.S. 143C-1-1(d)(1c)).	Net Appropriation	n \$	(860,715)	\$	(860,715)
23	Phone and Computer Services Fund Code: 7025	Requirements Less: Receipts	\$	860,715R	\$ \$	860,715R
	Increases the budget for phone, computer and data-related	Net Appropriation	٠.	860,715	φ \$	860,715
	services. The increase is based upon prior year's expenditures. Of these funds, the increase for phone services is \$312,225, and the increase for computer and data services is \$548,490.	FTE		-		· -
24	Information Technology Rates Fund Code: 7025	Requirements Less: Receipts	\$	1,882,602R	\$ \$	1,882,602R
	Adjusts funding based on the FY 2021-22 approved Department of Information Technology rates. This amount reflects the net impact of the change in subscription rates and the change in service delivery rates.	Net Appropriation		1,882,602	\$	1,882,602

Conference Report on the Base, Capital and Expansion Budge	t	FY 2021-22	<u>F)</u>	<u>/ 2022-23</u>
25 Salary Adjustment Fund Fund Code: 0874	•	\$ 2,300,000R \$ -	\$ \$	2,300,000R
Provides funds to address recruitment and retention needs, excluding positions that received salary increases due to the pilot authorized in Section 34.19 of S.L. 2018-5, Appropriations Act of 2018. The revised net appropriation for this fund is \$2.3 million in each year of the biennium.	Net Appropriation FTE	· 	\$ _	2,300,000
26 Support Services Postage - DMV	Requirements	\$ 2,500,000N	R \$	2,500,000NF
Fund Code: 7030		\$	\$_	<u> </u>
Increases funds to address a structural budget gap related to increased postage. The revised net appropriation for this fund code is \$15.1 million in each year of the biennium.	Net Appropriation FTE	\$ 2,500,000	\$	2,500,000
Administration Revised Budget	Requirements	\$ 112,718,771	\$	112,719,357
	Less: Receipts	\$ 12,570,367	\$	12,570,367
	Net Appropriation	\$ 100,148,404	\$	100,148,990
	FTE	271.000		271.000
Division of Motor Vehicles (DMV)	Requirements	\$ 175,991,862	\$	175,992,319
Fund Code: 0049, 0054, 1304, 7050, 7055, 7056, 7060	Less: Receipts	\$ 23,901,641	\$	23,901,641
	Net Appropriation	\$ 152,090,221	\$	152,090,678
	FTE	1,559.000		1,559.000
27 Driver License Operations	Requirements	\$ 3,000,000N	R \$	-
Fund Code: 0049	•	\$ 3,000,000 N		-
Provides funds from the State Fiscal Recovery Fund of the American Rescue Plan Act to add extended hours to driver license offices.	Net Appropriation FTE	\$ <u>-</u>	\$	- -
28 Base Budget Correction	Requirements	\$ (611,308)R	\$	(611,308)R
Fund Code: 7055	Less: Receipts	\$	\$_	<u>-</u>
Eliminates increases included in the base budget for internal services. Base budget increases for this purpose are not allowed by the State Budget Act (G.S. 143C-1-1(d)(1c)).	Net Appropriation FTE	\$ (611,308)	\$	(611,308) -
29 Internal Services Increase	Requirements	\$ 611,308R	\$	611,308R
Fund Code: 7055	Less: Receipts	\$	\$_	<u>-</u>
Increases funds for internal services based upon prior year expenditures. The revised net appropriation for this fund code is \$46.5 million in each year of the biennium.	Net Appropriation FTE	\$ 611,308	\$	611,308
30 DMV HQ - Operations Expenses Fund Code: 7050	Requirements	\$ 337,959 R 22,390 N		337,959R
Provides funds for increased operational expenses associated	Less: Receipts	\$ -	\$	-
with DMV Headquarters. The revised net appropriation for this fund code is \$17.6 million in each year of the biennium.	Net Appropriation FTE	\$ 360,349	\$	337,959 -
Division of Motor Vehicles (DMV) Revised Budget	Requirements	\$ 179,352,211	\$	176,330,278
	Less: Receipts	\$ 26,901,641	\$	23,901,641
	Net Appropriation	\$ 152,450,570	\$	152,428,637
	FTE	1,559.000		1,559.000
Public Transportation, Bicycle, Pedestrian	Requirements	\$ 134,836,588	\$	136,923,648
Fund Code: 0035, 0036, 7831	Less: Receipts	\$ 42,371,205	\$	44,458,265
	Net Appropriation	\$ 92,465,383	\$	92,465,383
	FTE	6.000		6.000

Со	nference Report on the Base, Capital and Expansion Budget		FY 2021-22	FY 2022-23
31	Paved Trails Feasibility Study Fund Code: 0035	•	\$ 2,000,000NR	
	Provides funds for planning paved trails and identification of available federal matching funds for the implementation of those trails.	Less: Receipts Net Appropriation FTE	\$ <u>-</u> \$ 2,000,000	\$ <u>-</u> \$ -
32	LYNX Blue Line Project Fund Code: 7831		\$ 1,956,449NR \$ -	2 \$ (24,070,648) R \$ -
	Increases funds in FY 2021-22 to close out the State's funding obligation to the LYNX Blue Line Project, and eliminates all funds in FY 2022-23. The revised net appropriation for this project is \$26.0 million in FY 2021-22 and \$0 in FY 2022-23.	Net Appropriation FTE	`	\$ (24,070,648)
33	High Point Furniture Market Fund Code: 7831	•	\$ 1,000,000 R \$ -	\$ 1,000,000R
	Provides additional funds for shuttle transportation at the High Point Furniture Market. The revised net appropriation for the High Point Furniture Market is \$1.7 million in each year of the biennium.	Less: Receipts Net Appropriation FTE		\$ 1,000,000
34	FTA Section 5311/Nonurbanized Area Fund Code: 7831	•	\$ 13,833,386NR \$ 13,833,386NR	
	Provides additional grant funds for rural transportation through the American Rescue Plan Act of 2021.	Net Appropriation FTE		\$ -
35	FTA Section 5311(b)(3)/Rural Transit Assistance Program Fund Code: 7831	•	\$ 209,718NR \$ 209,718NR	
	Provides additional grant funds for rural transportation through the American Rescue Plan Act of 2021.	Net Appropriation FTE	·	\$ -
36	FTA Section 5311(f)/Intercity Bus Fund Code: 7831		\$ 4,183,036NR \$ 4.183.036NR	
	Provides additional grant funds for intercity transit through the American Rescue Plan Act of 2021.	Less: Receipts Net Appropriation FTE		\$ - -
37	FTA Section 5310/Enhanced Mobility of Seniors and Persons with Disabilities Fund Code: 7831	Less: Receipts	\$ 781,873NR \$ 781,873NR	
	Provides additional grant funds for transportation for the elderly and persons with disabilities through the American Rescue Plan Act of 2021.	Net Appropriation FTE	\$ - -	\$ - -
	blic Transportation, Bicycle, Pedestrian Revised	Requirements	\$ 158,801,050	\$ 113,853,000
ьи	dget	Less: Receipts Net Appropriation		\$ 44,458,265 \$ 69,394,735
		FTE	6.000	6.000
—	shuraya Administration			
Fu	hways Administration nd Code: 0055, 0056, 0064, 0149, 0178, 1018, 1065,	•		\$ 68,906,017 \$ 23,805,961
1067, 1069, 1070, 1078, 1129, 1130, 1186, 1201, 1202, 1203, 1204, 1205, 1206, 1207, 1208, 1209, 1210, 1211,		Net Appropriation	\$ 45,088,718	\$ 45,100,056
709	l2, 1213, 1214, 1256, 1272, 7031, 7070, 7080, 7085, 90, 7095, 7100, 7105, 7110, 7115, 7120, 7125, 7130, 95, 7140, 7145, 7150, 7153, 7175, 7176, 7185, 7190	FTE	478.000	478.000
38	Insurance Premium Fund Code: 7031		\$ 500,000R	\$ 500,000R
	Provides additional funds for DOT's payment to the State Property Fire Insurance Fund. The revised payment amount is \$2.3 million in each year of the biennium.	Less: Receipts Net Appropriation FTE	\$ <u> </u>	\$ 500,000

Со	nference Report on the Base, Capital and Expansion Budget			FY 2021-22	<u>E</u> `	Y 2022-23
39	Equal Employment Opportunity (EEO) Database Fund Code: 1130	Requirements Less: Receipts	\$ \$	150,000N	R \$	-
	Provides funds to enhance the Office of Civil Rights Equal Employment Opportunity Database. The revised net appropriation for this fund code is \$946,639 in FY 2021-22 and \$796,639 in FY 2022-23.	Net Appropriation		150,000	\$	
Hig	hways Administration Revised Budget	Requirements	\$	69,544,679	\$	69,406,017
		Less: Receipts	\$	23,805,961	\$	23,805,961
		Net Appropriation	\$	45,738,718	\$	45,600,056
		FTE		478.000		478.000
	nsfers	Requirements	\$	85,636,125	\$	85,636,125
Fund Code: 0852, 0862, 0864, 0865, 0869, 0889, 0893, 1260, 1288, 7834		Less: Receipts	\$	69,218,760	\$	69,218,760
120	10, 1200, 7004	Net Appropriation	\$	16,417,365	\$	16,417,365
		FTE		-		-
40		Requirements	\$	8,000,000N	R \$	8,000,000NR
	Fund Code: 0869	Less: Receipts	\$	-	\$	-
	Provides funds for capital projects at the Global TransPark. The revised net appropriation for this fund code is \$8.9 million in each year of the biennium.	Net Appropriation FTE	\$	8,000,000	\$	8,000,000
Tra	nsfers Revised Budget	Requirements	\$	93,636,125	\$	93,636,125
		Less: Receipts	\$	69,218,760	\$	69,218,760
		Net Appropriation	\$	24,417,365	\$	24,417,365
		FTE		-		-
	ision of Aviation nd Code: 0041, 7705, 7830	Requirements	\$	148,673,992	\$	150,673,992
ı u	10 Gode. 8041, 7783, 7830	Less: Receipts	\$	19,203,717	\$	21,203,717
		Net Appropriation	\$	129,470,275	\$	129,470,275
		FTE		93.000		93.000
41	Aviation Position Elimination Fund Code: 0041	Requirements Less: Receipts	\$ \$	(99,874)R	\$ \$	(99,874)R
	Eliminates 1.0 vacant position within the Division of Aviation.	Net Appropriation		(99,874)	\$	(99,874)
	The following position is eliminated: 60015616 Pilot	FTE		(1.000)		(1.000)
42	Aviation Grant-Supported Positions Fund Code: 7705	Requirements	\$	-	\$	-
	Eliminates the following grant-supported vacant positions:	Less: Receipts Net Appropriation	\$		\$_ \$	<u>-</u>
	60025413 Program Analyst II 60015621 Engineer II	FTE		(16.000)		(16.000)
	In addition, removes grant support for 14.0 positions within the Division of Aviation. The amount of \$1,971,311 previously supporting these positions is redirected to the State Aid to Airports grant program.					

Со	nference Report on the Base, Capital and Expansion Budget			FY 2021-22	<u>F</u>	Y 20	022-23
43	Aviation Positions Funding Fund Code: 0041	Requirements Less: Receipts	\$ \$	1,802,187R	\$ \$		1,802,187R
	Provides funds for 14.0 positions within the Division of Aviation previously funded by State Aid to Airports grant funds. The revised permanent FTE count for the Division of Aviation is 27.0 in each year of the biennium. The revised net appropriation for the State Aid to Airports program is \$41.0 million in FY 2021-22 and \$39.3 million in FY 2022-23.	Net Appropriation FTE		1,802,187 14.000	\$		1,802,187 14.000
44	AeroX Grant-in-Aid Fund Code: 7830	Requirements	\$	5,000,000 NI	R \$		-
	Budgets receipts from the Department of Commerce to the Division of Aviation for a grant-in-aid to AeroX for the development of an urban advanced air mobility system.	Less: Receipts Net Appropriation FTE	\$_ \$	5,000,000 NI - -	R \$ \$		<u>-</u> - -
45	Airport Economic Development Fund Fund Code: 7830	Requirements Less: Receipts	\$ \$	(1,000,000)R	\$		600,000R
	Adjusts expenditures for the Airport Economic Development fund based upon the consensus revenue estimate for the aviation fuel tax. Per G.S. 105-164.44M, the tax collection proceeds are used for improvements to public airports and related economic development purposes. The revised net appropriation for this fund code is \$126.3 million in FY 2021-22 and \$127.9 million in FY 2022-23.	Net Appropriation FTE	· —	(1,000,000)	\$		600,000
46	FAA/Airport Rescue Grants Fund Code: 7830	Requirements	\$	2,471,000 NI			-
	Budgets receipts from the Federal Aviation Administration (FAA) to DOT for general aviation airports.	Less: Receipts Net Appropriation FTE	\$_ \$	2,471,000 NI - -	000 NR \$_ - \$ -		
Div	ision of Aviation Revised Budget	Requirements	\$	156,847,305	\$	•	152,976,305
		Less: Receipts	\$	26,674,717	\$		21,203,717
		Net Appropriation	\$	130,172,588	\$		131,772,588
		FTE		90.000			90.000
	l Division	Requirements	\$	154,635,592	\$		70,114,856
Fu	nd Code: 0037, 7829, 7845	Less: Receipts	\$	112,022,254	\$		27,501,518
		Net Appropriation	\$	42,613,338	\$		42,613,338
		FTE		6.000			6.000
47	Class I Railroad Infrastructure Fund Code: 7829	Requirements Less: Receipts	\$ \$	2,000,000R	\$ \$		2,000,000R
	Provides funds to the Rail Division for capital maintenance on the North Carolina Railroad and increased passenger rail contract costs with Amtrak. The revised net appropriation for this fund code is \$42.8 million in each year of the biennium.	Net Appropriation FTE	\$	2,000,000	\$		2,000,000
48	Blue Ridge Southern Railroad Fund Code: 7829	Requirements	\$	1,900,000 NI			-
	Budgets receipts from the SERDRF for a grant-in-aid to the	Less: Receipts	\$ _	1,900,000 NI			<u> </u>
	Blue Ridge Southern Railroad (BLU) for recovery operations resulting from Tropical Storm Fred.	Net Appropriation FTE	Þ	-	\$		-
Ra	I Division Revised Budget	Requirements	\$	158,535,592	\$		72,114,856
		Less: Receipts	\$	113,922,254	\$		27,501,518
		Net Appropriation	\$	44,613,338	\$		44,613,338
		FTE		6.000			6.000

Conference Report on the Base, Capital and Expansion Budget		FY 2021-22	<u>FY</u>	2022-23
Ferry Division Fund Code: 7040, 7615, 7825	Requirements \$ Less: Receipts \$		\$ \$	51,975,639 2,500,000
	Net Appropriation \$	49,475,639	\$	49,475,639
	FTE	503.000		503.000
49 Compensation Increase Reserve Fund Code: 7825	Requirements \$ Less: Receipts \$	•	\$ \$	1,307,132R
Provides funding for an across-the-board salary increase of 2.5% in FY 2021-22, and an additional across-the-board salary increase of 2.5% in FY 2022-23.	Net Appropriation \$		\$	1,307,132
50 State Retirement Contributions Fund Code: 7825	Requirements \$	•		263,248R
Increases the State's contribution for members of the Teachers' and State Employees' Retirement System (TSERS) supported by the Highway Fund to fund the actuarially determined contribution and retiree medical premiums.	Less: Receipts \$ Net Appropriation \$ FTE		\$ \$	263,248
51 State Health Plan Fund Code: 7825	Requirements \$ Less: Receipts \$	•	\$ \$	535,500R
Provides additional funding to continue health benefit coverage for enrolled active employees supported by the Highway Fund for the 2021-23 fiscal biennium.	Net Appropriation \$		\$	535,500
52 Ferry Administration - Eliminate Fund Code Fund Code: 7040	Requirements \$ Less: Receipts \$	(, , , ,	\$ \$	(1,250,392)R
Reduces funds and FTE in this fund code to eliminate this fund code. FTE shall be transferred to fund code 7825. The revised net appropriation for this fund code is \$0 in each year of the biennium.	Net Appropriation \$		\$	(1,250,392) (10.000)
53 Ferry - Eliminate Fund Code Fund Code: 7615	Requirements \$ Less: Receipts \$		\$ \$	-
Reduces FTE in this fund code to eliminate this fund code. 490.0 FTE shall be transferred to fund code 7825.	Net Appropriation \$		\$	(493.000)
54 Ferry Operations - Transfer FTE Fund Code: 7825	Requirements \$ Less: Receipts \$		\$ \$	-
Transfers 10.0 FTE from fund code 7040 and 490.0 FTE from fund code 7615 to Ferry Operations. The revised permanent FTE total for this fund code is 500.0 in each year of the biennium.	Net Appropriation \$	500.000	\$	500.000
55 Ferry Operations - Construction/Maintenance Fund Code: 7825	Requirements \$ Less: Receipts \$. , , ,	\$ \$	(50,725,247)R
Reduces requirements in account code 539910 - Construction/Maintenance and budgets those funds within the appropriate fund categories for the Ferry Division's fund code. The revised net appropriation to this account is \$0.	Less: Receipts \$ Net Appropriation \$ FTE		\$	(50,725,247)
56 Personal Services Fund Code: 7825	Requirements \$ Less: Receipts \$,,	\$ \$	36,658,003R
Budgets all requirements for Personal Services including permanent FTE for the Ferry Division.	Net Appropriation \$		\$	36,658,003
57 Purchased Services Fund Code: 7825	Requirements \$ Less: Receipts \$	3,086,730R	\$ \$	3,086,730R
Budgets all requirements for Purchased Services for the Ferry Division.	Net Appropriation \$	3,086,730	\$	3,086,730

Со	nference Report on the Base, Capital and Expansion Budget		FY 2021-22	FY	2022-23
58	Supplies Fund Code: 7825	•	9,339,079R	\$ \$	9,339,079R
	Budgets all requirements for Supplies for the Ferry Division.	Net Appropriation S	·	\$	9,339,079
59	Property, Plant, and Equipment Fund Code: 7825	•	4,483,921 R	\$	4,483,921R
	Budgets all requirements for Property, Plant, and Equipment for the Ferry Division.	Net Appropriation S	·	\$	4,483,921
60	Other Expenses and Adjustments Fund Code: 7825	•	1,562,369 R	\$ \$	1,562,369R
	Budgets all requirements for Other Expenses and Adjustments for the Ferry Division. The revised net appropriation for the Ferry Division is \$56.3 million in FY 2021-22 and \$57.2 million in FY 2022-23.	Net Appropriation S	·——	\$	1,562,369
61	Aid and Public Assistance Fund Code: 7825	•	0R	\$	0R
	Reconciles fund code to show Aid and Public Assistance funds of \$0 for the Ferry Division.	Less: Receipts Net Appropriation FTE	<u> </u>	\$ \$	<u>-</u> -
62	Agency Reserves Fund Code: 7825	Requirements	0R	\$	0R
	Reconciles fund code to show Agency Reserves funds of \$0 for the Ferry Division.	Less: Receipts Net Appropriation FTE	<u> </u>	\$ \$	<u>-</u> -
63	Intergovernmental Transfers Fund Code: 7825	•	0R	\$ \$	0R
	Reconciles fund code to show Intergovernmental Transfers funds of \$0 for the Ferry Division.	Net Appropriation 5		\$	
64	Ferry Capital Special Fund - Receipts Fund Code: 7825	•	- (2.500.000) R	\$ \$	- (2 500 000) P
	Adjusts receipts to the Ferry Division to reflect the deposit to the new Ferry Capital Special Fund.	Less: Receipts Net Appropriation FTE	(=,000,000)	\$	(2,500,000) R 2,500,000
Fe	ry Division Revised Budget	•	56,252,098	\$ \$	57,235,982
		Net Appropriation	56,252,098	\$	57,235,982
		FTE	500.000		500.000
	serves and Other nd Code: 0871, 0873, 0877, 0878, 0881, 0882, 0885,	•	12,266,696	\$	12,266,696
	33, 0937, 1289	Less: Receipts Net Appropriation	\$ 400,000 \$ 11,866,696	\$ \$	400,000 11,866,696
		FTE	-		11,000,000
65	Vacant Position Eliminations		•	•	
	Eliminates 193.0 vacant positions that have been vacant for 4 or more years within DOT.	•	5 <u>-</u> 5 <u>-</u>	\$ 	<u>-</u>
		FTE	(193.000)		(193.000)
66	Fund Code: 0871	•	(7,334,010) R	\$ \$	(7,334,010)R -
	Reduces funds to align reserve with obligated amount. The revised net appropriation for this fund code is \$229,595 in each year of the biennium.	Net Appropriation S	(7,334,010)	\$	(7,334,010)

Conference Report on the Base, Capital and Expansion Budget		FY 2021-22	<u>FY</u>	2022-23
67 Legislative Salary Increases Reduction Fund Code: 0873	Requirements \$ Less: Receipts \$	(, , ,	\$ \$	(2,126,734)R
Reduces funds to align reserve with obligated amount. The revised net appropriation for this fund code is \$323,788 in each year of the biennium.	Net Appropriation \$		\$	(2,126,734)
68 Reserve - State Employee Medical Plan Reduction Fund Code: 0885	Requirements \$ Less: Receipts \$,	\$ \$	(1,066,295)R
Reduces funds to align reserve with obligated amount. The revised net appropriation for this fund code is \$3,641 in each year of the biennium.	Net Appropriation \$		\$	(1,066,295)
Reserves and Other Revised Budget	Requirements \$ Less: Receipts \$		\$ \$	1,739,657 400,000
	Net Appropriation \$,	\$	1,339,657
	FTE	(193.000)		(193.000)
Governor's Highway Safety Program Fund Code: 0042, 7828	Requirements \$ Less: Receipts \$		\$ \$	14,111,092 13,805,546
	Net Appropriation \$		\$	305,546
	FTE	5.000		5.000
69 No direct change	Requirements \$ Less: Receipts \$ Net Appropriation \$ FTE		\$ \$_ \$	- - -
Governor's Highway Safety Program Revised Budget	Requirements \$ Less: Receipts \$		\$ \$	14,111,092 13,805,546
	Net Appropriation \$		\$	305,546
	FTE	5.000		5.000
Field and Contract Services Fund Code: 0704, 0714, 0720, 1017, 1020, 1066, 1068, 1071, 1080, 1081, 1087, 1088, 1097, 1098, 1099, 1112,	Requirements \$ Less: Receipts \$		\$ \$	1,814,770 1,814,770
1136, 1255, 1258, 1309, 1310, 1313, 1314, 1315, 1316, 1317, 1318, 1319, 1320, 7200, 7235, 7265, 7295, 7325,	Net Appropriation \$	0	\$	0
7355, 7385, 7415, 7445, 7470, 7500, 7530, 7555, 7580, 7610, 7620, 7625, 7626, 7627, 7665, 7671, 7675, 7685, 7690, 7695, 7700, 7710	FTE	8,424.000		8,424.000
70 No direct change	Requirements \$ Less: Receipts \$ Net Appropriation \$ FTE		\$ _ \$	- - - -
Field and Contract Services Revised Budget	Requirements \$ Less: Receipts \$		\$ \$	1,814,770 1,814,770
	Net Appropriation \$	0	\$	0
	FTE	8,424.000		8,424.000
Debt Service Fund Code: 0892, 1262	Requirements \$ Less: Receipts \$		\$ \$	92,235,000 92,235,000
	Net Appropriation \$	0	\$	0
	FTE	<u> </u>		

Conference Report on the Base, Capital and Expansion Budget		FY 2021-22	<u> </u>	Y 2022-23
71 No direct change	Requirements \$	-	\$	-
	Less: Receipts \$	<u> </u>	\$	-
	Net Appropriation \$	-	\$	-
	FTE	-		-
Debt Service Revised Budget	Requirements \$	87,840,000	\$	92,235,000
	Less: Receipts \$	87,840,000	\$	92,235,000
	Net Appropriation \$	0	\$	0
	FTE	-		-
FHWA Construction	Requirements \$	1,200,160,000	\$	1,195,764,700
Fund Code: 7827	Less: Receipts \$	1,200,160,000	\$	1,195,764,700
	Net Appropriation \$	0	\$	0
	FTE	-		-
72 No direct change	Requirements \$	-	\$	_
	Less: Receipts \$		\$	-
	Net Appropriation \$	_	\$	-
	FTE	-		-
FHWA Construction Revised Budget	Requirements \$	1,200,160,000	\$	1,195,764,700
	Less: Receipts \$	1,200,160,000	\$	1,195,764,700
	Net Appropriation \$	0	\$	0
	FTE	-		-
OSHA	Requirements \$	358,030	\$	358,030
Fund Code: 7832	Less: Receipts \$	-	\$	-
	Net Appropriation \$	358,030	\$	358,030
	FTE	-		-
73 No direct change	Requirements \$	-	\$	-
	Less: Receipts \$		\$	-
	Net Appropriation \$	-	\$	-
	FTE	-		-
OSHA Revised Budget	Requirements \$	358,030	\$	358,030
	Less: Receipts \$		\$	
	Net Appropriation \$	358,030	\$	358,030
	FTE	-		-

Total Legislative Changes			
	Requirements \$	331,324,964	\$ 261,904,945
	Less: Receipts \$	65,773,422	\$ 19,365,784
	Net Appropriation \$	265,551,542	\$ 242,539,161
	FTE	(199.000)	(199.000)
	Recurring \$	184,960,193	\$ 220,677,472
	Nonrecurring \$	80,591,349	\$ 21,861,689
	Net Appropriation \$	265,551,542	\$ 242,539,161
	FTE	(199.000)	(199.000)
Revised Budget			
Revised Requirements	\$	4,301,787,643	\$ 4,151,946,029
Revised Receipts	\$	1,675,387,643	\$ 1,548,546,029
Revised Net Appropriation	\$	2,626,400,000	\$ 2,603,400,000
Revised FTE		11,146.000	11,146.000

Transportation - Highway Trust Fund Budget Code 84290

Highway Trust Fund Budget

	FY 2021-22	FY 2022-23
Base Budget		
Requirements	\$1,656,800,000	\$1,656,800,000
Receipts	-	-
Net Appropriation	\$1,656,800,000	\$1,656,800,000
Legislative Changes		
Requirements	(\$104,800,000)	\$71,500,000
Receipts	-	-
Net Appropriation	(\$104,800,000)	\$71,500,000
Revised Budget		
Requirements	\$1,552,000,000	\$1,728,300,000
Receipts	-	-
Net Appropriation	\$1,552,000,000	\$1,728,300,000

Highway Trust Fund FTE

Base Budget	-	-
Legislative Changes	-	-
Revised Budget	-	_

Trans	portation - Highway Trust Fund										
Budge	et Code 84290		Base Budget		<u>Le</u>	gislative Change	<u>s</u>	Revised Budget			
Fund				Net			Net			Net	
Code	Fund Name	Requirements	Receipts	Appropriation	Requirements	Receipts	Appropriation	Requirements	Receipts	Appropriation	
6002	Program Administration	39,433,938	-	39,433,938	-	-	-	39,433,938	-	39,433,938	
6005	Bond Redemption	49,795,000	-	49,795,000	-	-	-	49,795,000	-	49,795,000	
6006	Bond Interest	43,247,400	-	43,247,400	-	=	-	43,247,400	-	43,247,400	
6008	Turnpike Authority	49,000,000	-	49,000,000	-	-	-	49,000,000	-	49,000,000	
6012	Transfer to Visitor Center	400,000	-	400,000	-	=	-	400,000	-	400,000	
6013	Transfer to State Ports Authority	45,000,000	-	45,000,000	-	-	-	45,000,000	-	45,000,000	
9071	FHWA State Match	5,104,440	-	5,104,440	-	-	=	5,104,440	-	5,104,440	
9075	Strategic Prioritization	1,424,819,222	-	1,424,819,222	(104,800,000)	-	(104,800,000)	1,320,019,222	-	1,320,019,222	
Total		\$1,656,800,000	-	\$1,656,800,000	(\$104,800,000)	-	(\$104,800,000)	\$1,552,000,000		\$1,552,000,000	

Trans	portation - Highway Trust Fund										
Budge	et Code 84290		Base Budget		<u>Le</u>	gislative Chang	<u>es</u>		Revised Budget		
Fund				Net			Net			Net	
Code	Fund Name	Requirements	Receipts	Appropriation	Requirements	Receipts	Appropriation	Requirements	Receipts	Appropriation	
6002	Program Administration	39,433,938	-	39,433,938	-			39,433,938		39,433,938	
6005	Bond Redemption	52,290,000	-	52,290,000	=			52,290,000		52,290,000	
6006	Bond Interest	40,757,650	-	40,757,650	-		-	40,757,650	,	40,757,650	
6008	Turnpike Authority	49,000,000	-	49,000,000	-		-	49,000,000	,	49,000,000	
6012	Transfer to Visitor Center	400,000	-	400,000	-		-	400,000	,	400,000	
6013	Transfer to State Ports Authority	45,000,000	-	45,000,000	-		-	45,000,000		45,000,000	
9071	FHWA State Match	5,104,440	-	5,104,440	=			5,104,440		5,104,440	
9075	Strategic Prioritization	1,424,813,972	-	1,424,813,972	71,500,000		- 71,500,000	1,496,313,972	,	1,496,313,972	
Total		\$1,656,800,000	-	\$1,656,800,000	\$71,500,000		- \$71,500,000	\$1,728,300,000		- \$1,728,300,000	

Budget Code 84290		Base	Legislative	Changes	Revised
Fund Code	Total Net Fund Name Requirements Appropriation		Receipts	Total Requirements	
6002	Program Administration	-	-	-	
6005	Bond Redemption	-	-	-	
6006	Bond Interest	-	-	-	
6008	Turnpike Authority	-	-	-	
6012	Transfer to Visitor Center	-	-	-	
6013	Transfer to State Ports Authority	-	-	-	
9071	FHWA State Match	-	-	-	
9075	Strategic Prioritization	-	-	-	
Total F	TE	-	-	-	

Budget Code 84290		Base	Legislative	Changes	Revised
Fund Code	Total Net Fund Name Requirements Appropriation		Receipts	Total Requirements	
6002	Program Administration	-	-	-	
6005	Bond Redemption	-	-	-	
6006	Bond Interest	-	-	-	
6008	Turnpike Authority	-	-	-	
6012	Transfer to Visitor Center	-	-	-	
6013	Transfer to State Ports Authority	-	-	-	
9071	FHWA State Match	-	-	-	
9075	Strategic Prioritization	-	-	-	
Total F	TE	-	-	-	

84290-Transportation - Highway Trust Fund

Recommended Base Budget			FY 2021-22	-	Y 2022-23
Requirements	9	\$	1,656,800,000		1,656,800,000
Less: Receipts		\$		\$	-
Net Appropriation	9	s –	1,656,800,000	s —	1,656,800,000
FTE	·	_	-	·	-
Legislative Changes					
Construction and Other Activities Fund Code: 9050, 9052, 9053, 9054, 9058, 9062, 9063, 9065, 9066, 9067, 9069, 9071, 9074, 9075		\$ \$	1,429,923,662	\$ \$	1,429,918,412
3000, 3000, 3001, 3003, 3011, 3014, 3010	Net Appropriation	\$	1,429,923,662	\$	1,429,918,412
	FTE		-		-
74 Strategic Transportation Investments Prioritization Fund Code: 9075	•	\$ \$	(104,800,000)	IR \$	71,500,000 F
Adjusts the budget for the Strategic Transportation Investments Prioritization Program to match the forecast of revenues available to the Highway Trust Fund. The revised net appropriation for Strategic Transportation Investments is \$1.3 billion in FY 2021-22 and \$1.5 billion in FY 2022-23.	Net Appropriation FTE	_	(104,800,000)	\$	71,500,000
Construction and Other Activities Revised Budget	•	\$ \$	1,325,123,662	\$ \$	1,501,418,412
	Net Appropriation	\$	1,325,123,662	\$	1,501,418,412
	FTE		-		-
Bonds Fund Code: 6005, 6006	•	\$ \$	93,042,400	\$ \$	93,047,650
	Net Appropriation	\$	93,042,400	\$	93,047,650
	FTE		-		-
75 No direct change		\$ \$_ \$	- - - -	\$ \$ \$	- - - -
Bonds Revised Budget		\$ \$	93,042,400	\$ \$	93,047,650
	Net Appropriation	\$	93,042,400	\$	93,047,650
	FTE		-		-
Program Administration and Other Transfers Fund Code: 6002, 6008, 6012, 6013		\$ \$	133,833,938	\$ \$	133,833,938
	Net Appropriation	\$	133,833,938	\$	133,833,938
	FTE		-		
76 No direct change	•	\$ \$_ \$	- - - -	\$ \$ \$	- - - -

Conference Report on the Base, Capital and Expansion Budget		FY 2021-22	E	Y 2022-23	
Program Administration and Other Transfers Revised Budget		\$ 133,833,938	\$	133,833,938	
budget	Less: Receipts	\$ -	\$		
	Net Appropriation	\$ 133,833,938	\$	133,833,938	
	FTE	-		-	
Total Legislative Changes					
	Requirements	\$ (104,800,000)	\$	71,500,000	
		\$ -	\$	-	
	Net Appropriation	\$ (104,800,000)	\$	71,500,000	
	FTE	-		-	
	Recurring	\$ -	\$	71,500,000	
	Nonrecurring	\$ (104,800,000)	\$	-	
	Net Appropriation	\$ (104,800,000)	\$	71,500,000	
	FTE	-			
Revised Budget				_	
Revised Requirements		\$ 1,552,000,000	\$	1,728,300,000	
Revised Receipts		\$ -	\$	-	
Revised Net Appropriation		\$ 1,552,000,000	\$	1,728,300,000	
Revised FTE		-		-	

04280-Transportation - NC Global TransPark

				FY 2021-22		FY 2022-23
Re	commended Base Budget					
	quirements		\$	8,633,633 \$		8,633,633
Receipts			\$ <u> </u>	2,339,573	· _	2,339,573
Ne	t Appropriation from (Increase to) Fund Balance		\$ <u> </u>	6,294,060 \$	• _	6,294,060
FTE				15.750		15.750
Le	gislative Changes					
	obal TransPark nd Code: 0001, 0002, 0003, 0004, 0005, 0006					
77	Capital Projects	Requirements	\$	8,000,000NR	\$	8,000,0001
	Fund Code: 0006	Less: Receipts	\$ <u></u>	8,000,000NR	\$_	8,000,000
	Funds capital projects related to the Draken International facility expansion, a transload fuel storage facility, and a terminal renovation with funds transferred from the Highway Fund.	Net Change FTE	\$	-	\$	-
De	partment Wide					
78	Technical Adjustment	Requirements	\$	112,833R	\$	112,833F
	Adjusts the base budget to accurately reflect funds transferred	Less: Receipts	\$	112,833R	\$_	112,833 I
	from the Highway Fund and expenditures. The revised amount of the transfer is \$862,833 in each year of the biennium.	Net Change FTE	\$	-	\$	-
79	Depreciation Technical Adjustment	Requirements	\$	(6,294,060)R	\$	(6,294,060)
	Eliminates the budget line item for depreciation.	Less: Receipts	\$	_	\$_	-
		Net Change FTE	\$	(6,294,060)	\$	(6,294,060)
To	tal Legislative Changes					
		Requirements	\$	1,818,773		1,818,773
		Less: Receipts	\$	8,112,833	\$	8,112,833
		Net Change	\$	(6,294,060)	\$	(6,294,060)
		FTE		-		-
	vised Budget				_	
	vised Requirements		\$	10,452,406		10,452,406
	vised Receipts vised Net Appropriation from (Increase to) Fund Balance		\$ \$	10,452,406	\$ \$	10,452,406
	vised FTE		à	15.750	φ	15.750
Ne	viseu F1E			15.750		15.750
	nd Balance Availability Statement					
	timated Beginning Fund Balance				_	-
	ss: Net Appropriation from (Increase to) Fund Balance		\$		\$	-
Es	timated Year-End Fund Balance		\$	0	\$	0

04210-Transportation - NC State Ports Authority

			FY 2021-22	FY	2022-23
Recommended Base Budget					
Requirements Receipts Net Appropriation from (Increase to) Fund Balance			59,515,723 \$		59,515,723
			106,428,365 \$		106,428,365
			(46,912,642) \$		(46,912,642)
FTE			216.000		216.000
Legislative Changes					
NC Ports Authority Fund Code: 0110, 0120, 0130, 0134, 0140, 0141, 0142, 0150, 0160, 0210, 0220, 0230, 0240, 0241, 0246, 0250, 0270, 0280, 0330, 0340, 0345, 0350, 0355, 0360, 0370, 0380, 0385, 0390, 0395, 0399, 0460, 0560, 0701, 0880, 0901					
80 Technical Adjustment Fund Code: 0901	Requirements	\$		\$	-
	Less: Receipts	<u></u> *	(0,000,000)	<u>\$</u> _	(5,500,000) F
Adjusts the base budget for the North Carolina State Ports Authority to accurately reflect the receipt amount from the Highway Trust Fund. The revised transfer from the Highway Trust Fund is \$45.0 million in each year of the biennium.	Net Change FTE	\$	5,500,000	\$	5,500,000
81 Radio Island - Transfer from Office of State Budget and	Requirements	\$	5,000,000NR	\$	-
Management	Less: Receipts	\$	5,000,000NR	\$	-
Fund Code: 0701	Net Change	\$	-	\$	
Budgets receipts from the Office of State Budget and Management to the North Carolina State Ports Authority for the development of infrastructure on Radio Island.	FTE		-		=
Total Legislative Changes					
	Requirements	\$	5,000,000	\$	-
	Less: Receipts	\$	(500,000)	\$	(5,500,000)
	Net Change	\$	5,500,000	\$	5,500,000
	FTE		-		-
Revised Budget	FTE		-		
Revised Requirements	FTE	\$	64,515,723		59,515,723
Revised Requirements Revised Receipts	FTE	\$	105,928,365	\$	100,928,365
Revised Requirements Revised Receipts Revised Net Appropriation from (Increase to) Fund Balance	FTE		105,928,365 \$ (41,412,642) \$	\$	100,928,365 (41,412,642)
Revised Requirements Revised Receipts	FTE	\$	105,928,365	\$	100,928,365
Revised Requirements Revised Receipts Revised Net Appropriation from (Increase to) Fund Balance Revised FTE Fund Balance Availability Statement	FTE	\$	105,928,365 \$ (41,412,642) \$	\$	100,928,365 (41,412,642)
Revised Requirements Revised Receipts Revised Net Appropriation from (Increase to) Fund Balance Revised FTE Fund Balance Availability Statement Estimated Beginning Fund Balance	FTE	\$	105,928,365 \$ (41,412,642) \$	\$	100,928,365 (41,412,642)
Revised Requirements Revised Receipts Revised Net Appropriation from (Increase to) Fund Balance Revised FTE Fund Balance Availability Statement	FTE	\$	105,928,365 \$ (41,412,642) \$	5	100,928,365 (41,412,642) 216.000

2AAAA-Ferry Capital Special Fund

				FY 2021-22	F	Y 2022-23
Recommended Base Budget Requirements Receipts Net Appropriation from (Increase to) Fund Balance FTE			\$ \$ \$	- : - : - :	\$ \$	- - -
Le	gislative Changes					
	ssel Replacement Fund nd Code: 2aaa					
82	Ferry Revenues - Route-Specific Fund Codes Fund Code: 2aaa Budgets revenue collected on ferry routes to this Special	Requirements Less: Receipts	\$ \$	- 2,500,000R 15,800,000NR	\$	2,500,000 R
	Fund. Per G.S. 136-82(d), as amended by this Act, these funds shall be deposited in route-specific fund codes within this Special Fund.	Net Change FTE	\$	(18,300,000)	* *	(2,500,000)
83	Over Collections - Systemwide Fund Code Fund Code: 2aaa	Requirements Less: Receipts	\$ \$	- 4,275,591NR	\$ \$	-
	Adjusts receipts to the Systemwide fund code to reflect funds transferred from Highway Fund over collections.	Net Change FTE	\$	(4,275,591)	\$	-
84	Carryforward - Systemwide Fund Code Fund Code: 2aaa	Requirements Less: Receipts	\$ \$	- 1,001,943NR	\$	-
	Adjusts receipts to the Systemwide fund code to reflect funds reallocated from carryforward for Marine Vessels Reserve, Marine Vessels Infrastructure, and Statewide.	Net Change FTE	\$	(1,001,943)	\$	-
85	M/V Avon - Systemwide Fund Code Fund Code: 2aaa	Requirements Less: Receipts	\$ \$	4,370,223NR -	\$	-
	Provides funds for the completion of the Motor Vessel (M/V) Avon, a River-class vessel currently under construction, from the Systemwide fund code. This vessel will replace the M/V Kinnakeet and operate on the Hatteras-Ocracoke route.	Net Change FTE	\$	4,370,223	\$	-
86	M/V Salvo - Systemwide Fund Code Fund Code: 2aaa	Requirements Less: Receipts	\$ \$	907,311NR -	\$	-
	Provides funds for the completion of the M/V Salvo, a Riverclass vessel currently under construction, from the Systemwide fund code. This vessel will replace the M/V Chicamocomico and operate on the Hatteras-Ocracoke route.	Net Change FTE	\$	907,311	\$	-

Ferry Capital Special Fund J 46

Total Legislative Changes			
	Requirements	\$ 5,277,534	\$ -
	Less: Receipts	\$ 23,577,534	\$ 2,500,000
	Net Change	\$ (18,300,000)	\$ (2,500,000)
	FTE	-	-
Revised Budget			
Revised Requirements		\$ 5,277,534	\$ -
Revised Receipts		\$ 23,577,534	\$ 2,500,000
Revised Net Appropriation from (Increase to) Fund Balance		\$ (18,300,000)	\$ (2,500,000)
Revised FTE		-	-
Fund Balance Availability Statement			
Estimated Beginning Fund Balance			18,300,000
Less: Net Appropriation from (Increase to) Fund Balance		\$ (18,300,000)	\$ (2,500,000)
Estimated Year-End Fund Balance		\$ 18,300,000	\$ 20,800,000

Ferry Capital Special Fund J 47